




### **1996 SCHEDULE**

PRESEASON

DATE	OPPONENT	TIME
Sat., Aug. 3	N.Y. Jets (Jackson, MS)	7 PM
Sat., Aug. 10	INDIANAPOLIS	7 PM
Fri., Aug. 16	DETROIT	7 PM
Sat., Aug. 24	Dallas (Orlando, FL)	6 PM
R	EGULAR SEASON	
Sun., Sept. 1	KANSAS CITY	NOON
Sun., Sept. 8	at Jacksonville	NOON
Sun., Sept. 15	BALTIMORE	NOON
Sun., Sept. 22	BYE WEEK	_
Sun., Sept. 29	at Pittsburgh	NOON
Sun., Oct. 6	at Cincinnati	7 PM
Sun., Oct. 13	at Atlanta	NOON
Sun., Oct. 20	PITTSBURGH	3 PM
Sun., Oct. 27	SAN FRANCISCO	NOON
Sun., Nov. 3	at Seattle	3 PM
Sun., Nov. 10	at New Orleans	NOON
Sun., Nov. 17	MILAMI	3 PM
Sun., Nov. 24	CAROLINA	NOON
Sun., Dec. 1	at N.Y. Jets	3 PM
Sun., Dec. 8	JACKSONVILLE	NOON
Sun., Dec. 15	CINCINNATI	NOON
Sun., Dec. 22	at Baltimore	NOON

ALL STARTS CENTRAL TIME

ABOUT THE COVER: Photographs on cover were taken by thil flapnst, forty coefficients and four Witt ABOUT THE BOOK Compiled educid designed and written by Dave Pearson. Bob Schranz, futury tackson and Paul Grabowski. PHOTO CREDITS: But Happs, ferry Gallegos and Iou Witt Promisg and production provided by Techniganity. SPECIAL THANKS TO: JOHN BREEN, JACK CHERRY, DAN DOWNS, BOB HYDE, MIKE MICLERE, JIM MELEMORE, CHIP NAMIAS, JACK SCOTT AND GREGG STENGEL - ALE FORMER DIRECTORS OF PUBLIC AND/OR MEDIA BELA-TIONS.





3-1

9

5

.....6

#### BIOGRAPHIES K.S. "Bud" Adams, Ir. Assistant Coaches College Scouting Jeff Fisher .... Don MacLachlan Mike McClure Floyd Reese .... Thomas S. Smith GAME-BY-GAME SUMMARIES Playoff Summaries GENERAL Astrodome . Club Directory. Club Directory 2 Hall of Fame Oilers 126-127

Media Information	310-313
1996-97 Key Dates	
1996 Opponents	
1996 Schedule	Inside Front Cover
1995 Oiler Honors	
Oiler Honors (All-Time)	
Oilers in Overtime	253-254
Origin of the Oilers, Pronunciation Guide	
Oiler Radio	
Preseason TV	
Pro Bowl Oilers	
Producing the Oilers	
Retired Jerseys	
Ticket Information	
Trinity University	
NFL	
NFL 1995 Final Standings	
1996 NFL Schedule	
RESULTS	
Composite Records	
Oilers vs. the NFL	
Year-by-Year Review	
ROSTERS	
All-Time Roster.	
Depth Chart	
First-Year Roster	
Numerical Roster	
Veteran Roster	
STATISTICS	

31/14134100	
All-Time Coaches' Records	
Attendance	
Consecutive Victories and Losses	
Home Away Records	
Hot 'n' Cold Oilers	
Individual Records	
Last Time	
Month-by-Month	
1995 Regular Season Statistics/Game-by-Game Statistics	168-184
1995 Superlatives, Team Highs and Lows	173-174
Opponent Individual Records	300-302
Playoff Individual Records	303-306
Playoff Team Records	307-308
Prime Time Oilers	256-257
Tackle/Sack Leaders	266-267
Team Records	296-299
Ten Largest Margins	
Top Performances	273-280
Top Tens (Career & Season)	281-285
Year-by-Year Leaders	262-265
Year-by-Year Offense, Defense	
rear-by-rear Onense, Delense,	

96 Houston Oilers

### **OILER DIRECTORY**

ADMINISTRATIVE OFFICE 8050 El Rio Houston, TX 77054 (715) 881-3500 PRACTICE FACILITY 2727 El Camino Houston, TX 77054

#### ADMINISTRATION

Owner/Chairman of the Board/President	
Executive Vice-President/General Manager	
Executive Vice-President/Administration	Mike McClure
Executive Assistant to the Owner/Chrm. of the Board/	PresThomas S. Smith
Vice-President/Player Personnel and Scouting	
Senior Vice-President/Marketing and Broadcasting	
Vice-President/General Counsel	
Director of Business Operations	
Director of Media Relations and Services	
Director of Public and Community Relations	
Controller	lackie Curley
Director of Accounting Services	Marilan Logan
Director of Ticket Administration and Services	Mike Mullis
Assistant Ticket Manager	Ralph Stolarski
Director of Security	Grady Sessums
Director of Player Relations	Willie Alexander
Director of City, State and Governmental Affairs	David Lang
Director of Computer Services	
Marketing/Broadcasting Assistant	
Assistant Director of Media Relations and Services	
Asst. Director of Business Operations/Publications Co	
Asst. to Director of Ticket Administration and Services	
Administrative Assistant/Media Relations.	
Accounting Services Shan	non Ellion Tina Manuel
Ticket Office Staff	Stan Hanus, Karl Walker
Director of Office and Postal Services	John Kelley

#### TEAM STAFF

Head Coach .....Jeff Fisher Assistant Coaches Offensive Assistant Passing Game . Dick Coury Offensive Assistant/Quality Control. Mike Munchak Defensive Line Defensive Backs ....Rod Perry Russ Purnell Special Teams. Offensive Coordinator......Jerry Rhome Warren "Rennie" Simmons Sherman Smith Offensive Line Running Backs ..... Wide Receivers/Tight Ends..... Les Steckel Strength and Rehabilitation Steve Watterson Linebackers ...... .Gregg Williams Director of Pro Personnel ......Rich Snead College Area Scouts ... Ray Biggs, C.O. Brocato, Glenn Cumbec, Dub Fesperman Administrative Assistant/Scouting Ed Sidwell Administrative Assistant Coaching...... ....Brad Brown Head Trainer ... Assistant Trainers. Don Moseley, Geoff Kaplan Equipment Manager Dan Murray Equipment Assistants ................Joe Dugger, Darren Green, Paul Noska Dr. James Muntz Team Dentist ..... Dr. Joseph Morgan

#### SECRETARIAL STAFF

To Owner Chairman of the Board President Linda Bell, Cindy Eaton, Willma Rugeley To Executive Vice-President General Manager Lynda Greer To Executive Vice-President Administration Brenda Merrill To Vice-President General Coursel Jorene Martin To Executive Assistant to the Owner Chrm. of Board/Pres Pam Finnerman To Director of Ticket Administration and Services Lois Royster

96 Houston Oilers

K.S. "BUD" ADAMS, JR.

Owner/Chairman of the Board/President



One of Texas' premier business leaders, K.S. "Bud" Adams, Jr., brought professional sports to the Gulf Coast when he founded the Houston Oilers football team. The hard-working and aggressive Adams helped co-found the American Football League (AFL) on August 3, 1959, when the Oilers and the Dallas Texans became the first two major league sports franchises in the state of Texas.

Adams' first love, his Houston Oilers, is a team rich in tradition and pride. The Oilers have been in the playoffs a total of 15 times during their 36-year history, and Adams was the leading force in performing miracles during the early years of the AFL. Adams currently serves on the NFL's Finance Committee and Audit-Sub Committee as well as the Realignment, Hall of Fame and International Committees, and is one of eight Trustees to the NFL Trust.

Adams' Oilers were the dominant team during the early 1960's, winning championships in 1960 and 1961, finishing second in 1962, and making the playoffs in 1967, 1969, 1978, 1979, 1980, 1987, 1988, 1989, 1990, 1991, 1992 and 1993. In fact, the Oilers' streak of seven consecutive playoff appearances (1987-93) was the longest streak in the NFL during that time span. In 1991, Adams' Oilers captured their first-ever AFC Central Division Championship, and the club was a repeat champion in '93.

Over the last year, Adams has led the NFL into the Mid-South region, the last untapped resource without a major professional sport. His planned relocation of the Oilers to Nashville, Tennessee, for the '98 season represents the League's first movement into that region and the state of Tennessee. "It is without a doubt the toughest decision I've ever had to make. Change is difficult. I've lived in Houston for 50 years, worked in the same building for 36 years, and kissed the same woman good night for 50 years. So, this has not been easy," said Adams.

Adams' interest in sports was first displayed while at Culver Military Academy where he earned letters in football, basketball and baseball. Upon graduation from Culver, Adams attended Menlo College (CA), lettering in both rugby and football. Adams then transferred to the engineering school at the University of Kansas where he also lettered in football for the Jayhawks. During his days at KU, Adams began his loyal affiliation with Sigma Chi fraternity.

÷

Adams, a native of Bartlesville, Oklahoma, served in the U.S. Naval Reserve during World War II and was stationed aboard a PAC-Fleet carrier unit where he served as an aviation engineering offi-'96 Houston Oilers, cer. Prior to his discharge in 1946, Lt. jg. Adams served as an aide in the U.S. Navy's Congressional Liaison Office in Washington.

Truly a "man for all seasons," Adams has parlayed a 1946 chance stop in Houston, resulting from fog which grounded his plane, into a highly successful and diversified business empire which ranks him among the prominent businessmen in the country.

Adams incorporated ADA Oil Company, which was a forerunner of the publicly-held American Stock Exchange-listed Adams Resources & Energy, Inc., an energy company engaged in oil and gas exploration, crude oil marketing, intrastate and interstate petrochemical trucking, and wholesale and retail marketing of petroleum products. Adams' diverse business interests include extensive farming and ranching in California and Texas, cattle breeding, cattle feeding, real estate, automobile dealerships and leasing, a travel agency, western art, and Indian artifacts.

During his early business career, Adams was an avid sponsor of amatcur and AAU teams in basketball and softball. His ADA Oilers were a perennial power in the National Industrial Basketball League in the '50s, capturing third place in the national AAU tournament in 1956. His interest in sports has been further manifested by past ownership participation in professional baseball, basketball and boxing.

The unknown side of Bud Adams is his charitable and philanthropic activities that are most often anonymous. In 1995, Adams created and funded the Bill "Mojo" Lackey Memorial Award in honor of the Oilers' longtime equipment assistant who passed away during the season. The annual \$10,000 award (selected by committee) goes to the Oilers employee who most exemplifies the characteristics of "Mojo"; hard work, dedication and loyalty. Last season's recipient was Paul "Hoss" Noska, who donated the award to Houston's Ronald McDonald House. Adams also donated \$5,200 to a little league football team, the Southwest Rangers, that needed funds for uniforms, proper equipment and trophies.

Very active in national, state and local programs, Adams is on the Board of Directors of the Cherokee Indian National Historical Society; the Board of Governors of the Sigma Chi Fraternity Foundation; the Board of Trustees of the Pro Football Hall of Fame in Canton, Ohio; the Board of Directors of the Boy Scouts of America, Sam Houston Area Council; the Board of Directors of The Hundred Club of Houston; the Board of Trustees of the Culver Educational Foundation; and is a Lifetime Director of the Houston Livestock Show and Rodeo. Adams also spearheaded the drive for construction and operation of the Houston Ronald McDonald House.

Adams has received numerous awards through the years. He was inducted into the Culver Academy's Athletic Hall of Fame in the inaugural class in May of 1994. In June 1991, he was given the Order of Constantine from Sigma Chi, which is the highest honor that fraternity can bestow. In February 1990, he was given Sigma Chi Foundation's Semi-Centennial Award. In January of 1988, he received the prestigious "Golden Buckle Award" by the Greater Houston Convention and Visitor's Bureau, symbolizing "outstanding promotion of Houston as a premier destination." In addition, in October 1987, Adams was recognized with the Distinguished American Award, presented jointly by the Houston Chapter of the National Football Hall of Fame and the Houston Athletic Committee (Chamber of Commerce). Other noteworthy honors bestowed upon Adams in the past have included "Houston Salesman of the Year" in 1960 from the Houston Sales Association, "Mr. Sportsman" in 1961 by the Interfaith Charity Group; "Significant Sig" in 1963 by Sigma Chi Fraternity: "Westerner of the Year" in 1969 by the Houston Farm and Ranch Club; "Distinguished Alumnus" in 1980 from the California Community and Junior College Association; Culver Military Academy's "Man of the Year" in 1981; Financial World Magazine's 1981 "Outstanding Chief Executive Officer;" and "King Capon" in 1983 from Bill Williams' annual Capon Charity Dinner. Inc

Bud and his wife Nancy have two daughters (Susie, Amy) and seven grandchildren.

96 Houston Ollers n





On Jan. 27, 1994, Floyd Reese was named Executive Vice-President/General Manager for the Oilers. In his two-and-a-half year tenure, Reese has overseen an overhaul of the squad he inherited in Jan. of '94. Of the 53 players then on the roster, only 12 remained heading into training camp in '96. "The single-toughest thing I've faced since becoming the General Manager," said Reese, "was the salary cap situation we were in prior to '94. No team has had to rebuild the way we have due to our salary structure and seven-year run in the playoffs (1987-93). We're part way there, hopefully we can complete the task."

Reese is responsible for all aspects of the Oilers' football operations, including player personnel, scouting and contract negotiations. Reese has spent the last 22 years in professional football, working with four different organizations in capacities ranging from strength and conditioning, to his present position of Executive Vice-President/General Manger.

Reese aided in Jeff Fisher's selection as the 15th head coach of the Oilers and the selection of his coaching staff, and coordinated all aspects of the team's National Football League draft and free agency. Prior to the 1994 season, he served as Houston's Assistant General Manager since 1990. Before joining the Oilers' front office, Reese served as Houston's linebackers coach for four years.

A native of Springfield, Missouri, Reese played linebacker at UCLA from 1966-69, and one season (1970) as a defensive lineman in the CFL. Reese began his coaching career at Liberty Union High In Brentwood, California. He then returned to his alma mater in Westwood as an assistant coach, remaining with the Bruins from 1971-73. Reese ended the collegiate coaching portion of his career with one season at Georgia Tech in 1974.

From 1975-77, Reese was the strength and conditioning coach for the Detroit Lions, Reese then joined the San Francisco 49ers for one season (1978), before being added to Bud Grant's staff as linebackers and special teams coach for the Minnesota Vikings in 1979. He served that role until 1984 when he was elevated to Defensive Coordinator under then-Head Coach Les Steckel. Under Grant in '85, he reassumed the duties of linebackers coach.

Reese is a member of both the UCLA Athletic Hall of Fame and the Liberty Union High Hall of Fame. Born Aug. 8, 1948, Floyd and his wife Sally (4/3/71) have two sons, Jeremy (9/19/76) and Sean (5/16/80), and reside in Sugar Land, Texas.

### **MIKE McCLURE**

**Executive Vice-President/Administration** 



Mike McClure's tenure with the Houston Oilers is spread over ten years, 1979-1981 and 1989-1996. In those ten seasons, the Oilers have qualified for the playoffs eight times.

He's one of a handful of people who've served in top level executive capacities in three major professional sports (NFL, MLB, NBA).

McClure reports directly to Oilers' owner K.S. "Bud" Adams, Jr., and is responsible for the non-football business operations of the franchise. He has negotiated long-term local radio and television contracts for the Oilers and spearheaded the Oilers' training camp move to San Antonio's Trinity University.

Much of McClure's responsibilities fall in the area of strategic planning, and he has been Adam's point man on the Oilers relocation to Nashville, Tennessee for the 1998 season. McClure served as the club's chief negotiator while organizing and overseeing suite sales (110 sold as of June) and PSL sales (46,000 as of June). He also negotiated new radio and television contracts to start in '98.

Following six years in private business, McClure entered the sports field in 1970 as Director of the Big Ten Conference Service Bureau. In 1973, he joined the NBA's Chicago Bulls as Director of Public Relations and Marketing.

In 1979, McClure joined the Oilers as Vice-President of Marketing and Public Relations. He conceived and administered the Oilers' "Luv Ya Blue!" promotion which has been hailed as one of the most successful in sports history.

McClure went to the Chicago White Sox in 1981 as Vice-President of Marketing and in 1983 the White Sox became the first baseball team in Chicago history to draw 2 million fans. In 1983 and 1986, he was honored by Major League Baseball with the coveted Team Marketing Excellence Award and is the only two-time recipient.

He was elevated to Senior Vice-President of Marketing and Broadcasting in 1987 and played a key role in the planning and construction of the new Comiskey Park. He also served on the Board of Directors of Major League Baseball Properties.

McClure has received numerous professional and community awards, is a Significant Sig of Sigma Chi Fraternity, and serves on the Alumni Board of Trustees of his alma mater, DePauw University in Greencastle, Indiana. He was recently inducted into the Hall of Fame of Morgan Park Academy in Chicago.

Mike and his wife, Brenda, have two grown sons (Michael 29, Matthew 26) and reside in Sugar Land, Texas.

**THOMAS S. SMITH** Executive Assistant to the Owner/ Chairman of the Board/President



Thomas S. Smith currently serves as the Executive Vice-President and Chief Operating Officer of KSA Industries, the parent company of the Houston Oilers. In addition to that post, Smith is also the Executive Assistant to K.S. "Bud" Adams, Jr. Smith is involved with the long-range planning for the Oilers' organization and his responsibilities include serving as a liaison in the club's day-to-day operation for Adams. He is also on the Board of Directors of Adams Resources and Energy, Inc. In addition, he takes an active part in helping guide Adams' many business ventures, including his oil and gas investments, automobile dealerships, and farming and ranching interests.

Most recently, Smith has worked closely with the Kansas Citybased Architecture and Engineering firm HOK in the planning and development of a stadium and practice facility in Nashville, Tennessee.

A native of Houston, Smith has been with KSA Industries since 1974, and is a graduate of the University of Texas with a B.B.A. in finance. He worked in banking after graduating and prior to joining KSA Industries.

Among his other activities, Smith is a past president and currently on the Board of Directors of the Houston Ronald McDonald House. He is presently helping coordinate a \$10 million expansion of its (Houston Ronald McDonald House) existing program within the city of Houston. Smith also serves on the Board of Directors of the Red Cross and the Post Oak YMCA, and works closely with the Post Oak Little League. In addition, he is a past chairman of the Steering Committee for the Texas Children's Development Council and is on the Board of Trustees of the Kinkaid School Endowment Fund. Previously, Smith was chapter chairman and a member of the Board of Directors and the Executive Committee for the March of Dimes and served more than 10 years in various capacities for the March of Dimes. In 1986, Smith was the recipient of the Freedom Foundation Certificate of Merit, an annual award presented by a national committee to those who best exemplify citizenship, community awareness and are actively involved in their communities.

Tommy and his wife, Susie, reside in Houston with their son. Stuart, and daughter, Nancy.

MIKE HOLOVAK Vice-President/Player Personnel & Scouting



On Jan. 27, 1994. Mike Holovak was named Vice-President/Player Personnel and Scouting for the Oilers after serving five seasons as the club's Executive Vice-President/General Manager (named GM 2/2/89, Exec. VP 7/2/89). Long regarded as one of the top personnel men in the National Football League, Holovak is a veteran with more than 40 years in football administration, including 36 in the professional ranks. Known for his honesty and integrity, Holovak joined the Oilers on Feb. 15, 1981, and previously held positions within the club that included Director of Player Personnel and Assistant General Manager.

Holovak was an All-America football player for Boston College, playing for the Eagles from 1940-42 (co-captain in '42). In the Jan. 1, 1943, Orange Bowl game, he set a record for the highest rushing average in that game with a 15.8-yard mark on ten carries for 158 yards. BC lost that Orange Bowl to Alabama 37-21, but Holovak scored three touchdowns (65, 34, 2 yds.). In Jan. of 1984, he was inducted into the prestigious Orange Bowl Hall of Honor. Holovak was also inducted into the National Collegiate Hall of Fame in 1983 as well as being inducted into the State of Pennsylvania Hall of Fame in Hershey, PA.

Following his collegiate career. Holovak was drafted in the first round by the Los Angeles Rams, but first served in the Navy until 1946. He played for the Rams in '46 before being traded to the Chicago Bears. In two seasons with the Bears (1947-48) under Head Coach George Halas, Holovak played fullback and linebacker.

Holovak retired from pro football in '49 to become the junior varsity coach at Boston College. From 1951-59 he was BC's head coach, posting a 49-29-3 record during his tenure. When the new American Football League was formed. Holovak was one of the first employees hired by the Boston Patriots, becoming their Director of Player Personnel in 1959, Elevated to head coach after the fifth game in 1961, Holovak then guided the Patriots to the AFI. Eastern Division title, posting a 7-1-1 record in the final nine games.

In 1964, Holovak assumed the Patriots' General Manager's duties along with his head coaching job. With a 52-46-9 record, he remains the winningest coach in Patriots' history. He left the Pats in 1968 to join the San Francisco 49ers, and has also been associated with the Oakland Raiders (1971) and the New York Jets (1972-76). He served as the Jets' head coach for one game in '76 following the departure of Lou Holtz. Holovak returned to the Patriots as a personnel assistant in 1977 before being promoted to Director of College Scouting the following year.

A native of Lansford, PA, Mike and his wife, Pauline, live in Sarasota, Florida. They have two grown daughters, Michele and Cindy. 96 Houston Oilers **DON MacLACHLAN** Senior Vice-President/Marketing & Broadcasting



k

On Feb. 1, 1991, the Oilers named Don MacLachlan as team's Vice-President/Marketing and Broadcasting. He was promoted to Senior Vice-President on Sept. 2, 1993. MacLachlan joined the Oilers from Northwestern University where he served as Associate Athletic Director for Public Affairs.

In his present position, MacLachlan is responsible for overseeing the daily operations of the Oilers' marketing, broadcasting, ticket office, and public relations departments, as well as overseeing all aspects of game day operations and presentation at Oiler home games. In addition to working closely in continuing the Oilers' marketing efforts, MacLachlan is the primary liaison between the Oilers radio (KTRH) and television rightsholders.

At Northwestern, MacLachlan was responsible for coordinating and negotiating all radio and TV contracts, preparing sales proposals while securing corporate sponsorships, coordinating game management, preparing revenue projections and developing the Wildcats' marketing plan.

Prior to his promotion to Associate Athletic Director in 1988, MacLachlan served from 1985-88 as NU's Assistant Athletic Director. In that role, he supervised Northwestern's ticket office, sports information office, and sales and promotions. From 1981-85, MacLachlan was the Wildcats' Athletic Ticket Manager, handling all phases of the school's ticket operations, including distribution, advertising, sales, accounting and printing. He joined Northwestern in 1978 as their Assistant Sports Information Director and also assumed the duties of Head Men's Golf Coach the following year.

The 40-year-old MacLachlan is a native of Bloomfield Hills. Michigan, and is a graduate of the University of Michigan. He and his wife, Kathy, have two daughters, Shannon (3/12/89) and Kelly (10/8/93). The family resides in Sugar Land, Texas.

### **STEVE UNDERWOOD**

Vice-President/General Counsel



On March 6, 1992, Steve Underwood joined the Oilers in the newly created position of Vice-President/General Counsel. In his post, Underwood handles a myriad of legal functions, including involvement in player contracts, promotional and corporate contracts and litigation. He also serves as General Counsel for KSA Industries, K.S. "Bud" Adams, Jr.'s private holding company.

Prior to joining the Oilers, Underwood was an attorney for the Houston firm of Caldwell and Hurst since 1977. For his entire tenure there, Underwood served as the Oilers' primary counsel.

From 1981-85, Underwood also served as a part-time business law/real estate instructor at San Jacinto Junior College. He also worked in that same capacity at Baytown's Lee College from 1980-81. Underwood is a member of the Houston Bar Association, licensed attorney in the U.S. Federal Court system, and member of the Entertainment and Sports Law Section of the State Bar of Texas. Underwood was issued a special citation in 1990 by a student society at Texas Southern University's College of Law for his "educational contribution to the college."


A native of Baytown, Texas, Underwood received his B.S. degree from the University of Texas and his law degree from the University of Houston. From 1974-76, while a law student at UH, he was a legislative aide in the Texas State Legislature.

Steve has four children, including daughters, Christy (4/6/74), Melissa (1/11/80) and Providence (3/2/95), and son, Dennis (12/12/91). Steve and his wife Frances reside in Rosharon, Texas.

'96 Houston Oilers

# **JEFF FISHER**

Head Coach



Jeff Fisher became the Oilers' 15th head coach officially on Jan. 5, 1995, after closing his first campaign with the Oilers as Head Coach/Defensive Coordinator. He was elevated to that title after Jack Pardee was relieved of his duties on Nov. 14, 1994.

In his first 22 games as head coach, the Oilers have an 8-14 record, including eight wins in their last 17 games. Fisher, as he did as interim head coach for the last six games of '94, has managed to keep the team focused and improving. He, with the help of Floyd Reese, has pieced together a veteran coaching staff. "I think both Floyd and I want the same thing with my staff — teachers," said Fisher, "To rebuild today, you need players contributing much sooner than later. The only way to accomplish that is to teach and that's what we do here."

And the Oilers learned, improving their number of wins by five games from '94 to '95. Offensively, the club surrendered 33 fewer sacks (32 in '95), and converted 43.4% of their third-down opportunitics (seventh in the NFL). Defensively, the club improved its overall rank from ninth to fifth and recorded 21 interceptions versus 14 in '94. But, more importantly, the Oilers established themselves in four categories that Fisher had earmarked before the season: the team reduced its number of penalties from 115 to 98, improved their turnover ratio from -16 to even, increased time of possession from 29:06 to 32:12 (first in NFL), and forced 38 total turnovers (third in NFL). "To win in this league, it is my belief that you have to control the clock, force more turnovers than you make, commit less penalties than your opponent, and make big plays," said Fisher. "When you accomplish all four of those things your not going to lose, when you accomplish three you're going to win 75% of the time, if you satisfy two of the four you've got a 50-50 shot, and with one of the four a 25% chance. It's that simple."

Fisher originally joined the Oilers Feb. 9, 1994, after spending two seasons as the defensive backs coach for the San Francisco 49ers. Fisher's hiring was a perfect fit for the Oilers who were looking for a young, aggressive coach who had experience in the "46" defense. Fisher had worked with the "46" for several years with former Houston Defensive Coordinator Buddy Ryan. Fisher took over a defense that achieved dominant status in 1993, but had lost several key components to free agency. In 1993, the Oilers led the NFL in sacks (52), interceptions (26), run defense (79.6 yards per game), opponent third down efficiency (30.8%) and defensive touchdowns (6). Houston's 43 takeaways ranked second in the league behind Buffalo's 47. Fisher's challenge was in his ability to mix in the necessary new players with the returning veterans, while still maintaining a high level of performance.

Although the Oilers defense suffered some set backs and the olfense struggled throughout the year, Fisher was able to keep the defensive unit together while improving their overall NFL defensive ranking from 14th to ninth, no easy task considering the offense had fallen from third to 26th. In his first off-season as a head coach, Fisher assembled a staff of veteran coaches with proven track records. Already possessing a keen understanding and solid knowledge on the defensive side of the ball, his first hire was Offensive Coordinator Jerry Rhome. Fisher then added Les Steckel (wide receivers/tight ends) and Sherman Smith (running backs), while reassigning Dick Coury. "I have studied offenses for a long time, and have never liked facing a Jerry Rhome style offense — now that's not a problem," said Fisher prior to the '95 season.

Fisher also added Steve Sidwell (defensive coordinator) and Rod Perry (defensive backs) to his defensive staff while tabbing Russ Purnell as special teams coach and retaining Gregg Williams (linebackers). This past off-season, after losing offensive line coach Larry Beightol to the Dolphins, Fisher grabbed long-time NFL assistant Warren "Rennie" Simmons to handle offensive line duties, and then added Alan Lowry, who Fisher coached with at San Francisco, as defensive assistant/quality control coach. "Having a solid staff that has a nice blend, of not only coaching experience but playing experience, is important with the way the game is going in the 90's," said Fisher.

The staff Fisher has put together has a combined-total of 136 years of coaching experience in the National Football League alone, and has taken part in a total of 62-playoff seasons and 11 Super Bowls.

Prior to working for San Francisco, the 38-year-old Fisher served as defensive coordinator for the Rams for the 1991 season. From 1986-90, he was an assistant coach for Ryan with the Eagles, holding the title of Defensive Backs Coach from 1986-88 before becoming the NFL's youngest defensive coordinator. In 1989, under Fisher's tutelage, the Eagle "D" ranked first in the NFL in interceptions (30) and sacks (62). The following season, Philly's defense paced the league in rushing defense and ranked second in sacks.

From 1981-85, Fisher was a cornerback for the Chicago Bears after being a seventh-round draft choice from USC. He missed the Bears' '85 Super Bowl season, spending the year on injured reserve with an ankle injury that prematurely ended his playing career. During that season, Fisher assisted Ryan as an "unofficial" coach as the Bears ultimately defeated the New England Patriots in Super Bowl XX. Overall, Fisher played in 49 games for the Bears and had five interceptions, while also returning punts and kickoffs. He remains the Bears' all-time leader in punt return yards/season (509, 1981); punt returns/season (58, 1984); and punt returns/game (8,



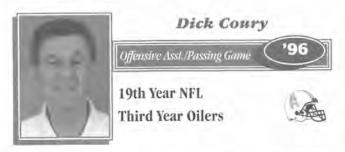
Executive VP/General Manager Floyd Reese, flead Coach Jeff Fisher and Defensive fane Coach Rex Norris keep a warchful eye over the Oilers' June mini-camp.

96 Houston Oilers

12.16.84). Fisher's 88-yard punt return for a touchdown in 1981 (9/20/81 vs. Buccancers) was the longest PR by a Bear in 39 years.

As a collegian, Fisher played for John Robinson in a star-studded defensive backfield that included Ronnie Lott, Dennis Smith and Jocy Browner. Current Oiler center Bruce Matthews was also one of Fisher's USC teammates. Fisher's career statistics included five interceptions and 108 tackles. He also served as the Trojans' backup placekicker and was a PAC-10 All-Academic selection in 1980.

Fisher, a native of Culver City, California, was a high school All-America wide receiver at Taft High in Woodland Hills (CA). Jeff and his wife, Juli, have three children, sons, Brandon (6/19/87) and Trenton (6/19/92), and daughter Tara (1/27/89).



Coury joined the Oilers as offensive coordinator Fcb. 8, 1994, and this season will mark his second as offensive assistant passing game after making the switch prior to last season. In '95, Coury's primary function was working with the tight ends and H-backs in the Oilers' new offensive system. He was an instrumental part in helping the Oilers officially switch from the "Run 'N Shoot" to a more conventional offense at the end of the '94 campaign.

A veteran NFL coach, Coury brings a wealth of solid experience to Houston. He came to the Oilers after spending the 1993 season coaching tight ends for the Minnesota Vikings. From 1991-92, Coury was the offensive coordinator for the New England Patriots after spending 1986-90 coaching quarterbacks for the Los Angeles Rams. While with the Rams, Coury tutored QB Jim Everett who enjoyed his most productive seasons. While Coury was with the Rams, Everett twice led the league in touchdown passes while also becoming the first quarterback in Rams' annals to throw for over 4,000 yards.


Coury was a head coach in all three years of the United States Football League's existence as the boss of the Breakers. That franchise spent '83 in Boston before relocating to New Orleans in '84 and to Portland in '85. He was named USFL Coach of the Year in 1983. Coury got the opportunity to be a USFL head coach after spending six seasons (1976-81) as wide receivers coach for the Philadelphia Eagles under Head Coach Dick Vermeil. The '81 Eagles squad advanced to the Super Bowl. In 1975, Coury was the linebackers coach for the San Diego Chargers.

Coury got his first professional head coaching post in 1974 when he served as Head Coach/President of Operations for the Portland Storm of the World Football League. Coury went to the Storm after tutoring wide receivers for the Denver Broncos from 1972-73.

From 1970-71, Coury was the head coach for Cal State Fullerton's new program, leading the Titans to a pair of winning records and a bowl appearance. Prior to assuming that job, Coury was John McKay's defensive coordinator at USC from 1967-69 as the Trojans earned a Rose Bowl berth in each of those seasons and captured the national championship in '67. Coury began his coaching career as the head coach at Mater Dei High School in Santa Ana, California where he posted a nine-year record of 96-9-3. Coury earned his degree from Notre Dame. He was born in Athens. Ohio. Dick and his

96 Houston Oilers

wife, Bonnie, have seven children, including sons, Mike (10/1/54), Rick (6/6/56), Steve (7/3/57), Rob (10/14/58) and Tim (10/29/63), and daughters, Catherine (5/1/60) and Linda (3/7/62).



Alan Lowry joined the Oilers in the capacity of defensive assistant/quality control on March 26, 1996. Lowry, 45, will be responsible for defensive quality control while assisting the defensive positional coaches. Lowry will break-down film of Oiler opponents and picce together coaching reports on their offensive tendencies as well as monitoring the Oilers' defensive tendencies. Lowry joins the Oilers after a four-year stint with the San Francisco 49ers (1992-95) where he served as special teams coach.

Lowry's coaching career started at Virginia Tech (1974) after finishing a SWC playing career as an All-SWC defensive back and quarterback. The following season he moved to Wyoming (1975). He spent one season (1976) in the Dallas Cowboys scouting department before returning to the University of Texas (1977-81) for five seasons as the defensive backs coach.

Prior to joining the 49ers. Lowry spent nine seasons with the Dallas Cowboys (1982-90). He originally joined the Cowboys in '82 as their special teams coach before shifting to receivers (1988-90). In 1991, he served as the special teams/tight ends coach for the Tampa Bay Buccaneers.

Lowry, a native of Miami, Oklahoma, resides in Houston with his wife, Donna. The couple has two daughters, Marta (8/22/83) and Lindsay (4/3/88).



Mike Munchak, who joined the Oilers front office prior to the '94 campaign, will assist the offensive coaching staff and provide quality control. He will be responsible for breaking down film of Oiler opponents and compiling coaching reports on their defensive tendencies.

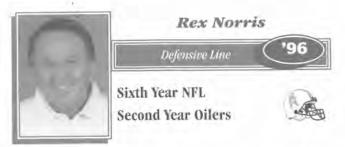
As with last season, Munchak will continue to work on special projects for Executive Vice-President/General Manager Floyd Reese in addition to his other duties.

Munchak joined the Oilers front office after a stellar 12-year playing career (1982-93) at left guard after being selected in the first round of the '82 NFL Draft out of Penn State. He retired on July 21. 1994, after setting a club mark with nine Pro Bowl selections (seven as starter) and finishing fourth on the Oilers' all-time games

'96 Houston Oilers 14

played list with 159. He had his #63 jersey retired last Nov. 6, marking only the fourth jersey in Oiler history to be retired (Earl Campbell's #34, Jim Norton's #43 and Elvin Bethea's #65 are the others).

Born March 5, 1960, in Scranton, Pennsylvania, Munchak is married to Marci (5/14/83). The couple resides in Sugar Land, Texas, with daughters, Alexandria (8/13/86) and Julie (4/12/88). Munchak is a prominent investor in eight Gold's Gym franchises (five in Houston, three in Dallas).



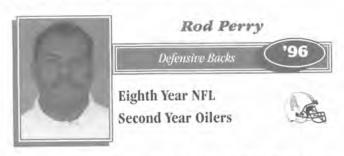
Rex Norris joined the Oilers' staff on Feb. 14, 1995, after spending the '94 season with the Denver Broncos in the same capacity. Prior to joining the Broncos, Norris handled defensive line duties at the University of Texas from 1992-93.

Norris enters his 32nd season of coaching in 1996, including his sixth season in the NFL. He also worked in the NFL from 1985-87, when he served as the defensive line coach of the Detroit Lions.

After stints at Carrolton Turner High and Navarro Junior College, Norris joined Texas A&M in 1972 before moving to Oklahoma as a key assistant to Barry Switzer for 11 seasons (1973-83). During his stay at Oklahoma, he coached the defensive line (last three as assistant head coach), helping shape players such as Tony Casillas and LeRoy Selmon, as well as producing seven First-Team All-Americans and helping lead the Sooners to eight bowl appearances.

Prior to joining the Lions, Norris spent 1984 as an assistant coach at Arizona State. He returned to the college ranks in 1988-89 as defensive line coach at Florida. From 1990-91, Norris coached the defensive line at the University of Tennessee before moving to Texas in '92.

Norris, who was born in Tipton, Indiana, was raised in San Angelo, Texas, and was a Junior College All-American at San Angelo J.C. before completing his playing career at East Texas State in 1962. Rex and his wife, Melinda, have four children, Rex Jr., Whitney Rae Gohlke, Nolan Watson and Amanda Watson. The couple resides in Sugar Land, Texas.



Rod Perry joined the Oilers staff on Jan. 17, 1995. He took over a secondary that's interception rate dropped in 1994. And guided the unit, despite significant injuries, to a 19-interception season. The unit had dipped to just 14 thefts in '94. Perry also helped CB

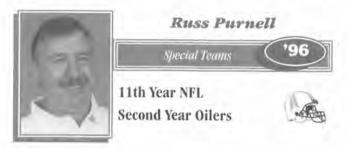
96 Houston Oilers

Darryll Lewis and S Blaine Bishop make their first trips to the NFL Pro Bowl.

Prior to coming to the Oilers, Perry spent three seasons with the Los Angeles Rams (1992-94) as the team's secondary coach. Prior to joining the Rams, Perry served with the Seattle Seahawks (1989-91) in the same capacity. Both Perry's previous professional stints were served under Head Coach Chuck Knox. In his NFL coaching past, Perry has helped shape the careers of Todd Lyght, Patrick Hunter, Dewayne Harper and Eugene Robinson. Perry Joined the Seahawks after coaching four years at the collegiate level, two years at Fresno State (1987-88), and one each at Fresno City College (1986) and Columbia University (1985).

As a player, Perry was an All-Big Eight selection as a senior at the University of Colorado. He spent eight seasons as a defensive back for the Rams (1975-82) and is a member of the Rams' 40th Anniversary All-Time Team. Perry was selected by the Rams in the fourth round of the NFL draft in 1975. He twice earned Pro Bowl bonors (1978, 1980) and finished his Rams career with 28 interceptions. During his Rams career, Perry played opposite former Oiler defensive backs coach Pat Thomas (1990-92). Perry concluded his playing career with the Cleveland Browns (1983-84).

The 13-year-old Perry lettered in football, basketball and track at Hoover High in Fresno, California, Rod and his wife, Patrice, have three children, sons, Rodney (2/1/79) and Ryan (10/23/85), and daughter, Miranda (10/26/94). The couple resides in Sugar Land, Texas.



Russ Purnell joined the Oilers staff on Jan. 27, 1995, as special teams coach after spending nine seasons (1986-94) with the Seattle Seahawks, including three (1992-94) as special teams/tight ends coach. Under Purnell's direction the Oilers coverage teams continued to excel, finishing 11th in the league on punt coverage and fifth on kickoff returns. His special teams were among the upper eachelon for three seasons and led the AFC (second in NFL) in kickoff coverage by allowing opponents to start drives at their own 25.5-yard line in 1994.

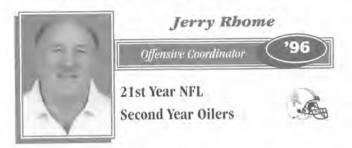
Purnell began his college coaching career at his alma mater, Whittier College, as a graduate assistant in 1970. He then coached three seasons at the University of Southern California (1982-84), handling both special teams and tight ends before moving to the Seahawks in '86.

Purnell originally joined the Seahawks on July 17, 1986, and was named offensive special assignments coach by Chuck Knox. He added tight ends in 1987 along with assisting with the special teams until being promoted to special teams/tight ends coach on Jan. 10, 1992.

After graduating from Huntington Beach High in Huntington Beach, California, Purnell started his college playing career as a center at Orange Coast College (CA) before transferring to Whittier College, where he was an all-league choice and team captain. Purnell began his coaching career in the high school ranks at Corona del Mar High (1972) and Edison High (1973-81) before joining John Robinson's staff at Southern California. Russ, his wife, Jill

96 Houston Oilers C)

(6/13/87), son. Timothy (5/11/88), and twins. Erin and Jonathan (2/11/91), reside in Sugar Land. Texas.



Jerry Rhome was named offensive coordinator on Jan. 15, 1995. after spending one season as wide receivers coach for the Minnesota Vikings. Under his direction, the Oilers offense improved in several areas, including sacks allowed (65 in '94 to 32 in '95) and third-down efficiency (43.4 percent, seventh in NFL). The Oilers also finished first in the NFL in time of possession with a 32:12 mark. More importantly, Rhome's role last year also included the tutaledge of quarterback Steve McNair. Rhome worked for 45 minutes after every practice during the regular season preparing McNair for his eventual debut. While Rhome was with the Vikings, Minnesota had the most prolific receiving tandem in league history (207 total receptions) as wide receiver Cris Carter set an NFL record with 122 receptions and receiver Jake Reed caught a career-high 85.

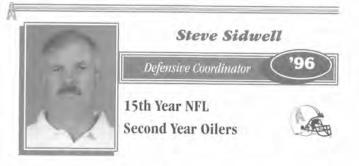
Prior to coaching with the Vikings, Rhome spent four seasons (1990-93) as the offensive coordinator of the then-Phoenix Cardinals. In 1993, Phoenix finished in the top three in the NFC in total offense (352.8 yards), average gain per play (5.2 yards), third down efficiency (46.2%), sacks per play (.06) and time of possession (31:54). Before coming to Phoenix, Rhome served as quarterbacks coach in Dallas (1989) and as offensive coordinator in San Diego (1988).

Rhome began his NFL coaching career with the expansion Scattle Seahawks (1976-1982), including the last five years as the team's offensive coordinator. From 1983-87, Rhome served as quarterbacks coach for the Washington Redskins before joining the Chargers in '88. Prior to joining the Seahawks, Rhome served as offensive coordinator at the University of Tulsa (1973-74) and had a hand in the early development of Hall-of-Fame receiver Steve Largent.

Known as a top developer of talent, especially quarterbacks, Rhome has coached such NFL signal callers as Jim Zorn and Dave Krieg (Seattle, 1976-82); Joe Theismann, Doug Williams and Mark Rypien (Washington, 1983-87); Troy Aikman (Dallas, 1989); and Steve Beuerlein (Phoenix, 1990-93).

Rhome is a former Oiler quarterback, having played in Houston in 1970 during an eight-year NFL career. Originally drafted by the Dallas Cowboys and the New York Jets, he played for the Cowboys (1965-68), the Cleveland Browns (1969), Oilers (1970) and the Los Angeles Rams (1971-72). He played collegiately at Southern Methodist (1960-61) and Tulsa (1963-64). In 1964, Rhome was the Heisman Trophy runner-up and Walter Camp Trophy recipient after breaking 17 NCAA passing records.

Rhome ia a native of Dallas and carned All-America honors at Sunset High. Jerry and his wife, Sharon, have two daughters. Shannon and Nicole, and one son, Brett. The couple resides in Missouri City, Texas.



Steve Sidwell was named defensive coordinator by Jeff Fisher on Feb. 10, 1995, after spending nine seasons with the New Orleans Saints in the same capacity.

In his first season in Houston, Sidwell helped the Oilers defensive unit improve from ninth ('94) to a defensive ranking of fifth in '95. The Oilers' defense also finished third in the NFL (led AFC) in takeaways with 38 (21 interceptions, 17 fumble recoveries).

Under his direction (1986-94), the Saints defense was one of the best in the league as they led the NFL in points allowed (1991-92), rush defense (1989) and pass defense (1992-93). Before coming to the Oilers, Sidwell spent one month with the Green Bay Packers as linebackers coach.

With the addition of Sidwell, the Oilers are planning to mesh two different defensive philosophies. "Steve is an experienced coach who has directed a defense over the last nine years that has been one of the best in the NFL." Oilers Head Coach Jeff Fisher said. "He brings in another philosophy that we can eventually add to our defensive scheme to increase the productivity of our defensive unit. The wealth of new ideas he brings is valuable because defenses in the NFL are constantly changing."

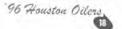
Sidwell's coaching career began at his alma mater, Colorado, where he was an All-Conference linebacker (1962-65), working with the linebackers from 1966-73. From Colorado, he went on to be defensive coordinator at the University of Nevada-Las Vegas (1974-75) and later at Southern Methodist (1976-81).

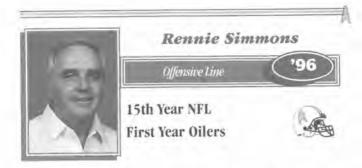
His NFL coaching career began in New England, where he coached linebackers from 1982-84. Prior to joining the Saints in '86, he served one season in Indianapolis (1985) as the team's defensive line coach.

The 51-year-old Sidwell, resides in Sugar Land, Texas, with his wife, Katy (6/12/68). The couple have two sons, Brad (12/25/69) and Scott (11/8/71).



Offensive coaches Dick Coury. Mike Munchak and Rennie Simmons oversee a drill at the Offers' '96 mini-camp.





Warren "Rennie" Simmons joined the Oilers on March 26, 1996, after spending one season at the University of Vanderbilt. Simmons, entering his 15th NFL season, will take over an offensive line that improved in sacks allowed from 65 in '94 to 32 in '95 and sent two players (G Bruce Matthews and C Mark Stepnoski) to the NFL's Pro Bowl.

Simmons originally began his NFL coaching career with the Washington Redskins in 1981. He served the Skins' as tight ends coach (1981-89) and offensive line coach (1990-91), before becoming the receivers coach from 1992-93. During his two-year stint as an offensive line coach, the Redskins allowed just 31 sacks, including a club-record and NFL-leading nine en route to Super Bowl XXVI. Simmons also had a one-year stint with the L.A. Rams (1994).

Simmons began his coaching career at California State-Fullerton (1974-78) and Cerritos Junior College (1978-80) before joining the Redskins. He played center at San Diego State (1961-65).

Born on February 25, 1942 in Poughkeepsie. New York, Rennie grew up in Santa Fe, California, and attended Santa Fe High with Joe Gibbs. Rennie and his wife, Carol, have two children. Rod, and Karen. They reside in Houston, Texas.



Sberman Smith
Running Backs '96
Second Year NFL
Second Year Oilers

Sherman Smith was named to the position of running backs coach on Feb. 14, 1995, after spending three seasons in the college ranks, coaching for the Fighting Illini of Illinois. With the Oilers, Smith oversaw the development of rookie runner Rodney Thomas. Thomas gained 947 yards and caught 39 passes in the Oilers' new offensive system. In '96, he will add Heisman Trophy winner Eddie George and veteran Ronnic Harmon to his group.

At Illinois, Smith served as tight ends coach from 1992-93 and added running backs to his title in '94.

Smith, an all-star player for Miami University (Ohio) and with the NFL's Seattle Seahawks, moved to the University of Illinois after coaching the running backs at his alma mater for two seasons (1990-91).

After joining the Seahawks as a second-round draft choice in 1976, Smith went on to play nine years in the NFL. Of those nine seasons, seven (1976-82) were under then-Scattle offensive coordinator and present Oiler Offensive Coordinator Jerry Rhome. Smith led a fledgling Seahawk team in rushing in each of his first four seasons, finishing his Seattle tenure with 3,429 yards and 28 touch-

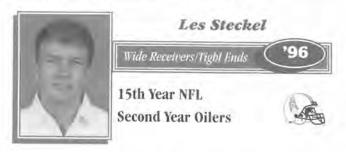
96 Houston Oilers

downs on 810 attempts. He still ranks among the all-time rushers in Seahawks' history. Smith concluded his NFL playing career with the San Diego Chargers (1983-84).

As a collegian, Smith lettered four seasons (1972-75) as a quarterback at Miami (Ohio). He started in his final three campaigns, leading the Redskins to the Mid-American Conference crown in each year while compiling a 33-1-1 record.

After retiring from the Chargers in 1984 with a knee injury, Smith began teaching in the Northwest where he coached and taught at Redmond Junior High before returning to the college level as a coach in '90.

A Native of Youngstown, Ohio, he and his wife, Sharon, have two children, daughter, Shavonne (2/1/80), and son, Sherman (2/1/82). The couple resides in Missouri City, Texas.



Les Steckel was added to the Oilers staff as wide receivers/tight ends coach on Jan. 24, 1995, after spending two seasons serving with the Denver Broncos in the same capacity.

In his first season with the Oflers, he aided in the development of third-round choice Chris Sanders, who recorded 35 catches for 823 yards, a league-leading 23.5 yards-per-catch average and nine touchdowns. Sanders produced 12 catches of at least 35 yards or more (a franchise record) and had three multi-touchdown games.

In his two years with the Broncos (1993-94), tight end Shannon Sharpe caught 168 passes (81 in '93, 87 in '94) for 2,005 yards (995 in '93, 1,010 in '94). Sharpe's 87 receptions in '94 was the third highest total in Broncos' history, and two of his three consecutive Pro Bowl selections came while under the direction of Steckel. Sharpe also recorded his first 1,000-yard receiving season.


Prior to his work with the Broncos, Steckel was the offensive coordinator at the University of Colorado (1991-92). Steckel took a year off from football in 1990 after serving as offensive coordinator at Brown University in '89. From 1985-88, Steckel coached the quarterbacks and wide receivers for the New England Patriots, playing a key role in the Patriots' '85 Super Bowl run. He joined New England after a six-year stint in Minnesota (1979-84), serving as the Vikings head coach in his final campaign there. Steckel's first job in the NFL coaching fraternity was in San Francisco (1978) where he coached receivers.

Steckel began his coaching career at Colorado, first serving as a graduate assistant with the defense in 1972 before coaching tight ends and receivers for four seasons (1973-76). He served as the offensive line coach at Navy for one season (1977) prior to jumping to the NFL in '78.

A decorated Vietnam veteran as an infantry officer, Steckel was commissioned as a second lieutenant at the end of Officer's Candidate School. He is presently a Colonel in the United States Marine Corps Reserves. Steckel was also a two-year starter at tailback for the Quantico Marines during his military career.

A native of North Hampton. Pennsylvania, Steckel is married to Chris and has three children, daughter, Lesley (5/6/81), and sons, C.T. (4/20/78) and Luke (4/28/85). They reside in Sugar Land, Texas.

96 Houston Oilers

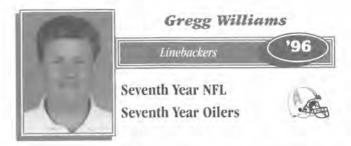


Steve Watterson is recognized as one of the top strength and rehabilitation experts in the NFL. In 1992, Watterson received the biggest honor of his career when he was named Professional Strength and Conditioning Coach of the Year. Watterson has been instrumental in helping to develop and implement various strength and conditioning programs with the Oilers and directs the Oilers' successful off-season conditioning program. Watterson joined the Oilers in 1986 as Strength and Conditioning Coordinator before becoming an assistant coach in those areas prior to the 1988 season.

Before coming to the Oilers, Watterson spent two seasons (1984-85) as the assistant trainer for the Philadelphia Eagles. From 1979-80, he served as the head trainer at Tucson (AZ) High School before accepting a similar post at Amphitheater High School in Tueson (1980-84). Watterson's other activities have included serving as a trainer at the 1982 Olympic Development Camp and at the National Sports Festival in Colorado Springs in 1983. Following the 1990 season, Watterson received national attention when he personally supervised the rehabilitation of auto racing superstar A.J. Foyt, Foyt was able to come back from severe leg injuries to race in the 1991 Indianapolis 500.

Watterson has patents pending on shoulder and leg rehabilitation devices and on a leg measuring device through his company, Kelsea Plus Corp. He received his bachelor's degree from Rhode Island and his master's degree from Arizona.

A native of Newport, Rhode Island, Steve and his wife, Kathryn (7/2/94), reside in Sugar Land, Texas, with daughter, Kelsea (9/27/88), and sons, Brock (9/8/94) and Cole (11/9/95).



For the third-consecutive season, Williams will have control of the Oilers' linebackers after spending the '93 campaign as the team's special teams coach. Despite suffering injuries to starters Al Smith and Micheal Barrow, Williams' unit played a key role in the Oilers improvement on the defensive side of the ball in '95. The unit produced two of the team's top three tacklers (Barrow, Eddie Robinson) and combined to record 8.5 quarterback sacks, eight forced fumbles, ten passes defensed, three fumble recoveries and one interception (returned for a score).

In 1993, Williams' special teams unit showed a renewed aggressiveness that quickly carned respect around the league. The Oilers had the top-rated punting game, were third in field goal percentage

96 Houston Oilers 21

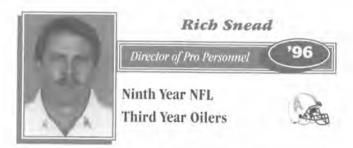
and rated sixth in kickoff return defense. In taking over the linebackers, Williams has continued to aide in the development of young talent, including Joe Bowden and Micheal Barrow, Barron Wortham as well as Pro Bowler Al Smith.

From 1990-92, Williams served as the club's quality control coordinator. In that role, he was responsible for breaking down film of Oiler opponents and compiling coaching reports on their offensive/defensive tendencies. In addition, Williams has previously assisted in the coaching of the Oilers' defensive backs, has set up the "scout" teams for Oiler practice sessions and has helped the defensive coaching staff on game day.

Prior to joining the Oilers. Williams spent the 1988-89 seasons as a graduate assistant (worked with linebackers) at the University of Houston for former Oiler Head Coach Jack Pardee. From 1984-87, Williams was the head coach at Belton (MO) High School after spending the 1980-83 campaigns as an assistant coach at Excelsior Springs (MO) High School.

Born in Excelsior Springs, Missouri, Williams played football (quarterback) and baseball at Northeast Missouri State where he received his B.S. degree. He later earned his master's in education from Central Missouri State. Gregg and his wife, Leigh Ann (8/5/78), have two sons, Blake (12/30/84) and Chase (10/16/91), and a daughter, Amy (3/12/90). The family resides in Katy, Texas.

# FOOTBALL OPERATIONS AND SCOUTING




On June 27, 1994, Rich Snead joined the Ollers in a newly created position of Director of Pro Personnel. Snead's responsibilities include the evaluation and grading of league personnel, researching free agents, and monitoring waiver and possible trade transactions.

Snead came to the Oilers after spending four seasons (1990-93) as a pro football scout for the Los Angeles Raiders. Prior to his stint with the Raiders, Snead worked as a scout for the San Diego Chargers from 1988-89. He began his pro career in the United States Football League (USFL), serving as Director of Player Personnel for the Los Angeles Express from 1984-86 after spending the '83 season as a scout for the Oklahoma Outlaws.

Snead's coaching experience includes a stint as wide receivers and quarterbacks coach at Santa Ana College from 1979-82. He earned his degree in physical education from Long Beach State University.

Born Nov. 6, 1955, in San Gabriel, California, Rich and his wife, M'Lissa, have one son, Bill (20).




In his third season with the club, Ray Biggs will be responsible for scouting the west coast for the Oilers. Biggs joined the team on June 28, 1994, after spending five years (1989-93) as a northwest area scout for National Football Scouting, Inc.

Prior to his scouting work, Biggs embarked on a successful coaching career, starting as an assistant at Walla Walla Community College (1969-71). In 1972, he began work on his master's degree at Colorado State and was a graduate assistant with the football program. From 1976-82, he was the assistant head coach and coordinated recruiting at Mesa State College before moving to Yakima Valley College (1983-89) in a similar role.

A native of Walla Walla, Washington, Biggs played two years at defensive tackle at Montana State where he earned a B.S. in business management. He received his master's degree in college student personnel administration from Colorado State in 1975.

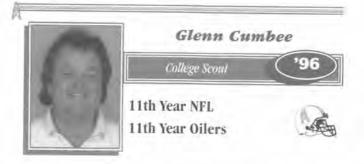
Born Oct. 12, 1946, Ray and his wife. Lynn (6/10/72), have two sons, Dave (18) and Chris (15). The family resides in Selah, Washington.



C.O. Brocato joined the Oilers in 1981 for his second tour of duty with the club as a scout. He is responsible for researching all college talent in the central United States. Brocato was recently selected as one of the top ten scouts in the NFL in a newspaper poll of league general managers.

Following his graduation from Baylor University, Brocato coached in the high school ranks as head coach at Jesuit High School in Shreveport, Louisiana. In 1968, he assumed the title of Defensive Coordinator at Northern Arizona, remaining at the Flagstaff school for three seasons. From 1971-74, he held a similar post at Texas-Arlington before joining the Oilers in a scouting capacity from 1974-76. From 1977 until rejoining the Oilers, Brocato served as a scout for the United Scouting Combine.

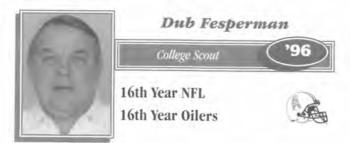
Born Oct. 31, 1929, C.O. and his wife, Lucy, have one daughter. Becky. The family resides in Arlington, Texas.



The man responsible for scouting the southeast and midwest regions for Houston is 11-year Oiler scout Glenn Cumbee.

As a collegian, Cumbee attended Baptist College and the University of South Carolina. He then embarked on a successful high school coaching career in South Carolina, first serving as head coach at Paul Knox High School in North Augusta (1970-71) before moving to Ridge Spring-Monetta High School from 1972-73. In 1974, Cumbee began a stint as defensive coordinator at Newberry (SC) College, remaining there until 1978. He coached linebackers at East Tennessee State in 1979 before entering private business for two years. In 1982, Cumbee joined the National Scouting Combine before accepting his current position with the Oilers.

Born Sept. 2, 1948, Glenn and his wife, Susan, have a daughter, Meredith (6/25/79), and reside in Newberry, South Carolina.



The responsibilities of scouting the east coast for the Oilers belongs to Dub Fesperman. The 62-year-old Fesperman joined the Oilers in '81 after successful college coaching and scouting career

A graduate of Duke University where he played both football and baseball, Fesperman began his career as a coach in the North Carolina school system from 1957-60. After that, he accepted a position as defensive line coach at Wake Forest, spending three years working for the Demon Deacons. From 1964-66, Fesperman served in the same capacity at Tulane (asst. head coach in '66) before joining Bobby Dodd's staff at Georgia Tech (1967-68). In 1969, Fesperman became defensive coordinator at Massachusetts before accepting a similar post at Dartmouth (1972-74). Fesperman joined the CEPO Scouting Combine in 1975 (later merged with United States Scouting Service) before coming to the Oilers.


Born Dec. 21, 1933, Dub and his wife. Marie, have two grown daughters, Anne and Sandra. The family resides in Pinehurst, North Carolina.

**ADMINISTRATIVE STAFF** 



Lewis Mangum

Director of Business Operations



chasing, day-to-day administration of Sky Box Management, and serves as a liaison with Astrodome USA.

The 59-year-old Mangum previously had over 24 years of experience working for the Oilers and also for Owner K.S. "Bud" Adams, Jr.'s ADA Oil Company. From 1961-65, Mangum was an Accounting Supervisor for ADA before moving over to the Oilers in '66. While serving as Business Manager, he left the Oilers in 1983 after having also served the club as an accountant, controller and Director of Ticket Operations.

From 1983-85. Mangum was the Director of Operations for the Houston Gamblers of the United States Football League. After working for the Gamblers, he joined the Greater Houston Orthopedic Center as Manager of Business Affairs, a position he held until rejoining the Oilers.

Mangum, a native of Kosciusko, Mississippi, attended the University of Mississippi before graduating from the University of Houston. Lewis has twin daughters, Lucy and Laura, a son, Larry and one grand daughter, Lucy Evelyn (7/30/95). He resides in Pearland, Texas.



Dave Pearson Director of Media Relations & Services

Dave Pearson is currently in his third season as Director of Media Relations and Services for the Oilers. He rejoined the club after spending two seasons (1992-93) as the Assistant Director of Public Relations with the Los Angeles Rams. Pearson was previ-

ously with the Oilers from 1990-91, serving as an intern in media services.

Prior to his first stint with the Oilers, Pearson worked as an intern with the Seattle Seahawks from 1989-90.

With the Oilers, Pearson is responsible for coordinating all football related media coverage for the team. Pearson is the liaison between the local/national media and the Oiler players and coaches. He also writes the team's press releases, compiles statistics and works in conjunction with the TV networks in the televising of Oiler games.

A native of Tacoma, Washington, Pearson carned a B.A. in communications from Pacific Lutheran University in 1989 after transferring from Whitworth College (Spokane, WA).

Dave and his wife Elizabeth (5/30.92) have one daughter, Allison Elizabeth (12/23/94). The family resides in Missouri City, Texas.



Rod St. Clair Director of Public & Community Relations

On June 28, 1994, Rod St. Clair was named to the newly created position of Director of Public and Community Relations. In that position, St. Clair is responsible for establishing a community relations program through work with the front office, players

and coaches. In addition, he will be the point man for media inquiries on all non-football related stories. St. Clair will also be involved with the NFL player program geared toward post-football career development.

The 36-year old St. Clair came over to the Oilers from the Indianapolis Colts where he was the Assistant Director of Public Relations since 1990. In addition to assisting in the media relations area, St. Clair served as the Colts' GameDay editor, as well as player appearance representative and handling all community relations aspects for the team. Prior to joining the Colts, St. Clair was an assistant in the Promotions and Public Relations Department of the Los Angeles Clippers of the National Basketball Association (1987-89).

A graduate of Ohio University with both a B.S. degree in journalism and a master's in sports administration, St. Chir began his career as a sports and news reporter for WOUB radio and television in Athens, Ohio, followed by stints at Elmhurst (Illinois) College. California Polytechnic State University in Pomona, and Mt. San Antonio College in Walnut, California.

A native of Columbus. Ohio, Rod and his wife, Suzanne (9/25/92) have two children, stepson, Michael (1/16/84), and daughter, Chelsea (5/4/94).



Jackie Curley

Controller

In 1994. Jackie Curley was named as the Oilers' Controller. She assumed that position after serving as Tax Manager for K.S. "Bud" Adams, Jr.'s KSA Industries since 1989. Curley's responsibilities include supervising the Oilers' accounting depart-

ment, maintaining a system of internal accounting controls and assisting in salary cap accounting.

Prior to joining KSA Industries, Curley worked from 1985-89 for the Houston accounting firm of Coopers and Lybrand.

A graduate of the University of Denver, Curley also earned an M.B.A. from Rice University. A native of Annapolis, Maryland, she is single and resides in Houston.



Marilan Logan Director of Accounting Services

Marilan Logan serves as the Oilers' Director of Accounting Services. Logan's responsibilities include accounting for player contracts, maintaining the club's financial records and aiding club management with special projects. She was previously the

96 Houston Oilers 25

Controller for KSA Industries (the Oilers' parent company) from 1978-84 and for the Oilers from 1982-90.

Prior to joining the Ollers, Logan was in the cost accounting department for Reed Tool Company.

Marilan and her husband, Ricky, reside in Kingwood, Texas with their three children, Sandy (5/31/70), Jeff (9/10/75) and Roy (12/11/80).





Mike Mullis joined the Oilers' organization in June, 1987 as the team's Ticket Manager. In March, 1990, he assumed his current title of Director of Ticket Administration and Services. In that position, he is responsible for overseeing season and single-

game ticket sales. Additionally, he supervises the Oilers' telemarketing efforts and the team gift shop.

Mullis came to the Oilers from the University of Houston where he had worked since 1976. From 1976-84, he served as the Cougars' Ticket Manager before being promoted to Assistant Athletic Director/Business Affairs. In Dec., 1986, Mullis assumed the position of Assistant A.D./Ticket Promotions and Operations at UH before being hired by the Oilers. From 1972-75, Mullis served as Ticket Manager for the Houston Aeros of the World Hockey Association.

A Houston native (Lamar High) and a graduate of the University of Houston, Mike and his wife, Joella, live in Missouri City, Texas, with sons, Michael (2/7/75) and Matthew (2/20/84).



Bill "Mojo" Lackey Memorial Award

The Houston Oilers lost a valued member of their organization with the passing of Bill "Mojo" Lackey on Nov. 2, 1995. Lackey, an equipment assistant, was one of the most popular members of the organization during his 17 years with the team.

On Nov. 12, 1995, K.S. "Bud" Adams, Jr. announced the establishment of the Bill "Mojo" Lackey Memorial Award. The Houston Oilers would honor his memory by presenting this award annually to the Oiler employee who best exemplifies the qualities which characterized Bill "Mojo" Lackey.

"Mojo was a special man who represented all that is good in sports – hard work, dedication and loyalty found in few," said Adams. "Although he will be greatly missed, this memorial award will ensure that his impact on the Oiler organization and the community will never be forgotten."

A \$10,000 check will be donated to charity in the name of the player, coach or front office staff member who possesses the qualities of hard work, dedication, loyalty and generosity that "Mojo" shared with everyone he knew.

Award Recipients

96 Houston Oilers

2

1995 Paul "Hoss" Noska



**Ralph Stolarski** 

Assistant Ticket Manager

Ralph Stolarski came to the Oilers in June, 1987 to serve in the capacity of Assistant Ticket Manager. He assists Mike Mullis in the day-to-day operation of the ticket office.

Prior to his hiring by the Oilers, Stolarski was the Assistant Ticket Manager for the Houston Livestock Show and Rodeo from 1980-87, annually one of the biggest events in the Houston area. For ten years, he worked for the Houston Sports Association, serving as the Astrodome's Assistant Ticket Manager from 1970-75 before being promoted to Ticket Manager (1976-80). Sto-Larski also worked part-time in tickets for the Astrodome for five years (1965-70) while working in the industrial safety industry.

A native Houstonian, Ralph and his wife, Pat reside in Sugar Land, Texas.



Grady Sessums Director of Security

Grady Sessums, a 22-year veteran of law enforcement experience, is involved in every phase of security for the Oilers and KSA Industries. Prior to joining the Oilers, Sessums spent 14 years as a member of the Texas Rangers where he attained the rank of

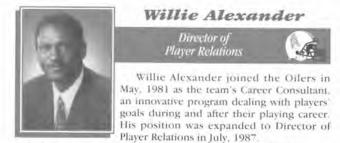
Captain in the Department of Public Safety.

Sessums oversees the team's security matters at home and on the road as well as at training camp. He works closely with local, state and national law enforcement agencies in his current position.

Retired from active service with the Texas Rangers, Sessums holds an instructor's certification from the Texas Commission on Law Enforcement Standards and Education. He attended Southwest Texas State Junior College and Sul Ross State University, serving both as a student and instructor in their law enforcement programs.

A past president and current member of the East Texas Peace Officers' Association, Sessums served in the Marine Corps Reserves from 1954-56 and later in the Air Force from 1956-60. He is a member of the Sheriff's Association of Texas and also serves on the Board of Directors of Crime-Stoppers.

Grady and his wife, Sandy, have two grown children, Steve and Jana, and reside in Cypress, Texas.



Alexander was a defensive back for the Oilers from 1971-79, participating in 123 of 130 regular season games. He finished his NFL

96 Houston Oilers 23

career with 23 interceptions, and his 95-yard touchdown return on a pickoff against Green Bay in 1977 is the second longest in Oilers" history. Alexander was a sixth-round draft choice of the Oilers in 1971 after a standout college career at Alcorn A&M.

Alexander has spent the last 21 years in the insurance/financial planning industry in Houston and is also an employee benefits consultant. He heads W.J. Alexander and Associates, a Houston-based company. In his position with the Oilers, he counsels players concerning their outside opportunities for employment in the Houston area. In addition, he encourages players to complete their degree requirements, and offers general assistance in adjusting to the NFL and the Houston community.

Alexander is a past president of the Houston Ronald McDonald House and serves on its Board of Directors. In addition, he is on the Board of Directors for the United Negro College Fund, the Greater Houston Partnership, American Red Cross, and Unity National Bank. Willie and his wife. Carolyn, reside in Houston with their children, Michael (5/20/78) and Alexis (3/22/80).



David Lang Director of City, State & Governmental Affairs

David A. Lang joined KSA Industries and its subsidiary, the Houston Oilers, in June of 1993 as Assistant to the Chairman of the Board and now serves in the newly created position of Director of City, State and Governmental Affairs for both companies. In

this role he serves as the liaison with local, state and governmental leaders and entities.

Prior to joining KSA Industries and the Oilers, the 32-year-old Lang served as Vice-President for Development of the Sigma Chi Fraternity Foundation in Evanston, Illinois. There he directed record-setting fundraising programs. He also served as Vice-Chairman of the Junior Board for the prestigious Art Institute of Chicago.

Lang, an Eagle Scout, served as Council Ticket Sales Chairman for the '95 Sam Houston Area Council, B.S.A. Scout Fair. The Scout Fair, held Dec. 2, 1995, annually draws more than 85,000 scouts, adult leaders and visitors, and is a major fundraiser for this area's Boy Scouts of America.

Lang grew up in Fort Worth, Texas, and is a 1987 graduate of Stephen F. Austin State University (Nacogdoches, Texas), where he was an active student leader and served as President for the local chapter of Sigma Chi Fraternity. He is an avid triathlete and resides in Houston.



Steve Reese

Director of Computer Services

Steve Reese serves as the Director of Computer Services for the Oilers in addition to serving in a similar role for KSA Industries, the Oilers' parent company. In his role with the Oilers, he is responsible for managing the organization's state-of-the-art com-

puter and telecommunication systems, as well as systems planning, analysis, design and implementation. Additionally, Reese's responsibilities include consulting with other KSA affiliates in the automotive, travel and ranching industries. Recently, Reese was named cochairman of the NFL's Technical Advisory Committee, which ad-

96 Houston Oilers

dresses league-wide computer-related issues.

Prior to joining KSA and the Oilers, the 35-year old Reese was a Senior Consultant at Arthur Andersen and Company where he worked in the real estate, environmental and health care industries. He was a founding member of the Business Systems Consulting Practice in Andersen's Detroit office that provides consulting services to high-growth companies.

A native of Detroit, Reese ran track at Saginaw Valley State College where he carned All-America honors. He received his B.B.A. from the University of Houston. Steve and his wife, Darleen (5/1/81), reside in Katy, Texas with sons, Steven (9/8/87) and Matthew (12/24/88).

#### FOOTBALL STAFF



**Brad Brown** 

Head Trainer

In 1996, Brad Brown enters his tenth season as the head trainer for the Oilers. He came to Houston from his former position as assistant trainer for the Denver Broncos where he served from 1985 until joining the Oilers. Brown was a member of the Bron-

cos' training staff when the team captured the AFC championship and advanced to Super Bowl XXI against the Giants.

Prior to his appointment in Denver, Brown was the head trainer at Fort Hays (KS) State University from 1978-85 while also serving as an instructor in the school's Health and Physical Education Department. He had been a graduate assistant for the Tigers from 1977-78 after working as a student trainer there from 1974-77. In addition, Brown was employed as a student trainer for the Kansas City Chiefs during their 1975-76 training camps.

A native of Quinter, Kansas, Brown is certified by the National Athletic Trainers Association. He holds both a B.S. and master's degree from Fort Hays. Brad and his wife, Kristi, have two sons, Kyle (8/16/79) and Joel (7/21/82). The family lives in Sugar Land, Texas.





Don Moseley joined the Oilers in May, 1987 and serves as the club's assistant trainer. Prior to his arrival in Houston, he had been the head trainer at Cameron University in Lawton, Oklahoma, since 1985.

Before his stint at Cameron, Moseley was the head trainer at Central High School in San Angelo, Texas, from 1980-85. Moseley held the same position at Cholla High School in Tucson, Arizona (1979-80), and was also a student trainer at Oklahoma (1976-77). He is certified by the NATA.

Moseley, who served as an assistant in the Oilers' 1986 training camp, has a B.S. from Oklahoma and a master's degree from Arizona. Don and his wife, Kim (6/15/91), reside in Missouri City, Texas, with their son, Matthew (3/8/93) and daughter, Katherine Rose (6/20/95).

96 Houston Oilers



Dan Murray

Equipment Manager

Dan Murray joined the Oilers as the team's equipment manager in March of '94. He came to Houston after spending the previous seven years as the assistant equipment manager for the Philadelphia Eagles. Prior to joining the Eagles, Murray spent two sca-

sons as the assistant equipment manager at the University of Pennsylvania.

The 30-year-old Murray orders all equipment and playing gear for the Oilers as well as maintaining that equipment throughout the season. He also handles the computer inventory of the team's equipment.

A native of Philadelphia, Murray attended Temple University. Dan and his wife, Maureen, live in Missouri City with their son, Dan (4/1/93).



Ken Sparacino

A native of Houston, Ken Sparacino became a full time member of the Oilers' organization in March, 1986 as the team's video tape coordinator. His responsibilities include the handling of all taping and production for the Oilers' organization.

Sparacino attended Waltrip High in Houston and Stephen F. Austin State University. He worked part-time for the Oilers from 1983-85 in film production and cinematography.

He and his wife, Marilyn, reside in Houston with son, Bobby (6/26/70), and daughter, Angela (10/13/72).

HOUSTON OILERS STAFF PHOTOS



Linda Bell Sec./Owner-President



Dr. James Bocell Team Physician



Joe Dugger Equipment Assistant

96 Houston Oilers



Cindy Eaton Sec./Owner-President



Jerry Gallegos Team Photographer



Lynda Greer Sec./Exec. V.P.-G.M.



Geoffery Kaplan Assistant Trainer



Dr. Walter Lowe Team Physician



Shannon Elliott Accounting Services



Paul Grabowski Asst. Dir. Business Oper.



Stan Hanus Ticket Office



John Kelley Dir. Office/Postal Serv.



Joe Malota Video Assistant



Pam Finnerman Sec./Exec. Asst. to Chrm.



**Darren Green** Equipment Assistant



**Tiffiny Jackson** Admin. Asst./Media Rel.



Chris Landry Admin. Asst./Scouting



Tina Manuel Accounting Services





,

è

i

Jorene Martin Sec./V.P.-Gen. Counsel



Dr. James Muntz Team Physician



Wilma Rugeley Sec./Owner-President



**Stuart Spears** Mktg./Broad. Asst.



Brenda Merrill Sec./Exec. V.P.-Admin.



Paul Noska Equipment Assistant



Bob Schranz Asst. Dir. Media Relations



Bill Wainwright Asst. Ticket Admin. & Ser.



Dr. Joseph Morgan Team Dentist



Lois Royster Sec./Dir. Tkt. Admin. & Ser.



Ed Sidwell Admin. Asst./Coaching



Karl Walker Ticket Office



'96 Houston Oilers

## **1996-97 KEY DATES**

July 15	Signing Period Ends for Unrestricted Free
July 19	Agents who Received June 1 Tender Veterans and Rookies Report to Training
	Camp, San Antonio, Texas
July 20	First Workouts
July 24	Oilers-Cowboys Scrimmage, Austin, Texas
August 2	Deadline for Trading Unsigned Drafted Rookies and for Players Under Contract to Report in Order to Earn Season of Free Agency Credit
August 14	Oilers Break Camp, Return to Houston (tentative)
August 20	NFL Roster Cut-Down to 60 Players
August 25	NFL Roster Cut-Down to 53 Players
August 26	NFL Clubs May Establish Five-Player Practice Squads
September 1-2	NFL Regular Season Opens
October 8	Trading Deadline
November 5	Deadline to Sign Franchise/Transition Players, and Drafted Rookies and Restricted Free Agents who Received June 1 Tender
November 7-8	NFL Fall Meeting, Dallas, Texas
December 20	Deadline for Waiver Requests
December 21-23	NFL Regular Season Closes
December 24	Clubs May Begin Signing Free Agents for 1997 Season
December 28-29	Wild Card Playoff Games
January 4-5	Divisional Playoff Games
January 12	AFC & NFC Championship Games
January 26	Super Bowl XXXI, Superdome,
Junning	New Orleans, Louisiana
February 2	AFC-NFC Pro Bowl, Aloha Stadium, Honolulu, Hawaii
February 6-10	Scouting Combine, Indianapolis, Indiana
Mid February	Deadline to Designate Franchise and Transition Players
Mid February	Expiration Date of Player Contracts Due to expire in 1997 and Free Agency Period Begins
March 9-13	NFL Annual Meetings, Palm Desert, California
April 26-27	NFL Annual Player Selection Meeting, New York, New York
May 19-22	NFL Spring Meeting, San Diego, California

#### TRUE VALUE HARDWARE

NFL MAN OF THE YEAR AWARD In 1996, True Value Hardware will present the NFL Man of the Year award. This award, presented annually to the player who exemplifies excellence on the field and in his community, is one of the highest honors an NFL player can receive.

Each NFI, team presents three finalists from which one team honoree is selected. These 30 team finalists are then considered for the final award which is presented in January. Past honorees have included Warren Moon from the Ollers in 1991.

The True Value Hardware Man of the Year program will be featured throughout the fall in ESPN's NFL broadcasts, through an extensive national print campaign, and the program will conclude with the awards ceremonies televised by ESPN just prior to the Super Bow].

**ORIGIN OF THE OILERS** 

YEAR	BY DRAFT (36)	BY TRADE/ WAIVERS (1)	FREE AGENTS (39)
	RB Eddie George (1) DT Bryant Mix (2a) T.G Jason Layman (2b) LB Terry Killens (3) DE Kendrick Burton (4a T Jon Runyan (4b) ICB Rayna Stewart (5) CB Anthony Dorsett (6) RB Mike Archie (7)	C R W G D R Q Q L H W T L C Q W W T Z Q	E Shonn Bell (FA), B Lee Cole (FA) B Andre Davis (FA) R Willie Davis (UFA) T Guy Earle (FA) T Guy Earle (FA) T Mike Halapin (FA) B Donald Hollas (FA) S Chris Jackson (FA) B Lenoy Jones (FA) B Lenoy Jones (FA) B Lenoy Jones (FA) B Jeff Makovicka (FA) R Denis Montana (FA) S Picasso Nelson (FA) E Matt Nyquist (FA) B Chad Reeves (FA) B Kevin Rhodes (FA) B James Ritchey (FA) S Rafael Robinson (UFA P Reggie Roby (UFA) R Mitch Running (FA) R Mitch Running (FA) E Chris Sanders (FA) E Eric Stocz (FA) B Dan White (FA) R Sheddrick Wilson (FA)
	QB Steve McNair (1) DE Anthony Cook (2) WR Chris Sanders (3a) RB Rodney Thomas (3b) CB Torey Hunter (3c) TE Michael Roan (4) DT Gary Walker (5) C Hicham El-Mashtoub	TE Frank Wycheck Q (Waivers) D K G/ D T W W W	B Chris Chandler (UFA) T Irv Eatman (UFA) T Josh Evans (FA) R Mel Gray (UFA) T Mark Hatfield (FA) G Purvis Hunt (FA) E Kanavis McGhee (FA) E James McKeehan (FA) R Derek Russell (UFA) C Mark Stepnoski (UFA) T Graig Veasey (UFA)
1994	DE Henry Ford (1) WR Malcolm Floyd (3) TE Roderick Lewis (5a) T/G Jim Reid (5b) LB Barron Wortham (6b) LB Lemanski Hall (7)		B Tomur Barnes (FA)
1993	T Brad Hopkins (1) LB Micheal Barrow (2) LB John Henry Mills (5) S Blaine Bishop (8)		
1992	LB Joc Bowden (5a)	Gi	C firik Norgard (FA)
1991	CB Darryll Lewis (2h) CB Steve Jackson (3a) G/T Kevin Donnalley (3b S Marcus Robertson (4	)	K Al Del Greco (FA)
1.000	and the second sec		

- 1988 CB Cris Dishman (5a)
- 1987 WR Haywood Jeffires (1b) LB Al Smith (6a)
- 1983 G/C Bruce Manhews (1)

**PRONUNCIATION GUIDE** 

96 Houston Oilers

Bowden — BOW-din Denis — den-KNEE El-Mashtoub — EL-MAWSH-rube Hicham — hCSHAWM Lemanski — LA-manski Rayna — ra-NAY Sbonn — SHAWN Stocz — STOKES Tomur — ta-MORE

# **HOUSTON OILERS 19**

NO.	NAME	POS.	HT.	WT.	BIRTHDATT
22	Barnes, Tomur	CB	5-10	188	9/8/70
56	Barrow, Micheal	LB	6-2	236	4/19/70
23	Bishop, Blaine	S	5.9	197	7/24/70
58	Bowden, Joe	1.B	5-11	230	2/25/70
12	Chandler, Chris-	QB	0-1	225	10/12/65
78	Cook, Anthony	DEDT	6-3	293	5/30/72
86	Davis, Willie	WR	6-0	181	10/10/67
3	Del Greco, Al	K	5-10	200	3/2/62
28	Dishman, Cris	CB	6-0	188	8/15/65
77	Donnalley, Kevin	G/T	6-5	305	6/10/68
75	Eatman, Irv	т	6-7	305	1.1.61
50	El-Mashtoub, Hichan	r C/G	6-2	288	5/11/72
91	Evans, Josh	DT/DE	0-0	280	9.672
83	Floyd, Malcolm	WR	6-0	194	12/29/72
92	Ford, Henry	DE	6-3	284	10/30/71
21	Gray, Mel	KRWR	5.9	171	5 16 61
51	Hall, Lemanski	LB	6-0	229	11.24.70
33	Harmon, Ronnic	RB	5-11	200	5/7/64
15	Hollas, Donald	QB	6-3	215	11/22/67
-2	Hopkins, Brad	Ť	6-3	306	9/5/70
61	Hunt, Purvis	G	6-4	378	11/25/70
25	Hunter, Torey	CB	5-9	176	2/10/72
24	Jackson, Steve	CB	5-8	182	1.8/69
84	leffires, Haywood	WR	6-2	201	12/12/64
29	Lewis, Darryll	CB-	5-9	185	12/16/68
88	Lewis, Roderick	TE	6-5	254	6/9/71
74	Matthews, Bruce	GC	6-5	298	8/8/61
95	McGhee, Kanavis	DE	6-1	257	10/4/68
0	McNair, Steve	OB	6-2	224	2/14/73
55	Mills, John Henry	1.8	6-0	222	10/31/69
64	Norgard, Erik	GC	6-1	282	11/4/65
67	Reid, Jim	T/G	6-6	306	2/13/71
80	Roan, Michael	TE HB	6-5	251	8/29/72
51	Robertson, Marcus	S	5-11	197	10/2/69
37	Robinson, Rafael	5	5-11	200	6/19/69
7	Roby, Reggie	P ·	6-3	258	7/30/61
85	Russell, Derek	WR	6-0	195	7/22/69
81	Sanders, Chris	WR	6-1	189	5/8/72
54	Smith, Al	LB	6-1	244	11/26/64
55	Stepnoski, Mark	C.	6-2	269	1/20/67
20	Thomas, Rodney	RB	5-10	213	3/30/73
71	Veasey, Craig	DT DE	6-2	285	12/25/66
96	Walker, Gary	DT DE	6-2	285	2/28/73
52	Wortham, Barron	LB	5-11	244	11/1/69
89	Wycheck, Frank	TEHB	6-3	247	10/14/71

# **96 VETERAN ROSTER**

NFL EXP.	COLLEGE	HOMETOWN	HOW ACQUIRED
3 4 7 5 9	North Texas	McNair, TX	FA 1994
	Miami (FL)	Homestead, FL	D 2 1993
	Ball State	Indianapolis, IN	D 8 1993
	Oklahoma	Mesquite, TX	D 5a 1992
	Washington	Everett, WA	UFA (RAMS) 1995
2	South Carolina State	Bennettsville, SC	D 2 1995
5	Central Arkansas	Little Rock, AR	UFA (KC) 1996
13	Auburn	Coral Gables, FI	FA 1991
9	Purdue	Louisville, KY	D 5a 1988
6	North Carolina	Raleigh, NC	D 3b 1991
11 2 3 3	UCLA Arizona Alabama-Birmingham Fresno State Arkansas	Dayton, OH Laval, Quebec (Can.) West Shawmut, AL Sacramento, CA Ft. Worth, TX	UFA (ATL) 1995 D 6 1995 FA 1995 D 3 1994 D 1 1994
1)	Purdue	Williamsburg, VA	UFA (DET) 1995
2	Alabama	Valley, AL	D 7 1994
11	Iowa	Queens, NY	UFA (SD) 1996
5	Rice	Rosenberg, TX	FA 1996
7	Illinois	Moline, IL	D 1 1993
2	Mississippi State	Ruston, LA	FA 1995
2	Washington State	Tacoma, WA	D 3c 1995
0	Purdue	Houston, TX	D 3a 1991
10	North Carolina State	Greensboro, NC	D 1b 1987
6	Arizona	La Puente, CA	D 2b 1991
4	Arizona	Dallas, TX	D 5a 1994
14	USC	Arcadia, CA	D 1 1983
0	Colorado	Houston, TX	FA 1995
2	Alcorn State	Mt. Olive, MS	D 1 1995
1	Wake Forest	Tallabassee, FL	D 5 1995
8 2 6 5	Colorado Virginia Wisconsin Iowa State Wisconsin	Arlington, WA Newport News, VA Iowa City, IA Pasadena, CA Jefferson, TX	FA 1990 D 5b 1994 D 4 1995 D 4b 1991 UFA (SEA) 1996
14	Iowa	East Waterloo, IA	UFA (TB) 1996
6	Arkansas	Little Rock, AR	UFA (DEN) 1995
2	Ohio State	Denver, CO	D 3a 1995
10	Utah State	Los Angeles, CA	D 6a 1987
8	Pittsburgh	Eric, PA	UFA (DAL) 1995
2 2 2 3 4	Texas A&M	Groveton, TX	D 3b 1995
	Houston	Houston, TX	UFA (MIA) 1995
	Auburn	Lavonia, GA	D 5 1995
	Texas-El Paso	Everman, TX	D 6b 1994
	Maryland	Philadelphia, PA	W (WASH) 1995

96 Houston Oilers

**HOUSTON OILERS 199** 

NO.	NAME	POS.	HT.	WT.	BIRTHDATE
32	Archie, Mike	RB	5-8	205	10/14/72
46	Bell, Shonn	TE	6.5	238	10/25/74
94	Burton, Kendrick	DE	6-5	288	9/7/73
39	Cole, Lee	CB	5-11	188	6/25/74
-15	Davis, Andre	RB	5-8	187	4/8/73
30	Dorsett, Anthony	CB	5-11	205	9/14/73
68	Earle, Guy	G/T	6-5	300	4/1/68
27	George, Eddie	RB	0-3	2.52	9/24/73
93	Halapin, Mike	DT	6-1	294	7/1/73
70	Hatfield, Mark	G/T	6-6	305	8/21/70
36	Jackson, Chris	5	6-0	202	9/21/73
57	Jones, Lenoy	I.B	6-1	232	9/25/74
50	Killens, Terry	LB	0-1	232	3/24/74
66	Layman, Jason	T/G	6-5	306	7/29/73
44	Makovicka, Jeff	HB	5-10	227	9/24/72
87	McKeehan, James	TE	6-3	251	8/9/73
97	Mix, Bryant	DT DE	6-3	301	7/28/72
19	Montana, Denis	WR	6-0	193	1/6/72
40	Nelson, Picasso	S	6-0	208	5/1/75
47	Nyquist, Matt	TE	6-2	244	6/8/72
59	Reeves, Chad	LB	6-2	245	4/29/73
42	Rhodes, Kevin	CB	5-11	188	11/9/72
2	Ritchey, James	QB	6-2	218	7/10/73
5	Running, Mitch	WR	5-11	184	9/7/72
69	Runyan, Jon	T	6-7	308	11/27/73
18	Sanders, Chris	WR	6-2	221	4/22/73
26	Stewart, Rayna	S-CB	5-10	192	6 18 73
19	Stocz, Eric	TE	6-3	278	5/25/74
4	Strong, Jasper	WR	6-1	177	8/28/72
6	White, Dan	QB	6-i	211	9/14/72
8	Wilson, Sheddrick	WR	6-2	210	11/23/73

## **HOUSTON OILERS 199**

2	James Ritchey	OB
3	Al Del Greco	К
150	Jasper Strong.	
5	Mitch Running	
6	Dan White	OB
7	Reggie Roby	
8	Sheddrick Wilson	WR
-9	Steve McNair	OB
12	Chris Chandler	
15	Donald Hollas	ÖB.
18	Chris Sanders	WR
19	Denis Montana	
20	Rodney Thomas	
21	Mel Grav	
22	Tomur Barnes	
23	Blaine Bishop	S
24	Steve Jackson	
25	Torey Hunter	
26	Rayna Stewart	
27	Eddie George	
28	Cris Dishman	
29	Darryll Lewis	
30	Anthony Dorsett	
31	Marcus Robertson	5
32	Mike Archie	RB
53	Ronnie Harmon	
36	Chris Jackson	
57	Rafael Robinson	
39	Lee Cole	
-10	Picasso Nelson	S
42	Kevin Rhodes	CB
44	Jeff Makovicka	HB
45	Andre Davis	
46	Shonn Bell	
47	Matt Nyquist	
-19	Eric Stocz	
50	Terry Killens	
51	Lemanski Hall	

96 Houston Oilers

### **6 FIRST-YEAR ROSTER**

NFL EXP.	COLLEGE	HOMETOWN	HOW ACQUIREL
R	Penn State	Sharon, PA	D 7 1996
R	Clinch Valley (VA)	Waynesboro, VA	FA 1996
R	Alabama	Hartselle, AL	D 4a 1996
R	Arizona State	Riverside, CA	FA 1996
R	TCU	Longview, TX	FA 1996
R	Pittsburgh	Dallas, TX	D 6 1996
1	W. Kentucky	Keyport, NJ	FA 1996
R	Ohio State	Philadelphia, PA	D 1 1996
R	Pittsburgh	Apollo, PA	FA 1996
1	Bishop's (Quebec)	Ottawa, Ontario (Can.	) FA 1995
R	Iowa	Missouri City, TX	FA 1996
R	TCU	Groesbeck, TX	FA 1996
R	Penn State	Cincinnati, OH	D 3 1996
R	Tennessee	Sevierville, TN	D 2b 1996
R	Nebraska	Brainard, NE	FA 1996
1	Texas A&M	Willis, TX	FA 1995
R	Alcorn State	Water Valley, MS	D 2a 1996
R	Concordia (Quebec)	StJean, Quebec (Can	) FA 1996
R	Jackson State	Hattiesburg, MS	FA 1996
R	Wisconsin	Cokato, MN	FA 1996
R	McNeese State	Moss Bluff, LA	FA 1996
R	N.W. Louisiana	New Orleans, LA	FA 1996
R	Stephen F. Austin	Copperas Cove, TX	FA 1996
R	Kansas State	Decorah, IA	FA 1996
R	Michigan	Flint, MI	D-4b 1996
R	Texas A&M	Austin, TX	FA 1996
R	Northern Arizona	Chatsworth, CA	D 5 1996
R	Westminster (PA)	Cortland, OH	FA 1996
1	Illinois	Chicago, IL	FA 1995
R	Arizona	San Diego, CA	FA 1996
R	LSU	Thomasville, GA	FA 1996

# **6 NUMERICAL ROSTER**

52	Barron Wortham	LB
53	Mark Stepnoski	
5.1	Al Smith	LB
55	John Henry Mills	
56	Micheal Barrow	
57	Lenov Jones	
58	Joe Bowden	
59	Chad Reeves	
60	Hicham El-Mashtoub	
61	Purvis Hunt	
64	Erik Norgard	
66	Jason Layman	
67	Jim Reid	
68	Guy Earle	
69	Jon Runyan	
70	Mark Hatfield	
71	Craig Veasey	
72	Brad Hopkins	
74	Bruce Matthews	G/C
75	Iry Eatman	
77	Kevin Donnalley	G/T
78	Anthony Cook	DEDT
80	Michael Roan	
81	Chris Sanders	
83	Malcolm Floyd	
84	Haywood Jeffires	
85	Derck Russell	WR
86	Willie Davis	
87	James McKeehan	
88	Roderick Lewis	
89	Frank Wycheck	
91	Josh Evans	
92	Henry Ford	
03	Mike Halapin	
93	Kendrick Burton	
95	Kanavis McGhee	
96	Gary Walker	
07	Bryant Mix	

96 Houston Oilers



#### OFFENSE

WR	81	Chris Sanders	84	Haywood Jeffires	83	Malcolm Floyd
			4	Jasper Strong	19	Denis Montana
					18	Chris Sanders
LT	72	Brad Hopkins	69	Ion Runyan		
LG	74	Bruce Matthews	64	Erik Norgard	68	Guy Earle
C	53	Mark Stepnoski	60	Hicham El-Mashtoub		
RG	77	Revin Donnalley	70	Mark Hatfield	61	Purvis Hunt
RT	75	Iry Eatman	67	Jim Reid	66	Jason Layman
TE	88	Roderick Lewis	87	James McKeehan	47	Matt Nyquist
			46	Shonn Bell	+9	Eric Stocz
WR	86	Willie Davis	85	Derek Russell	5	Mitch Running
			8	Sheddrick Wilson	21	Mel Gray
QB	12	Chris Chandler	9	Steve McNair	15	Donald Hollas
			6	Dan White	2	James Ritchey
RB	20	Rodney Thomas	33	Ronnie Harmon	27	Eddie George
			32	Mike Archie	15	Andre Davis
HB	89	Frank Wycheck	80	Michael Roan	99	Jeff Makovicka
			1	DEFENSE		
LE	78	Anthony Cook	94	Kendrick Burton		
LT	96	Gary Walker	93	Mike Halapin		
RT	71	Craig Veasey	91	Josh Evans	97	Bryant Mix
RE	92	Henry Ford	95	Kanavis McGhee		
LLB	58	Joe Bowden	51	Lemanski Hall	50	Terry Killens
MLB	54	Al Smith	52	Barron Wortham	59	Chad Reeves
RLB	56	Micheal Barrow	55	John Henry Mills	57	Lenoy lones
LCB	28	Cris Dishman	22	Tomur Barnes	30	Anthony Dorsett
					39	Lee Cole
RCB	29	Darryll Lewis	24	Steve Jackson	25	Torey Hunter
					42	Kevin Rhodes
55	23	Blaine Bishop	37	Rafael Robinson	<u>40</u>	Picasso Nelson
FS	31	Marcus Robertson	26	Rayna Stewart	36	Chris Jackson
			SP	ECIALISTS		
K	3	Al Del Greco	7	Reggie Roby		
P		Require Roby	2.4	Bruce Marthews		


25	- 01	Al Del Greco		Reggie Roby		
P	7	Reggie Roby	74	Bruce Matthews		
H	12	Chris Chandler	9	Steve McNair	7	Reggie Roby
PR	21	Mel Gray	29	Darryll Lewis	25	Torey Hunter
KOR	21	Mel Gray	20	Rodney Thomas	81	Chris Sanders
PC	74	Bruce Matthews	64	Erik Norgard		
KC	$^{74}$	Bruce Matthews	64	Erik Norgard		


Rookies and first-year players are underlined



96 Houston Oilers

Oilers add a different spin on mini-camp





**PRO:** Quick cover corner who specializes in one-on-one coverage...has also emerged as one of top special teams performers.

**1995:** Finished season as team-leader with 18 (16 solo) special teams tackles and finished second on club with 13 passes defensed...recorded first career interception versus Broncos (11/26), picking off QB John Elway pass intended for WR Anthony Miller in end zone...registered second INT of season (6-yard return) versus Lions (12/10), resulting in 39-yard TD pass from QB Steve McNair to WR Chris Sanders...also credited with fumble recovery (forced by CB Steve



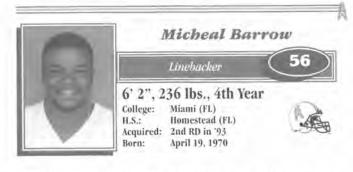
Jackson) on kickoff coverage...replaced injured Darryll Lewis in second quarter at Pittsburgh (12/3) and registered career-high four solo stops...missed season finale at Buffalo (12/24) due to flu. **1994**: Signed to Oilers' practice squad on Aug. 30 after being released by San Francisco...spent season on practice squad before being added to roster on Dec. 23...saw action on special teams versus Jets (12/24) and recorded one solo special teams tackle. **1993**: Spent entire year on 49ers' practice squad after being signed as rookie free agent.

**COLLEGE:** Finished collegiate career at North Texas after transferring from Cisco (TX) Junior College...finished third on North Texas defensive charts as **senior** with 74 total tackles...also led team with three interceptions...as **junior** in 1991, posted 45 total stops and team-high three interceptions.

**PERSONAL:** Single, lives in Houston during off-season...involved with Big Brothers/Big Sisters program in Baytown, Texas...also volunteers time in programs that emphasize importance of education and drug awareness...worked on B.A. in criminal justice during '96 off-season...attended Sterling (TX) High, lettering in football and track...born Tomur Barnes, Sept. 8, 1970, in McNair, Texas.

Year Team	G/S	Solo	As	st.	To	tal	Sacks	FR	FF	INT	Yda.	PD
1994 Hou. 1995 Hou.		0 (1) 21 (16)		(0) (2)	0	111		Ó.	0	11	0	13
Totals Playoffs	16/0 0/0	21(17) 0 (0)		(2) (0)	23( 0	19) (0)			1 0	2 0	6 0	13 0

96 Houston Oilers



**PRO:** Aggressive, hard-hitting player who can play inside or outside linebacker and rush-end in passing situations.

**1995:** Finished season second on team in total tackles and registered career-high three quarterback sacks...saw action at right outside linebacker (2 starts), middle linebacker (10 starts) and both defensive end positions during season...named to Dr. Z's All-Pro Team (Sports Illustrated)...suffered knee injury versus Steelers (9/10) and missed three games...recorded team-high nine tackles (career-best 8 solo) at Browns (11/5)...saw first action



of career at DE at Chiefs (11/19)...had 2.5 quarterback sacks from defensive end position over last three weeks of season. **1994**: Finished season fourth on team with single-season high in total tackles...made first career start at Indianapolis (9/4)...registered careerhigh 13 total stops (career-high 7 solo) versus Giants (11/21)...led team with 12 total tackles (6 solo) against Arizona (12/4)...recorded first multi-sack game of career with 1.5 versus Seattle (12/11). **1993:** Saw extensive action in passing situations and on special teams...led team with 14 solo special teams tackles...notched first career sack (David Klingler) in win at Cincinnati (11/14)...in 23-3 triumph over Steelers (11/28), had first career forced fumble (recovered by S Marcus Robertson)...had season-best six tackles plus two pass breakups in 33-17 victory over Atlanta (12/5)...underwent arthroscope for lateral meniscus tear in knee...drafted by Oilers in second round (47th overall) in 1993.


COLLEGE: As middle linebacker, four-year Hurricane statistics included 420 tackles (228 solo), seven sacks, three interceptions, six forced fumbles, two fumble recoveries and 15 passes defensed...as senior, was named to several First-Team All-America teams and was also All-Big East performer...Big East's Defensive Player of Year and was finalist for Butkus Award, symbolic of nation's outstanding linebacker...statistically, finished with career-best 131 tackles (80 solo) plus pair of sacks...All-Big East as junior, finishing with 115 tackles (64 solo) plus 2.5 sacks, three forced fumbles and five pass breakups...became starter in fifth game of sophomore campaign after season-ending knee injury to Jessie Armstead, ended up with 125 total tackles (60 solo), five passes defensed and 1.5 sacks...top performance of season came with 18 tackles and fumble recovery versus Notre Dame ... played in all 11 games with three starts as freshman and totaled 52 tackles (27 solo) ... redshirted as incoming freshman in 1988...holds B.S. in accounting.

**PERSONAL:** Single, splits off-season between Missouri City and Naranja, Florida...worked on M.B.A. during off-season...donated considerable time to D.A.R.E. (drug awareness organization)...in 1992, helped rebuild family's home in Homestead almost entirely destroyed by Hurricane Andrew...hobbies include reading, listening to music and spending time with family...lists favorite movies as

96 Houston Oilers

"Beauty and the Beast" and "The Godfather," favorite TV show as "The Simpsons," and favorite book as "Black Boy"...enjoys listening to Whitney Houston...attended Homestead (FL) High, lettering in football and track...brother, Wayne Cadogan, played for Montreal in CFL and brother, Carlos, played for Akron...born Micheal Calvin Barrow, April 19, 1970, in Homestead, Florida.

		88/3.	RROW	Q. 141	CAL GAL	***3		6.0			
Year	Team	G/5	Solo	Asst.	Total	Sacks	FR	FF	INT	Yds.	PD
1995	flou.	16.0	21 (14)	5 (0)	26.(14)	1.0	0	1	- Ű	- O	1
		16.16	57 (4)	37 (1)	94 (5)	2.5	- 0	0	0.	0.	5
1995	Hou	13-12	54 (1)	32 (0)	86 (1)	3.0	1.	2	-0	- 0	1
Total	a.	45/28	132(19)	74 (1)	206(20)	6.5		3	0	0	13
Playe	offs	1/0	2 (0)	0 (1)	2 (1)	0.0	0	0	Ó	0	0



**PRO:** Hard-hitter capable of playing either safety position or cornerback...in first full season as starter at SS, became first defensive back to lead team in total stops since

franchise began keeping stat in 1974...earned first Pro Bowl appearance in '95...in 31 career starts has totaled 215 total tackles (159 solo), 4.0 sacks, two interceptions, five forced fumbles and six fumble recoveries.

**1995:** Finished season as team leader in total tackles (tied career high) ...set career marks in fumbles forced, fumbles recovered and passes defensed...also led team in fumbles recovered, while leading team in tackles in five games...in addition to Pro Bowl, picked up All-Pro hon-

ors from Sports Illustrated (Dr. Z's All-Pro Team) and Football Digest (2nd team)...also received All-AFC accolades from Football News and UPL...led team in tackles with season-best 11 (8 solo) at Vikings (10/8)...was fifth double-digit tackle effort of career...returned interception 62 yards for first score of career at Browns (11/5)...suffered dislocated finger on left hand versus Bengals (11/12) but returned to game. underwent surgery to repair finger/ligament (11/13)...at Chiefs (11/19), blitzed QB Steve Bono, forcing fumble and recovering on own 17-yard line...credited with sack for 7-yard loss on play...had off-season left shoulder surgery (2/7/96). 1994: Finished season second on team in total tackles with single-season career high ... led team in total stops five times. moved into starting lineup versus Bengals (9/25) at SS in place of injured starter Bubba McDowell (knee)...recorded eight total tackles (7 solo), one sack and one interception in that game...at Pittsburgh (10/3), registered career-high 12 total tackles (career-high 10 solo)...,versus Steelers (11/6), led team with 11 total

96 Houston Oilers




stops (6 solo) and combined with LB AI Smith for 10-yard sack of Mike Tomczak in overtime. **1993:** Started final two contests at SS in place of injured Bubba McDowell (knee)...second on club with 12 special teams hits (11 solo)...nabbed first career interception to go with two tackles in win over Falcons (12/5)...made first career start in 10-7 Christmas Day victory at San Francisco and racked up seven tackles, sack, forced fumble and fumble recovery...made play of game (on own sack) by forcing and recovering Steve Young fumble that helped set up game-winning TD...named AFC Defensive Player of Week for performance...in regular season finale versus Jets (1/2/94) had five tackles and forced fumble.

**COLLEGE:** Played final three seasons at Ball State after transferring from St. Joseph's (IN) College...four-year college statistics included 313 total tackles (188 solo), 22 pass breakups, five forced fumbles, five fumble recoveries, 15 sacks and four interceptions...*senior* honors included Honorable Mention All-America and First-Team All-Mid-America Conference...team captain, started ten games at RCB and compiled 74 hits (50 solo) and four sacks...started at RCB as *junior* and racked up 84 tackles (42 solo) and personal best six sacks...in 28-27 edging of Kent State, recorded 13 tackles and blocked field goal returned 76 yards for TD...earned Second-Team All-MAC mention as *sophomore* after compiling career-best 85 tackles (47 solo) and pair of sacks...start ut '89 season after transferring from St. Joseph's...as *freshman* at St. Joe's, was All-Great Lakes Valley Conference pick with 70 tackles (49 solo), three interceptions and three sacks...holds B.S. in insurance.

**PERSONAL:** Single, splits off-season between Houston and Indianapolis...has donated time to "Say No to Drugs" campaign...hobbies include bowling, playing basketball and going to movies...lists favorite movie as "A Few Good Men," favorite TV show as "Martin," and favorite book as "The Firm"...enjoys listening to Vanessa Williams...attended Cathedral High in Indianapolis, lettering in football and track...First-Team All-State selection...born Blaine Elwood Bishop, July 24, 1970, in Indianapolis, Indiana.

Year	Team	G/S	Solo	As	st.	Total	Sacks	FR	FF	INT	Yds.	PD
1993	Hou.	16.2	24 (11)	3	(1)	27 (12)	1.0	1	2	1	1	2
			75 (3).	37	(1)	112 (4)	1.5	1	11	1	21	6
1995	Hou	16/16	75 (1)	22	(1)	97 (2)	1.5	- a	- 3	1	62	11
Tota	ls	48/31	174(15)	62	(3)	236(18)	4.0	6	5	.3	84	19
Play		1/0 us tackles	3 (0)	0	(0)	3 (0)	0.0	0	0	0	0	0

Touchdowns: 62-yd. interception return at Cleveland 11 5 95



PRO: Hard-nosed player with good instincts and mobility...can

96 Houston Oilers

play both outside LB positions...resigned with Oilers this past off-season, inking multi-year contract on March 4.

**1995:** Started last 14 games of season at RLB after Micheal Barrow moved to MLB in place of injured Al Smith...led team in forced fumbles with career-best total...season tackle mark surpassed career total...posted career-best six stops versus Browns (9/17) and tied for team lead in solo hits with five (career high)...at Browns (11/5), tied career high with five solo tackles and recorded



forced fumble (recovered by S Blaine Bishop) that resulted in TD pass...registered second career sack at Buffalo (12/24). 1994: Made only start of season versus Cincinnati (9/25) at RLB after Barrow moved to LLB in place of injured Eddie Robinson (ankle)...recorded season-high five total tackles (3 solo) and had one pass defensed...missed first two games of season with quadricep injury suffered against Buffalo (8/20) in preseason ... against Pittsburgh (11/6), recorded one solo tackle and first career forced fumble. 1993: Six-game starter at RI.B in place of injured Wilber Marshall...made first career start in season-opener at New Orleans (9/5) and had four solo tackles ... credited with first career sack (Jay Schroeder) in 28-12 victory over Cincinnati (10/24). 1992: As rookie, played exclusively on special teams...ranked seventh on team in special teams tackles with nine (4 solo)...suffered ankle sprain in 26-10 win over Cincinnati (10/25) and was on club's inactive list in each of next two games (at Pitt., 11/1; vs. Clev., 11/8).

**COLLEGE:** Three-year Oklahoma statistics included 286 total tackles (168 solo), two sacks, three interceptions, six passes defensed, three fumble recoveries and two forced fumbles...**senior** accolades included AP and Football News First-Team All-America, UPI Second-Team All-America, First-Team All-Big Eight and Big Eight Defensive Player of Year...led team with career-best 127 tackles (75 solo) and also had two interceptions (both returned for TDs) and two sacks...brought back interception for TD against both Utah State and Virginia Tech...First-Team All-Big Eight and Honorable Mention All-America as **junior** after finishing with team-best 116 tackles (70 solo)...became starter midway through **sophomore** season and finished with 45 hits (23 solo) and pair of fumble recoveries...did not play as **freshman** due to Proposition 48...majored in communications.

**PERSONAL:** Single, lives in Houston, Texas...donates time to Sickle Cell Anemia Foundation...sponsors celebrity basketball game for charity...hobbies include playing basketball and dominoes...at tended North Mesquite (TX) High, lettering in football...was First-Team All-State and Parade Magazine All-America selection as senior. born Joseph Tarrod Bowden, Feb. 25, 1970, in Dallas, Texas.


Year	Team	G/S	Sol	lo ·	As	st.	To	tal	Sacks	FR	FF	INT	Yds.	PD
	Hou.	14.0	0	(4)	n	(5)	0	(9)	0.0	0	0	()	()	1
1993	flou.	16/0	19	(0)	17	(1)	-28	$(\mathbb{C})$	1.0	1	0	0	0	1
1994	Hou	14.1	-	111	34	(11)	1.5	(4)	11.01	10	1	0	0	(
1005	Hou	16:14	48	131	33	(2)	51	(5)	1.0	- 1		0	0	19
Total		60/21	64()	17)	28	(8)	92(	25)	2.0	2	5	0	0	3
Playe	ffs	2/0	0	(1)	0	(0)	0	(1)	0.0	0	0	0	0	0

ADDITIONAL STATISTICS

96 Houston Dilers

46

Kickoff Returns: 1 for 6 yards in 1995



PRO: Veteran quarterback...possesses strong arm and solid field presence...began career with Indianapolis Colts (1988-89) before

moving to Tampa Bay Buccaneers (1990-91)...in last two seasons (Rams '94; Oilers '95), has completed 333 of 532 passes (62.6%) for 3,812 yards, 24 TDs and 12 INTs (rating 89.7),...enjoyed most success with current Oiler offensive coordinator Jerry Rhome in Arizona (1991-93).

1995: Signed with Oilers as unrestricted free agent on March 28...set single-season highs in TD passes (17) and competion percentage (63.2)...also had second best passer rating of career (87.8)...had nine passes for 35 yards or longer...finished fourth in AFC in passing despite missing three games ... at Jaguars (9/3), hit WR Haywood Jeffires with 4yard strike for first TD pass as Oiler ... finished first half despite suffering left shoulder bruise in first quarter...dressed but did not play versus Browns (9/17) due to shoulder...started at Bengals (9/24), completing 23 of 26 passes for 352 yards and career-high four TD pass-



es., finished with completion percentage of 88.46, missing NFL record for highest in single game by one completion (record: 91.30, 21 of 23, by Vinny Testaverde vs. Rams, 12/26/93)...QB rating of 158.3 marked highest possible rating that can be given for single game...yardage total was second highest of career...was first 300-yard passing game by Oiler QB since Warren Moon's 342-yard outing vs. Falcons (12/5/93)...four TD tosses was most by Oiler passer since Moon's four at Bengals (11/14/93)...was 15 of 17 for 309 yards and four TDs in first half...hit three passes of 35-plus yards (58t, 57, 46t), connected on 11 consecutive passes at end of first quarter and through second (most by Oiler since Moon's 11 straight at Bengals, 11/14/93) ... named Miller Lite NFL Player of Week and AFC Offensive Player of Week...threw career-high 47 passes (27 comp.) versus Jaguars (10/I)...suffered injury to right shoulder on Oilers' last series of regulation and did not play in overtime at Vikings (10/8)...versus Bengals (11/12), snapped consecutive pass streak without INT at 125 after throw deflected off Jeffires and was grabbed out of air by Bengal S Darryl Williams. .threw three TDs versus Broncos (11/26)...had 76-yard TD pass at Steelers (12/3) for second longest completion of career. did not return to game for second half because of mononucleosis...missed second half versus Lions (12/10) and final two games because of mono. 1994: Spent season with Los Angeles Rams...finished with careerhigh quarterback rating...completed 13 of 21 passes for 212 yards and one TD in 16-0 win at Kansas City (9/25) ... effort included season long 72-yard TD pass to Flipper Anderson...posted season highs for completions (19) and yards (223) against Denver

96 Houston Oilers

(11.6)...had season-best quarterback rating of 149.1 for game versus Raiders (11/13)...completed 10 of 11 passes (carcer-best 90.1%) for 171 yards and one TD before spraining ankle and leaving game in second quarter. 1993: Played in four games for Cardinals with two starts...lost QB battle with Steve Beuerlein. 1992: Recorded career-bests in pass attempts, completions, yards, completion percentage, touchdown passes and yards rushing...set single-game career highs in passing yards (383), attempts (43), and completions (28) versus Dallas (9/20).. threw for career-high three touchdown passes against San Francisco (10/1). 1991: Split season between Tampa Bay and Arizona... acquired by Cardinals (11/5) off waivers...played in six games for Buccaneers (3 starts) and three games for Cardinals (2 starts). 1990: Acquired by Tampa Bay from Indianapolis in exchange for '92 first-round draft choice...saw limited duty for Buccaneers. 1989: Suffered season-ending knee injury versus Atlanta (9/24)...prior to injury, completed 20 of 33 passes for 266 yards and one TD...touchdown was career-long 82-yarder to Clarence Verdin (at Rams, 9/17). 1988: Became starting quarterback after replacing Jack Trudeau (injury)...earned numerous allrookie honors after leading Colts to 9-4 record as starter...hit 12 of 15 passes for 111 yards in 31-28 win over Miami (12/4)...originally drafted by Colts in third-round (76th overall) of 1988 draft.

**COLLEGE:** Finished career at Washington with 26-consecutive starts...ranked third in school history in total offense (4,442 yards) and touchdown passes (32) and fourth in career passing yardage (4,161)...as **senior**, completed 128 of 249 pass attempts for 1,739 yards, 11 TDs and nine interceptions...led team to Independence Bowl...set school record for touchdowns in single-season with 20 as **junior**...tied NCAA record with four second-quarter touchdown passes versus Stanford...in **sophomore** season, saw limited action and completed 38 of 72 passes for 428 yards...appeared in just one game as **freshman**...holds degree in economics.

**PERSONAL:** Married to former Diane Brodie (6/25/94), daughter of former NFL quarterback John Brodie...couple resides in Palm Springs with daughter, Ryann Mae (3/9/95)...three-sport star at Everett High in Everett, Washington...as senior, passed for 2,000 yards in football, averaged 21,5 points in basketball and batted .425 in baseball...born Christopher Mark Chandler, Oct. 12, 1965, in Everett, Washington.

					Passi	ng					
Vear	Team	G/S	Att.	Com.	Yds.	Per.	TD	INT	1.6	Sacks	Rating
1988	Ind.	15/13	233	129	1019	55 1	8	12	54	18/128	67.2
1989	Ind	3.4	80	49	5.17	18.8	.0	3	821	5.17	03.4
1000	T.B.	7.3	83	42	- 464	50.6	- 1	- G	681	15/103	. 41.4
1991	T.B.Az	2.9	154	78	845	50.6	-5	1.0	150	17:134	50.9
1992	Az.	15.15	415	245	2832	59.5	15	15	-21	20 226	
1995	Az	12	103	-52	471	50.5	.3	2	271	1/25	04.8
1904	Rame	12.6	176	108	1352	61.4	-	2	721	7.46	93.8
1995	Hou.	15 13	556	225	2460	65.2	17	10	701	21/175	8-8
Total		78/58	1598	918	10581	57.4	58	60	82t	114/852	74.0
Playo	ffs	0/0	0	0	0	0.0	0	0	0	0/0	0.0
					Rushi	ng					
Year '	feam		Arr.		Yds.		Avg.			LG	TD
988 1	Ind		-10		139		3.1			291	4
1989	rich.		-		57		8.1			23	- i
1990	0.1		14		71		55			IN	
1991	E H-32		26		111		1.5			1.2	0
1992	52		56		149					18	T
1993 /	12		3		2		0.=			1	0
1994 1	Ramos .		18		61		3.1			22	1
1995	fou.		28		514		2.1			1)	2
otals			177		648		3.7			291	9
Playof	Wa .		0		0		0.0			0	0

96 Houston Oilers

### **1988 GAME-BY-GAME PASSING**

		Pas	sing (1	5 Gam	es wit	h Co	Its)			
Date	Opponent	Att.	Com.	Yds.	Pct.	TD	INT	LG	Sacks	Rating
9.4	HOUSTON									
9/11	CHICAGO									- 1277
9.19	a Cleveland	8	3	80	37.5	0	- D.	51	1.0	35.4
9/25	MIAMI	18	10	110	55.0	- 0	1	19	9.19	50.7
10/2	(a) New England	26	14	172	53.8	1	1.1	-18	2/8	71.3
10.9	@ Buffalo	11	7	71	63.6	- 0	0	20	2.15	82.0
	TAMPA BAY	55	20	246	60.6	1	2	.28	0.0	68.5
	or San Diego	17	- 9	123	52.9	0	- 3	24	0.0	36.8
	DENVER	13	10	167	76.9	1	0	40	0/0	143.9
	N.Y. HUS	22	1.4	173	63.6	1	1	3.1	0.0	84.1
	or Green Bay	17	0	-98	52.9	2	- 0.	24	3/24	109.4
	67 Minnesota	14	5	15	35.7	0	- T.	14	2/21	15.5
	NEW ENGLAND	24	12	171	50.0	T	2	20	1.11	52.6
	@ Miami	15	12	111	80.0	1	0	19	0.0	119.7
	or N.Y. Jets	i	0	0	0.0	0	0	0.	0.0	39.6
	BUFFALO	11	-4	52	36.4	0	0	20	3/24	52.1
1988	Totals	233	129	1619	55.4	8	12	54	18/128	67.2
Playe		0	0	0	0.0	0	0	0	0/0	0.0

	1989	GA	ME-L	3Y-6	AM	EI	PAS	311	VG	
			ssing (3							
Date	Opponent	Att.	Com.	Yds.	Pct.	TD	INT	LG	Sacks	Rating
9/10	SAN FRANCISCO	32	14	200	43.8	1	1.	5.5	1/10	62.0
9/17	(a. L.A. Rams	53	20	260	60.6	1	1	820	0/0	83.6
	ATLANTA	15	5	.71	33.3	- 0	11	28	2.7	21.8
10/1	(0 N.Y. Jets									
10/8	BUFFALO									
10/15	10 Denver									
10/22	@ Cincinnati									
10/29	NEW ENGLAND									
11.5	ia Miami									
11/12	(a Buffalo									
11 19	N.Y. JETS									
11/26	SAN DIEGO									
12/3	(0) New England									
12/10	CLEVELAND									
12/17	MIAMI									
12/24	to New Orleans									
1989	Totals	80	39	537	48.8	2	3	821	3/17	63.4
Play		0	0	0	0.0	0	0	0	0/0	0.0

1990	GA	ME-I	3Y-G	AM	EI	PAS	SI	VG	
		ig (7 Ga							
Date Opponent	Att.	Com.	Yds.	Pct.	TD	INT	LG	Sacks	Rating
9.9 in Detroit									
9.16 L.A. RAMS	1.5		90	53.首	0	0	35	115	-5.8
9/23 DETROIT									
9.30 (a Minnesota									
107 by Dallas									
10.14 GREEN BAY								1.1.1	1.0.0
10/21 DALLAS		1		55.5	U.	- 1	25	1/2	22.2
10/28 @ San Diego	26	13	148	50.0	1	1	681	1/29	90,7
11/4 CHICAGO								5.6	
11/11 @ New Orleans	17	5		71.4	- 0		17		87.8
11/18/0/San Francisco	29	13	125	-14.8	- 0	1	20	7/47	13.0
11.25 at Green Bay									
12/2 ATLANTA									
12/16 MINNESOTA	1	1	10	100	- 0				108.
12/23 @ Chicago	4	2	24	50.0	1)	31	15	1.1	68.8
12:30 NYJETS									
1990 Totals	85	42	464	50.6	1	6	681	15/103	
Playoffs	0	0	0	0.0	0	0	0	0/0	0.0

96 Houston Oilers

1991	GA	ME-	BY-C	FAM	E	PA	SSI	NG	
Passing (6									
	Att.	Com.	Yds.	Pct.	TD	INT	LG	Sacks	Rating
9/1 @ N.Y. Jets									
9/8 CHICAGO	3	2	24	66 -	1	0	150	1.8	130.6
9.15 @ Green Bay									
9/22 BUFFALO	27	15	157	55.6	0	1	19	1.10	54.1
9/29 in Detroit	26	10	61	38.5	0	1	15	1.12	30.0
10.6 PHILADELPHIA			105	63.6	2	2	34	0.0	94.6
10/20 @ New Orleans	- 31	1-	211	51.8	1	2	35	6.38	60.0
10/27 GREEN BAY	6	2	16	33.4	0	2	12	1.05	2.8
1991 Bucs Totals	104	53	557	51.0	4	8	35	10/76	47.6
Date Opponent	Att.	Com.	Yds.	Pct.	TD	INT	LG	Sacks	Rating
11.3 m Dallas									
11.10 N.Y. GIANTS									
11/17/02 San Francisco	)								
11/24 PHILADELPHIA									
12/8 WASHINGTON	6	3	28	50.0	0	0	23	0.0	64.2
12/15 @ Denver	32	15	194	10.8	1		451		76.8
12/22 NEW ORLEANS	12	-	67	58.3	0	2		2.22	34.4
1991 Cards Totals	50	25	289	50.0	1	2	451	7/58	57.8
1991 Overall Tots.	154	78	846	50.6	5	10	451	17/134	50.9
Playoffs	0	0		0.0	-	0	0	0/0	0.0


		assi	19 (15	Games	with	Card	inal			
Date	Opponent			Yds.					Sacks	Rating
2.0	@ Tampa Bay	. 9	-0	51	60-	ō	Ū.	8	0.0	72.0
9.13	PHILADELPHIA	29	17	211	58.6	2	0	461	5.94	104 2
9.20	@ Dallas	-95	28	583	65.1	1	0.	10	2.12	101.
10.4	WASHINGTON	31	21	196	677	1	2	22	5.33	68.8
10/11	60 N.Y. Giants	30	16	209		2		721	2.16	83.9
10/18	NEW ORLEANS.	30	10	218		2		251	2/24	107.1
10/25	@ Philadelphia	16	8	118		D	1	54		18.1
11/1	SAN FRANCISCO	33	19	197	57 6	4	1	40	0.0	92.0
11.8	for L.A. Rams	30				0	0		1/8	91.5
11/15	60 Atlanta	3.1		261		1	2	42	2/22	65.9
1.22	DALLAS	1.2		38		1	-		1.15	123.8
11.29	(a Washington					1.5		10	10	143.0
	SAN DIEGO	35	20	251	57.1	2	2	651	6.24	74.8
2.12	N.Y. GIANTS	18			60 =	0	0	49	2.20	87.7
	100 Indianapolis			151	++ 0	. 6	3	19	0.0	21.0
	TAMPA BAY	-43	25	234	53.5	.0	3	26	11	10.3
							-3			
Playo		413 0	245	2832 0	59.3	15	15	72t	29/226	77.1

1993	GA	ME-I	BY-C	GAM	EI	PA.	SSI	NG	
	Passi	ing (4 0	ames	with (	ardi	nals			
Date Opponent	Att.	Com.	Yds.	Pct.	TD	INT	LG	Sacks	Rating
9.5 iii Philadelphia 9.12 iii Washington 9.19 DALLAS 9.26 iii Detroit 10.10 NEW ENGLAND 10.17 WASHINGTON		8	96	40.0	1	0	271	0.0	72.1
10/24 @ San Francisco									
10/31 NEW ORLEANS			351	11.2	- 0	- 1	21	\$/20	24.9
11.7 PHILADELPHIA 11/14/07 Dallas	20	10	121		1	- 11	22	1/5	85.6
11/28 @ N.Y. Giants 12/5 LA RAMS 12/12 DETROIT 12/19 @ Scattle 12/26 N.Y. GIANTS 1/2 @ Atlanta	46	27	214	58.7		,	171	0.0	68.6
	103	52	471	50.5	3	2	27t	4/25	64.8
Playoffs	0	0	0	0.0	0	0	0	0/0	0.0

#### **1994 GAME-BY-GAME PASSING**

		Pas	sing (1)	2 Gam	es with	h Ra	ms)			
Date	Opponent	Att.	Com.	Yds.	Pct.	TD	INT	LG	Sacks	Rating
9/4	ARIZONA									
2/11	a Arlanta	17	9	118	52.9	11	0	411	0.0	94.8
81.0	SAN FRANCISCO	) 15	9	87	00.0	0	0	19	0/0	70.3
0.25	19 Kansas City	21	13	207	61.9	11	-0	721	15	109.8
10/2	ATLANTA	10	6	12	60.0	0	- 0	12	1.8	69.6
10.9	(i) Green Bay									
10/16	N.Y. GIANTS									
10/23	(a) New Orleans	17	7	74	-11.2	0	1	18	1/5	29.9
	DENVER	25	19	223	76.0	2	1	43.	0/0	116.8
	L.A. RAIDERS	11	10	171	90.9	1	0	48	2/19	149.1
11/20	60 San Francisco									
	(ii San Diego									
	NEW ORLEANS	13	9	86	69.2	0		18	13.43	87.3
	(a Tampa Bay	34	18	199	52.9	2	0	. 29	1.1	90.2
	or Chicago	13	8	145	61.5	0	0	53	1.8	99.8
	WASHINGTON									
1994	Totals	176	108	1352	61.4	7	2	72t	7/46	93.8
Play	offs	0	0	0	0.0	0	0	0	0/0	0.0

1995	GA	ME-I	BY-G	AM	E 1	PAS	SI	VG	
	Pass	sing (13	Game	s with	i Oil	ers)			
Date Opponent	Att.	Com.	Yds.	Pct.	TD	INT	LG	Sacks	Rating
9/3 (a Jacksonville	T-t	9	61	64.3	1	0	14	0.0	97.6
9/10 Piusburgh	30	15	176	50.0	0	2	35	4 38	40.4
9/17 Cleveland									
9/24 in Cancinnati	26	23	352	88.5	-4	11	58t	12	158.3
10/1 Jacksonville	0	27	225	57.4	1	1	21	2.19	68.1
10.8 @ Minnesota	30	20	156	66.7	0	1	18	3 28	65.4
10.22 m Chicago	38	24	296	63.2	2	- 0	42	2.15	104
10/29 Tampa Bay	29	19	167	05.5	0	- 12	18	2.11	80 7
11/5 @ Cleveland	20	16	149	80.0	- 2	- 0	231	0.0	151.0
11/12 Cincinnati	26	12	155	16.2	0	1	- 55	2.12	19,4
11/19/04 Kansas City	38	19	189	50.0	2		401	0.0	49.1
11/26 Denver	26	18	280	69.2	- 3	0	36t	0.0	143.1
12.3 of Pittsburgh	11	8	111	72.7	1	0	761	4/29	135.0
12/10 Detroit	21	15	143	71.4	1	2	-30	1.19	66.3
12/17 N.Y. Jets									
12/24 @ Buffalo									
1995 Totals	356	225	2460	63.2	17	10	76t	21/173	
Playoffs	0	0	0	0.0	0	0	0	0/0	0.0



Anthony Cook 78 Defensive End/Tackle 6' 3", 293 lbs., 2nd Year South Carolina State College: H.S.: Marlboro County (SC)

PRO: Powerful pass rusher with excellent spin move ... can play end or tackle on defensive line...one of only two rookies (other: Jets' Hugh Douglas) to lead team in sacks in '95... has two multisack games heading into '96.

May 30, 1972

1995: Despite missing six games due to injuries, finished with as many or more sacks than four of seven defensive linemen drafted higher in '95...had 3.5 sacks in four starts at LDE...tied for team lead in sacks and was fifth among defensive linemen in total tack-

96 Houston Oilers

les...made first NFL start at LDE at Jaguars (9/3) and recorded two sacks for 9 yards in losses...first career sack was 2yard drop of Jags' QB Steve Beuerlein in second quarter...registered second start versus Steelers (9/10) and finished with season-high six tackles (3 solo)...dressed but did not play at Bengals (9/24) and versus Jaguars (10/1) due to ankle injury...versus Buccaneers (10/29), picked up third sack of season by dropping QB Trent Dilfer for 5-yard loss...suffered knee injury at Browns (11/5)...played fol-



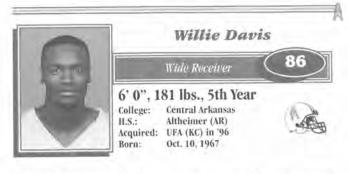
lowing week before missing next two games...had arthroscope on left knee on Nov. 28...placed on inactive list for three games...made fourth start of season at LDE at Bills (12/24) and had 1.5 sacks for 7 yards in losses, including first career safety by dropping QB Todd Collins in end zone...drafted by Oilers in second round (35th overall) in 1995.

COLLEGE: Saw action at both tackle and end. finished collegiate career as Mid-Eastern Athletic Conference's all-time sack leader with 34 started all 30 games played in for Bulldogs, racking up 247 total tackles (142 solo)...Associated Press Division I-AA First-Team All-America and First-Team All-MEAC as senior ... participated in Senior Bowl. East-West Shrine Game and Heritage Bowl., registered team-high 92 total tackles (55 solo) and 12.5 sacks...earned MEAC Defensive Player of Week honors by posting 12 tackles, 2.5 sacks, three stops for losses and four QB pressures in 49-7 win over Morgan State...started entire junior season at left defensive end, earning First-Team All-MEAC and AP Second-Team All-America honors...set school and MEAC season record with 17.5 sacks, topping. previous mark of 17 by Harry Carson in 1976 ... added 77 total tackles (53 solo) with 13 for losses, one forced fumble and three recoveries...closed out season with ten tackles (5 solo), 4.5 sacks and one fumble recovery in 58-52 victory over N.C. State...registered 78 total stops (34 solos) with eight for losses and four sacks as sophomore ... received All-MEAC Honorable Mention ... opened season against Newberry with 13 tackles (8 solo) and sack for MEAC Defensive Player of Week honors...granted medical redshirt in 1991 after surgery on right knee...did not play as freshman in 1990 ... majored in electrical engineering technology.

**PERSONAL:** Single, resides in Bennettsville, South Carolina ...one of long line of standout defensive linemen from South Carolina State who have gone on to NFL joining Harry Carson (Giants, 1976-88), Barney Chavous (Broncos, 1973-85), Deacon Jones (Rams, 1961-71) and Robert Porcher (Lions, 1992-present)...All-Area and All-County selection as defensive lineman at Marlboro County (SC) High...born Anthony Andrew Cook, May 30, 1972, in Bennettsville, South Carolina.

Year 7		G/S	Se	lo	As	ist.	To	tal	Sacks	FR	FF	INT	Yds.	PD
1995 1	tou	111 4	33.	(0)	- 9	(0)	22	$\{0\}$	4.5	0	53	н	11	Ð
Totals		10/4	13	(0)	9	(0)	22	(0)	4.5	0	0	0	0	0
Playof ( ) speci		0/0 m tackles	0	(0)	0	(0)	0	(0)	0.0	0	0	0	0	0
Safetie	in La	Al.			DN.	AL	\$1	A	1151	TC	\$			

96 Houston Oilers



**PRO:** Explosive open-field runner with exceptional hands...signed with Oilers as unrestricted free agent from Kansas City Chiefs on

March 26...spent first four full seasons with Chiefs (1992-95)...honed skills with Orlando Thunder of World League in '92...was first Chiefs receiver to lead club in receiving yardage for four consecutive years since Otis Taylor (1970-73)...led Chiefs in receiving touchdowns in three straight seasons (1993-95)...yards-per-catch average of 17.5 ranks third-best in NFL since '92 (Bucs' Alvin Harper, 18.6; Colts' Willie Anderson, 17.6).

**1995:** Started all 16 games for Chiefs, leading team in receiving yards for fourth consecutive season. finished tied for team lead in TD receptions and was



fifth on club in catches...moved into tenth on Chiefs' all-time receiving list ... had best outing of year in season opener at Seahawks (9/3), recording 155 yards and two scores on six receptions...two TDs, 60 and 40 yards, tied career best. . . was second-highest yardage mark of career and eighth 100-yard outing...also had TD catches versus Raiders (9/17), Patriots (10/15) and Redskins (11/5), caught five passes for 53 yards at Browns (9/24)...did not have reception in playoff loss to Colts (1/7). 1994: Led Chiefs in receiving yardage second on team in catches...was and touchdown receptions...recorded pair of 100-yard outings...had at least 70 receiving yards in seven games...recorded career-high seven catches for 109 yards with one TD at Saints (9/4), including long of 42...tied career best for receptions with seven for 88 yards and one score at Broncos (10/17)...on seventh catch, pulled in 5-yard pass from QB Joe Montana and tip-toed into end zone with eight seconds remaining to lift Chiefs to first win at Mile High Stadium since '82...suffered knee injury versus Chargers (11/13) and was placed on inactive list for following two games...returned versus Broncos (12/4) and recorded 107 yards on three receptions, including 62yard TD grab...finished regular season with TD catches of 15 yards at Dolphins (12/12) and 47 yards at Raiders (12/24)...had one reception for 9 yards in playoff game at Dolphins (12/31). 1993: Statistically, had best season by setting career highs in catches, yards and scores...led Chiefs in all five receiving categories: receptions, yards, average per catch, long and touchdowns...seven TDs were tied for fourth-highest total in AFC and most by Chiefs player since Stephone Paige's seven in '88...finished eighth in AFC in receiving yards...versus Broncos (9/20), made six receptions for 139 yards with long of 35 yards ... registered 115 yards and one TD on five catches at Raiders (11/14), including long of 66 yards...posted first multi-TD game versus Chargers (12/19) with two receptions for scores...caught 12 passes for 200 yards and one score in playoffs...had 18-yard fourth-quarter touchdown catch from Montana in 28-20 playoff win over Oilers (1/16), putting Chiefs ahead for good,

96 Houston Oilers

21-13. 1992: In first full season with Chiefs, won club's Mack Lee Hill Award as outstanding first-year player...led NFL with 21.0 yards-per-catch average...started in 14 of 16 games, pacing club in receiving yards and ranking third in receptions. ... yardage total was 12th in AFC...tied Chiefs' record with three consecutive 100-yard games in Oct. (Frank Jackson in '64 and Otis Taylor in '66) ... pulled in five passes for 127 yards and one TD (50 yards) at Broncos (10/4)...followed up with career-high 167 yards and on five receptions versus Eagles (10/11), including career-long 74-yard TD catch...finished streak with season-high six grabs for 100 yards at Cowboys (10/18) also had 43-yard TD reception versus Patriots (12/13)...started playoff game at Chargers (1/2), catching three passes for 30 yards. joined Chiefs after posting 20 receptions for 242 yards and one score during regular season with Orlando Thunder of World League...scored one TD in World Bowl loss to Sacramento. 1991: Spent most of season on Chiefs' practice squad ... released on Aug. 26 and signed to practice squad on Aug. 28...signed to active roster on Nov. 23 ...saw action in one game at Browns (11/24) but did not have any catches...moved back to practice squad on Nov. 26. 1990: Joined Chiefs after tryout with Giants in mini-camp...waived on final roster cutdown (9/3)...signed to K.C. practice squad...originally signed by K.C. as rookie free agent.

**COLLEGE:** Made 63 catches for 1,292 yards and 10 touchdowns in collegiate career at Central Arkansas...as **senior**, made 34 catches for 462 yards (30.3 avg.) and three scores...had best season as **junior**, recording 22 receptions for 667 yards (30.3 avg.) and seven touchdown...had school-record 99-yard TD reception as junior.

**PERSONAL:** Married to Veronica (6/20/92)...has three children. sons. Jeremy (11/5/86) and William (11/27/94), and daughter. Tiana (10/13/84)...brother, Tyree, was wide receiver at Central Arkansas and signed with Cincinnati Bengals in '96 after beginning career with Tampa Bay Buccaneers...started community program in '94 called "Willie's Wonder Kids" to benefit abused and neglected children at the Gillis Center for Boys in Kansas City...All-State in football, baseball and track at Altheimer (AR) High...graduated from H.S. with just 55 other seniors...born Willie Clark Davis, Oct. 10, 1967, in Little Rock, Arkansas.


				Ree	eiving	2			Ru	shing		
Year	Team	G/S	Rec.	Yds.	Avg.	LG	TD	Att.		Avg.	LG	TD
1991	K.C.	1.0	0	0	0	11	11	0	0	0.0	Ő.	0
1992	K.C.	16-14	36	750	21.0	Tit	4	1	-11	-11.0	-11	0
1993	K.C.	10/15	52	909	17.5	100	7	0.	0	0.0	0	0
1994	K.C.	14.13	51	822	16.1	621	5	0.	11	0.0	0	0
1995	K.C.	16/16	3,5	52"	16.0	60t	5	0	H.	11.0	0	0
Total	ls	63/58	172	3014	17.5	741	20	1	-11	-11.0	-11	0
Playe	offs	6/6	16	239	14.9	36	1	0	0	0.0	0	0

#### ADDITIONAL STATISTICS

Two-pt. Conversions: pass from Sieve Bono vs. Denver 12/194

	10	0-YAR	D GAM	IES		
	(8 R	cgular Se	ason, 0 Pla	yoffs)		
Date	Opponent	Rec.	Yds.	Avg.	LG	TD
10:4:92	at Denver	5	127	25.4	501	1
10/11/92	PHILADEJ.PHIA	5	167	55.4	74t	i
10/18/92	at Dallas	.0	100	16 =	58	ò
9/20/93	DENVER	.0	139	24.2	35	i)
11/14/93	at L.A. Raiders	5	115	23.0	GGt	14
9.1/9/1	at New Orleans	-	100	15.6	42	i i
12/1.94	DENVER	5	107	35.7	620	
9.3.95	at Seattle	0	155	25.8	601	

96 Houston Oilers



PRO: Proven veteran kicker with strong leg. .ranked 23rd on NFL's all-time scoring list (980 points)...owns Oilers' highest career field

goal percentage (.824)...third on team's all-time scoring list (456 points)...has 103 FGs as Oiler, second on team's alltime FGs made list (#1 Tony Zendejas, 117)...fourth on team's all-time PATs made list (147 PATs) ... also fourth on Houston's playoff scoring list with 27 points, first in PATs with 12, and third in both FGs with five and FG attempts with seven...became first player in Oiler annals to record 100 points in three different seasons...owns top two consecutive field goal streaks in Oiler history ... played with Green Bay Packers (3.5 seasons) Cardinals (3.5 and Phoenix scasons)...finished Packer tenure ranked 12th on club's all-time scoring list with 262 points...four FGs of 50-plus yards for Cardinals was best in team history...has kicked eight game-winning FGs in career...enters '96 with active streaks of 14 consecutive field goals and 71 straight PATS.



1995: Point total tied for third highest in team history...field goal total was two shy of career and Oiler best (29 in 1993)...set Oiler record for highest single-season field goal percentage with .871 (27 of 31), surpassing own mark of .853 (29 of 34) set in 1993...was 14 of 14 on field goals inside 40 yards...set career best for makes from 40-49 with ten (prev. high: 7 in 1994)...had second longest average-per-make in NFI, with 37.6 (Packers' Chris Jacke, 37.8)...hit all 33 PATs and has not missed extra point since final attempt versus Seahawks in '93 (11/7)...had pair of four-field goal games (4/5 vs. Buccancers, 10/29; 4/4 vs. Bengals, 11/12), tying single-game high for field goals (done 10 times)...surpassed Florian Kempf's '83 Oiler mark for consecutive field goals (was 11) by opening year with pair over first two games (finished 1994 with 11 straight FGs)...had streak of consecutive field goals snapped at 13 versus Browns (9/17)...hit 53-yard field goal (second longest of career) versus Jaguars (10/1)...at Browns (11/5), moved ahead of George Blanda (91) into second on team's all-time FGs made list...tied career best by going six of six on PATs (other: 6/6 vs. Vikings, 11/11/84) versus Broncos (11/26)...versus Jets (12/17), had second 53-yard field goal of season and credited with pooch-punt of 15 yards after holder P Rich Camarillo pitched ball back from field goal formation...also moved ahead of Earl Campbell (438) into third on team's all-time scoring list. finished season with 14 consecutive field goals...unrestricted free agent who re-signed with Oilers prior to season. 1994: With 37.4-yard average, had highest yards-per-make average in NFL. tied former Oiler Florian Kempf's '83 mark by connecting on last 11 attempts (personal best) of season...15 of 16 from 47 yards

96 Houston Oilers

55

and closer...set season best for makes from 40-49 yards...against Browns (10/13), had streak of games scored in snapped at 44 (Oiler record)...old mark was held by George Blanda (40 in 1960-63). 1993: Named Second-Team All-Pro by Football Digest., finished second in AFC (4th NFL) in scoring with career-best and Oiler team record point total...surpassed previous club mark of 115 set by George Blanda (1960) and Tony Zendejas (1989)...field goals attempted and made were career highs. ...personal-best 85.3% FG success rate ranked second in AFC (3rd NFL) and broke team record of 85.0% by Florian Kempf in 1983...total field goals also shattered Oiler record of 25 by Zendejas in 189 finished season with FG in nine straight games...tied mark of most seasons with 100 or more points (2) and became just third player in team annals to notch back-to-back 100-point campaigns...totaled career-high four FGs of 50-plus yards in '93, which also tied for third best in NFI. history...named AFC Special Teams Player of Month for November...nailed 52-yarder (T-3rd longest of career) in loss to Rams (9/26) in 24-14 triumph over Seahawks (11/7), connected on 3/3 FGs, including a 51-yarder while also establishing a new Oiler record for consecutive PATs with 76 (broke Skip Butler's mark of 75)...ironically, missed next PAT in that Seattle game after breaking record, thus marking first miss since 1989 (for Cardinals against Scahawks, 9/17) and snapping overall streak of 134 PATs (144 including playoffs)...had streak of 10-consecutive FGs before missing first try in 27-10 win at Cleveland (11/21)...tied Butler's team mark with personal-high six FG attempts in 33-17 victory over Falcons (12/5). for eighth time in career, converted four FGs in game as Houston clinched AFC Central title with 26-17 win at Pittsburgh (12/19). 1992: Point total ranked fourth in AFC (10th NFL)...became only fourth Oiler to eclipse 100 points, joining George Blanda (115 in 1960, 112 in 1961), Earl Campbell (114 in 1979) and Tony Zendejas (114 in 1988, 115 in 1989)...scored 11 of team's 23 points including game-winning 39-yard FG in overtime in 23-20 win over Kansas City (9/20)...also booted career-long 54-yarder that tied for second best in Oiler annals (55 by George Blanda vs. Chargers, 12/3/61)...signed three-year contract extension during season. 1991: Signed by Oilers as free agent (11/5) to replace waived lan Howfield...on way to accept corporate job in Birmingham when Oilers beckoned...waived prior to season by Phoenix...won Oiler job in "kick-off" with three other kickers, including Charlie Baumann, Bjorn Nittmo and David Browndyke...for Houston, appeared in seven games and converted ten of 13 field goal attempts and 16 of 16 PATs...ranked third on club with 46 points...against Dallas (11/10), hit on four of five FG tries and had 14 points...kicked 52-yarder and also booted 23-yard game-winner with 32 seconds left in overtime that gave Oilers 26-23 victory...in 17-10 wild card win over Jets (12/29), booted playoff-best 53varder, 1990: For Phoenix, kicked seven straight field goals between games #4-8...in 20-19 loss to Giants (10/21), scored 13 points and kicked four three-pointers. 1989: Made 13 of first 14 field goal attempts including streak of ten straight that tied Cardinal team record (Jim Bakken did it twice)...in 19-10 triumph over Cowboys (10/29), converted all four field goal tries (40, 25, 31, 42) thus becoming first Cardinal to accomplish that in 14 years (Bakken in 1975). 1988: Boomed three FGs in 30-24 win over Buccaneers (9/18)...season-best kick was 51-yarder in 41-27 besting of Rams (10/2). 1987: Spent time with Packers and Cardinals...kicked in five games for Green Bay before being waived (11/25)...had tryouts with Patriots and Lions before inking with Cards (12/8)...appeared in three games for St. Louis...missed PAT against Giants (12/15) that snapped streak of 77 straight...booted three field goals in 21-16 season-ending loss at Dallas (12/27). 1986: Made 12 of 11 three-pointers inside 40 yards...in Monday nighter against Chicago (9/22), tied club record with four field goals (22, 46, 45, 50). 1985: Was 14 of 16 from inside 40 yards, hit game-winner with seven seconds left on 22-yard boot as Green Bay defeated Minnesota 20-

96 Houston Ollers 56

17 (10/13)...in 26-23 edging of Detroit (12/15), kicked four FGs including 27-yarder as time expired. **1984**: Completing work on degree at Auburn when contacted by Packers about replacing Eddie Garcia...had streak of nine consecutive field goals for Packers...tried out with Packers in mini-camp but did not sign contract...inked with Dolphins (5/17) and made four of six preseason FG tries but lost battle for job with Uwe von Schamann.

**COLLEGE:** In four-year career at Auburn, connected on 42 of 69 field goals and 110 of 111 PATs for 235 total points...ranked second in school history in FGs and first in PATs...had streak of 55 consecutive PATs...as **senior**, scored career-high 72 points including 12 of 16 FGs and 36 of 36 PATs...**junior** totals featured 13 of 21 three-pointers and 26 of 27 PATs for 65 points...kicked school-record six FGs in game against Kentucky...**sophomore** numbers showed nine of 17 field goals and 21 of 21 extra points for 47 total points...as **freshman** for Tigers, racked up 51 points (8/15 FGs, 27/27 PATs)...holds B.S. in business transportation.

**PERSONAL:** Married to Lisa (6/14/86), couple spends off-season in Birmingham, Alabama with daughter, Erica (12/22/87) and sons. Trey (11/29/90) and Derrick (10/6/93)...near scratch golfer, has aspirations to become teaching pro following football career...introduced to golf when given set of clubs found in trash and began playing...named by Golf Magazine as best golfer among athletes in other professional sports...along with PGA pro Billy Ray Brown, held golf tournament in Houston to benefit Houston's "Make-A-Wish" Foundation and Multiple Sclerosis Foundation...won fourth consecutive Cadillac NFI. Golf Classic on May 18, 1996, played in conjunction with PGA Seniors Tour...attended Coral Gables (FL) High, lettering in football and soccer...born Albert Louis Del Greco, Jr., March 2, 1962, in Providence, Rhode Island.

Year	Team	G	PATS	FGs	FG Pct.	Blk.	Net Made	Avg. Made	1.G	Pts.
1984	GB	0	\$4/30	9/12	750	()	312	34.7	15	61
1985		16	38.40	19/26	731	2	613	32.3	96	.95
1986		16	29/29	17.27	630		567	43.4	50	80
	G.B.Az		19/20	9.15	.600		507	34.1	47	-10
1988		10	12.44	12/21	571	0	102	33.5	51	78
1989	Az.	16	28/29	18:26	692	0	009	33.8	50	82
1990	A2.	16	41.51	17/27	630	68	610	35.9	50	82
	Hou	1	16.10	10/13	769	£¥.	327	32.7	52	10
	Hou.	16	41.41	21/27	.778	12	666	517	59	100
1994	Dani	10	\$9.40	29.34	.855	()	986	34.0	52	120
1994	Hou	10	18/18	16.20	.800	0	599	37.4	50	-60
	Hou.	16	43:35	27/31	871	.0	1015	37.6	53	11
Tota	In	168	368/375	204/279	.731	3	7013	34.4	54	980
Playe	offs	.4	12/12	5/7	.714	0	196	39.2	53	27

Punting: 1 for 15 yds. in 1995

1995 KICKING

at Jacksonville (19), Pittsburgh (43), Cleveland (41), at Cincinnati (41), Jacksonville (29, 53, 32, 52), at Minnesota (19, 50, 44), at Chicago (16, 39), Tampa Bay (19, 45, 41, 50, 39), at Cleveland (44, 45, 37), Cincinnati (40, 34, 34, 23), at Kansas City (0 att.), Denver (0 att.), at Pittsburgh (0 att.), Detroit (47), NY, Jets (49, 53, 24), at Buffalo (39, 33).

96 Houston Oiler 57

#### **1994 KICKING**

at Indianapolis (55), at Dallas ( $\pounds$ 1), Bulfalo (0 att.), Cincinnati ( $\pounds$ 5,  $2\pounds$ ), at Pittsburgh (48), Cleveland (29), at Philadelphia (21,  $2\pounds$ ), at L.A. Raiders (52), Pittsburgh (32,  $\pounds$ 9, 38), at Cincinnati ( $3\pounds$ ), N.Y. Giants ( $\pounds$ 3), at Cleveland ( $\pounds$ 2), Arizona (38), Seattle (0 att.), at Kansas City ( $\pounds$ 8), N.Y. Jets (28, 50,  $\pounds$ 2).

#### **1993 KICKING**

at New Orleans (50), Kansas City (25, 22, 50), at San Diego (27), L.A. Rams (52, 25), at Buffalo (0 att.), at New England (0 att.), Cincinnati (0 att.), Seattle (33, 51, 39), at Cincinnati (39), at Cleveland (34, 28, 30), Pittsburgh (43, 21, 28), Atlanta (52, 43, 56, 52, 21, 36), Cleveland (27, 48, 49, 25), at Pittsburgh (41, 34, 22, 33, 21), at San Francisco (24), N, Y, Jets (38), Playoffs: Kansas City (49, 43),

#### **1992 KICKING**

Pittsburgh (36), at Indianapolis (27, 29, 20), Kansas City (21, 54, 39), San Diego (49, 46), at Cincinnati (39), at Denver (43), Cincinnati (27, 47), at Pittsburgh (29, 19, 39), Cleveland (0 att.), at Minnesota (30), at Miami (24, 41, 23, 41), at Detroit (46, 30), Chicago (19), Green Bay (0 att.), at Cleveland (47), Buffalo (28, 18), Playoffs: at Buffalo (26).

#### 1991 KICKING (Signed following ninth game)

Dallas (52, 19, 22, 41, 23), Cleveland (25), at Pittsburgh (0 att.), Philadelphia (42, 47), Pittsburgh (24, 35), at Cleveland (27), at N.Y. Giants (37, 34), Playoffs: N.Y. Jets (46, 53), at Denver (33, 25).

#### **1990 KICKING**

at Washington (0 att.), at Philadelphia (25, 50, 42), at New Orleans (37, 52), Washington (32), Dallas (28, 28), at N.Y. Giants (39, 18, 34, 45), Chicago (36, 52), at Miami (44), at Buffalo (0 att.), Green Bay (58), New England (50, 29, 50), Indianapolis (32, 39), at Atlanta (37, 40, 48), at Dallas (38), N.Y. Giants (47, 50), Philadelphia (0 att.).

#### **1989 KICKING**

at Detroit (29, 23, 33), at Seattle (0 att.), at N.Y. Giants (47), San Diego (36, 33), at Washington (0 att.), Philadelphia (41), Atlanta (50, 22), at Dallas (40, 25, 31, 42), N.Y. Giants (37, 12, 46), Dallas (44, 41, 45), at L.A. Rams (0 att.), Tampa Bay (21, 28, 47), Washington (50, 27), at L.A. Raiders (0 att.), Denver (0 att.), at Philadelphia (39, 45).

#### **1988 KICKING**

at Cincinnati (58), Dallas (40), at Tampa Bay (47, 37, 47, 23), Washington (0 att.), at L.A. Rams (43, 51), Pittsburgh (19), at Washington (38, 47, 47), Cleveland (0 att.), at Dallas (32), San Francisco (24), N.Y. Giants (28), at Houston (0 att.), at Philadelphia (44, 28), at N.Y. Giants (0 att.), Philadelphia (40, 48), Green Bay (20, 20).

96 Houston Oilers

#### **1987 KICKING**

(Five games with Packers, Ibree with Cardinals)

L.A. Raiders (0 att.), Denver (**32**, 47), at Detroit (**22**, 37, **45**), Tampa Bay (47, **36**), Chicago (39, 26, **47**), Phoenix (0 att.), N.Y. Giants (27), at Tampa Bay (**28**), at Dallas (**32**, **28**, **37**).

#### **1986 KICKING**

Houston (26, 40), at New Orleans (50), Chicago (22, 46, 45, 50), at Minnesota (0 att.), Cincinnati (0 att.), Detroit (0 att.), at Cleveland (24), San Francisco (57, 42, 22), at Pittsburgh (34, 43), Washington (37, 40), Tampa Bay (27, 49\*), at Chicago (33, 22), at Detroit (34, 48, 24, 46), Minnesota (39, 20), at Tampa Bay (0 att.), at N.Y. Giants (45, 34).

#### **1985 KICKING**

at New England (40\*), N.Y. Giants (40), N.Y. Jets (39), at St. Louis (0 att.), Detroit (33, 21), Minnesota (45, 22), at Chicago (42), at Indianapolis (29), Chicago (40), at Minnesota (52, 46, 28), New Orleans (27), at L.A. Rams (38), Tampa Bay (25\*, 24), Miami (42, 22), at Detroit (38, 29, 25, 27), at Tampa Bay (47, 24, 40).

#### 1984 KICKING

(Signed following seventh game)

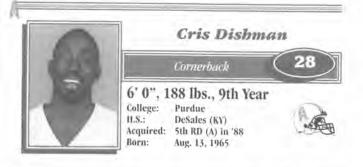
Seattle (42). Detroit (45, 34), at New Orleans (41, 34, 41), Minnesota (24), L.A. Rams (21, 54, 36), at Detroit (0 att.), Tampa Bay (0 att.), at Chicago (46), at Minnesota (30).

	NEL	FIEL	U GUA	L AC	CURAC	, X	
Year	1-19	2-29	30-30	40-49	50-plus	Total	Pct.
1984	0.0	22	3/4	4.5	0.1	-9/12	~50
1985	0.0	10/12		511	0/1	19/26	.731
1986	0.0	88	0.6	3.9	2:4	17/27	630
1987	0.0	35	0.0	2.0	0.0	9/15	.600
1988	1/1	4.6	3.3	4.9	1/2	12/21	571
1989	1111	7.7	5.0	511	1/2	18/26	. 692
1000	1.1	3/3	7:10	3.6	2/6	17/27	.630
1991	1.1	1/5	23	2.3	1/1	10/15	765
1992	3/3	8.9	5/0	1.8	1/1	21/27	.778
1993	0.0	13/13	8.9	1.5	0/7	29/34	85
1994	0/0	1/5	1/4	- 8	1/5	16/20	.800
1995	3.3	3/3	8.8	10/12	3/5	27/31	.87
Totals	9/9	70/79	57/69	52/89	16/33	204/279	.731
Playoffs	0/0	2/2	0/1	2/3	1/1	5/7	.714

\* Blocked

	Hor	ne		Re	oad	
Vear	Turf	Pct.	Grass	Turf	Total	Pct.
1984	5/7	714	10/11	1/5-	1.5	804
1085	9.12	750	3.11	7/10	10/1.a	714
1986	9.15	.600	101	7011	8/12	.66*
1987	5/8	375	1/1	5.6	0/7	.857
1988	5.8	.625	6.9	1.4	7/13	535
1989	11/16	687	0.0	7/10	7 10	706
1990	712	585	25	8/10	10/15	.00
1991	= 10	-700	- 13	2/2	5.3	1.004
1992	139/11	-909	1/0	= 10	11/16	.688
1993	20/22	.909	1/5	5 1	9/12	750
1994	100/11	-909	2/5	1.6	6.9	0.000
1995	16-19	842	5.6	6.6	11/12	.91
Totals	112/151	.742	29/41	63/87	92/128	.715

96 Houston Oilers



PRO: Outstanding one-on-one coverage man with excellent speed...tied for second (Freddy Glick) on Oilers' all-time intercep-

tions list with 30...averaging nearly seven turnovers (1NTs, FFs, FRs) per season over career...designated as Oilers' franchise player (2/15/96)...signed one-year deal on May 10, 1996.

**1995:** Started 15 games before sitting out season finale at Bills (12/24) with sprained ankle...first game missed due to injury since at Steelers, 11/24/91 (also ankle injury)...had Oilers' third longest active start streak snapped at 62 games...streak began after missing first regular season game of '92 (Steelers, 9/6) because of contract holdout...finished tied for second on team in interceptions...tackle total tied for fifth on



team., had season-high seven tackles (5 solo) at Vikings (10/8)...recovered fumble (forced by DT Gary Walker) at Bears (10/22), which led to 39-yard Al Del Greco field goal...recorded first multi-INT game of career versus Buccaneers (10/29) with two for 17 yards in returns...moved ahead of Tony Banfield and W.K. Hicks on Oilers' all-time INT list ... first theft resulted in 4-yard TD run by RB Marion Butts...named AFC Defensive Player of Week...at Chiefs (11/19), recorded 30th career INT (no yards on return) that resulted in 1yard TD pass to WR Chris Sanders., left Jets' game (12/17) at 4:28 mark of second quarter after suffering sprained ankle on INT attempt. 1994: Finished second on team in interceptions (Darryll Lewis)...tackle total was seventh on team...led team with 22 passes defensed...led team with season-high eight solo tackles at Cincinnati (11/13)...against Cardinals (12/4), scored fourth career TD and first by interception return (36 yards). 1993: Ended up third on club in tackles with career-best totals, ranked second on Oilers (T-6th AFC, T-7th NFL) in interceptions (tied career high)...also led team with personal-bests in both forced fumbles (4) and passes defensed (26)...tied with LB Al Smith by being Oilers' solo tackle leader in five games while pacing club in total tackles three times...in season-opening loss at New Orleans (9/5), had six tackles and forced a fumble that S Marcus Robertson returned 80 yards for TD...team leader with six total hits and stripped ball from Chiefs' TE Mike Dyal, running 58 yards for third career touchdown in 30-0 shutout of Kansas City (9/12)...notched eight tackles and a forced fumble at New England 28-14 (10/17)...in 27-20 victory at Cleveland (11/21), credited with team-best seven tackles and interception (30-yd, ret. to set up TD) while also forcing and recovering Patrick Rowe fumble...picked up interceptions in each of next three weeks (vs. Steelers, 11/28; vs. Falcons, 12/5; vs.Browns, 12/12)...pickoff in Cleveland game led to PK Al Del Greco's gamewinning field goal (19-17) and was fourth consecutive game with interception, one short of team record (5 by Pete Jaquess in 1964)...also had four-game interception streak in '91...named AFC

96 Houston Oilers

60

Defensive Player of Month for December...paced club with scasonbest nine solos in 24-0 shutout of Jets (1/2/94). 1992: Did not sign contract (9/10) until after regular season started, missing first game before reclaiming starting left cornerback spot, tenth on team in tackles while also tying for second in interceptions and ranking second in passes defensed with 21,...against San Diego (9/27), suffered third quarter neck injury and did not return (replaced by Steve Jackson)...did not get first interception of season until 11th game at Miami (11/22), which marked first pickoff in over year (11/17/91 vs. Browns)...top game came against Buffalo (12/27) with seasonbest six tackles, four pass breakups and one interception. 1991: Earned starting spot in Pro Bowl with other honors including AP First-Team All-Pro, Pro Football Weekly First-Team All-NFL, Football Digest First-Team All-Pro, College and Pro Football Newsweekly Second-Team All-Pro, UPI First-Team All-AFC, Pro Football Weekly First-Team All-AFC, and Football News First-Team All-AFC. selected by NELPA as runner-up AFC Defensive Back of Year (behind Raiders' Ronnie Lott)...ended up sixth on team (2nd among DBs) in total tackles...led team and tied for second in NFL with careerbest (since tied) interception total...led club in passes defensed with 23, tied for team lead in fumble recoveries and for third in forced fumbles...had seven-game turnover streak that included five interceptions, one forced fumble and fumble recovery...turnover streak began on opening series of 30-7 win at Cincinnati (9/8) by stripping TE Rodney Holman of ball at Oiler 1-yard line...got fourth quarter end zone interception of Steve DeBerg pass to preserve 17-7 victory over Chiefs (9/16) ... at New England (9/22), notched career-high ten tackles plus interception and three passes defensed... against Broncos (10/6), returned pickoff 43 yards to Denver 1-yard line that led to score and also returned fumble 19 yards for second career touchdown (forced by William Fuller)... against Jets (10/13), had interception in fourth consecutive game to come within one of Pete Jaquess' Oiler record (1964)... in 17-13 edging of Dolphins (10/20), recovered Sammie Smith fumble in end zone (forced by Lamar Lathon)...named AFC Defensive Player of Month for October...grabbed sixth interception inside Oilers' 10-yard line to help preserve 28-24 triumph over Browns (11/17) ... missed only game of season at Pittsburgh (11/24) due to ankle injury 1990: Became full-time starter after having previously started just two games in two seasons, finished eighth (4th among DBs) with tackle total., interception total tied for second on team (T-8th AFC) while also tying Richard Johnson for team-best in passes defensed...in 13-10 OT loss at Seattle (12/2), had final pickoff of season with 42-yard return...season-best tackle effort came with eight in regular season finale 34-14 win over Steelers (12/30). 1989: Tied for second on club in interceptions and was third in passes defensed, also had touchdown and blocked field goal... in 47-41 OT loss to Bills (9/24). recovered Bubba McDowell's block of a John Kidd punt and returned it 7 yards for TD., notched first career INT off Mike Tomczak throw and deflected Maury Buford punt in 33-28 victory at Chicago (10/15)...blocked Nick Lowery FG attempt in loss at K.C. (11/26)...helped seal 23-16 triumph over Steelers with interception of Bubby Brister pass (12/3). 1988: As rookie, was prime contributor to resurgence of Oiler special teams...had 12 solos and nine ST stops...both starts came in place of Steve Brown, who suffered pulled hamstring in season-opener at Indianapolis (9/4). first career start came in 38-35 win over Raiders (9/11)...in 34-14 win at Pittsburgh (10/16), had one of two blocked punts off Harry Newsome (Eugene Seale had other) and recovered it on Steeler 2-yard line (Allen Pinkett scored TD)...Oilers ended up tying then-NFL record for blocked punts in season with five ...drafted by Oilers with first of two fifth-round selections (125th overall) in 1988.

**COLLEGE:** Played three years at Purdue, starting in 33 of 34 games played...statistical totals in Boilermaker career included 169 total tackles (146 solo), nine interceptions, 30 passes defensed (2nd in

'96 Houston Oilers

school history), two forced fumbles and one fumble recovery...as senior, paced secondary with 67 tackles (61 solo) and also had career bests in interceptions (4) and pass breakups (13)...in 1986 preseason drills, was moved to wide receiver, but ended up sitting out junior season to concentrate on academics ... sophomore year, started at LCB and had 54 tackles (47 solo), three pickoffs and cight passes defensed... as freshman, started every game, registering 48 total stops (38 solo), pair of interceptions and nine pass batdowns...redshirted as freshman receiver in 1983 and was moved to CB following season...participated in track at Purdue and in Big Ten Indoor Meet, finished second in 60 meters and third in 300 meters...majored in criminal justice.

PERSONAL: Married to Karen (7/6/91), couple has one son, Cris Jr. (12/18/94), and reside in Houston...donated extensive time to Big Brothers/Big Sisters Foundation...brother, Colan, played basketball at Kentucky State... attended DeSales High in Louisville, lettering in football, track and basketball...as senior, was voted top H.S. player in Kentucky by one poll while earning All-State honors...was enshrined into DeSales' Hall of Honor in May 1993...born Cris Edward Dishman, Aug. 13, 1965, in Louisville, Kentucky,

#### DISHMAN'S NFL STATISTICS

G/S	Se	lo	As	st.	То	tal	Sacks	FR	FF	INT	Yds.	PD
15/2	12	(9)	0	(0)	12	(9)	0.0	1	1	0	0	-
16/0	27	(4)	3	(3)	30	(7)	0.0	1	1	14	31	11
16-14	42	(3)	16	(1)	58	(4)	0.0	0	1	1	50	10
15/15	52	(H)	13	(0)	65	(1)	0.0	3	2	6	- 61	2
15/15	27	1971	13	(0)	10	(0)	0.0	0	1	3	34	2
16/16	68	(0)	10	(0)	78	(0)	0.0	2	1.1	6	74	20
16,16	53	(0)	13	(0)	60	(0)	0.0	1	1	1	74	23
15/15	18	(0)	10	(0)	58	(0)	0.0	2	2	.3	17	1
124/93	329	(17)	78	(4)	607	(21)	0.0	10	13	30	341	139
8/5	22	(0)	5	(0)	27	(0)	0.0	0	0	0	0	5
	16/0 16/14 15/15 15/15 16/16 16/16 15/15 <b>124/93</b> <b>8/5</b>	15/2         12           16/0         27           16/14         42           15/15         52           15/15         27           16/16         53           15/15         18           15/15         18           124/93         329           8/5         22	$\begin{array}{cccccccccccccccccccccccccccccccccccc$									

#### ADDITIONAL STATISTICS

Touchdowns: 7-yd. blocked punt rec. vs. Buffalo 9/24/89, 19-yd. fumble rec. vs. L.A. Raiders 9/1/91, 58-yd/fumble rec, vs. Kansas City 9/12/93, 36-yd int. ret. vs. Arizona 12/4/94

Blocked Punts: vs. Pittsburgh 10/16/88 Blocked FGs: vs. Kansas City 11/26/89



1	Kevin Donnall	ley
	Guard/Tackle	77
6' 5", 3 College: H.S.: Acquired: Born:	05 lbs., 6th Year North Carolina Athens (NC) 3rd RD (B) in '91 June 10, 1968	

PRO: Big, strong player with outstanding quickness. .can play either guard or tackle position.

1995: Started all 16 games in second season at RG... left game after being poked in right eye at Browns (11/5) but returned to game...at Chiefs (11/19), was part of offensive line that did not allow one sack to K.C. defense that was averaging 3.3 sacks per game ...helped offense amass 448 net yards (168 rush, 280 pass) versus Broncos (11/26). 1994: Regular starter at RG...missed final

96 Houston Oilers

three games of season with knee injury...suffered knee sprain versus Cardinals (12.4) and was replaced by Erik Norgard in third quarter., replaced in starting lineup by Norgard at Philadelphia (10/24) and Raiders (10/30) due to thumb injury...signed multi-year deal with Houston (4/11) after Oilers matched contract offer from Rams. 1993: Started five games at LT and one at RT while also seeing action at guard...started at LT in season-opening loss at New Orleans (9/5) suffered dislocated thumb and was replaced by rookie Brad Hopkins in second half of loss at Buffalo

Year G/S	PD
	00
1991 16/0	NA
1992 16/2	1.1 2
1993 16/6	LT 5, RT 1
1994 13/11	RG 11
1995 16/16	RG 16
Position Br	eakdown

(10/11)...first career start at RT in place of David Williams came in 28-14 triumph at New England (10/17)...in 24-0 shutout of Jets in regular season finale (1/2/94), replaced injured Doug Dawson (back) at RG in first quarter. **1992:** Oilers' most improved player...received first career start (in place of Don Maggs at LT) at Detroit on Thanksgiving (11/26)...started at LT in 24-7 Monday night win over Chicago (12/2), but was replaced by Maggs in second quarter before re-entering game in third period when Maggs suffered elbow injury...in 17-14 come-from-behind win at Cleveland (12/20), saw some action at both RT (for David Williams) and at LT (for Maggs). **1991:** Earned roster spot and was used exclusively on special teams...drafted by Oilers with second of two third-round picks (79th overall) in 1991.

**COLLEGE:** Began college career at Davidson before transferring to North Carolina for 1989 junior season...as **senior**, earned All-ACC accolades...also Academic All-America selection and selected to play in Japan Bowl...Tar Heels' starter at left tackle...Second-Team All-ACC choice as **junior**...did not play in 1988 under NCAA transfer rules, playing both left and right tackle on Tar Heel scout team...played for Davidson as **sophomore**, seeing action at both guard and tackle...considered top offensive lineman for team despite team's poor record...played sparingly as **freshman**...holds B.A. in economics.

**PERSONAL:** Married to Erica (5/2/92), couple lives year round in The Woodlands, Texas with daughter, Kayla Christine (2/22/96)...recipient of two graduate scholarships, one from the NCAA and one from National Football Foundation...brothers, Brian and Rick, also played for North Carolina...Rick was All-America and played in NFL from 1981-86 (Steelers, Redskins, Chiefs)...upon H.S. graduation, weighed only 220 and consumed 6,000 calories per day during freshman year at Davidson to gain weight...attended Athens High in Raleigh. North Carolina, lettering in football, track and basketball...played both guard and defensive end....born Kevin Thomas Donnalley, June 10, 1968, in St. Louis, Missouri.

#### DONNALLEY'S NFL STATISTICS

Games/Starts (Playoffs): 1991. 16/0 (2/0). 1992. 16/2 (1/0), 1995: 16/6 (1/0), 1994: 13/11, 1995: 16/16. Totals: 77/35 (p-total 4/0)

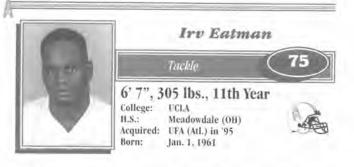
#### ADDITIONAL STATISTICS

96 Houston Ollers

63

Special Teams/Return Tackles: 2-0-2 in 1993, 1-0-1 in 1995 for total of 3-0/3 (p-total 0-0-0)

Fumbles Recovered: 1 in 1995



PRO: Veteran offensive lineman with great size...saw action with four NFL teams, Chiefs (1986-90), Jets (1991-92), Rams (1993) and

Falcons (1994) before joining Oilers as unrestricted free agent on June 6, 1995...began pro career with three years in USFL (1983-85).

**1995:** Played in all 16 games with seven starts at RT...made first start as Oiler at Browns (11/5), replacing David Williams (inactive, back) at RT...was first start since Rams' finale of '93 season (started at LT vs. Bears, 1/2/94)... eventually took over starting RT spot for final five games of season after Williams was released...recorded 100th career NFL start versus Lions (12/10). **1994:** Signed with Atlanta as UFA on June 2...played in

		akdown
_	<u>G/S</u>	
	16/16	
1987	12.8	RT 5, LT 3
1988	16-14	RT 11, LT 3
1989	13/13	RT 13
1990	12/0	NA
1991	16/16	RT 16
1992	12:12	RT 12
1993	16/16	LT 10
1994	5.0	NA
1995	16	RT T

five games (weeks #1-4 and 8), primarily on special teams. 1993: Joined Rams as UFA, starting all 16 games at LT...helped pave way for Jerome Bettis' 1,429 yards rushing (2nd NFL)...played in 100th NFL game at Giants (9/19). 1992: Started at RT for Jets prior to injuring ankle versus Chiefs (11/29)...placed on injured reserve (12/1). 1991: Started entire season at RT for Jets. acquired in trade with Kansas City for DE Ron Stallworth. 1990: Reserve right tackle, seeing most action on special teams...missed four games early in year with knee injury suffered during preseason. 1989: Started at RT, missing three games with knee injury...key member of offensive line that blocked for NFL rushing leader Christian Okoye. 1988: Opened season at LT before switching to right tackle after third game. 1987: Started at both right and left tackle for Chiefs. 1986: Started at LT, joining Kansas City after three years in USFL 1983-85: USFL all-pro for three seasons, helping Philadelphia/Baltimore Stars to league championships each year...started all three campaigns at RT...selected in 1983 USFI, draft by Philadelphia in first round (8th overall)...drafted by Chiefs in eighth round of '83 NFL draft after already signing with Stars.

**COLLEGE:** Two-time Lombardi Award semi-finalist at UCLA, being selected at defensive and offensive tackle...three-time Honorable Mention All-America and earned All-Pac 10 in final two campaigns...moved from defensive tackle to offensive tackle as **senior**...recorded 13 career sacks.

**PERSONAL:** Single, resides in Stone Mountain, Georgia., has one son. Joshua Christopher (11/15/91)...enjoys music, traveling and reading...won Man of Year award in 1984 for work with Philadelphia Police Athletic League...part of adopt-a-school program in Kansas City...active with Children's Hospital...was prep All-America selection at Meadowdale (Dayton, OH) High...born Irvin Humphrey Eatman, Jan. 1, 1961, in Birmingham, Alabama.

96 Houston Oilers


#### EATMAN'S NFL STATISTICS

Games/Starts (Playoffs): 1986; 16/16; (1/1); 1987; 12/8, 1988; 16/14; 1989; 15/13, 1990; 12/0; (1/0); 1991; 16/16; (1/1); 1992; 12/12; 1993; 16/16; 1994; 5/0; 1995; 16/7; Totals: 13/4/102 (p-total 3/2)

#### ADDITIONAL STATISTICS

Fumbles Recovered: 1 in 1989, 1 in 1991.1 in 1993, 1 in 1995





**PRO:** Aggressive and liery competitor who is punishing blocker...capable of playing either center or guard.

May 11, 1972

**1995:** Reserve lineman, seeing action on special teams in two games...played in first NFL game at Browns (11/5), participating on PAT team...also saw time on special teams at Bills (12/24)...drafted by Oilers in sixth round (174th overall) in 1995.

Born:




COLLEGE: Began football career at Vanier College in Montreal, Quebec, graduating in December of '90 and enrolling at Arizona in '91 spring semester...played defensive tackle before moving to offensive line...received All-America Honorable Mention and All-Pac 10 accolades as senior...started every game, except Colorado State, at center...posted six knockdown blocks as Wildcats rushed for 334 yards in 44-0 win over New Mexico State...helped team pile up 427 yards on ground in 34-24 defeat of UCLA ... as junior, started team's first six games as well as California, Oregon and UCLA contests at center...also made start at left guard versus Arizona State...cleared way for rushing attack that averaged 207.4 yards per game ... moved from defensive tackle to center during fall drills of sophomore season ... made six starts, including UCLA, Washington and USC games...reserve defensive tackle as freshman, recording three tackles (1 solo)...made first career start versus Cal-Long Beach and had two stops...general studies major.

**PERSONAL:** Single, resides in Houston, Texas...although born in Lebanon, was raised in Laval, Quebec...fluent in four different languages: Arabic, Armentan, English and French...conference All-Star and All-Canada selection at Vanier (Montreal, Que.)...two-time team captain, performing on both offensive and defensive lines...born Hicham El-Mashtoub, May 11, 1972, in Lebanon.

96 Houston Ollers

MASHTOUB'S NFL STATISTICS Games/Starts (Playoffs): 1995-240. Totals: 2/0 (p-total 0/0)



**PRO:** Strong player with powerful upfield rush. began on Oilers' practice squad before moving up to active roster later in '95 season.

**1995:** Signed to Oilers' practice squad (9/10) and later added to team's 53-man roster (11/10)...played in seven games, seeing action at both RDT and LDT...played in first NFL game versus Bengals (11/12), collecting season-high two tackles (1 solo)...also had solo stop on kickoff coverage team...saw action at RDT at Chiefs (11/19) and recorded one solo tackle...originally signed as rookie free agent with Dallas Cowboys but released prior to regular season.




COLLEGE: Four-year starter at defensive tackle at Alabama-Birmingham...as senior, started ten of 11 games and recorded 72 tackles (44 solo) with 13 for losses...added five sacks, three forced fumbles and one recovery...posted 13 stops and pair of sacks versus Alabama State ... was Honorable Mention All-America as junior ... finished with 79 stops (55 solo), 16 tackles for losses, nine sacks, one pass defensed, one fumble caused and one recovery...named Football Gazette national Defensive Player of Week for 16 tackle, four sack performance against Butler...four sacks tied school game record...contributed 72 tackles (38 solo), six stops for losses, two sacks, three forced fumbles and two recoveries as sophomore...established school record with 21 tackles against Tennessee Wesleyan ... as true freshman, started all nine games and accounted for 51 tackles (28 solo)...added 10 stops for losses and four sacks...recorded eight hits (5 solo), including game-saving tackle late in fourth quarter that preserved 9-7 decision over Hastings...elementary education major.

**PERSONAL:** Single, spends time in Houston, Texas during off-season...All-Area selection at Lanett (West Shawmut, AL) High...lettered four times in football...also lettered in track, winning state title in discus...born Mijoshki Antwon Evans, Sept. 6, 1972, in Langdale, Alabama.

			10					IST		· .			
Year Team	G/S	50	lo	As	st.	To	tal	Sacks	FR	FF	INT	Yds.	PD
1995 Hou	~ 0	2	(1)	1	(0)	5	(1)	0.0	0	0	- Ō	0	- (
Totals	7/0	2	(1)	1	(0)	3	(1)	0.0	0	0	0	0	0
Playoffs	0/0	0	(0)	0	(0)	0	(0)	0.0	0	0	0	0	0

96 Houston Oilers



**PRO:** Elusive runner after eatch with outstanding speed...will make tough eatch over middle...standout special teams player.

**1995:** Played in 15 games, seeing action at WR and on special teams...credited with seven tackles (5 solo) on coverage teams...versus Steelers (9/10), suffered concussion on unsportsmanlike conduct penalty by S Darren Perry with blow to head in fourth quarter...placed on inactive list versus Browns (9/17)...with Derck Russell out of game, saw increased action at slot receiver at Bears (10/22)...caught first four passes of career and led team in receiving yardage with 81...first two NFL receptions were 31 and 34 yards from QB Chris Chan-



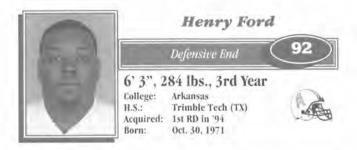
dler...played at slot receiver at Browns (11/5) and tied WR Haywood Jeffires for team lead in receptions with four for 50 yards, including first career TD catch (15 yards from Chandler)...also helped set up Chandler's 2-yard TD run with 14-yard grab on 3rdand-12 play...made first NFL start in three-receiver set versus Bengals (11/12) but did not have any receptions. **1994**: Saw action in 13 games, primarily on special teams...finished season with five ST tackles (4 solo)...played in first NFL game versus Bengals (9/25), recording solo stop on punt coverage...saw first action at WR at Bengals (11/13), replacing Ernest Givins (knee) at outside receiver, ...also saw time at receiver at Chiefs (12/18)...drafted with compensatory third-round selection (101st overall) in 1994.

COLLEGE: Top target of Fresno State QB Trent Diller...four-year Bulldog statistics included 86 receptions for 1,802 yards, 21.0-yard average and 18 touchdowns...other stats showed seven rushes for 34 yards, 57 punt returns for 451 yards (7.9 avg.) and three TDs, and three kickoff returns for 44 yards (14.7 avg.) ...despite missing four games due to injuries as senior, was Honorable Mention All-WAC choice and earned trip to Senior Bowl...totaled 16 catches for 262 yards (16.4 avg.) and had six scores...ran 68 yards for TD with fumbled kickoff versus Colorado in Aloha Bowl ... earned Honorable Mention All-America and Second-Team All-WAC accolades as junior with career-bests in catches (41), yards (974), average per catch (23.8) and TDs (9)., against Oregon State, snagged six balls for 160 yards and TD.. in win over Utah, caught three passes for 142 yards including career-best 92-yard TD that was longest reception ever on Fresno's home field., grabbed six passes for 147 yards and score in victory over San Diego State...Second-Team All-Big West choice as sophomore with 19 receptions for 365 yards (19.2 avg.) and two TDs...started ten of 11 games at WR for Fresno State ...returned four punts for 107 yards including 64-yard TD in win over Pacific. . freshman numbers included ten catches for 201 yards and 20.1 average with TD...had 56-yard touchdown reception against Eastern Michigan ... majored in psychology.

96 Houston Oilers

**PERSONAL:** Single, splits off-season between Houston. Texas and Sacramento, California...legally changed name from Malcolm Gregory Ali Seabron to Malcolm Floyd...took new name after father legally changed own last name from Seabron to Floyd, and then invited children to also change...donates time to Sealley Circle Housing Project and Oak Park Community...hobbies include listening to music and playing basketball...lists favorite movie as "Menace to Society," favorite TV show as "Tuesday or Thursday Night Fights on USA," and favorite book as George Orwell's "1984"...attended C.K. McClatchy High in Sacramento, lettering in football and basketball...went to same H.S. as former Oiler CB Steve Brown...full name Malcolm Floyd, born on Dec. 29, 1972, in San Francisco, California.

				Rec	civing				Rus	hing		
Year	Team	G/5	Rec.	Yds.	Avg.	LG	TD	Att.	Yds.	Avg.	LG	TD
1994	Hou.	15.0	0	0	0.0	0	0	- 10	- 11	0.0	- 0	()
1995	Hou.	15/1	12	167	13.9	34	1	D	- 0	0.0	0	- ()
Total	5	28/1	12	167	13.9	34	1	0	0	0.0	0	0
Playo	ffs	0/0	0	0	0.0	0	0	0	0	0.0	0	0
	al Tea	ms/Re	DDI turn Ta				222			total o	of 9-3-	12



**PRO:** Strong, quick player...became one of Oilers' most consistent defensive lineman in '95-

**1995:** Only defensive lineman on team to play in all 16 games...in first full season as starter at RDE, tied for team lead in sacks (Anthony Cook, 4.5)...also saw action at LDE...made first career start at Jaguars (9/3) and posted four solo stops...collected first NFL sack by dropping QB Vinny Testaverde for 9-yard loss in third quarter versus Browns (9/17)...had sack for 9-yard loss at Bengals (9/24)...made start at RDE at Steelers (12/3) and had career-high six total tack-



les (career-best five solo)...added third sack of season by dropping QB Neil O'Donnell for 4-yard loss...collected 12-yard sack versus Jets (12/17) and shared 10-yard sack of QB Todd Collins with Cook at Bills (12/24)...**1994:** Placed on inactive list in opener at Indianapolis (9/4)...saw first NFL action versus Bills (9/18)...alternated with Lamar Lathon versus Giants (11/21) and recorded season-high three solo tackles, including stop of RB Rodney Hampton for 3-yard loss...then matched three solo stops against Cardinals (12/4)...in limited action, posted 10 solo tackles over last six games of season...drafted by Oilers in first round (26th overall) in 1994.

'96 Houston Oilers 68

**COLLEGE:** Finished four-year career at Arkansas with 198 total tackles (116 solo). 25 quarterback sacks, six fumble recoveries, four forced fumbles and three passes defensed... as **senior**, named to several All-America teams and was consensus First-Team All SEC pick...voted Arkansas' defensive MVP...at LDE, finished second on team with career-best 68 total tackles (42 solo) and established school record with SEC-best 14 sacks...**junior** totals included 46 stops (31 solo) and three sacks while starting every game at LDE...in **sophomore** season, started all 11 contests and registered 52 total tackles plus pair of sacks versus Texas A&M...as **freshman** reserve, posted 32 total tackles (12 solo)...majored in criminal justice.

**PERSONAL:** Single, splits off-season between Fort Worth and Houston, Texas...has been timed at 4.81 in 40-yard dash...attended Trimble Tech High in Fort Worth, lettering in football, basketball and track...born Henry Ford, Oct. 30, 1971, in Fort Worth, Texas.

1994         Hou         11         10         (0)         1         (0)         0         0         0         0         10         10         10         11         (0)         0	Year	Team	G/S	So	lo	As	st.	To	tal	Sacks	FR	FF	INT	Yds.	PD
	1994	Hou.	11/3)	10	(0)	1	(0)	10.	(0)	0.0	- 91	11	0	0	1
	1995	Поц	16-16	27	(0)	16	(0)	-13	(0)	1.5	- 0	0	0	()	3
Totals 27/16 37 (0) 17 (0) 54 (0) 4.5 0 0 0	Total	5	27/16	37	(0)	17	(0)	54	(0)	4.5	0	0	0	0	.3

Mel Gray Kick Returner 5' 9", 171 lbs., 11th Year College: Purdue Lafayette (VA) H.S.: Acquired: LFA (Det.) in '95 March 16, 1961 Born:

**PRO:** NFL's top return specialist., holds several NFL records for kick returns, including most career kickoff returns (362), most ca-

reer kickoff return yards (8,833) and most career combined return yards (11,220; p-2,387, k-8,833)...last season, moved ahead of Via Sikahema (527; p-292, k-235) into first on NFL's all-time list for most combined kick returns (573; p-211, k-362)...remains tied for NFL's alltime lead in combined kick returns for touchdowns (9-tied with Ollic Matson, Gale Sayers and Travis Williams) and most career kickoff returns for TDs (6tied with Matson)...played three seasons in New Orleans and six seasons in Detroit and holds several team return records for both clubs...signed by Oilers as unrestricted free agent (3/3/95).

Oil Slicks Single-Game Highs Longest Kickoff Return 102tvs. Chicago (10/23/94) Longest Punt Return 80 vs. Tampa Bay 12/6/87 Most Receptions 2 (four times), last 18. Green Bay (9.8-91) Longest Receptions 38 at St. L. Cardinals (11/16/86)

**1995:** In first season with Oilers, broke Bobby Jancik's Oiler record (45 set in 1963) for most kickoff returns in one season with career-high 53...yardage total of 1.183 was second all-time to Jancik's 1.317 in '63...had kickoff returns of 48, 52 and 54 yards...kickoff

96 Houston Oilers

return average of 22.3 was best by Oiler since Willie Drewrey's 24.7 in '85...with 10.1, became first Oiler to average 10 yards or more on punt returns since Billy "White Shoes" Johnson averaged 15.4 (35 of 539) in '77...only fifth player in Oiler annals to average 10 vards or more on punt returns in one season...had 27.8 kickoff return average (4 ret. for 111 yards) at Vikings (10/8) with long of 52...had 54-vard kickoff return at Bears (10/22), which was longest by Oiler since Gerald McNeil's 64-yarder in '90...suffered bruised guadricep on last kickoff return versus Broncos (11/26) and placed on inactive list at Steelers (12/3)...versus Jets (12/17), had seasonlong 20-yard punt return. 1994: Set pair of single-season club records for Detroit with career highs in kickoff return yardage and touchdowns...yardage total marked second 1,000-plus season in career...kickoff return average led NFL, while punt return average was third in NFC (6th NFL) ... carned fourth Pro Bowl trip in last five years...also named All-Pro by AP. College & Pro Football Newsweekly, Pro Football Weekly/PFWA, Sporting News, and USA Today...selected Second-Team All-Pro by Football Digest and All-NFC by Football News...with four KORs vs. New England (9/25). moved ahead of Ron Smith to become NFL's all-time kickoff return leader...broke the NFI, record for career combined kick return yardage (kickoffs and punts) at Tampa Bay (10/2)...against Chicago (10/23), returned kickoff career-long 102 yards for TD and passed Ron Smith to become NFL's all-time leader in career kickoff return yardage...scored second kickoff-return TD on 91-yard return at Green Bay (11/6)...recorded an amazing, weaving 98-yard kickoff return for score versus Minnesota (12/17). 1993: Suffered ankle injury versus Rams (10/24) and missed four games...named NFL's top returner by Sporting News and Football News ...finished fourth in NFC in kickoff returns...scored on 95-yard kickoff return versus Seattle (10/17). 1992: Selected to third straight Pro Bowl...only. player in NFI. to return both kickoff and punt for touchdown in '92...named All-Pro by NEA, Sporting News and Football News and Second-Team All-Pro by AP and College & Pro Football Newsweekly...also selected to all-Madden team...kickoff return average was third in NFC (4th NFL)...scored on 58-yard punt return against Minnesota (9/13)...scored on 89-yard kickoff return versus Tampa Bay (9/27). 1991: Voted Lions' special teams MVP and earned second consecutive trip to Pro Bowl...named All-Pro by AP, USA Today, PFWA, Sporting News, College & Pro Football Newsweekly, Football Digest, and Pro Football Weekly, selected NFC Special Teams Player of Year by NFLPA...became only player in NFL history to lead the league in both kickoff returns (25.8-yard avg.) and punt returns (15 4-yard avg.). posted season-long kickoff return at Minnesota (11/24) with 71-yarder provided winning points with 78yard punt return for score at Green Bay (12/15) as Lions clinched the NFC Central title. 1990: Earned first trip to Pro Bowl...named All-Pro by AP, UPI, PFWA, Pro Football Weekly, Sporting News, College & Pro Football Weekly and Football News...finished second in NFC in kickoff return average and third in punt return average ... had season-long kickoff return effort of 65 yards against Tampa Bay (9/9)...posted season-long punt return of 39 yards at Minnesota (10/7). **1989:** Signed by Detroit (3/1/89) as a Plan B free agent...led NFC (2nd NFL) in kickoff return average...named All-NFC by Pro Football Weekly...suffered injury (shoulder) versus Pittsburgh (10/1)...missed six games due to injury...had seasonlong 58-yard kickoff return against Green Bay (11/12). 1988: Finished second in NFI, in punt return average and seventh in NFC in kickoffs for New Orleans Saints, returned punt 66 yards for score versus Denver (11/20)...became Saints all-time leading punt returner during season. 1987: Led NFL in punt returns in first season performing that task along with normal kickoff return duties...had 80-yard return against Tampa Bay (12/6). 1986: Finished second in NFL in kickoff returns...scored first NFL touchdown on 101-yard return against San Francisco (9/21) in just third NFL game ... selected by Saints in second round (42nd overall) in '84 NFL supplemental

96 Houston Oilers 70

draft. **1984-85:** Selected by Chicago Blitz in seventh round (132nd overall) of '84 USFL draft and traded to L.A. Express for WR Kris Haines...in two seasons as a RB/KR with Express, rolled up combined 2,075 yards (rushing, receiving, returning) in 31 games.

**COLLEGE:** Spent two season at Purdue after transferring from Coffeyville J.C. in Kansas...rushed for 1,765 yards and 15 touchdowns in RB stint at Purdue...as **senior** led Boilermakers in rushing...in **junior** year, led team in rushing yards and earned Second-Team All-Big Ten honors.

**PERSONAL:** Single, lives in Phoenix, Arizona...has two children, Melanie (1/4/86) and Devon (4/26/89)...born Mel Gray, March 16, 1961, in Williamsburg, Virginia.

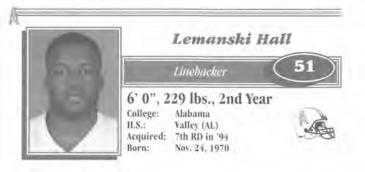
				Rec	civing	100			Rus	shing		
Year	Team	G/S	Rec.		Avg.		TD	Att.		Avg.	LG	TI
1986	N.O.	16/0	2	45	22.5	38	0	6	29	4.8	11	1
1987	N.O.	12/1	6.	30	5.0	12	0	8	37	9.6	12	11
1988	N.O.	14.0	0	0	0.0	0	0	0	0	0.0	0	
1989	Det.	10/1	2	07	23.5	30	0	3	22	7.3	14	3
1990	Det	16/0	0.	0	0.0	0	0	0	0	0.0	0	3
1991	Det.	16/0	- 3	32	11.0	31	0	2	11	5.5	6	1
1992	Det	15/0	.0	63	0.0	0	0	0	0	0.0	-0	. 4
1993	Det	11.0	0	0	0.0	- 0	0	0	-0	0.0	- 0	1
1994	Det.	10/0	- 0	0	0.0	0	.0	0	0	0.0	D	1
1995	tion	15.0	TT .	0	0.0	12	11	0	0	0.0	Ð	)
Total	ls	141/2	13	164	12.6	38	0	19	99	5.2	14	
Playe	offs	5/0	0	0	0.0	0	0	0	0	0.0	0	1
				Kicko	ff Ret	aras			Punt I	leturn	15	
Year	Team	No.	Yds.	Avg.	LG	TD	No.	FC	Yds.	Avg.	LG	TI
1986	N.O.	31	866	2* 9	101t	1	- 10	0	0	0.0	- 10	
1987	N.O.	- 30	0.36	21.2	43	- 0	24	5	552	14.7	80	1.1
1988	N.O.	- 32	670	20.9	39	11	25	8	305	12.2	661	
1989	Det	23	640	26.7	57	()	11	2	76	6.9	15	
0991	Det.	4.1	939	22.9	65	33	- 34	7	361	10.6	- 39	1.1
1991	Det.	-56	929	25.8	- 71	11	25	1.1	385	15.4	781	
1992	Det.	12	1006	24.0	891		18	Q	175	0-	580	
1993	Det.	28	688	24.6	-951	1.1	. 25	14	197	.8.0	35	
1994	Det	-15	1276	28 (	102t	- 3	21	12	233	11.1		1
	Hou.	53	1183	22.3	54	0	30	20	303	10.1	20	1
1995												

# KICK RETURNS FOR TOUCHDOWNS

	(6 Kickoff Returns)	
Vards	Games	Date
101	New Orleans at San Francisco	9/21/86
89	Tampa Bay at Detroit	9/27/92
95	Searcle at Detroit	10/17/93
102	Chicago at Detroit	10/23/94
91	Detroit vs. Green Bay at Milwaukee	11.6.94
98	Minnesota at Detroit	12/17/94
	(3 Punt Returns)	
fards	Games	Date
66	Denver at New Orleans	11/20/88
78	Detroit vs. Green Bay at Milwaukee	12:15:91
58	Minnesota at Detroit	9/13/92


96 Houston Ollers

7



**PRO:** Aggressive player with good range and toughness...also possesses fine coverage skills.

**1995:** Reserve linebacker who saw action in 12 games, primarily on special teams...played in first NFL game at Jaguars (9/3)...versus Steelers (9/10), picked up first career tackle (assist on punt coverage)...played in run nickel package versus Browns (9/17) and posted first defensive tackle by stopping RB Lorenzo White for no gain in fourth quarter...suffered hamstring injury versus Buccaneers (10/29)...played in following



game but then spent next four weeks out of lineup with injury. **1994**: Originally agreed to contract with Oilers on June 20., waived (8/28) and signed to practice squad (8/30)...added to 53-man roster on Dec. 23...placed on inactive list versus Jets (12/24)...drafted by Oilers in seventh round (220th overall) in '94.


COLLEGE: Began Alabama career as safery before shift to linebacker...completed four-year career at 'Bama with 192 tackles (123 solo), eight sacks, two interceptions, five fumble recoveries and two forced fumbles...as senior, earned Honorable Mention All-America and was consensus First-Team All-SEC choice...finished year with team-best 76 tackles (48 solo), two INTs and two sacks...SEC Dcfensive Player of Week in victory over Mississippi State with eight tackles, two interceptions, one forced fumble, one fumble recovery and blocked FG with return of 60 yards for TD...earned First-Team All-SEC honors as junior and led Crimson Tide with 70 total hits (44 solo) and personal-best five sacks...started every game at ROLB...against Mississippi State, had season-high 15 hits plus sack...played in 'Bama national championship win over Miami in Sugar Bowl, saw action at strong safety for first three games of sophomore season before being moved to LB...stats showed 30 tackles (19 solo) and one sack . in victory over Memphis State, had three hits, sack and fumble recovery...notched five tackles and sack in Blockbuster Bowl win over Colorado...reserve safety as freshman, ending up with 16 tackles (12 solo)...had season-best five hits versus Vanderbilt...redshirted in '89...majored in criminal justice.

**PERSONAL:** Single, spends off-season in Valley, Alabama...hobbies include fishing, hunting and listening to music...has expressed interest in working for FBL...enjoys listening to Paula Abdul and soul music, ...attended Valley (AL) High and lettered in football and basketball...was First-Team All-State selection at quarterback and also played defensive back...born Lemanski Hall. Nov. 24, 1970, in Valley, Alabama.

96 Houston Oilers

			AL.	US	IV.	CL :	ST.	AI	IST	LC3	5			
Year Te	eam	G/S	So	lo	As	st.	To	tal	Sacks	FR	FF	INT	Yds.	PD
1995 11	140	12/0	)	(2)	1	(2)	2	(0)	0.0	0	11	0	- 0	- 10
Totals Playoff		12/0		(2) (0)		(2) (0)		(4) (0)			0	0	0	0





**PRO:** Regarded as one of top receiving backs in NFL...with 522 career receptions, ranks fifth among running backs in NFL history, be-

hind only Roger Craig (566), Marcus Allen (549), John L. Williams (546) and Keith Byars (532)...was sixth overall in NFL and led all running backs in receptions in '92 with career-best 79...has caught 273 passes from 1992-95, most by any NFL running back over that time span...recorded streak that spanned over 52 games (including playoffs) from at Arizona, Dec. 6, 1992 to at Denver, Nov. 19, 1995, touching ball 383 times as rusher, receiver and kick return without one fumble...began career with Buffalo Bills (1986-89) before joining San Diego Chargers as Plan-B free agent (4/1/90)...finished first or second in receptions in each of six seasons (1990-95) with Chargers and caught at least one pass in all but five games ... earned Chargers' Most Valuable Player award following '91 and '92 seasons...agreed to terms on



three-year deal with Oilers on May 3, 1996 (officially signed 5/10).

1995: Finished second on Chargers in receptions and tied for 12th in AFC...also ranked third on team in rushing and tied for second in scoring...had career-best five touchdown receptions...became fifth running back in NFL annals with 500 career receptions on second of five grabs at Broncos (11/19)...did not have catch at Eagles (9/17), snapping streak of 71 consecutive games with at least one reception (including five postseason)...was first contest without catch since at Raiders in '90 (12/30)...had 44-yard reception at Chiefs (10/9)...caught game-high eight passes for 52 yards versus Cowboys (10/22) while added 54 yards on three rushes, including longest run of career (48-yd. touchdown) ... recorded first multi-TD reception game of career with 12 and 23-yard grabs at Seahawks (10/29)...posted team-high 6 catches for 96 yards versus Chiefs (11/12), including long of 31...in playoff game versus Colts (12/31), set postseason highs for receptions (10), yards (133) and long (24 vds.). 1994: Tied for team lead in receptions with WR Mark Seay...36 of 58 catches were good for first downs...was fourth in receiving yards and third in rushing...only player besides RB Natrone Means to record rushing TD. scored all three of Chargers'

96 Houston Ollers

73

successful two-point attempts (2 run, 1 rec.)...also led team in receptions during playoffs with 16 catches for 117 yards...scored first two-point conversion at Denver (9/4)... had best rushing output of season at Saints (10/16) with four carries for 27 yards...recorded season-high eight receptions for 69 yards versus Broncos (10/23)...followed with 15-yard TD scamper and second two-point conversion versus Seahawks (10/30). ...scored on two-point run versus Rams (11/27)...closed regular season with 85 yards on six receptions versus Steelers (12/24), including long 35 yards...had seven catches for 57 yards and three rushes for 12 yards in Divisional Playoff game with Dolphins (1/8) ... pulled in only one reception for 8-yard loss in AFC Championship Game at Pittsburgh (1/15)...paced Chargers' offense with eight catches for 68 yards and rushed twice for 10 yards versus 49ers in Super Bowl XXIX (1/29). 1993: Eighth in AFC in receptions and second on Chargers to WR Anthony Miller...earned first downs on 46 of 119 times with ball (30 rec., 16 rush)...again was team's go-to man on third downs, converting over 50% into first downs (23 of 42)...recorded career-high ten catches for 81 yards at Denver (9/12)...also added highest rushing output of season with 42 yards on nine carries...had season-best 89 yards on five aerials, including long of 37 yards at Raiders (10/31)...paced team with eight grabs for 48 yards versus Packers (12/12)...pulled in TD passes of 28 yards at K.C. (12/19) and 19 yards versus Dolphins (12/27). 1992: Named Chargers MVP and voted first alternate to AFC Pro Bowl squad ... replaced Buffalo's Thurman Thomas on Pro Bowl Roster...led team and all NFI. running backs with career-best 79 catches. had 35 receptions for first downs, helping Chargers to top spot in AFC in third-down conversions...had team-high 1,149 combined yards (914 rec., 235 rush)...caught six or more passes in eight games...pulled in seven aerials for 91 yards at Broncos (9/13)...followed with career-long 55-yard reception versus Steelers (9/20)...had season-high 96 yards on seven catches at Chiefs (11/8), including long of 31, made season-best eight grabs for 60 yards at Browns (11/15)...equalled eight catches for 80 yards versus Bengals (12/13) ... rushed four times for 27 yards and added 21 yards on four receptions in playoff game versus Chiefs (1/2)...led team in receiving in Divisional Playoff at Miami (1/10), catching 9 passes for 73 yards. 1991: Voted team's MVP after leading Chargers with 1,099 combined yards from scrimmage...led team in receptions with 59 and was third in rushing with career-high 544 yards...28 of 59 receptions were for first downs...scored on 11-yard run and had season-best 62 yards on six receptions versus Browns (10/20)...led team in rushing and receiving with season-high 10 carries for 70 yards and six receptions for 39 yards at Jets (11/24)...pulled in only receiving touchdown of season in 38-30 victory over Dolphins (12/15). 1990: Joined San Diego as Plan-B free agent from Buffalo...accounted for 26 firstdown conversions on 46 catches...was second on team in receiving and third in rushing...posted 36-yard TD reception against Bengals (9/16)...had season-high 71 yards on 10 carries versus Broncos (11/11)...recorded first career 100-yard receiving performance with eight catches for 116 yards at Denver (12/16), including long of 30 yards...followed with seven receptions for 72 yards versus Chiefs (12/23). 1989: Made two starts at fullback in 15 games with Bills...finished third on team in receiving with 29 catches and four TDs., averaged 5.8 yards on 17 carries. had 33-yard TD reception versus Broncos (9/18)., led team with 8 catches for 75 yards at Colts (10/8)...made one-handed grab for 12-yard score in 34-3 win over Jets (10/22) took pass 42 yards for score versus Bengals...closed out regular season with 25-yard TD grab at Jets (12/23)...caught four passes for 50 yards in playoff loss to Browns (1/6). 1988: Leading receiver among running backs and third overall on Bills...led team with 94 yards on five catches versus Steelers (9.25)...scored on 26-yard pass versus Colts (10/9)...made lone start of season at Dolphins (11/14) and scored pair of TDs (16-yd rec., 6-yd. run) in 31-6 win on Monday Night Football...had season-

96 Houston Oilers 74

high eight receptions for 94 yards at Bengals (11/27), including 9yard TD catch...recorded pair of rushes for 8 yards and eight receptions for 76 yards in two playoff appearances. 1987: Finished year as Bills' starting running back, moving into that role for final ten games after strike...led club in rushing and was tied for second in receiving, one shy of WR Andre Reed's team-high 57...catch total was tied for fourth in AFC and third on NFL's running back list, behind Roger Craig (66) and Herschel Walker (60) ... snared gamewinning 10-yard reception from QB Jim Kelly versus Oilers (9/20) with only 57 seconds remaining...recorded first 100-yard rushing effort on career-high 23 carries for 119 yards against Dolphins (11/29)...had first-career multi-TD rushing effort at Raiders (12/6). 1986: Started slowly as rookie after signing late and was plagued by injuries early in campaign...started two games against Patriots and Buccancers...scored only TD of season on 14-yard pass versus K.C. (9/28)...had 38-yard rush versus Colts (10/19)...drafted by Buffalo in first round (16th overall) in 1986 with choice obtained from Cleveland for Bills' top pick in 1985 supplemental draft, which Browns used to take QB Bernie Kosar.

**COLLEGE:** One of most productive backs in Big Ten annals while playing at lowa...twice named team's MVP and All-Big Ten...gained 2,412 yards rushing and 22 TDs on 413 carries...registered lowa career mark with 146 receptions for 2,045 yards and 10 secores...set another Hawkeye record with catches in 32 straight games...ranked second in Big-Ten rushing to Michigan State RB Lorenzo White as. **senior**...had career-high 11 receptions for 102 yards in Rose Bowl versus UCLA...majored in communications.

**PERSONAL:** Married to Deirdre, couple splits time between California and Queens, New York during off-season...along with wife, organized "Harmon's Block Party." charity basketball game and party in '93 benefitting inner-city youth programs...older brother, Derrick, played running back for San Francisco 49ers (1984-86) and younger brother, Kevin, was drafted by Seattle in '87 after career at Iowa...All-City and All-State at Bayside (Queens, NY) High...born Ronnie Keith Harmon, May 7, 1964, in Queens, New York.

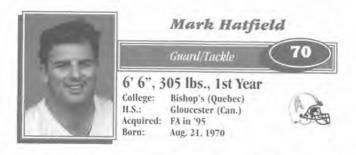
				Rus	shing				Rec	civing		
Year	Team	G/S	Att.	Yds.	Avg.	LG	TD	Rec.	Yds.	Avg.	LG	TD
1986	Buff	142	54	172	5.2	58	0	22	185	8.1	27	1
1987		12.10	116	485	0.2	21	2	50	177	8.5	12	- 2
1988	Buff.	16.1	57	212	3.7	32	- 1	37	127	11.5	-56	1.3
1989	Buff.	15.2	17	- 99	5.8	24	-0	29	363	12.5	-121	
0001	S.D.	162	00	363	5.5	- 44	H	0.0	511	11,1	36t	103
1991	S.D.	16.6	89	511	6.1	44	1	59	555	-9.1	- 56	
1992	8.15	16.2	55	235	13	33	1.8	-9	-914	11.6	- 55	1.3
1003	5.17	163	16	216	1.7	19	- 0	73	671		47	1.1
1994	SD	16.0	25	.94	3.8	151	1	58	015	10.6	35	
1995	\$1).	10.1	51	(87	3.7	181	- 1	63	675	10.7	11	- 1
Tota	ls.	153/21	576	2607	4.5	481	9	522	5391	10.3	55	2
Playe	offs	9/0	16	65	4.1	10	0	51	170	9.Z	24	4
				K	ickoff	Retu	rns					
Year	Team	ē	No.		Yds.		- 1	vg.		LG		TI
1986	Buff.		18		321		)	7.34		52		
1987			1		30	)		0.0		30		1
1988	Boff		11		249	2	1.12	2.6		37		10
1989			18		103	2	2	2		-19		
1990			- 0			1		0.0		.0.		
1991	SD.		2		.25	5	1	2.5		11		
	S.D.				-90	¥	1	18.7		30		
	S.D.				15	4	11	8.0		18		
	5.0.		.0		15	ť - 1	10	7.4		25		
	5.0				2*	5		6.3		9		
Tota	ls		71		1330	)	1	8.7		49		
Play			8		159		1	9.4		23		10

96 Houston Oilers

#### ADDITIONAL STATISTICS

Special Teams/Return Tackles: 2-0-2 in 1988, 4-0-4 in 1990, 4-1-5 in 1991, 1-0-1 in 1992, 1-0-1 in 1995 for total of 12-1-13 Two-pt. Conversions: run at Denver 9:4/94, pass from Stan Humphries vs. Seattle 10/3/0/94, run vs. Rams 11/27-94

10	0-YAK	D GAN	IES		
Rushing	(1 Regula	ar Season, 0	Playoffs)		
Opponent	No.	Yds.	Avg.	LG	TD
MIAMI	23	119	5,2	19	0
Receiving	g (1 Regul	ar Season,	I Playoffs)		
Opponent	Rec.	Yds.	Avg.	LG	TD
af Denver	8	116	11.5	50	0
INDIANAPOLIS	to	153	18.8	24	0
	Rushing Opponent MIAMI Receiving Opponent af Denver	Rushing (1 Regul.       Opponent     No.       MIAMI     23       Receiving (1 Regul.       Opponent     Rec.       at Denver     8	Rushing (1 Regular Season, 0       Opponent     No.     Yds.       MIAMI     23     119       Receiving (1 Regular Season, 0     Opponent     Rec.     Yds.       af Denver     8     116	MIAMI         23         119         5.2           Receiving (1 Regular Season, 1 Playoffs)         Opponent         Rec.         Yds.         Avg.           at Denver         8         116         11.5	Rushing (1 Regular Season, 0 Playoffs)       Opponent     No.     Yds.     Avg.     LG       MIAMI     23     119     5.2     19       Receiving (1 Regular Season, 1 Playoffs)     Opponent     Rec.     Yds.     Avg.     LG       af Denver     8     116     11.5     30



**PRO:** Player with exceptional size...exclusive rights player who resigned with Oilers on March 6...part of Miami Dolphins' practice squad prior to joining Oilers.


**1995:** Agreed to terms with Oilers on Nov. 21...placed on inactive list for final five games...signed as rookie free agent with Dolphins.

Oil Slicks College Breakdown Attended college in Quebec, Canada prior to coming to United States.

**COLLEGE:** Four-year member of squad at Bishop's in Lennoxville, Quebec (Canada)...was three-year starter at tack-

le...as senior, started entire season at left tackle...sociology major.

**PERSONAL:** Single, resides in Houston, Texas...also spends time in Ottawa (Canada)...attended Gloucester H.S. in suburb of Ottawa...born Mark Hatfield on Aug. 21, 1970.



PRO: Possesses strong arm with good accuracy...signed with Oilers

96 Houston Oilers

as free agent on June 3, 1996...spent four years with Cincinnati Bengals (1991-94) before joining Detroit Lions as unrestricted free agent in '95.

**1995:** Signed by Lions as UFA on April 18...released on Aug. 28...did not play in '95. **1994:** Entered season as Bengals' number two quarterback...did not play in first five games...saw first action of season at Pittsburgh (10/16). replacing David Klingler for one play...took over for Klingler at Cleveland (10/23) but suffered shoulder injury against Browns...placed on inactive list for next two games before moving to injured re-




serve (11/7). 1993: Placed on Cincy's Physically Unable to Perform list (PUP) in training camp (knec)...was on reserve status for entire season. 1992: Saw action in ten games for Bengals, including one start...threw 12-yard touchdown pass to WR Milt Stegall versus Oilers (10/11)...connected with WR Jeff Query for 24-yard TD pass at Browns (12/6)...started season finale versus Colts (12/27), completing 12 of 17 passes for 103 yards and had Bengals in front 17-14 before suffering torn anterior cruciate and medial collateral ligaments in knee early in fourth quarter. 1991: Played in eight games as rookie...also saw action on kickoff coverage team...made professional debut at Oilers (10/27), completing three of nine passes for 40 yards...recorded first start of career versus Raiders (11/24), subbing for injured Boomer Esiason...connected on 17 of 31 passes for 147 yards against L.A., including first TD pass of career (23 yards to WR Reggie Rembert)...drafted by Bengals in fourth round (99th overall) in 1991.

**COLLEGE:** Played four years at Rice...saw action at free safety in first two seasons...switched to quarterback for final two campaigns...became only fourth player in Owls' history to accumulate over 4,000 yards in total offense...completed school-record 57 percent of passes as **senior**...finished with 151 completions on 265 attempts for 1,808 yards and eight TDs...majored in political science and business management.

**PERSONAL:** Married to Kimberly, couple lives in Sugar Land, Texas with daughter. Hailey Nicole (3/26/96)...works with D.A.R.E. and Athletes in Action...motivational speaker to youth groups...attended Lamar Consolidated (Rosenberg, TX) High...born Donald Wayne Hollas, Nov. 22, 1967, in Kingsville, Texas.

	H	OLL	4S' A	FL .	STA	11	ST	CS		
				Passi	ig					
Year Team	G/S	Att.	Com.	Yds.	Pct.	TD	INT	LG	Sacks	Rating
1991 Cin.	84	55	32	.310	58.2	4		230	7.57	19.8
1992 Cin	10/1	58	35	335	60.5	2	- 0	2.91	8 15	8779
1993 Cin	10.01		Did Not I	Play (Pt	P)					
1994 Cm.	2/0	2	0	0	0.0	- 0	1	0	1/20	0.0
1995 Det	0.0	1	Did Not	Play (F)	0					
Totals	20/2	115	67	645	58.3	3	5	241	16/122	64.6
Playoffs	0/0	0	0	0	0.0	0	0	0	0/0	0.0
				Rushi	ng					
Year Team		Att.		Yds.	-	Avg			LG	TI
1991 Cin.		12		66		5.	5		27	. (
1992 Cin.		20		109		5	5		24	(
1993 Cin.			Did Not	Play (P)	119					
1994 Cin.		0		0		19.	0		- 0	
1995 Det.			Did Not	Play (E	15					
Totals		32		175		5.	5		27	
Playoffs		0		0		0.	0		0	

96 Houston Oilers



**PRO:** Big, strong player with rare quickness for size...can play either tackle or guard...has active streak of 29 consecutive starts at left tackle, and has started 42 of last 43

regular season contest dating to Oct. 17, 1993.

**1995:** Started all 16 games at LT...part of offensive line that helped Oilers amass 487 net yards of offense at Bengals (9/24)...limited RDE Anthony Pleasant to just one tackle and no sacks at Browns (11/5)...at Chiefs (11/19), part of offensive line that did not allow one sack to K.C. defense that was averaging 5.3 sacks per game...shaken up in third quarter versus Jets (12/17), but missed just one play. **1994:** Had string of 13 consecutive



starts at LT snapped against Buffalo (9/18)... replaced by Bruce Matthews...started remaining 13 games of season at LT. **1993**: Honors included First-Team All-Rookie from Pro Football Weekly/PFWA, Football Digest, and College and Pro Football Newsweekly...carly-season playing time limited by contract holdout (signed 8/10)...first career start came in 28-14 win at New England (10/17) in place of Kevin Donnalley who moved to RT in place of David Williams...started at LT in playoff loss to Chiefs (1/16/94)...drafted by Oilers in first round (13th overall) in 1993...Oilers traded up with Philadelphia from 19th to 13th spot in first round (plus third rounder) to ensure pick.

**COLLEGE:** Played both tackle and guard during four-year career at Illinois...as **senior**, honors included First-Team All-America and First-Team All-Big Ten selection...started every game at left tackle and graded out at 84%...had key goal line block on QB Jason Verduzco's game-winning touchdown in 13-12 triumph over Wisconsin...Illinois' starter at LT as **junior** as team's offense averaged 397.8 yards per game...carned All-Big Ten accolades...in **sophomore** campaign, became starter at LT in season's second game...redshirted in 1989 following **freshman** season...as freshman, was reserve offensive lineman...moved to that position following H.S. career as tight end ...holds B.S. in speech communications.

**PERSONAL:** Married to Kellie (3/9/95), couple splits off-season between Houston and Moline, Illinois...donated considerable time making "stay in school" and anti-drug speeches to youth...lists favorite movie as "Boyz-N-The-Hood," favorite TV show as "Martin," and favorite book as "To Kill a Mockingbird" ..enjoys listening to Sade...attended Moline (IL) High, lettering in football and basketball...honors as tight end included All-State, All-Area and All-Conference...on H.S. basketball squad, teamed with former Iowa All-America Acie Earl to reach state playoffs...born Bradley D. Hopkins, Sept. 5, 1970, in Columbia, South Carolina.

96 Houston Oilers 78

#### HOPKINS' NFL STATISTICS

Games/Starts (Playoffs): 1995: 16/11 (1/1), 1994: 16/15, 1995: 16/16. Totals: 48/42 (p-total 1/1)

## ADDITIONAL STATISTICS

Special Teams/Return Tackles: 3-0-3 in 1993, 3-0-3 in 1994 for total of 6-0-6 Fumbles Recovered: 1 in 1994, 3 in 1995



 Torey Hunter

 Cornerback
 25

 5' 9", 176 lbs., 2nd Year
 College: Washington State

 H.S.:
 Curtis (WA)
 Acquired: 3rd RD (C) in '95

 Born:
 Fcb. 10, 1972
 College: Washington State

PRO: Athletic coverman with great speed...aggressive hitter who also excels on special teams...played for Amsterdam Admirals in World League this past spring.

**1995:** Played in 12 games on special teams ... also saw action in nickel and dime packages on defense... collected first NFL tackle with hit on WR Andre Hastings in second quarter versus Steelers (9/10) ... left game early versus Jaguars (10/1) with hamstring injury... in and out of lineup over next several weeks with in-



jury, missing total of four games...replaced Cris Dishman (ankle) at LCB in second quarter versus Jets (12/17) and led team in passes defensed with three...added two solo stops...saw action in nickel and dime packages at Bills (12/24) and had season-high three solo tackles...drafted with Oilers' compensatory selection in third round (95th overall) in 1995.

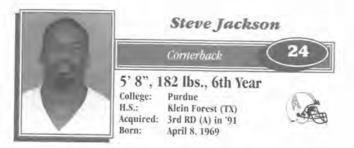
COLLEGE: Started 44 of 45 games over four-year career for Cougars...finished with 182 total tackles (145 solo), ten interceptions, 32 passes defensed and pair of sacks...credited with 30 punt returns for 209 yards (7.0 avg.) and 34 kickoff returns for 709 yards (20.9 avg.)...additional stats included two bowl game starts with four solo stops, one INT and five pass breakups ... received All-America and All-Pac 10 accolades as senior, leading team with three INTs ... added 43 stops (38 solo) and nine pass deflections... had career season-best averages on punt returns (9.7) and kickoff returns (22.1)...collected seven hits, one INT, three passes defensed and returned blocked PAT 75 yards for score versus California...started all 11 games as junior at left cornerback...earned Second-Team All-Pac 10 while collecting 46 tackles (39 solo), two INTs and teamleading ten pass breakups...posted seven tackles (6 solo) while picking off two passes for 38 yards in returns versus Pacific. All-Pac 10 Honorable Mention as sophomore ... recorded 29 stops (26 solo), ten passes defensed and one INT...earned Specialist of Week honors versus Fresno State, Stanford and Oregon...registered season-high eight solo tackles versus USC...blocked FG attempt to preserve 31-28 win over Utah in Copper Bowl...picked up Freshman All-America and All-Pac 10 honors with career-best 64 tackles (42 solo) and four INTs...in only non-starting role of collegiate career, came off bench versus Arizona State to post seven tackles (6 solo) and three INTs (tied school record) for Pac-10 Conference Defen-

'96 Houston Oilers

sive Player of Week honors...was tenth time (ougar player has had three "picks" in game (last done by Ron Collins vs. Stanford in 1984)...redshirted in '90...majored in sociology.

**PERSONAL:** Single, resides in Tacoma, Washington...hobbies include music and basketball...was Little League basketball and baseball coach...aspires to work in front office of NFL team after playing career...First-Team All-South Puget Sound League selection as cornerback and wide receiver at Curtis (Tacoma, WA) High...helped lead football team to state title as senior and was starting point guard on basketball team that also carned state's top ranking...was senior class president with 3.81 grade point average...born Torey Hayward Hunter, Feb. 10, 1972, in Tacoma, Washington.

		410	(V.I.	E IK	3	WR.	L 3	12	TIS	11	63			
Year	Team	G/S	Se	olo	As	st.	To	tal	Sacks	FR	FF	INT	Yds.	PD
1995	Пец.	12/0	.0.	(3)	0	(1)	6	(4)	0.0	0	0	0	0	
Total	T	12/0		(3)		(1)		(4)		0		0	0	3
Playe		0/0 is tackles	0	(0)	0	(0)	0	(0)	0.0	0	0	0	0	0



**PRO:** Possesses good coverage ability, speed and toughness has played both cornerback positions and in nickel and dime defenses over career...used as kickoff returner for parts of '94 season.

1995: Saw action in nickel and dime coverages and had one start at LCB...despite missing six games due to injuries, pulled in pair of interceptions...suffered hamstring injury in preseason...placed on inactive list for first five games ... at Browns (11/5), led special teams with career-best four solo stops...recorded first INT of season versus Broncos (11/26), but left game with sprained ankle...placed on inactive list (ankle) versus Jets (12/17)...made first start of season at Bills (12/24), replacing Cris Dishman (ankle) at LCB...led team in tackles with eight stops, while tying career best with seven solo hits ... intercepted QB



Todd Collins (no return yards) to help set up 39-yard field goal by K Al Del Greco...finished with team-high four passes defensed...also picked up fourth sack of career by dumping Collins for 8-yard loss on CB blitz. **1994**: Used primarily as nickel defensive back throughout season...saw kickoff return duty for first time in NFL at Raiders (10/30)...finished season with 14 returns for 285 yards (20.4 avg.) and long of 40 (at Cin. 11/13)...recorded ninth interception of career against Buffalo (9/18)...at Philadelphia (10/24), regis-

'96 Houston Oilers 80

tered third quarterback sack of career with 9-yard dump of Randall Cunningham...returned kickoffs for first time in pro career at Raiders (10/30), finishing with four returns for 79 yards and long of 35 yards...suffered injury (quadricep) versus Giants (11/21) and was placed on inactive list for four games. 1993: Started final 12 games at RCB following season-ending knee injury to Darryll Lewis (vs. Rams, 9/26)... fifth on club with career-best in tackles... third on team with personal-high five interceptions and second in passes defensed with 18...at New England (10/17), had five solo stops and returned Scott Secules pass 22 yards for first career score, shared team tackle lead with LB Al Smith versus Cincinnati (10/24) with nine (tied career-best) ... versus Atlanta (12/5), recorded first career multi-interception game (2) plus six tackles and four passes defensed...became third straight Oiler defender to be named AFC Defensive Player of Week for that performance...in Christmas Day 10-7 edging of San Francisco, racked up six tackles and had clutch end zone interception to prevent TD., notched pickoff in 24-0 shutout of Jets in regular season finale (1/2/94)...started at RCB in playoff loss to Kansas City (1/16/94) and chipped in with three tackles, a game-high seven passes defensed and interception that led to an Oiler FG. 1992: Tied for second on team with three interceptions and also had sack and seven passes defensed...at San Diego (9/27), replaced Cris Dishman (neck) in third quarter and got first career interception off Stan Humphries pass at Oilers' 2-yard line to preserve shutout...recovered blocked punt (by Bubba McDowell) and returned it 8 yards to Denver 14 to set up TD in 27-21 loss (10/18)...in 24-21 Thanksgiving Day win at Detroit (11/26), tied for team tackle lead with seven while also getting interception. final pickoff of season came in clutch 17-14 road victory versus Browns (12/20)...racked up career-best nine tackles (since tied), lone sack of season, two pass break-ups and made only start of regular season when Oilers opened game in nickel formation in 27-3 besting of Bills (12/27)...again started at nickel back and had four solos and pair of passes defensed in playoff loss at Buffalo (1/3/93), 1991: Key contributor as rookie...finished tied for second on team in special teams tackles ... also had sack, two fumble recoveries and two passes defensed...had season-best six tackles against Denver (10/6)., first NFL start came at RCB in place of Richard Johnson (knee) in 17-13 edging of Dolphins (10/20) ... replaced injured Cris Dishman (ankle) at LCB in second half of 28-24 besting of Browns (11/17)...started in place of Dishman following week and contributed five solos and first career sack in 26-14 loss at Pittsburgh (11/24)...suffered ankle sprain in Monday night loss to Eagles (12/2) and was sidelined for team's next game versus Steelers (12/8)...drafted by Oilers with first of two third-round picks (71st overall) in 1991.

COLLEGE: Four-year starter for Purdue at cornerback (4.38 in 40yard dash), career statistics included 171 total tackles (154 solo), three interceptions, school-record 35 passes defensed, three forced fumbles and three blocked kicks... in senior season, was named AP Honorable Mention All-America and Gannett First-Team All-America plus All-Big Ten ... was semi-finalist for Jim Thorpe Award (won by Oiler teammate Darryll Lewis), team MVP and co-captain...had career-best 83 tackles (65 solo), two forced fumbles and two INTS despite playing the last eight games with broken hand ... AP Honorable Mention All-Big Ten as junior with 65 tackles (61 solo) plus personal high 15 pass breakups (led Big-Ten) and three kick blocks...notched season-high 11 hits and interception versus Michigan State...punt blocks came in games with Illinois, Michigan and Iowa...sophomore honors included UPI Honorable Mention All-Big Ten after starting ten games at LCB and finishing with 45 tackles (40 solo) and two interceptions ... had five tackles, fumble recovery and first career INT against Ohio State...had season-best eight tackles against Minnesota with other pass theft coming versus Michigan State ... as true freshman, started seven games at RCB

96 Houston Oilers


and notched 61 tackles (53 solo) and ten passes defensed...majored in advertising.

**PERSONAL:** Single, lives in Houston year round...has donated considerable time to Houston chapter of "Just Say No to Drugs"...hobbies include playing chess and reading...brother, John, was DB/RB at Purdue...attended Klein Forest High in Houston, lettering in football and track...in H.S. played wide receiver and cornerback...born Steven Wayne Jackson, April 8, 1969, in Houston.

Vear	Team	G/S	80	olo	As	nt.	То	tal	Sacks	FR	FF	INT	Yds.	PD
1991	Hou.	15/2	19	171	5	(3)	24	(10)	1.0	2	10	0.	11	12
1992	Hou.	16-1	22	(51	11	(3)	35	(8)	1.0.	0.	11	. 4	18	÷
1993	Hou.	10/12	15	(2)	10	(0)	55	(2)	0.0	- 11	1	5	54	18
1994	Hou.	11/0.	10	(7)	2	(1)	12	(8)	1.0	.0	0.	1.1	11	1.7
1995	Hou.	10/1	17	(8)	-4	(1)	21	(9)	1.0	.0	1	2	- 0	6
Total	5	68/16	113	29)	32	(8)	145	37)	4.0	2	2	11	72	39
Playe	offs	4/2	8	(1)	0	(0)	8	(1)	0.0	0	0	1	14	10

ADDITIONAL STATISTICS

Kickoff Returns: 14 for 285 yds., 20.4 avg., long of 40 in 1994



**PRO:** Possesses tremendous talent with combination of size, speed and ability to run away from defenders after catch...three-time Pro

Bowler who led AFC in receptions in '90, '91 and '92, and paced conference in receiving yards in '90 and '91...owns two of three most prolific receiving seasons in Oiler history...in '95, became 47th player in NFL annals to reach 500 career receptions...second on Oilers' all-time list for receptions (515), fifth in receiving yards (6,119) and tied for second in receiving TDs (47)...needs 28 catches to surpass WR Ernest Givins as club's alltime receptions leader...on Oilers' alltime playoff charts, ranked second in catches (41) and tied with Drew Hill for second in receiving yards (513)...ranked



second among active NFL receivers with 96 consecutive regular season starts (#1 49ers' Jerry Rice, 152)...has active streak of at least one reception in 42 consecutive regular season games (began streak vs. Bengals, 10/24/93)...switched back to jersey #84 in '95 after one season in #80.

**1995:** Led team in receptions for fifth time in career with Oilers...eight touchdown receptions tied for second most in career (9 in 1992, 8 in 1990)...has now had at least six TD receptions in each of last six seasons...pulled in 23-yard TD reception at Bengals

96 Houston Oilers

(9/24) for tenth score at Riverfront since 1990...now has at least one TD catch in every game at Cincinnati since '90 (6 games) ... with 6-yard TD reception from QB Chris Chandler in fourth quarter at Bears (10/22), moved ahead of Drew Hill (480) into second on Oilers' all-time reception list...versus Broncos (11/26), had 12-yard TD reception for 500th catch of career...led team with season-high eight catches for 72 yards and one score versus Lions (12/10)...crossed 6,000-mark in career receiving yardage on third catch of game...made 100th NFL start versus Jets (12/17) and caught 35-yard scoring pass from QB Steve McNair for Oilers' first TD...moved into tie for second on Oilers' all-time TD catch list with Ken Burrough & Drew Hill (47). 1994: Tied (Webster Slaughter) for team lead in receptions, second in receiving yards and first in receiving touchdowns...tied for first in NFL in two-point conversions (3)...at Colts (9/4), caught season-high eight passes for 99 vards and two TDs...marked third career multi-TD game ... at Dallas (9/11), had six catches for season-high 103 yards and season-long 50-yarder...game marked sixth career 100-yard receiving performance...at Raiders (10/30), tied season-high with eight receptions for 69 yards and TD ... after being courted by several other teams, rc-signed with Oilers May 13. 1993: Earned third consecutive Pro Bowl appearance...had streak of three consecutive years as AFC pass-catching champ snapped...finished third on club in both receptions and yards, but led all receivers in TDs...streak of 53 straight games with catch broken in 28-14 win at New England (10/17)...in 38-3 romp over Cincinnati (11/4), caught seven passes (81 vds.) including carcer-best three touchdowns tying team record (done 13 times, last by Jeffires vs. Bengals, 10/11/92) ... produced top yardage game of season with 139 (3rd highest of career) on seven receptions including 66-yard TD (2nd longest of career) in 23-3 besting of Pittsburgh (11/28)...started post-season loss versus Chiefs (1/16/94) and led team with personal playoff-best nine receptions for 88 yards. 1992: Earned second straight Pro Bowl berth as starter plus First-Team All-AFC recognition from UPI and Pro Football Weekly...signaled first time in Pro Bowl history that one team provided three receivers (also Curtis Duncan, Ernest Givins)...led AFC in receptions (3rd NFL) and finished fourth in receiving yards (10th NFL)...set personal-best in touchdowns (T-4th AFC)...marked third straight season leading AFC in receptions (74 in '90, 100 in '91), thus becoming only second player since 1970 merger to achieve that feat (in either AFC or NFC)...other was San Diego's Kellen Winslow from 1980-82 with totals of 89, 88 and 54 (in '82 strike season).. prior to merger, three players from NFI and one from AFL led their respective leagues in catches for three or more seasons in row including Packers' Don Hutson from 1941-45 (58, 74, 47, 58, 47), Rams' Tom Fears from 1948-50 (51, 77, 84), Eagles' Pete Pihos from 1953-55 (63, 60, 62), and Broncos' Lionel Taylor from 1960-63 (92, 100, 77, 78)...had only 100-yard game of season with seven snags for 117 yards in 29-24 loss to Steelers (9/6)...in 27-0 whitewash of Chargers (9/27), collected ten catches (2nd most of career) for 77 yards and score...tied Oilers' singlegame record and notched first career multi-TD game with three touchdown catches (9/82 yds.) in 38-24 road win over Cincinnati (10/11)...in 41-38 OT playoff loss at Buffalo (1/3/93), caught eight balls for 98 yards and two touchdowns (3, 27 yds.), thus becoming only third Oiler ever to have pair of TD catches in post-season game (also Givins, Mike Barber). 1991: Had best season of career and one of hest statistical seasons of any receiver in league history...earned first Pro Bowl berth (was starter)...other honors included First-Team All-Pro selection from AP, PFWA, NEA, Football Digest, and College and Pro Football Newsweekly, and First-Team All-AFC accolades from UPI, Pro Football Weekly, and Football News...led NFL in catches and AFC in receiving yards (3rd NFL).. rated fourth in AFC in total yards from scrimmage...became just fifth player (now eight) in league history to amass 100 receptions in single season, along with Drew Hill, was fourth time in

96 Houston Oilers

Oiler history that team had pair of 1,000-yard receivers in same season (Charlie Hennigan and Bill Groman in 1961, Hill and Ernest Givins in 1986, Hill and Jeffires in 1990)...became first player since Baltimore's Raymond Berry (1959-60) to lead conference (or league before AFL-NFL merger) in receptions and receiving yards in consecutive seasons. first player since San Diego's Lance Alworth (1965-66) to lead AFC (or AFL before merger) in reception vards in back-to-back seasons...combined with Hill for 190 catches which was more than any other duo in NFL annals (surpassed 171 by San Diego's Kellen Winslow and John Jefferson in 1980) until '95 when Minnesota's Cris Carter and Jake Reed combined for 207...member of first same-team twosome to rank 1-2 in AFC receptions since aforementioned Chargers...in 23-20 edging of Jets (10/13), was named AFC Offensive Player of Week after tying 30-year-old club record with 13 catches (Hennigan vs. Patriots, 10/13/61) for 186 yards (2nd best of career, 9th best in team history)...led team with eight receptions for 122 yards and score at Pittsburgh (11/24)...100th catch of season came on fourth quarter 6-varder in regular season-ending loss to Giants (12/21)...started both playoff games and contributed 11 catches for 148 yards and TD...at Denver (1/4/92), led team with seven receptions for 99 yards and first playoff TD. 1990: Tied for first in AFC (T-5th NFL) in catches and was first in AFC (6th NFL) in receiving yards...recorded first 1,000-yard season and earned Second-Team All-NFL honors from College and Pro Football Newsweekly and The National...led team in receptions club-best seven times and in receiving yards three times... in 27-10 win at K.C. (12/16), had sensational game with nine catches for career-high 245 yards (NFL's best in 1990) including 87-yard TD (longest by Oiler since 12/13/70)...marked second best receiving performance in team history behind Charlie Hennigan's 272 yards versus Boston (10/13/61). 1989: Finished third on club with 47 catches for 619 yards and pair of scores...started regular season opener at Minnesota (9/10) in place of Drew Hill...played defensive back at end of first half in 39-7 win over Miami (10/1). 1988: Spent most of season on injured reserve (on 8/29) due to ankle injury...activated prior to 14th game (12/2), had acrobatic 42-yard snag in 41-6 win over Bengals (12/11)...caught first NFL touchdown pass (7 yds. from Warren Moon) in loss to Browns (12/18)...began to emerge in playoffs, finishing second on team in both receptions (8) and yards (130) five catches for 78 yards in divisional playoff at Buffalo (1/1/89). 1987: As rookie, appeared in nine games with one start, catching seven balls for 89 yards...recorded first NFL reception on 22-yard pass from Warren Moon in 20-16 win over Rams (9/13), first NFL start in 21-7 replacement team loss to New England (10/18) and longest reception of season on 23-yarder versus Colts (11/29)...drafted by Oilers with their second of two firstround picks (20th overall) in 1987...pick acquired from Rams in Jim Everett trade.

**COLLEGE:** Finished four-year career for Wolfpack with 111 receptions (second in school history) for 1,733 yards (third) and 14 touchdowns (first)...as **senior**, racked up 40 catches for 591 yards (14.8 avg.) and four TDs to earn Second-Team All-Atlantic Coast Conference honors...led Wolfpack as **junior** with 36 catches for 542 yards (15.1 avg.) and school-best six touchdowns...earned ACC Player of Week honors against South Carolina with five receptions for 114 yards and two scores...caught 22 balls for 405 yards (18.4 avg.) and four touchdowns as **sophomore**...played in seven games with two starts as **freshman**, contributing 13 receptions for 195 yards (15.0 avg.)...timed at 4.47 in 40-yard dash, was fastest member of North Carolina State team...holds B.A. in recreation administration.

**PERSONAL:** Married to Robin (6/13/92), couple splits off-season between Houston and Greensboro, North Carolina with daughter, Andrea (8/27/85) and son. Haywood, III (5/29/94)...attended Page

'96 Houston Oilors 84

High in Greensboro, lettering in football, basketball and track...as senior, had 27 receptions for 500 yards and five TDs to help lead team to Class 4-A state championship...averaged 14 points and seven rebounds for 4-A state basketball champs...had several basketball scholarship offers...nominated Page's Stephanie Henderson for NFL Teacher of Month which won in Nov. 1992...born Haywood Franklin Jeffires, Dec. 12, 1964, in Greensboro, North Carolina.


	JER	rinc	S' NFL S	I ALANGE	100	
			Receiving	2		
Year Team	1 G/S	Rec.	Yds.	Avg.	LG	TD
1987 Hou.	9/1	7	89	12/7	23	0
1988 Hou.	2/0	2	49	24.5	42	1
1989 Hou.	16/4	47	619	13.2	45	2
1990 Hou.	16/16	74	10.18	14.2	87t	8
1991 Hou.	16/16	100	1181	11.8	44	7
1992 Hou.	16/16	90	913	10.1	47	9
1993 Hou.	16/16	66	753	11.4	66t	6
1994 Hou.	16/16	68	783	11.5	50	6
1995 Hou.	16/16	61	684	11.2	351	8
Totals	123/101	515	6119	11.9	87t	47
Playoffs	9/5	41	513	12.5	49	3

	10	00-YAR	D GAM	<b>IES</b>		
	(6 1	Regular Se	ason, 0 Play	yoffs)		
Date	Opponent	Rec.	Yds.	Avg.	LG	TD
12/16/90	at Kansas City	9	245	.27.2	871	1
10/13/91	at N.Y. Jets	13	186	14.5	35	0
11/21/91	at Pittsburgh	8	122	15.3	26	1
9/6/92	PITTSBURGH	7	117	16.7	.47	.0
11/28/93	PITTSBURGH	-	139	19.9	66t	1
9/11/94	at Dallas	6	103	17.2	50	0



Oiler Pro Bowl Players — (left to right) CB Darryll Lewis, S Blaine Bishop and C Mark Stepnoski. (missing from photo: G Bruce Matthews)

96 Houston Oilers



PRO: Emerged as one of AFC's top cornerbacks...became first Oiler since Willie Tullis (1983-84) to lead team in INTs for two consec-

utive seasons...also finished among NFL leaders in interceptions for past two years...carned first Pro Bowl appearance in '95.

**1995:** Finish season as team leader in INTs and passes defensed...overall, tied for second in AFC (T-5th NFL) in INTs...also tied for fifth on club in tackles...tackle, interception and passes defensed totals marked single-season career bests...selected to first Pro Bowl...intercepted QB Mark Brunell's pass intended for WR Ernest Givins with 0.55 left in game to secure 10-3 victory (credited with 10-yard INT return)...also credited with team-leading five passes defensed...versus Jaguars (10/1), had sec-



ond INT of season with 12-yard return...also recovered onside kick by K Al Del Greco as time expired in first half ... credited with one interception for 2-yard return at Vikings (10/8) and had second quarter, 78-yard INT return for TD called back on penalty...at Bears (10/22), posted career-best seven solo tackles, two interceptions and three passes defensed ... picked off QB Erik Kramer on first pass of game (-2 yards on return)...stepped in front of Kramer pass intended for WR Jeff Graham, making one-handed interception and racing 98 yards for TD with just eight seconds left in first half...tied CB Pete Jaquess (9/19/64 vs. Raiders) for longest INT return in Oiler history...marked second multi-INT game of career (2 vs. Browns, 10/13/94)...return was third career for TD (33-yarder at Dolphins, 10/20/91; 47-yarder at Chargers, 9/19/93) ... recorded one INT with 25-yard return at Browns (11/5)...versus Lions (12/10), registered sack for 9-yard loss on CB blitz...limited to special teams action versus Jets (12/17) because of knee injury...re-signed with Oilers on March 9. 1994: Returned from knee injury to lead Oilers in interceptions... second on team with 19 passes defensed and tenth in total tackles...recorded two interceptions against Browns (10/13) marking first career multi-interception game ... at Philadelphia (10/24), intercepted Randall Cunningham pass in end zone...at Raiders (10/30), recorded interception in third consecutive game...did not start versus Pittsburgh (11/6) due to four LB defensive set. 1993: Had season come to early end due to injury ... won RCB job in training camp and started first four games before suffering knee injury in loss to Rams (9/26)...underwent reconstructive surgery (10/22) and was placed on injured reserve (10/25) for remainder of season...replaced in starting lineup by Steve Jackson...scored second career touchdown on 47-yard interception return and had career-best six solo tackles at San Diego (9/19). 1992: Ranked fourth on club in special teams stops with 11 (9 solo)...returned eight KOs for 171 yards (team-best 21.4 avg.)...had three tackles and sack in 20-10 road win at Indianapolis

'96 Houston Oilers

88

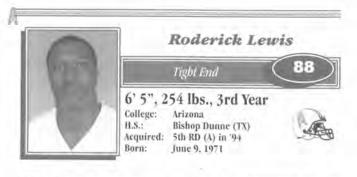
(9/13)...top tackle effort of season with six plus two hits on special teams in 23-20 OT clipping of Chiefs (9/20)...had season-best 26-yard kickoff return in 27-21 loss at Denver (10/18). **1991:** As rookie, got first start of career (at RCB) in place of Richard Johnson (knee) and notched three tackles and pass breakup at Cincinnati (10/27)...scored touchdown on first interception of pro career (33-yard return of Dan Marino pass) in 17-13 triumph at Miami (10/20)...had top tackle effort of season with seven (5 solo) plus pass defensed in 17-14 victory over Browns (12/15), then got first NFL sack (Phil Simms) in following week's 24-20 loss to Giants (12/21)...drafted by Oilers with second of three second-round picks (38th overall) in 1991.

**COLLEGE:** Played running back for redshirt and freshman seasons at Arizona before conversion to cornerback...three-year Wildcat CB totals included 146 total tackles (105 solo), 14 interceptions, 18 passes defensed, five fumble recoveries and five forced fumbles...had 53 punt returns for 463 yards (8.7 avg.)...as senior, was consensus First-Team All-PAC 10 choice and was also All-America at LCB...named by Sporting News as hardest hitting DB in PAC-10 (5th in nation) ... won Jim Thorpe Trophy (nation's outstanding DB) and was also conference's Co-Defensive Player of Year...racked up 48 tackles (32 solo) to go with seven pickoffs (192 return yds. was school record). 11 pass breakups and pair of TDs...PAC-10 Defensive Player of Week against Oregon, USC and UCLA...earned Second-Team All-PAC 10 accolades as junior ... started every game and notched 54 tackles (39 solo), five interceptions, three fumble recoveries and three forced fumbles...returned 22 punts for 152 yards (6.9 avg.)...during spring practice prior to sophomore scason, shifted from RB to CB...started every game of season, finishing with 44 stops (34 solo), to go with pair of pickoffs and nine PRs for 91 yards, had blocked punt and interception of Troy Aikman pass versus UCLA., ten starts at running back as freshman, gaining 197 yards on 46 carries (4.3 avg.) for three TDs while also catching 16 passes (2nd on team) for 272 yards (17.0 avg.) and one score ... redshirted as incoming freshman in 1986. holds B.A. in sociology.

**PERSONAL:** Married to Stacey (6/13/92), couple now lives year round in Missouri City with daughter, Ari Elan (4/12/96)...has donated considerable time to Big Brothers/Big Sisters of America...twin brother played college baseball...very quiet, did not tell Arizona sports information department that they were misspelling first name until senior season...hobbies include going to movies and basketball...attended Nogales High in West Covina, California, lettering in football and baseball...CB and RB (1,423 yds., 9.1 avg. as senior) in 11.S. and was conference Co-MVP in final scason...team captain in both football and baseball...born Darryll Lamont Lewis, Dec. 16, 1968, in West Covina, California.

Year Tear	n G/S	So	lo	As	st.	Tot	al	Sacks	FR	FF	INT	Yds.	PD
1991 Hou	16/1	17	(5)	9	(1)	26	(0)	1.0	I	0	1	33	17
1992 Hou.	150	21	(9)	6	(2)	271	(11)	1.0	0	0	0	0	3
1993 Hou.		1.5	103	1	101	14	(0)	0.0	- 0	0	1	17	13
1994 Hou		15	(0)	12	10)	55	10)	0.0	0	- 63	5	57	15
1995 Hou		50	(3)					1,0	-0	0	6	145	.21
Totals	65/35	1440	17)	36	(4)	180(	21)	3.0	1	0	13	282	53
Playoffs ( ) special re			(0)	0	(0)	7	(0)	0.0	0	0	0	0	0
	A	DDI	TI	ON	AI	ST	A	risi	ric	s			
Touchdos ar San Di Kickoff R yds.)	cgo 9.19.	93.98	Ad i	nterc	optic	n ret.	at C	hicago	10/2	2/95	÷		

96 Houston Oilers



**PRO:** Possesses outstanding speed for size ...devastating blocker who has athletic ability to be top-notch receiver...switched to jersey #88 in '95 after rookie season in #49.

**1995:** Started nine games in second season with Oilers...caught two passes for season-high 18 yards at Jaguars (9/3)...equalled 18 yards on two receptions versus Jets (12/17), including season long of 16. **1994:** Saw action in first NFL game on kickoff coverage team versus Bengals (9/25)...made first career start versus Jets, catching season-best three passes for 42 yards...drafted by Oilers with Bert of the Set o



ers with first of two fifth-round picks (157th overall) in 1994.


**COLLEGE:** Began career at Arizona as outside linebacker and thus totaled only eight catches for 94 yards and one TD...had 12 tackles (9 solo) as LB...as **senior**, played in every game and finished with six receptions for 74 yards (12.3 avg.)...credited with 36 knockdown blocks...caught two balls for 41 yards in win over Arizona State...had outstanding day blocking against UCLA's Jamir Miller in game with Bruins...played in all **junior** contests and had pair of catches for 20 yards with one touchdown...got score on 2-yard snag in victory over UCLA...began **sophomore** season as outside LB before injuries forced shift to tight end for final two games...finished with ten tackles (7 solo), including three against Cal-Long Beach...backup LB as **freshman** and had one solo (vs. Stanford)...redshirted as '89 incoming freshman...majored in mathematics.

**PERSONAL:** Married to Becky, couple splits off-season between Houston and Dallas, Texas...has done work for United Way...attended Bishop Dunne High in Dallas, lettering in football, basketball and track...played tight end, defensive back and punter while leading team to Texas state private school championship...plays alto sax and violin...born Roderick Albert Lewis, June 9, 1971, in Washington, D.C.

Vear	Team	G/S	Rec.	Receiving Yds.	Avg.	LG	TD
	flow	3/1	1.	-974	12.0	19	0
1995	Hou	16.9	16	116	7.3	16	0
Tota		19/10	20	164	8.2	19	0
Playe	offs	0/0	0	0	0.0	0	0


96 Houston Oilers

88



G Bruce Matthews — Stands just 11 games played away from breaking Elvin Bethca's team mark of 210.

96 Houston Oilers



**PRO:** Superb and unselfish performer who has started games at all five offensive line positions over career, ranked second on club's

all-time list for games played (just 10 behind Elvin Bethea's 210) ... also second on Oilers' all-time list for seasons played (behind Elvin Bethea's 16) ... owns longest active consecutive games played and started streaks on club with 136 contests played (started streak at 49ers, 11/8/87) and 133 starts (began at Colts, 11/29/87)...games played streak stands second all-time to Robert Brazile (147), while consecutive starts ranks fourth to Brazile (147), Elvin Bethea (135) and Gregg Bingham (134)...breakdown of career starts: center 74, right guard 67 right tackle 22, left tackle 17, left guard 16...eight-time Pro Bowler, tied for second most selections by Oiler (Mike Munchak 9, Elvin Bethea 8) and set record for most consecutive selections, topping

Sta	rts Bre	akdown
Year	<u>G/S</u>	BD
1983	16/15	RG 15
1984	16/16	C 9, RG 1,
		RT 6
1985	16/16	RT 16
1986	16/16	LT 16
1987	8/5	RG 5
1988	16/16	RG 16
1989	16/16	RG 15, C 1
1990	16/16	RG 15. C 1
1991	16/16	C16
1992	16/16	C 16
1993	16/16	C 16
1994	16/16	C 15, LT 1
1995	16/16	LG 16

Munchak (7) and Brazile (7)...selected to Pro Bowl at both guard (1989-91, 1996) and center (1992-95).

1995: With addition of C Mark Stepnoski, shifted to starting LG spot...for eighth straight season, started all 16 games while also serving as club's deep snapper ... voted as starter to eighth consecutive Pro Bowl (at guard), but did not play due to ankle injury and arthroscope on left elbow...other honors included First-Team All-AFC recognition by UPI and Football News., took snap at LT versus Jets (12/17) after Brad Hopkins left game for one play in third quarter, saw action in 200th NFL game at Buffalo (12/24), but suffered right ankle injury in second quarter and was replaced by Erik Norgard...returned to game only for long snapping on special teams...signed new contract with team on Aug. 8. 1994: Started all 16 games (15 at C, 1 at LT) while also serving as club's deep snapper...voted to seventh consecutive Pro Bowl (at center)...made lone start at LT versus Buffalo (9/18) for first start at that position since '86...saw action in 174th game versus Cleveland (10/13) and moved past Gregg Bingham (173) into sole possession of second on Oilers' all-time games played list. 1993: Started all 16 games in third year at center while also serving as club's deep snapper...voted as starter in sixth consecutive Pro Bowl while also being named NFL's best offensive lineman by Pro Football Weekly...other honors included First-Team All-Pro recognition from Pro Football Weekly/PFWA, Sporting News and College and Pro Football Newsweekly...Second-Team All-Pro by AP and First-Team All-AFC by UPI and Football News...in 38-3 win at Cincinnati (11/4), part of offense that registered team's highest rushing total in 13 years with 240 yards (257 vs. Packers, 12/14/80)...starter at C in playoff game versus K.C. (1/16/94) as O-Line helped QB Warren Moon pass for 306 yards. 1992: Started all 16 games and also served as team's deep snapper... voted as starter in earning fifth straight Pro Bowl selection...named NFL Offensive Lineman of Year by NFLPA...other

96 Houston Oilers 90

honors included First-Team All-Pro recognition from AP, PFWA, Pro Football Weekly, NEA and Sporting News..., UPI and Pro Football Weekly First-Team All-AFC as well as College and Pro Football Newsweekly Second-Team All-Pro...helped offense tie for seventh in NFL in fewest sacks allowed per game (2.0) while ranking second in league in average gain per rush (4.6)...line did not permit sack in four of first nine contests... in 24-21 win at Detroit (11/26), moved past Robert Brazile (147) into third place on Oilers' all-time games played list...key block sprung RB Lorenzo White on 65-yard screen pass that set up last-minute game-winning TD in 17-14 win at Cleveland (12/20)...started at C in post-season game at Buffalo (1/3/93). 1991: Began training camp expecting to shift to center. but moved back to guard during camp before eventual return to center...started all 16 games at center (also served as deep snapper) and earned multitude of honors in first season following positional shift...selected as Pro Bowl starter for fourth consecutive year...additional accolades included First-Team All-Pro honors from AP, NEA, Pro Football Weekly and Football Digest; Second-Team All-Pro from College and Pro Football Newsweekly; and First-Team All-AFC by Pro Football Weekly. .. NFLPA runner-up to Raiders' Steve Wisniewski as league's Offensive Lineman of Year...member of offensive line that ranked second in NFL in percentage of QB sacks allowed (3.6%) and second in AFC (T-4th NFL) in total sacks allowed (24)...helped Oilers surpass 30-year-old club record with 583 yards of total offense in 26-23 OT win versus Dallas (11/10)...started both playoff games versus Jets (12/29) and Broncos (1/4/92). 1990: Started all 16 games (15 at right guard, 1 at center) while also handling long snapping duties...many honors included third straight Pro Bowl as starter plus First-Team All-Pro recognition from AP. PFWA, Sports Illustrated, Pro Football Weekly, Sporting News, NEA and College and Pro Football Newsweekly...additional honors included First-Team All-AFC from UPI and Pro Football Weekly plus being named to CBS' All-Madden team... in season-opening loss at Atlanta (9/9), started at RG but moved to C after Jay Pennison left game with cramps. agreed to multi-year contract extension Oct. 20...with playoff berth on line against Pittsburgh in final game (12/30), replaced Pennison as starting center with Doug Dawson moving to RG (Oilers won 34-14),...also started at center in playoff loss at Cincinnati (1/6/91). 1989: Started all 16 games (15 at RG, 1 at C) and was long snapper. accolades included second straight Pro Bowl spot (starter); First-Team All-Pro honors from AP, Sports Illustrated, Sporting News and Pro Football Weekly; First-Team All-AFC honors from UPI and Pro Football Weekly; and Second-Team All-Pro mention from PFWA, NEA and College and Pro Football Newsweekly...for second consecutive year, selected along with brother Clay for Pro Bowl ... became only set of brothers to be chosen in same season and only second pair of brothers to be Pro Bowlers in any season (Patriots' Sam Cunningham in '79 and Eagles' Randall Cunningham in '88)...one of prime reason why line did not permit QB sack in six games (most sackless contests by Oilers since 6 in 1978)...in 23-7 win over Raiders (11/19), moved from guard to center in place of injured George Yarno (knee) who was playing C in place of injured starter Jay Pennison (knee)...in following week game at K.C. (11/26), got first start at center since 1984. 1988: Started all 16 games at right guard while also handling long snapping duties...many honors included first Pro Bowl selection (starter), plus First-Team All-Pro honors from AP, PFWA, Sports fllustrated, Sporting News and Pro Football Weekly as well as UPI First-Team All-AFC and Second-Team All-Pro accolades from World Almanac and College and Pro Football Newsweekly...prominent member of offensive line that permitted just 24 QB sacks, which tied for fourth fewest in NFL and fewest allowed by Oilers since giving up 17 in 1978...prior to playoff game at Buffalo (1/1/89), Oilers had only allowed seven sacks in nine games. started both playoff games. 1987: Missed portion of season due to contractual holdout. saw first action at San Francisco (11/8) after signing multi-year

96 Houston Oilers

91

pact (11/4) ... did not start versus 49ers, thus ending streak of 65 consecutive starts that dated back to second game of rookie season, regained starting job in game with Colts (11/29), but at right guard, marking first time to play that spot since 1984, also served as Oilers' long snapper...overall, played eight regular season games with five starts, then started both playoff games. 1986: Started all 16 contests at left tackle, despite severe back pain all season...underwent microscopic disectomy (2/25/87) to alleviate problem...helped offensive line decrease QB sacks allowed 17.2% over 1985, long snapper plus back-up center following early-season injury to Jim Romano... selected as alternate for Pro Bowl and was one of five finalists for NFL Miller Lite Offensive Lineman of Year. 1985: Started all 16 contests at right tackle while also serving as long snapper...durable performer, played every down and honored by peers by being chosen as alternate for Pro Bowl. 1984: Started all 16 games including three-week stretch with starts at center, right guard and right tackle...started first nine games at center until Houston acquired Jim Romano, then returned to previous right guard position for one game ... injury in that game to Dean Steinkuhler forced shift to right tackle for season's final six games. 1983: Did not start season opener versus Green Bay (9/4), but then started all remaining 15 games at right guard...named to allrookie teams by Pro Football Weekly, Pro Football Writers of America and Football Digest...second of three consecutive number one draft choices invested by Otlers in offensive linemen (Mike Munchak in '82. Dean Steinkuhler in '84)...drafted in first round (ninth overall) in 1983.

**COLLEGE:** Had outstanding career at USC, ...selected to virtually every All-America team as **senior**, including AP, UPI, NEA, Walter Camp, Football News, College and Pro Football Newsweekly and Football Coaches of America...also All-PAC 10 choice in both **junior** and senior seasons...at various times during Trojan career, played all five offensive line positions as well as serving as deep snapper...holds B.S. in industrial engineering.

**PERSONAL:** Married to Carrie (5/28/83), couple lives in Missouri City, Texas, year round with sons, Steven (3/16/85), Kevin (2/4/87), Jacob (2/11/92) and Michael (1/27/94), and daughter, Marilyn (4/14/88)...hobbies include golf, hockey and singing...lists favorite movie as "The Natural," favorite TV show as "Rush Limbaugh Show," and favorite book as The Bible...enjoys listening to Elvis Presley and The Beatles...brother Clay plays linebacker for Atlanta Falcons while father Clay, Sr. played LB for San Francisco 49ers (1950, 1953-55)...attended Arcadia (CA) High, lettering in football... wrestling and baseball...two-time, All-League wrestler and prep All-America as both offensive and defensive lineman in final two seasons...born Bruce Rankin Matthews, Aug. 8, 1961, in Raleigh, North Carolina.


### MATTHEWS' NFL STATISTICS

Games/Starts (Playoffs): 1983: 16/15, 1984: 16/16, 1985: 16/16, 1986: 16/16, 1987: 8/5 (2/2), 1988: 16/16 (2/2), 1989: 16/16 (1/1), 1990: 16/16 (1/1), 1991: 16/16 (2/2), 1992: 16/16 (1/1), 1995: 16/16 (1/1), 1985: 1000; 1000

### ADDITIONAL STATISTICS

Special Teams/Return Tackles: N:A 1985-85, 6-2-8 in 1986 1-0-1 in 1987, 5-0, 3 in 1988, 1-1-2 in 1990, -1-1-5 in 1991, 4-0-1 in 1992, 3-1-4 in 1993, 0-1-1 in 1994, 2-0-2 in 1995 for total of 24-6-30 Fumbles Recovered: 1 in 1989, 1 in 1990, 1 in 1991 for iotal of A Fumbles Forced: 1 in 1995

96 Houston Oilers



**PRO**: Began career at linebacker before moving to defensive end to take advantage of size, speed and pass rushing ability ...played

first three NFL seasons with New York Giants (1991-93), seeing action at linebacker and defensive end., also saw action with Cincinnati Bengals (1994).

**1995:** Played in nine games before staph infection cut season short...took snaps at both RDE and LDE,...had pair of tackles (1 solo) and shared 8-yard sack of QB Mark Brunell with LB Micheal Barrow at Jaguars (9/3)...posted full sack (3-yard loss) in second meeting versus Jaguars (10/1)...placed on inactive list for final



seven games...originally signed by Oilers on July 19, 1994: Granted conditional free agency on Feb. 17...made unconditional free agent May 10...signed with Bengals in July...did not play in first game and was inactive following week...played versus Patriots (9/18), but was not credited with any stats...released by Bengals. prior to Oiler game (9/25). 1993: Saw action in 10 games with one start for Giants, registering 11 tackles (10 solo), 1.5 sacks and one pass defensed...played at DE in first regular season game at Bears (9/5)...made second start of career at Cowboys (11/7) in place of injured LB Lawrence Taylor (hamstring) and posted five solo tackles...saw increased time at I.B at Saints (12/20) and combined with NT Erik Howard for first NFL sack...recorded first solo sack of career by dropping QB Troy Aikman in Cowboys' game (1/2)...also picked up two solo stops and 0.5 sack in two playoff appearances. 1992: Finished with ten stops (8 solo) and two special teams tackles in second season with Giants...overall, played in 14 games with first career start coming at Eagles (12/27) in place of injured Carl Banks at left outside linebacker, 1991: Played in all 16 games on special teams and as reserve LB...registered pair of tackles on defense and one on special teams...drafted by Giants in second round (55th overall) in 1991.

**COLLEGE:** Four-year letterman at Colorado. ...All-Big Eight selection in each of final three seasons... college career totals included 295 tackles, 14 sacks and 33 QB pressures...carned All-America honors as **senior**...finalist for Dick Butkus Award as nation's top linebacker...credited with 23 tackles versus Oklahoma...also received All-America accolades in **junior** season.

**PERSONAL:** Single, resides in Houston, Texas...played for former All-Pro Oiler safety Kenny Houston at Wheatley (Houston, TX) High...All-District in football as junior and senior, ...recorded 28 sacks on defense and scored eight TDs from TE position as senior...also averaged 20.7 points per game in basketball and was member of track team...born Kanavis McGhee, Oct. 4, 1968, in Houston, Texas.

96 Houston Oilers 93

		Mc	GH	HEE'S NFL STATISTICS										
Year	Team	G/S	Se	olo	As	st.	То	tal	Sacks	FR	FF	INT	Yds.	PD
1991	N.Y.G.	16.0	1.1	1115	1	(1)	2	(1)	0.0	U	0	0	0	0
1992	N.Y.G.	14/1	8	(2)	2	(0)	10	(2)	0.0	0	-O	0	0	0
1993	N.Y.G.	10.1	10	(0)		(0)	11	(0)	1.5	0	0	0	0	1
1994	Cin.	1.0	0	(0)	- 0	(0)	0	(0)	0.0	0.	0	0	0	0
1995	Hou	0.0	- 4	(0)	3	(0)	. 7	(0)	1.5	0	0	0	.0	1
Total	ls	50/2	23	(2)	7	(1)	30	(3)	3.0	0	0	0	0	2
Playe	offs	2/0	2	(0)	0	(0)	2	(0)	0.5	0	0	0	0	0



James McKeehan 87 Tight End 6' 3", 251 lbs., 1st Year Texas A&M College: H.S.: Willis (TX) Acquired: FA in '95 Born: Aug. 9, 1973

**PRO:** Possess exceptional blocking skills and good hands...originally signed with Scattle Seahawks as rookie free agent.

**1995:** Signed by Oilers on Nov. 29 from Seattle Seahawks' practice squad...placed on inactive list for final four games of season.

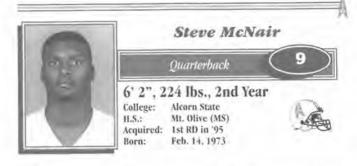
**COLLEGE:** Four-year member of Aggies' squad...played in 41 games with 14 starts at tight end, including one Cotton Bowl appearance...caught 28 passes for 247 yards and seven touchdowns...saw action in nine games with eight starts as **semior**...pulled in eight passes for career-

best 90 yards and one touchdown...seven of eight receptions resulted in first downs...recorded scason-best four catches for 40 yards, including 2-yard score in 36-14 win over Oklahoma...played in every game as *junior*, catching eight aerials for 50 yards and personal-best four TDs...had season-high three receptions for 33 yards and 5-yard touchdown in victory over Missouri...as *sopbomore*, played in all but one game with four starts...suffered ankle sprain in fall drills and missed opener versus Stanford...had pair of catches for 27 yards against TCU...did not have any receptions in Cotton Bowl, but collected solo stop on special teams...played in nine games as *freshman*, posting 27 yards and two touchdowns one five receptions...missed two games with right foot fracture...had 10-yard reception versus LSU in first game as Aggic...caught touchdown passes against Tulsa (1 yard) and Houston (3 yards)...biology major.

**PERSONAL:** All-Greater Houston selection, adding Top 100 honors from Fort Worth Star-Telegram, Dallas Times Herald, Houston Chronicle and Houston Post at Willis (TX) High...rated as one of best tight ends in state...also lettered in basketball and baseball...born James Bell McKeehan, Aug. 9, 1973, in Houston, Texas.

96 Houston Otlers





PRO: Outstanding athlete with strong arm and accuracy...first quarterback drafted and third overall player selected in '95

draft...holds record of 2-0 as starter and has active streak of 65 pass attempts without interception

1995: Placed on mactive list as dressedthird QB for first eight games of season, saw first NFL action on Oilers' last two series of fourth quarter at Browns (11/5)...handed off to RB Gary Brown twice before suffering 12-yard sack by LB attempted Johnson on Pepper pass...credited with rush for 1-yard loss on kneel-down play to end game ... began Browns' contest as dressed-third QB. placed on inactive list next four games (#10-13)...saw first significant action of season versus Lions (12/10), replacing Chris Chandler (mononucleosis) at start of second half...completed 16 of 27 passes (59.3%) for 203 yards, with one TD and one INT...led Oilers to ten second-half points and drove team from own 38 to Lions' 12-yard line for final shot to tie game, but pass to WR Derek Russell was broken up in end zone by CB Corey Raymond as time expired...first



pass attempt was incomplete (intended for WR Chris Sanders)...first completion was 5-yarder to WR Haywood Jeffires...first TD pass was 39-yarder to Sanders...first INT came at Lions' 2-yard line by LB Mike Johnson...made first NFL start versus Jets (12/17), connecting on 13 of 27 for 198 yards and one TD...hit Jeffires on 35-yard TD, and hooked up with Sanders on 53-yard completion...started second consecutive game at Bills (12/24), completing 12 of 26 passes for 168 yards and one TD...score came off 36-yard pass play to TE Frank Wycheck...had five passes of 35 yards or longer in '95.

**COLLEGE:** Regarded as one of top quarterbacks in college football history...only player in NCAA history to gain over 16,000 yards (16,823) in total offense during college career (previous high: 14,706 by Ty Detmer of BYU, 1988-91)...set collegiate record by averaging 400.55 yards in total offense per game (former best: 325.2 by Willie Totten of Miss. Valley St., 1982-85)...became only third player in Div. I-AA to throw for 100 TDs in career (119)...set overall NCAA record with average of 8.18 yards gained per pass play, topping Doug Williams' mark of 7.64 (Grambling St., 1974-77)...owns every Alcorn State game, season and career passing and total offense record...finished 928 of 1,673 (55.5%) for 14,496 yards in passing, with 119 TDs and 58 INTs...added 2,327 yards and 33 TDs on 375 rushing attempts (6.2 avg.)...unanimous All-America choice as *senior*...won Walter Payton Award (top Div. I-AA player), Eddie

96 Houston Oilers

Robinson Trophy (top player in black college ranks) and finished third in Heisman Trophy race...marked first Div. I-AA player to rank in top five in voting for award since Jerry Rice (Mississippi Valley, 1985)...carned fourth First-Team All-Southwestern Athletic Conference selection...shattered NGAA, conference and school marks completing 304 of 530 passes (57.4%) for 4,863 yards and 44 TDs...third in SWAC in rushing with 936 yards and nine TDs on 119 carries (7.9 avg.)...set NCAA record with average of 527.18 yards in total offense per game ... grabbed another Div. I-AA record with 649 yards of offense (491 pass, 156 rush) and added eight passing TDs in 54-28 win over Tenn -Chattanooga...eight scores was one shy of Totten's SWAC game record of nine versus Kentucky in '84...carned SWAC Offensive Player of Week honors in each of last five games...closed out college career by setting Div. I-AA playoff records for pass attempts (82) and completions (52), while racking up 514 yards and three TDs versus Youngstown State...SWAC Offensive Player of Year and Washington D.C. Touchdown Club Player of Year as junior ... second in nation in total offense per game average (348.18)...hit 204 of 386 passes (52.8%) for 3,197 yards and 22 TDs...led team in rushing with 633 yards and eight TDs on 107 totes (5.9 avg.) ...named SWAC Player of Week five times...as sophomore, became first athlete from Div. I-AA ranks to earn Offensive Player of Year honors from Sports Illustrated...as SWAC Offensive Player of Year, led nation in passing by completing 231 of 419 tosses (55.1%) for 3,541 yards and 29 TDs...topped school record by throwing only UI INTs...earned SWAC Offensive Player of Week honors four times...threw for 500 yards and six TDs against Jackson State...passed for pair of scores and rushed for TD versus Northeast Louisiana in Div. I-AA playoffs...picked up Player of Year honors from SWAC and Washington D.C. Touchdown Glub as freshman ranked 12th in nation with 142.8 passer rating...connected on 189 of 338 aerials (55,9%) for 2,895 yards and 24 TDs...added 242 yards and six scores on 57 rushes...earned SWAC Offensive Player of Week honors versus Hampton. Southern University and Jackson State ... majored in physical education.


**PERSONAL:** Single, splits time in off-season between Houston and Mount Olive, Mississippi...given nickname "Monk" by mother, Lucille, for monkey-like ability in climbing tree near Mount Olive home...older brother, Fred, was also quarterback at Alcorn State (1988-89) and ranks eighth on school's all-time passing list (141 of 261 for 2,311 yards)...other brother, Tim, was teammate and wide receiver at Alcorn State...All-America selection by Super Prep magazine and All-State at Mount Olive (MS) High...standout quarterback and defensive back...tied Pascagoula High DB Terrell Buckley's (Miami Dolphins) career state record of 30 INT's...had 15 "picks" in senior season...recruited out of H.S. as defensive back...also excelled in basketball and baseball...born Steve LaTreal McNair, Feb. 14. 1973, in Mount Olive, Mississippi.

				Passi	00					
Year Team	G/S	Att.	Com.		Pct.	TD	INT	LG	Sacks	Rating
1995 Hou.	1/2	80	.41	5(9)	51.3	18	1	53	0.03	81.7
Totals Playoffs	4/2 0/0	80 0	41 0	569 0	51.3 0.0	3 0	1	53 0	6/63 0/0	81.7 0.0
				Rushi	ing					
Year Team		Att.		Vds.		Avg		1.0	LG	TD
1995 Hou.		11		-48		3.5	5		1.3	0
Totals		11		38		3.5			13	0
Playoffs		0		0		0.0	)		0	0

96 Houston Oilers

Fumbles/Own Recovered: 3/2 m 1095

1995	GA	ME-I	SY-G	AM	EP	AS	SI	VG	
	Pas	sing (4	Game	s with	Oile	rs)			
Date Opponent	Att.	Com.	Yds.	Pct.	TD	INT	LG	Sacks	Rating
9/3 w Jacksonville	14								
9/10 Putsburgh	1A								
9/17 Cleveland	IA								
9/24 / Cincinnati	14								
10/1 Jacksonville	LA								
10/8 @ Minnesota	1A.								
10/22 @ Chicago	1A								
10/29 Tampa Bay	1A								
11/5 to Cleveland	U		11	0.0		0	- 91	1/12	0.0
11/12 Cincinnati	14								
11/19 @ Kansas City	14								
11/26 Denver	IA								
12/3 @ Pittsburgh	14								
12/10 Detroit	27	16	205	59.3	T	1	391	2.15	79.7
12/17 N.Y. Jets	21	15	198	18.1	1	0	55	2/32	85.1
12/24 (@ Buffalo	26	1.2	168	16.2	1	0	1.1	1.1	80,3
1995 Totals	80	41	569	51.3	.3	1	53	6/63	81.7
Playoffs	0	0	0	0.0	0	0	0	0/0	0.0



**PRO:** Outstanding special teams player and ferocious hitter on coverage units...Pro Bowl alternate for special teams last two sea-

sons...versatile player who moved to linebacker in '95 and has seen action at four different offensive positions (slot receiver, tight end, H-back and fullback).

**1995:** Saw action at H-back and fullback for first two games of season...moved to linebacker on Sept. 11 with loss of Al Smith (foot)...switched to jersey #55 for second jersey number change of '95...did not take any snaps on defense...led team with career-best three solo stops on special teams at Bengals (9/24), while forcing fumble on WR David Dunn's kickoff return (recovered by WR Travis Hannah) that led to 41-yard field goal by K Al Del Greco...named AFC



Special Teams Player of Week...finished season second on team in special teams stops. **1994**: Saw action in every game and made first NFL start (H-back) at Cowboys (9/11)...led special teams in tackles with 13 solo stops...recorded longest return of season (34 yards) versus Bills (9/18)...had career-high four kickoff returns (63 yards) and added pair of solo tackles on special teams at Steelers (10/3)...caught first NFL pass (4 yards) from QB Billy Joe Tolliver against Giants (11/21)...in 24-10 win over Jets (12/24), forced furble (recovered by Todd McNair) on kickoff return by Clifford Hicks. **1993**: As rookie tight end, emerged late in season as Oilers' top kick returner...appeared in all 16 games and notched ten special teams tackles (9 solo)...averaged 20.9 yards on 11 kick returns for

'96 Houston Oilers 97


230 yards...saw limited action at tight end in Oilers' "Run 'N Shoot" offense...in loss at Buffalo (10/11), had three KORs for career-high 70 yards (23.3 avg.) with long of 26...lined up at tight end in 28-14 victory at New England (10/17) marking first time Oilers had utilized TE since Chris Verhulst played there against Cleveland in 1989 (12/23)...in 33-17 defeat of Atlanta (12/5), had Oiler season-best and career-long 37-yard kick return...played on special teams and had one solo in post-season loss to Chriefs (1/16/94)...drafted by Oilers in fifth round (131st overall) in 1993.

COLLEGE: Three-time First-Team All-Atlantic Coast Conference tight end who was also considered one of nation's top special teamers...career totals for Demon Deacons included 142 catches (3rd in school history) for 1652 yards (6th in WFU annals, 11.6 avg.) and six touchdowns plus 23 special teams tackles...senior totals showed 34 receptions for 369 yards (10.9 avg) and score ... started every game while earning Honorable Mention All-America and First-Team All-ACC honors...selected to play in Hula Bowl...in 39-35 Independence Bowl win over Oregon, had four grabs for 83 yards plus three ST tackles ... as junior, was Honorable Mention All-America and First-Team All-ACC with career-best 51 receptions for 559 yards and TD., against Northwestern, had season highs with 12 catches for 108 yards ... First-Team all-conference choice as sophomore...caught 46 balls for career-bests in yards (623), average per catch (13.5) and TDs (3)...average receiving yards per game ranked second in ACC... enjoyed one of top receiving performances in ACC history against Duke with 14 receptions for 230 yards and TD...both reception and yards total in that contest ranked second in school history...won starting job as freshman but injured in third game against Army and missed remainder of season...received medical redshirt season from NCAA, ended up with 11 catches for 101 yards (9.2 avg.) and one TD., had seven grabs in first college game (against Appalachian State)...actually played in five different seasons at WFU, playing briefly on special teams as true incoming freshman in 1988...holds B.A. in speech communications.

**PERSONAL:** Single, splits off-season between Houston and Winston-Salem, North Carolina... worked as intern at KHOU-TV (CBS, ch. 11) in Houston during '95 off-season...worked three years for Athletes Who Care (big brother program) in Winston-Salem...during college career, also served as volunteer at local homeless soup kitchen...hobbies are listening to music, watching science fiction movies and collecting hats...lists favorite movie as "Alien," favorite TV show as "Def Comedy Jam," and favorite book as autobiography of Arthur Ashe...enjoys listening to Brian McKnight...attended Godby High in Tallahassee, lettering in football, track, baskerball and weightlifting...helped lead H,S. football team to pair of state titles...born John Henry Mills, Oct. 31, 1969, in Jacksonville, Florida.

			Rec	civing				<b>Kickoff Returns</b>					
Year Team	G/S	Rec.	¥ds.	Avg.	LG	TD	No.	Ye	5.	Avg.	LG	TD	
1995 Huu.	10.0	· 0	0	0.0	0	0	11	2	30	20.0	37	0	
1994 Hou	101	1	- 4	0.0		0	15	2	82	18.8	3.1	- 0	
1995 Hou	10.0	- 0	- 0	0.0	- 0	0	0		0	0.0	- 0	- 0	
Totals	48/1	.1	4	4.0	4	0	26	51	12	19.7	37	0	
Playoffs	1/0	0	0	0.0	0	0	0		0	0	0	- 0	
			Det	ense/5	peci	al Te	23115						
Year Team		Sole	0	Annt.	To	tal	Sacks	FR	FF	INT	Yds.	PD	
1993 Hou.		0.0	(9)	0. (1)	0	(10)	0.0	0	0	0	0	- d	
1994 Hon.		0.01	(4)	0. (0)	- 0	(13)	0.0	- 0	1	0	- 10	- 0	
1995 flou		11(1	5)	0.(1)	0	(16)	0.0	- 11	1	0	0	ł	
Totals		0(5	7)	0 (2)	0	39)	0.0	0	2	Ó	0	0	
Playoffs	s in bles	0 (	1)	0 (0)	0	(1)	0.0	0	0	0	0	0	

96 Houston Oilers



PRO: Has demonstrated toughness and versatility on offensive line,...valuable member of O-line...can play either guard or cen-

ter...effective pass blocker with quick feet...has started at LG, C, RG and TE over career,

**1995:** Released on July 14 and re-signed on Aug. 8., saw action at two positions (LG, TE) as well as on special teams...dressed but did not play versus Browns (9/17)...took snap at LG in third quarter versus Jets (12/17) after T Brad Hopkins left game for play and G Bruce Matthews moved to LT...replaced Matthews (ankle) at LG in second quarter at Bills (12/24). **1994:** Turned down offer from Falcons and signed three-year deal with Houston (3/8)...had careerhigh seven starts in 16 games played...saw action at four different positions (C, RG, LG, TE) as well as on spe-

Sta	rts Bre	akdown
ear	6/5	BD
989	D/0	NA
990	16/0	NA.
[99]	0/0	NA
992	15:0	NA
993	16.4	LG -T
1994	167	RG 5. C 1.
		TE 1
1995	15/0	NA
Post	tion Br	cakdown

cial teams...with Bruce Matthews' one-game switch to LT, made first-career start at C against Bills (9/18)...started in place of Kevin Donnalley (thumb injury) at RG at Eagles (11/24) and again at Raiders (10/30)...made first start at TE against Cardinals (12/4), lining up with Pat Carter in Oilers' two-tight end set...started last three games of season (vs. Seahawks, 12/11; at Chiefs, 12/18; vs. Jets. 12/24) at RG for injured Donnalley (knee). 1993: Saw action in all 16 games with four starts at left guard in place of Mike Munchak (knees)...also saw significant special teams duty...got virtually all "reps" every week with Munchak unable to practice...made first career start (for Munchak) in loss at San Diego (9/19)...after replacing Munchak in first quarter of loss at Buffalo (10/11), had reception for 13 yards after QB Cody Carlson pass was deflected by Bills' LB Marveus Patton., started final two regular season contests as Houston defeated 49ers (12/25) and Jets (1/2/94)...subbed for Munchak in final quarter of playoff loss to Chiefs (1/16/94). 1992: Appeared in 15 regular season games as reserve lineman and special teamer ... actually waived by Oilers on final cut-down (8/31) before being re-signed (9/11) following first game ... primary action as lineman came in games against Chargers (9/27), Bengals (10/11) and Browns (12/20)...in that 17-14 come-from-behind win at Cleveland, replaced Doug Dawson at RG and had key block on RB Lorenzo White's 65-yard reception that set up last-minute winning TD...played on special teams in post-season loss at Buffalo (1/3/93). 1991: Spent entire season on injured reserve (on 8/29) due to shoulder injury...spent spring playing for San Antonio Riders in World League...started all ten WFL games at center as Riders led league in rushing. 1990: Saw action in all 16 games, being utilized at center, guard and on special teams...used at fullback in Oilers' short-yardage "Bumble"...made first NFI, appearance on offensive line (at RG) in fourth quarter of 48-17 rout of Bengals (10/1-i), made first post-season appearance (on special teams) in

96 Houston Oilers

41-14 loss to Bengals (1/6/91). **1989:** Signed with Oilers as rookie free agent ...spent season on club's developmental squad.

**COLLEGE:** Played first two seasons at Western Washington University before transferring to Colorado...two-year starter for Buffaloes...as **senior**, honors included UPI First-Team All-Big Eight, AP Second-Team All-Big Eight and AP Third Team All-America...did not get called for penalty during entire season...**junior** accolades included Honorable Mention All-Big Eight mention...starter as **sophomore** at WWU and saw significant playing time as **freshman**...holds B.A. in communications.

**PERSONAL:** Married to Lisa (4/28/90), couple resides in The Woodlands, Texas with son, Clay (11/1/93)...has been working on novel...spends considerable time working in "Just Say No to Drugs" and D.A.R.E. campaigns with area youngsters...also does volunteer work for Fellowship of Christian Athletes...hobbies include skiing, reading and playing golf...as another hobby, breeds English bulldogs...lists favorite movie as "My Life." favorite TV shows as "Coach" and "Seinfeld," and favorite book as "Eaters of the Dead"...cnjoys listening to Stevie Ray Vaughan and Jimi Hendrix...attended Arlington (WA) High, lettering in football, basketball and track...born Erik Christian Norgard, Nov. 4, 1965, in Bellevue, Washington.

**NORGARD'S NFL STATISTICS** Games/Starts (Playoffs): 1989: Developmental Squad, 1990: 16.0 (1.0), 1991. IR, 1992: 15.0 (1.0), 1995: 16.4 (1.0), 1994: 16<sup>-7</sup>, 1995: 15.0 Totals: 78/11 (ptotal 3/0)



Jim Reid Tackle/Guard 67 6' 6", 306 lbs., 2nd Year College: Virginia H.S.: Hampton Road Acad. (VA) Acquired: 5th RD (B) in '94 Born: Feb. 13, 1971

**PRO:** Fierce competitor with exceptional size...versatile player who can play both tackle and guard.

**1995:** Saw time at RT. LG and on special teams...placed on inactive list two games (#1, #5) and did not play in eight contests (#2-4, #6-8, #10-11)...played in first NFL game at Browns (11/5), seeing action on PAT/FG teams...took snaps at RT late in fourth quarter versus Jets (12/17)...with injury to G/C Bruce Matthews (ankle) at Bills (12/24), saw action at LG in short yardage situations as G/C Erik Norgard moved out to TE position...**1994:** Underwent arthroscope on



right knee (7/22)...returned to play in last preseason game vs. Raiders (8/27)...placed on inactive list for first 15 games...dressed but did not play against Jets (12/24)...drafted by Oilers with compensatory pick in fifth round (161st overall) in 1994.

96 Houston Oilers

**COLLEGE:** Four-year member of Cavalier offense...as **senior**, was consensus First-Team All-ACC selection at left tackle...had four knockdowns as Virginia gained 466 yards in win over Ohio...helped team rush for 241 yards in victory over Wake Forest...started at LT as **junior** at Virginia averaged impressive 235.4 rushing yards...credited with six knockdowns as team romped for 557 yards in 53-0 shutout of Navy...had key blocks to contribute to 315 yards rushing in triumph over Wake Forest...as **sophomore**, started four games at RT and four games at RG...also started Gator Bowl at right guard...missed two games with knee injury...helped Cavs rank second in ACC with average of 399.6 yards per game...played in every game as **freshman** reserve at RT...redshirted in 1989 as incoming freshman...majored in literature.

**PERSONAL:** Single, spends off-season in Newport News. Virginia...hobbies include weightlifting and reading...lists favorite movie as "The Ten Commandments," favorite TV show as "Seinfeld," and favorite book as "Ender's Game" by Orson Scott Card...enjoys listening to Willie Nelson and 10,000 Maniacs...attended Hampton Road Academy, in Newport News, Virginia, lettering in football, basketball and baseball...born James Varrett Reid, Feb. 13, 1971. in Newport News, Virginia.

REID'S NFL STATISTICS Games/Starts (Playoffs): 1991 0.0. 1995. 6.0. Totals: 6/0 (p-total 0/0)



Michael Roan
Tight End/H-Back
80

6' 3", 251 lbs., 2nd Year College: Wisconsin H.S.: Iowa City (IA)

Acquired: 4th RD in '95 Born: Aug. 29, 1972

**PRO:** Outstanding blocker with good hands...one of six players from team's '95 draft class to start at least one game in rookie year.

**1995:** Had year cut short due to dislocated shoulder, missing final nine games of season...originally suffered injury to right shoulder in training camp and placed on inactive list at Jaguars (9/3) and versus Steelers (9/10)...saw action in first NFL game versus Browns (9/17)...caught first NFL pass at Bengals (9/24), 4-yarder from QB Chris Chandler on last play of third quarter...started first NFL game at TE at Vikings (10/8) and grabbed three aerials for 28 yards with



long of 11...made second consecutive start at TE at Bears (10/22) and caught one pass for 6 yards before injuring same shoulder...placed on inactive list for remainder of season...drafted by Oilers in fourth round (101st overall) in 1995.

**COLLEGE:** Finished collegiate career ranked seventh on Badgers' all-time receiving list with 91 catches for 963 yards (10.6 avg.) and nine TDs. started 41 of 44 games over four seasons, plus Rose and

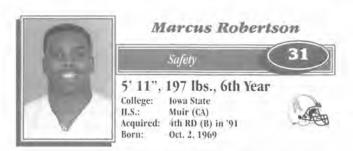
96 Houston Oilers

Hall of Fame Bowls...added 11 tackles (4 solo) on special teams...Honorable Mention All-Big Ten selection as senior...hauled in 20 aerials for 162 yards and four scores...tied career best in catches with five for 46 yards and two TDs against Colorado...followed with pair of scoring grabs versus Indiana...caught pass for 17 yards in Hall of Fame Bowl...First-Team All-Big Ten as junior, catching career-high 34 passes for 396 yards and three TDs...was first Badger tight end to haul in 30 or more passes since David Charles (30) in '78...18 of catches resulted in first downs...caught four passes for 65 yards and two TDs (24 and 23 yards) in 35-10 besting of Illinois...had 18 receptions for 174 yards as sophomore, receiving Honorable Mention All-Big Ten...registered first downs on 13 of 18 catches...ranked third on team in receptions with 19 for 231 yards and two TDs as freshman...Honorable Mention All-Big Ten...earned Most Valuable Player of Game honors with four grabs for 44 yards versus Purdue...redshirted in 1990 ... majored in business management.

**PERSONAL:** Single, resides in Iowa City, Iowa during off-scason.,.hobbics include basketball and reading...plans to open restaurant after football...one of 12 college football players involved with NCAA's convention on post-scason play, discussing issues facing college players on possibility of playoff format for football and affect on integrity of bowl games...two-time All-Conference selection at Iowa City (IA) High...team MVP as fullback and linebacker in senior season...added First-Team All-State bonors as defensive lineman in junior campaign...three-time All-Conference pick in basketball, winning 1988-89 state championship...born Michael Phillip Roan. Aug, 29, 1972, in Iowa City, Iowa.

			S NFL ST			
			Receiving	2		
Year Tea	IM G/S	Rec.	Yds.	Avg.	LG	TD
1995 Ho	1 5/2	8	46	5.8	11	0
Totals	5/2	8	46	5.8	11	0
Playoffs	0/0	0	0	0.0	0	0

Fumbles Recovered: 1 in 1995



**PRO:** Talented player with good speed, agility and toughness...in '93, became first Oiler safety to earn First-Team All-Pro honors since Mike Reinfeldt (1979)...Oilers' Ed Block Courage Award winner in '94, returning to play in all 16 games after recovering from ruptured patella tendon.

**1995:** Missed all but two games with torn ACL, started at FS at Jaguars (9/3), recording two solo tackles on defense and one solo on special teams...versus Steelers (9/10), suffered torn ACL in right knee while attempting to keep feet inbounds on interception at-

96 Houston Oilers

tempt at 10:59 mark of first quarter...credited with pass defensed on play underwent surgery to repair ACI. injury on Sept. 20...placed on inactive list until moving to injured reserve list on Nov. 30. **1994**: Registered first 100-plus tackle season form FS position and finished third on club in stops...also had season high in solo tackles...in 20-13 win over Bengals (9/25), set up 1-yard TD run by RB Gary Brown with 41-yard INT return...had seven hits and INT (17-yard return) at Raiders (10/30)...tied for team Oct Steeke Single-Game Highs Most Total Tackles (3/08, NY, Glants (11/21/94) Most Solo Tackles 9 at Gleveland (11/27/94) Most Interceptions 3 at Gleveland (11/21/95) Fumble Return For TD 1 at New Orleans (9/5/95)

lead with career-high 13 tackles (6 solo) against Giants (11/21)...registered career-best nine solos, pass defensed and forced fumble at Browns (11/27)...also credited with punt return for no yards in Browns' game... credited with fair catch while on punt return team versus Cardinals (12/4)...had INT (32-yard return) and eight tackles in 24-10 victory versus Jets (12/24). 1993: Emerged as one of top safeties in AFC...enjoyed super season before suffering season-ending knee injury against Browns (12/12)...ruptured patella tendon and placed on injured reserve (12/30)...received numerous post-season honors including First-Team All-Pro selection by AP and Sporting News plus Second-Team All-Pro from College and Pro Football Newsweekly...also named First-Team All-AFC by UPL, started 13 games at FS and was second on club in tackles...after getting just one interception in previous two seasons combined, led team with seven pickoffs (T-4th AFC, T-4th NFL)...major factor in Oilers leading NFL in interceptions with 26...tied for club lead in fumble recoveries...two-time AFC Defensive Player of Week winner, ...in season-opening loss at New Orleans (9/5), had team-leading ten tackles and also returned recovered fumble by FB Lorenzo Neal (forced by CB Cris Dishman) 80 yardsfor first career touchdown ... earned AFC Defensive Player of Week honors after intercepting two passes (resulted in 10 points) to go with five tackles in 30-0 shutout of Chiefs (9/12)...contributed eight tackles and picked off fourth quarter Scott Secules pass to seal 28-14 triumph at New England (10/17)...in 27-20 victory at Browns (11/21), had three interceptions (2nd career multi-INT game) to again earn AFC Defensive Player of Week...tied club record (done 6 times) and marked first time in 22 years that Oiler had three INTs (Willie Alexander vs. Raiders, 11/14/71)...had career-best 69-yard return on one of those interceptions which signaled longest by Oiler in six years (Eugene Seale's 73-yarder vs. Broncos, 10/4/87)...in Houston's 33-17 defeat of Atlanta (12/5), collected six stops, forced fumble and made diving interception in end zone to prevent TD. 1992: In just second NFL season, became starter at free safety following knee injury to Bo Orlando...saw limited action at strong safety...started final 14 games, finishing fifth on team (3rd among DBs) in tackles...began season wearing special cast to protect bro-ken hand...made first career start in 23-20 OT win over Chiefs (9/20)...collected first career INT (27-yd, return) off Boomer Esiason pass in 38-24 win at Cincinnati (10/11)... paced team with ten tackles in 27-3 rout of Bills (12/27)...got first playoff start in loss at Buffalo (1/3/93) and had six stops plus special teams tackle. 1991: As rookie, got significant playing time as special teamer and defensive back in all of team's situational packages. appeared in all 16 games and added three solos on special teams...in some specialty alignments, actually played linebacker for Oilers. in 24-20 loss at New England (9/22), racked up four solos and first career sack (Hugh Millen)...had season-best five solos in 16-13 OT loss at Washington (11/3)...saw action in both playoff games and ranked tenth on club with six solos (plus ST solo)...drafted by Oilers with second of two fourth round picks (102nd overall) in 1991.

COLLEGE: Four-year totals at Iowa State included 257 total hits

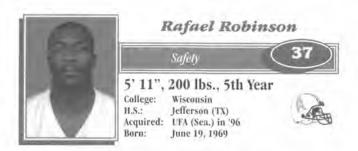
(155 solo), six interceptions, 22 passes defensed, nine forced fumbles and five fumble recoveries, also had 48 punt returns for 267 yards (5.6 avg.) ... as senior, despite missing final three games due to broken leg, still carned Honorable Mention All-America and Second-Team All-Big Eight honors. as team captain, had 47 tackles (30 solo), three forced fumbles and pickoff...had forced fumble and fumble recovery against both Kansas and Northern Iowa...earned First-Team All-Big Eight accolades as starting junior at LCB...stats showed career highs in total tackles (89, 2nd on team), solos (56), assists (33) and passes defensed (11) to go with three forced fumbles...had 11 tackles and forced fumble in game with Iowa...in sophomore season, selected Honorable Mention All-Big Eight by league coaches...started every game at left corner and had 70 tackles (41 solo) and led team with personal-high three INTs...had season best nine tackles plus interception against Colorado...became starter during freshman year and had 51 tackles (28 solo) plus ten PRs for 67 yards...had season-high eight tackles and first collegiate pickoff versus Nebraska...also member of ISU's indoor track team...majored in industrial engineering.

**PERSONAL:** Married to Holly (6/27/92), couple splits off-season between Houston and Altadena, California...expecting first child this August...while in school, did work for Iowa Special Olympics...hobbics include fishing and going to movies...lists favorite movie as "Lethal Weapon 2" and favorite book as biography of Malcolm X...enjoys listening to Luther Vandross, Anita Baker and Ice Cube...attended Muir High in Pasadena, lettering in football, track, basketball and baseball...member of 400-meter relay team that won California championship in state record time...born Marcus Aaron Robertson, Oct. 2, 1969, in Pasadena, California.

Year	Team	G/S	50	10	As	st.	To	tal	Sacks	FR	FF	INT	Yds.	PD
1991	Hou.	16/0	25	(3)	5	(0)	30	(3)	1.0	0	11	Ó.	0	2
1992	tion.	16.14	39	(5)	32	(3)	11	(8)	0.0	0	0	1	27	6
1995	Hou.	15 15	62	(1)	20	(0)	-82	(1)	0.0	3	2		137	1.2
1994	Hou	16/16	80	(1)	31	(0)	111	141	0.0	0	2	3	90	0
1005	Hou	2.2	2	(1)	0	(0)	2	(1)	0.0	0.	$\Theta$	- 0	ŵ	1
Total	ls	63/45	208	14)	88	(3)	296(	17)	1.0	3	4	11	254	27
Playe	offs	3/1	10	(1)	2	(1)	12	(2)	0.0	0	0	0	0	0

### ADDITIONAL STATISTICS

Touchdowns: 80 yil fittable ret. at New Orleans 9 5.93 Punt Returns: 1 ret., 1 FC, 0 yds, in 1994



**PRO:** Versatile player who has ability to play both safety positions...outstanding special teams player...played four seasons with Seattle Seahawks (1992-95) before agreeing to terms with Oilers as unrestricted free agent on March 26, 1996 (officially signed contract on 4/22)...reserve strong safety for Seattle...alternated between

96 Houston Oilers

practice squad and active roster as rookie in '92.

**1995:** Saw action in 13 games for Seahawks, missing three contests (games #9, 11-12) with hip pointer...started three games at SS (at Oak, 10/8, vs. S.D. 10/22, at Ariz, 10/29) for injured Robert Blackmon (hamstring)...led team with season-high eight tackles (6 solo) versus Broncos (10/1)...matched eight stops (7 solo) versus Chargers (10/22)...had




forced fumble at Cardinals (10.29). 1994: Played in all 16 games with one start...set single-season career highs in total and solo tackles...had 28 of 52 defensive stops in final four games...again finished second on club in special teams stops with 14 (13 solo)...also forced and recovered fumbles on coverage teams ... recorded first career interception (no return yards) versus Bengals (11/6)...in only start of season (replaced Blackmon, injured) at Browns (12/24). recorded career-high 13 tackles. 1993: Finished second on Seahawks in special teams tackles with career-best 15 (14 solo), ...saw action in all 16 games. registered sack and forced fumble on defense at Bengals (9/26) ... also recovered fumble on punt coverage...made first start of career at Houston (11/7) in six-back alignment ...collected season-high 10 tackles and 0.5 sack against Oders...forced fumble on kickoff coverage at Chiefs (1/2). 1992: Played in six games as reserve strong safety and special teams performer...recalled from practice squad on two occasions, seeing action in three games over first half of year... activated again on Dec. 9 and played in last three games of season ... originally signed by Seahawks as undrafted free agent on May 1.

**COLLEGE:** Four-year letterman who saw action in both defensive and offensive backfields for Wisconsin...finished career with 159 tackles, four interceptions and two sacks...as **senior**, played in ten games on defense and led team with three INTs...started three games at running back as **junior** and was team's second leading rusher with 235 yards on 73 carries, including one TD...added 10 receptions for 16 yards...overall played in eight games...started 11 games in secondary as **sophomore** and finished third on team in tackles with 81...as **freshman**, played in 11 games as reserve defensive back...scored touchdown on blocked punt recovery against Minnesota...redshirted in '87...double major in agricultural economics and agricultural journalism.

**PERSONAL:** Single, spends time in Dallas, Texas during off-scason...working on master's degree at SMU...attended Jefferson (TX) High...won State 3-A Championship with 16-0 mark and earned All-State honors as senior...born Eugene Rafael Robinson, June 19, 1969, in Marshall, Texas.

		BINSO!										
Year	Team	G/S	Solo	As	st.	Total	Sacks	FR	FF	INT	Yds.	PD
1992	Sca.	0.0	10 (21	1	(1)	11. (1)	0.0	0	10	0	()	1
1995	Sca.	16.1	35 (14)	1.7	(1)	42 (15)	1.5	1	2	0	()	5
1994	Sea.	164	38 (13)	1.4	(1)	52(1))	(1.1)	1	1	1	()	- 3
1995	Sea.	13.3	30 (7)	- 8	(2)	38 (9)	0.02	-11	1	- 0	()	1
Total	5	51/5	113(37)	30	(5)	143(42)	1.5	2	4	1	0	11
Playo	ffs	0/0	0 (0)	0	(0)	0 (0)	0.0	0	0	0	0	. 6

96 Houston Oilers



PRO: Considered one of best punters in NFL history.. ranked among NFL's top-ten punters of all-time with career average of

13.5...agreed to terms with Oilers as UFA on June 3, 1996...previously played for Miami Dolphins (1983-92), Washington Redskins (1993-94) and Tampa Bay Buccancers (1995)...selected to three Pro Bowls (following 1984, 1989 and 1994 seasons).

**1995:** Signed by Tampa Bay as UFA on Feb. 20...ranked fourth in NFC (9th in NFL) with 42.8 gross punting average...set Buccaneer season record for punting average, surpassing Larry Swider's 42.7 mark from '81...required



12 stitches in lip after being tackled attempting to retrieve errant snap at Browns (9/10), but returned in time to complete punting chores for remainder of game ... punted three times for 154 yards and 51.3 average versus Bears (9/17)...also had third-quarter punt blocked by S Anthony Marshall for only fourth block in career (last: Jets' Chris Burkett, 9/29/91). averaged 50.4 yards on five punts with 41.4 net and long of 58 at Carolina (10/1)...also recorded first pass attempt and completion by converting fake punt on fourthand-eight in second quarter with throw to S John Booty (48-yard gain)...at Minnesota (12/3), blasted first punt 61 yards and added 60-yarder for 32 career punts of 60 or more yards ... hit six punts for 256 yards (42.7 avg.) versus Packers (12/10), placing three inside 20...made unrestricted free agent after being released by Bucs following '95 season. 1994: Saw action in all 16 games for Redskins, recording career highs in punts (82) and yards (3.639)...gross average of 44.4 ranked second in NFL behind Sean Landeta's 44.8... was highest mark by Redskin punter in 35 years (since '59)...net average was third in NFC and sixth in NFL ... carned third Pro Bowl selection, becoming first Washington punter to be so honored since Sam Baker in '56...other honors included First-Team All-Pro from AP, Sporting News, Pro Football Weekly, PFWA, College and Pro Football Newsweekly and Football Digest...also voted First-Team All-NFC by UPI and Football News...28 punts (34% of kicks) were 50-plus yards...had career-high ten punts, including three boots of 52-plus yards against Cardinals (10/16)...averaged 50 yards on seven kicks, including season-long 65-yarder versus 49ers (11/6)...in game with Bucs (12/4), punted six times for 56-yard average, including kicks of 63 and 65 yards (tied season long). 1993: Released by Dolphins on final roster cutdown (8/30) and signed by Redskins (9/7) after season's first game ... finished second in NFC (6th in NFL) with 44.2 average...had second-highest total for kicks inside 20...of 78 kicks, 25 were 50 yards or longer...in first game as Redskin, averaged 51.4 yards on five punts, including kicks of 55, 54 and 51 yards versus Cardinals (9/12)...recorded season-long 60-yard punt versus Dolphins (10/4) and matched kick against Jets (12/11). 1992: Kicked in nine games in final season with Dolphins... for just second time in career, missed games due to injury...suffered torm

96 Houston Oilers

cartilage in knee on first punt at Cleveland (9/14)...placed on injured reserve (9/16) and underwent arthroscopic surgery (9/18)...missed seven games before activation (11/4)... had seasonbest 49.8 average against Oilers (11/22) and produced longest punt of campaign with 60-yarder versus Raiders (12/14)...punted in both playoff games and averaged 39.7 yards (12 for 476 yds.). 1991: Led NFI, with career-best 45.7 average, ...was first Dolphin to lead league in punting and broke Miami team record of 44.7 set in '84...against Green Bay (9/22), averaged 52.7 yards with six of seven punts over 50 yards...helped set up tying TD in Packers' game with 54-yard punt that went out of bounds on Green Bay's 2-yard line, leading to Miami recovery in end zone after QB Don Majkowski fumbled two plays later...had blocked punt returned for TD for only time in career by WR Chris Burkett against Jets (9/29)...had season-best 64yarder and averaged 53.8 yards versus Oilers (10/20)...in season finale against Jets (12/22), suffered torn Achilles tendon in left ankle and underwent surgery (12/23). 1990: With 42.0-yard average, finished fourth in AFC in punting (T-9th in NFL)... averaged 48.8 yards on six boots versus Redskins (12/2)...had season-long 62-yard punt against Seattle (12/16)...recorded 49.8 average on four punts in Dolphins' two playoff games...punted twice for 59.5 average in win over Chiefs (1/5), but suffered only playoff block (by Charles Washington)...kicked twice for 80 yards and recovered one fumble that led to TD in playoff loss to Bills (1/12). 1989: Voted AFC punter for Pro Bowl with 42.4 average (3rd in AFC, 7th in NFL)...had 35.3 net mark (3rd in AFC, T-6th in NFL)...placed four of five punts inside 20 against Cowboys (11/19), including two inside 5-yard line.. also recorded season-long 58-yarder...second career block came against Colts (Chris Goode, 12/17) and was first suffered in over six scasons (last: 10/16/83). 1988: Ranked fifth in NFL with 43.0 average posted season-best 52.0 average in loss to Colts (9/25)...handled kickoff chores in place of injured Fuad Reveiz in second half of Chargers' game (10/16)...was not called on to punt versus Browns (12/12) 1987: Played in ten games but only punted in nine. despite missed games, named First-Team All-AFC by Pro Football Weekly...credited with 32 punts for 42.8 average and NFL-best 38.3 net...suffered severe ankle sprain when tackled by Rod McSwain after errant snap versus Patriots (9/13)...placed on injured reserve (9/16) and activated six weeks later (10/31)...prior to that, had never missed NFL game due to injury...had longest punt of NFL season (tied Redskins' Steve Cox) with Dolphin record 77-yarder against Bills (11/29)...due to injury to Reveiz, was kickoff man versus Jets (12/7). 1986: Recorded AFC-low 56 punts for 44.2 average with 37.4 net...carned Second-Team All-NFL honors from UPI and AP Honorable Mention All-Pro...for first time in career, was not called upon to punt against Buffalo (10/12)...established career-high with 58.5 average on four boots versus 49ers (9/28). 1985: Ranked second in NFL (behind Colts' Rohn Stark) with 43.7 average ... accolades included Pro Football Weekly First-Team All-Pro, NEA Second-Team All-Pro and UPI Second-Team All-AFC. ...had season-best 63yard boot against Jets (10/14)...averaged 41.6 yards on five kicks (208 yds.) in pair of playoff games, including 62-yarder versus Browns (1/4). 1984: Averaged 44.7 yards, ranking second in NFL (behind Jim Arnold's 44.9) as Dolphins advanced to Super Bowl., led league with 38.1 net mark., honors included First-Team All-Pro from AP, PFWA, USA Today, Sporting News, Pro Football Weekly, Football Digest, College and Pro Football Newsweekly and NEA...also named First-Team All-AFC by UPI and Pro Football Weekly...earned first Pro Bowl selection and was voted NFL Kicker of Year by NFL Alumni Association. had six punts for 60 or more yards...averaged 50.6 yards on five kicks against Jets (11/26), including season-best 69-yarder...in three playoff games, punted 11 times for 39.6 average (6 for 39.3 avg. in Super Bowl XIX versus 19ers, 1/20/85). 1983: As rookie, beat out Tom Orosz for Miami punting job., had 43.1 gross average (4th in NFL) and 36.5 net (3rd 

96 Houston Oilers

sensus First-Team All-Rookie selection...suffered first blocked punt versus Jets (by Darrol Ray, 10/16)...had season-high 64-yard kick against Colts (11/20)...drafted by Dolphins in sixth round (167th overall) in 1983.

COLLEGE: Enjoyed record-setting four-year career at lowa...had 172 punts for 7,849 yards with 45.6 average, also handled kickoff chores for Hawkeyes...was part-time placekicker in first two years... as senior, led nation in punting with 48.1 mark... consensus First-Team All-Big Ten pick, adding UPI and NEA Second-Team All-America honors...earned spot in East-West Shrine Game ... posted 50-plus average in five Iowa contests...had best statistical season as junior with NCAA-Best 49.8 average on 44 kicks...earned First-Team All-America accolades from AP and UPI, and was consensus First-Team All-Big Ten selection...averaged over 50 yards per punt in eight of 11 games...in sophomore season, produced 40.6 average while connecting on six of 15 field goals and six of nine PATs...won punting job as freshman, finishing with 42.6 average...was four kicks short of qualifying for NCAA rankings...,Hawkeyes' placekicker in final nine games, converting five of 11 FGs and 22 of 25 PATs. AP Honorable Mention Freshman All-America...also played baseball for Iowa as freshman...majored in communications.

PERSONAL: Married to Melissa, couple spends part of off-season in Sterling, Virginia...wife is former TV and print model...has daughter, Brittany (3/5/86) and sons, Bry (3/27/88) and Julian (4/5/96)...prominent charity work has included involvement with United Way, Shriners Hospital for Crippled Children and "Make-A-Wish" Foundation ... while in college, was spokesman for NCAA's "Say No to Drugs" national campaign...owns "Reggie Roby's All-Pro Cookies" (eight flavors), which have been nationally distributed...also has company. "Reginald, Inc.," that will introduce special shoe for punters and line of clothing...managed nephew's dance-rap group, "Strange Kidz," who perform for Luke Records...served as intern with CNN and Atlanta's WTBS, working, as both producer and cameraman. enjoys bass fishing, golf, video games and listening to classical music...attended East Waterloo (IA) High, lettering in football, baseball and basketball...All-State in both football (as punter and tight end) and baseball...as child, practiced punting by kicking footballs and soccer balls back and forth over family house ... punting concentration techniques include picking out person in end zone stands and trying to reach them...born Reginald Henry Roby, July 30, 1961, in Waterloo, Iowa.

Year	Team	G	No.	Yds.	Avg.	TB	In20	LG	Blh.	Net
1983	Mia	10	74	5189	15.1	11	27	64	1	56.5
1984	Miii.	16	51	2281	117	10	15	69	0	38.1
1985	Mia.	16	59	2576	13.7	8	19	63	()	34.7
1986	Mia.	15	56	2476	11.2	83	1.5	73	0	37.4
1987	Mia.	10	.52	1.5"1	12.8	1.1	8	1.00	0	38.3
1988	Mra.	15	64	2751	13.0	9	18	6-1	()	35.3
1989	Mia.	16	58	2458	12.4	ii:	18	58	i.	35.3
1990	Mia	16	72	3022	#2.0	5	20	62	0	35.6
1991	Mia.	10	54	2466	45.7	7	17	64	1	36.4
1992	Mta.	9	35	1443	11.2	. 5	11	60	0	31.3
1993	Wash.	1.5	78	3447	04.2	10	25	00	0	57.2
1994	Wash	16	82	3639		1.2	21	05	0	36.1
1995	T.B.	16	77	5296	12.18		23	16	1	36.2
Total	5	192	792	34418	43.5	98	235	77	4	36.2
Playo	ffs	10	40	1622	40.6	3	13	64	1	35.3

96 Houston Oilers

# ADDITIONAL STATISTICS

Passing: 1 of 1 for 48 yds in 1995

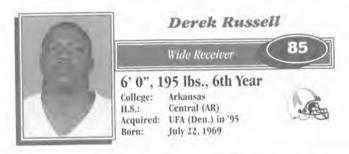
Rushing: 2 for -8 yds., -1.0 avg., long 0 in 1986, 1 for 0 yds. in 1987, 2 for 0 yds. in 1989, 1 for 0 yds. in 1993, 1 for 0 yds. in 1995 for total of 7 for -8 yds., -1.1 avg., long 0

Special Teams Tackles: 2-0-2 in 1985, 2-0-2 in 1986, 1-0-1 in 1988, 2-0-2 in 1990, 1-0-1 in 1991 for total of 8-0-8

Fumbles Forced: 1 in 1983

Fumbles Recovered: 1 in 1993 (p-total of 1)

		1	PUNT	BRI	EAKI	DOW	V		
Year	0.9	10-19	20-29	30-39	40-49	50-59	60-69	70+	Total
1983	1	1	4	19	28	18	.3	0	74
1984	0	0	- 40	14	18	8		- 0	51
1985	0	0	6	12	23	16	2	0	59
1986	0	1	1	15	24	10	- 2	2	50
1987	0	1	2	8	14	11	0	1	32
1088	0	0		17	19	20	1	0	6
1989	- 6	1	0	21	26	10	0	0	58
1990	ii.	2	6	19	27	17	1	.0	72
1991	Ő.	ū	4	8	21	17		(1	5
1992	1	1			15	7	1.1	0	35
1094		· .	6	17	29	22	3	11	78
1994	- W	· · ·	3.	26	25	24	3	0	8.
1995	0	1.12		23	26	20	2	0	17
Totals	2	11	51	206	295	195	29	3	792



PRO: Solid receiver with good size...spent first four seasons with Denver Broncos (1991-94)...has recorded two 100-yard receiving games.

1995: Agreed to terms with Oilers as unrestricted free agent on June 2...despite missing five games with foot/toe injury, sixth team in on. finished receptions...caught three passes for 60 yards (20.0 avg.) versus Steelers (9/10) before suffering broken rib...played following week despite rib injury...started in two-receiver set at Bengals (9/24) and grabbed four passes for 89 yards (22.3 avg.), including career-long 57-varder (prev. long: 43, twice, vs. Raiders, 10/18/93; vs. Browns, 10/30/94)...made three receptions for 22 yards at Vikings



(10/8) before leaving with foot/toe injury...placed on inactive list for next five games...switched from jersey #86 to #85 (which wore with Broncos) prior to returning to action versus Broncos (11/26)...versus Lions (12/10), pulled in four passes for 75 yards. **1994:** Started in all 12 games played in for Broncos...inactive for four games with knee and neck injuries (games #1-6, 11)...re-

96 Houston Oilers

turned four kickoffs 83 yards against Chargers (9/4)...had 43-yard reception versus Browns (10/30)...had season-high four receptions for 50 yards and one TD at Rams (11/6)...closed out season with 65 yards on three grabs against Saints (12/24), 1993: Set career highs in receptions, yards and scores despite missing last three regular season games with ankle injury...tied for second (Rod Bernstine) on team in catches and was leading kickoff returner...set career best with six receptions for first-career 100-yard outing (104 yards) at Chiefs (9/20)...recorded personal-best 111 yards on five catches, including 43-yarder versus Raiders (10/18)...had longest kickoff return of career with 49-yarder against Vikings (11/14)...recovered Shannon Sharpe's fumble in end zone for score in 37-13 win over Steelers (11/21)...matched reception mark with six at Scahawks (11/28)...caught pair of aerials for 31 yards and one TD in playoff game at Raiders (1/9). 1992: Had season cut short after dislocating left thumb at Seahawks (11/30)...spent final four weeks of campaign on injured reserve ... had best game of year at Redskins (10/12), leading team in receptions with three for 32 yards. 1991: Finished season tied for fifth in receptions despite no catches in first five weeks...caught three passes in five games, including season-best 69 yards and one TD versus Chiefs (10/20)...did not play in games #3-5 because of groin pull...started last five regular season contests and both playoff games...recorded 20-yard reception in Divisional Playoff Game win over Oilers (1/4)...drafted by Broncos with fourth-round pick (89th overall) in 1991 that was acquired as part of Gaston Green-Gerald Perry trade with Rams.

**COLLEGE:** Finished out collegiate career at Arkansas as school's fifth all-time reception leader with 91...also ranked second in Razorback annals with 1,874 yards...caught 43 passes for 897 yards as **senior**, earning All-America and All-Conference honors...appeared in Senior Bowl...earned Second-Team All-America notice as **junior**.

**PERSONAL:** Spends off-scason with son, Nicolis (8/20/88) in Little Rock, Arkansas...enjoys fishing and basketball...All-America and All-State selection at Central (Little Rock, AR) High...named Player of Year by Arkansas Gazette and Athlete of Year by Arkansas Democrat...also received All-America honors in track...cousin of NBA's Sidney Monerief...born Derek Dwayne Russell, July 22, 1969, in Little Rock, Arkansas.


				Red	eiving				W7	er m		
Year	Team	G/S	Rec.		Avg.		TD	No		ff Ret		
TOOT	Den	13/5	21	317			1					10
					15 [	-90	t		120	17.1	30	1
	Den	12.7	12	140	117	22	0	1	154	22.0	33	0
	Den.	13/12	9.4	719	10.5	13	A	18	571	20.8	19	1
		12:12	25	342	13.7	15	1	-5	105	21.0	34	0
1995	Hou.	11/5	24	321	15.1	57	0	0	- a	0.0	0	0
Total		61/41	126	1839	14.6	57	5	37	753	20.4	49	0
Playe	offs	3/2	3	51	17.0	25	1	.0	0	0.0	0	0

# ADDITIONAL STATISTICS

Misc. Touchdowns: fumble recovery in end zone vs. Pittsburgh 11 21 93 Special Teams/Return Tackles: NA for 1991-94, 1-0-1 in 1995

	10	10-YAR	D GAM	IES		
	(2.1	legular Se	ason, 0 Pla	voffs)		
Date	Opponent	Rec.	Yds.	Avg.	1.6	TD
9/20/95	at Kansas City	6	104	1- 4	56	
10/18/93	L.A. RAIDERS	5	111	22.2	15	1

96 Houston Oiler



**PRO:** Big-play receiver with exceptional speed and hands...first Oiler wide receiver to earn All-Rookie honors since Ernest Givins in

'86...finished just one TD reception shy of third highest total by rookie in NFIhistory (10 by four players, last Daryl Turner, Seahawks, 1984)...with 23.5, had best yards-per-reception average in NFL in '95...has at least one catch of 35 yards or more in nine of 16 games and has two 100-yard receiving performances.

**1995:** Started 11 games, leading team in touchdown receptions and receiving yards...named to All-Rookie Team by Pro Football Weekly/PFWA...had 12 of Oilers' 18 longest plays from scrimmage (receptions: 35, 42, 48, 58t, 46t, 40t, 36t, 35t, 76t, 39t, 53, 44)...recorded most recep-



tions in single season of 35 yards or longer than any other player in Oiler annals (12)...caught seven TD passes in last seven games...hauled in first NFL pass (5-yard, first-down reception from QB Chris Chandler) at Jaguars (9/3)...versus Steelers (9/10), had first NFL rush for 6-yard loss on end-around attempt...made first NFL start versus Browns (9/17) and had two receptions for 90 yards (catches: 42, 48)... caught TD passes of 58 and 46 yards at Bengals (9/24) for first 100-yard receiving day (104 yards for 52.0 avg.) and first multi-TD reception game of career...caught 3-yard TD from QB Will Furrer versus Bengals (11/12)...caught two TD passes at Chiefs (11/19), pulling second in from 40 yards (over two K.C. defenders) on fourth-and-25 play with 1:46 left in game to help tie score at 13-13. versus Broncos (11/26), caught season-high five passes for career-best 147 yards and two TDs., marked most receiving yards by Oiler WR since Haywood Jeffires' 186 against Jets in '91 (10/13)...became only fourth player in Oiler annals to record backto-back, multi-TD receiving games and first since 1965 (others: Billy Groman, 2 TDs - 10/22/61 vs. Texans, 10/29/61 at Bills, 11/5/61 at Broncos; Charles Hennigan, 2 TDs - 9/9/62 at Bills, 9/16/62 at Patriots; Willie Frazier, 2 TDs - 9/12/65 vs. Jets, 9/19/65 vs. Patriots)...caught career-long 76-yard TD from Chandler at Steelers (12/3)...grabbed four passes for 61 yards and one TD versus Lions (12/10), hauling in 39-yard score for QB Steve McNair's first career TD pass...marked fifth consecutive game with TD reception, second longest streak in Oiler history (8 games by Bill Groman in 1961)...versus Jets (12/17), caught three passes for 82 yards, including juggling catch along sidelines for 53 yards...drafted by Oilers in third round (67th overall) in 1995.

**COLLEGE:** Member of Buckeyes' football and track team...started 27 of 34 games for Ohio State, catching 70 passes for 1,114 yards (15.9 avg.) and eight TDs...had pair of starts in post-season with one grab for 6 yards...earned All-America honors in 11 events during track career...set school record in indoor long jump (26° 9 3/4")...named Athlete of Meet at '94 Big Ten Outdoor Champi-

96 Houston Ollers 

onships...started entire **senior** season at flanker, hauling in carcer-best 35 passes for 533 yards and eight TDs...eight scores led team and was fifth highest season total in Buckeye annals...had 107 yards and two scores (78 and 15 yards) on four receptions in victory over Wisconsin...78-yard TD grab was sixth-longest eatch in OSU history...lined up at flanker as *junior*, catching 13 passes for 221 yards...grabbed 6-yard pass in Holiday Bowl...recorded season-high four receptions for 62 yards versus Wisconsin...slowed by shoulder brulse, starting only six of 11 games as *sophomore*...caught 22 passes for 360 yards...pulled in four passes for 90 yards versus Wisconsin...redshirted in '91...did not play under Proposition 48 as incoming *freshman*...majored in sports and leisure studies.

**PERSONAL:** Married to Stacie (1/1/96), couple lives in Houston, Texas and are expecting first child this fall...nicknamed "Tippy Toes" by friends for walking and running on balls of feet...enjoys reading and church...would like to work with underprivileged children after football...worked with National Youth Sports Program during college...First-Team All-State selection as receiver at Montbello (Denver, CO) High...won state track titles in long jump, 100 and 200 meters...born Christopher Dwayne Sanders, May 8, 1972, in Denver, Colorado.

					ceiving					shing		
	Team	G/S	Rec.	Yds.	Avg.	LG	TD	Att.	Yds.	Avg.	1.G	TD
1005	Hou.	16/11	35	82.5	23.5	761	9.	2	-19	-9.5	-0-	()
Total	S. 1	16/11	35	823	23.5	76t	9	2	-19	-9.5	-6	0
Playe	offs	0/0	0	0	0.0	0	0	0	0	0.0	0	0

	1	DO-YAK	D GAM	IES		
			ason, 0 Pla	yoffs)		
Date	Opponent	Rec.	Yds.	Avg.	LG	TD
9/24/95	at Cincinnati	2	101	52.0	581	2
1) 26 95	DENVER	5	14-	29.1	361	

-	Al Smith	
(30)	Linebacker	54
19	6' 1", 244 lbs., 10th Year College: Utah State H.S.: St. Bernard (CA) Acquired: 6th RD (A) in '87 Born: Nov. 26, 1964	

**PRO:** Two-time Pro Bowler, remains one of top middle linebackers in NFL., solid player with uncanny knack for being around ball, has finished among team's top three tacklers in eight proyears and has been leader on six occasions...has gone over 100tackle mark five times in career...has 30 double-digit tackle efforts over nine seasons... exercised option on contract on Feb. 15, 1996.

1995: Played in only two games before suffering season-ending foot injury against Steelers. including first two games of '95, had

96 Houston Oilers

started in 66 consecutive games dating back to season opener of '91 (vs. Raiders, 9/1)...had missed only two regular season games due to injury (toe injury at Vikings, 9/10/89 and dislocated thumb vs. Steelers, 12/30/90) prior to '95...started at MLB at Jaguars (9/3) and racked up five tackles (4 solo)...had two tackles (1 solo) versus Steelers (9/10) before leaving game at 12:35 mark of third quarter with left foot injury...underwent surgery on foot on Sept. 15...placed on inactive list versus Browns (9/17) and at Bengals (9/24) before moving to injured reserve (9/29). 1994: Agreed to terms on twoyear deal (plus option) on May 17,...led team in tackles while recording fifth 100-



plus tackle season...started all 16 games at MLB for fourth consecutive season...in individual games, led team in tackles team-high six times...had five double-digit tackle efforts ...picked up first sack since '92 (8-yard loss) and had six solo stops versus Bengals (9/25)... registered highest tackle total of season with 13 hits (9 solo) at Steelers (10/3). followed game with 12 stops (5 solo) versus Browns (10/13)...crossed 800 career tackle mark with seven at Eagles (10/24)...recorded first multi-sack game of career with 1.5 (14 yards in losses) and added eight tackles (6 solo) against Steelers (11/6)...had nine stops to go with pass defensed and fumble recovery (forced by FS Marcus Robertson) at Browns (11/27). 1993: Unrestricted free agent, elected to re-sign with Oilers (6/17)...led Oilers in tackles from MLB spot...first alternate for Pro Bowl after being selected as starter in previous two campaigns...led Oilers in total tackles in team-best seven games...helped Oilers finished with top-ranked run defense in NFL (79.6 yds. per game) that did not permit 100-yard rusher in then league-best 24 games...paced Oilers with season-high ten tackles for 25th career double-digit tackle effort in loss to Rams (9/26)...that began streak of four straight games as Oilers' tackle leader racked up nine total hits in each of next three games at Buffalo (10/11), at New England (10/17) and against Cincinnati (10/24)... went over 700 career tackles in 38-3 rout of Bengals (11/14)...started at MLB in playoff loss to Kansas City (1/16/94) and produced seven stops. 1992: Had another outstanding season for Oilers, carning second straight starting spot in Pro Bowl...other honors included AP First-Team All-Pro; Second-Team All-Pro accolades from NEA and College and Pro Football Newsweekly; and Pro Football Weekly First-Team All-AFC ... started all 16 games at MI.B and led team in tackles...in individual games. led Oilers in total tackles team-best seven times and in solos in team-best six games...helped spearhead defense's 27-0 shutout of Chargers (9/27) with 13 tackles, then had ten stops in 26-10 defeat of Bengals (10/25)...got second interception of career but fumbled following 26-yard return in 21-20 loss at Steelers (11/1)...matched season-high with 13 tackles in 24-7 Monday night victory over Chicago (12/7) ... recorded third career sack to go with eight tackles in 16-14 loss to Packers (12/13)...started at MLB in playoff loss at Buffalo (1/3/93) and led team with seven tackles (4 solo) and pass defensed. 1991: Earned starting middle linebacker spot for AFC in Pro Bowl with other honors that included First-Team All-Pro accolades from PFWA and Pro Football Weekly; Second-Team All-NFL by College and Pro Football Newsweekly: and First-Team All-AFC from UPI, Pro Football Weekly and Football News. ...Oilers' leading tackler while also adding three special teams tackles (2 solo)...also chalked up first NFL interception and touchdown. . in 47-17 opening-day win over Raiders (9/1), got first career interception off Vince Evans pass...led team in tackles in each of season's first four games, including 11 in Monday night win over Chiefs (9/16) and 13 (career-high 11 solo) plus sack in loss at Patriots (9/22)...notched

96 Houston Oilers

12 tackles as Oilers limited Browns to 52 yards rushing on 23 tries in 28-24 Houston win (11/17), paced team with ten hits versus Steelers (11/24) and 12 in following game with Eagles (12/2)...in 31-6 division-clinching victory over Steelers (12/8), forced fumble (recovered by S Bo Orlando) and also returned recovered fumble (forced by LB Lamar Lathon) 70 yards for first NFL TD...racked up 11 and 13 tackles respectively in regular season's final two games versus Browns (12/15) and Giants (12/21)...started both playoff games and finished second on club with 15 total tackles (12 solo)...in 17-10 wild card win over Jets (12/29), teamed with Orlando for key fourth-and-inches goal-line stop of Freeman McNeil...had off-season arthroscope on right knee to repair lateral meniscus tear (2/11/92). 1990: Started at MLB in 15 of 16 games (missed 1 due to thumb injury)...in team's shift from 3-i to 4-3 defense, anticipated battle with John Grimsley for starting MI.B spot never materialized due to Grimsley's holdout.. led team in total tackles plus three ST tackles to go with career-best three forced fumbles...in individual games, was Oilers' total tackle leader in team-best seven games and solo leader in team-best six ...had 13 stops in 24-21 loss to San Francisco (10/7)... in following week's 48-17 besting of Bengals (10/14), racked up 14 tackles (tied career-high), forced fumble and got first NFL sack (on Boomer Esiason), again had double-digit tackle efforts with 12 in 17-12 loss to Jets (10/28) and 11 in 13-10 OT loss at Seattle (12/2)...in 27-10 victory at K.C. (12/16), suffered open dislocation of thumb and replaced by Grimsley (Lamar Lathon moved to LLB)...underwent thumb surgery that night upon returnto Houston. despite injury, still started following game as Oilers lost 40-20 at Bengals (12/23)...on two-man inactive list for playoffclincher against Steelers (12/30) and saw limited action as reserve in post-season loss at Bengals (1/4/91). 1989: After missing seasonopener at Minnesota (9/10) due to toe injury, started remaining 15 games at RILB., finished with 72 tackles (47 solo) while adding four ST solos...forced fumble and recovered one in 34-27 win at Chargers (9/17)...had six tackles in game on seven occasions...top tackle effort of regular season came with seven in 20-17 victory over Buccaneers (12/10)...credited with eight stops plus ST hit in playoff loss to Pittsburgh (12/31). 1988: Started all 16 games and was second on team plus two ST tackles...in loss to Jets (9/18), tied with Richard Johnson for team lead with nine stops, then had ten against Eagles (10/2)...in 25-17 win at Dallas (11/24), made key play with Oilers ahead 22-17 and 4:22 left in game, forcing and recovering Cornell Burbage's KO return on Cowboys' 15-yard line (led to Houston FG)...despite loss at Cleveland (12/18), had season-best 13 total tackles which was second highest by Oiler in '88 (Robert Lyles had 15 in same game)...started both post-season contests and ranked fourth on team with nine tackles (6 solo). 1987: As rookie, won starting job in training camp and played in all 12 non-strike games with 11 starts...led team in tackles with 100 (44 solo)...had seven double-digit tackle efforts...had 11 stops including seasonhigh eight solos in loss at Buffalo (9/20)...notched 13 tackles against Cleveland (11/22) and season-best 14 versus Colts (11/29) and Steelers (12/20)...did not start New Orleans game (12/6) due to toe injury...started both playoff games and was fifth on club with eight tackles (5 solo)...drafted by Oilers with first of two sixthround selections (147th overall) in 1987.

**COLLEGE:** Had three-year career at Utah State and was dominant linebacker in Pacific Coast Athletic Association for final two seasons...began college career at Cal-Poly Pomona under Roman Gabriel before that school dropped football...sat out 1983 season as redshirt after transferring to Utah State...career statistics included 3i2 total tackles (1+1 solo), five forced fumbles, four fumble recoveries, three interceptions. 22 tackles for losses, four QB sacks and seven passes broken up...enjoyed outstanding **senior** scason, breaking own school record for tackles with conference-leading 166 (69 solo) including nine for losses plus three

96 Houston Oilers

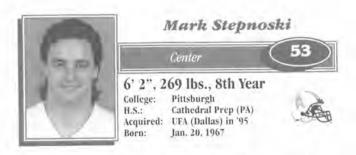
interceptions...named PCAA Defensive Player of Year as well as earning First-Team All-Conference honors...also selected to several All-America teams...Defensive Player of Week against Kansas with 18 tackles and two interceptions...as **junior**, eclipsed school tackle record previously held by brother Aaron, finishing with 158 (57 solo) and career-best 11 for losses...also had personal highs that season in sacks (2) and forced fumbles (3)...chosen First-Team All-PCAA...top 1985 performances included 18 tackles versus Utah, and 17 against Brigham Young and Cal State-Long Beach...reserve in first Aggie season as **sophomore**, finishing with 23 tackles in 122 plays...in 1982 **freshman** campaign at Cal-Poly Pomona, played both ways as linebacker and fullback, ending up with 15 tackles plus 34 yards rushing (15 att.) and three receptions for 15 yards (4 kickoff returns for 40 yds.)...holds B.A. in sociology.

**PERSONAL:** Single, lives year round in Sugar Land, Texas...has spent considerable time doing work for Big Brothers and Sisters of America, "Just Say No to Drugs," and Drug Enforcement Agency... in 1992, donated money for each tackle to research fund at Houston's Hermann Hospital for Women...hobbies include racquetball, bowling and basketball...lists favorite movie as "Aliens," one of favorite all-time TV shows as "Cosby Show" and "L.A. Law," and favorite recording artist as Luther Vandross...enjoys reading The Bible...brother Aaron played for Denver Broncos in 1984-85...attended St. Bernard High in Playa Del Ray, California, lettering in football and track...team's co-MVP in senior season as running back and linebacker...born Al Fredrick Smith, Nov. 26, 1964, in Los Angeles, California.

Year	Team	G/S	So	lo	As	st.	Toi	al	Sacks	FR	FF	INT	Yds.	PD
1987	Hou.	12/11	0.4	(2)	56	(0)	100	(2)	0.0	11	11	0	().	3
1988	Hous	16.16	5-	(2)	39	(0)	96	(2)	0.0	1	1	- 0	0	- 3
1989	Hou	15.15	47	(1)	25	(0)	-2	(4)	0.0	1	2	- 0	()	1
1990	Hou	15/15	75	(3)	26	(0)	101	(3)	1.97	1	3	- 0	0.	3
1991	Hou	10/16	99	(2)	3.4	0)	143	(3)	1.0	1	2	1	16	(
1092	Hou.	16/16	68	(2)	52	(0)	120	(2)	1.0	0.	$\Omega$		26	2
	Hou.	16 16	67	(0)	28	10)	95	(0)	0.0	- 11	- Ó	0	0	1
1004	Hou.	16.16	97	(0)	15	(0)	142	(0)	2.5	1	- 11	0	- 0	1
1995	Hou.	2/2	5	(0)	2	(0)	-	(0)	0.0	- 10	0	- 0	0	(
Tota	ls i	124/123	559	15)	317	(1)	876(	16)	5.5	5	8	2	42	20
Play		10/9 ms tackles	35	(0)	20	(1)	55	(1)	0.0	0	1	0	0	3

ADDITIONAL STATISTICS

Couchdowns: 70-yd, himble return vs. Pittsburgh 12/8/91



**PRO:** Considered one of best centers in NFL...player with very sound technique, intelligence and quickness. spent first six NFL seasons with Dallas...selected to four consecutive Pro Bowls (1993-96 Pro Bowls, starter after '94 season). became fourth center to

96 Houston Oilers

represent Oilers in All-Star Game or Pro Bowl (Bob Schmidt, Bobby Maples, Bruce Matthews)...only second Pro Bowl Center in Cowboys' history and first to make more than one trip to Hawaii.

**1995:** Agreed to terms with Oilers as unrestricted free agent on March 11 (officially signed 3/23)...started all 16 games, centering line that cut sack total in half from previous season (65 in 1994 to 32 in 1995)...in first game at Jaguars (9/5) had key blocks on both RB Gary Brown's

Oil Slicks Starts Breakdown Year G/S BD 1989 16/4 6.4 1990 16 16 6 16 1001 10/10 - C.10 1992 14.14 C.14 1993 13/13 613 1001 10.16 0.16 1995 16.16 0.16

21-yard run and RB Rodney Thomas' 32-yard scamper...part of offensive line at Bengals (9/24) that helped Oilers gain most net yards of offense (487) since 583-yard performance vs. Cowboys (11/10/91)...ironically, was with Cowboys when Oilers recorded last 500-plus yard outing...helped offense piece together three nine-minute drives (all resulted in FGs) versus Buccaneers (10/29)...played in 100th NFI, game at Browns (11/5)...at Chiefs (11/19), part of offensive line that did not allow one sack to K.C. defense averaging 3.3 sacks per game. 1994: Returned to all-pro form after missing most of preseason while recovering from surgery on torn anterior cruciate ligament (right knee)...started all 16 games at center (plus two post-season contests) and selected as starting center in Pro Bowl for NFC (third consecutive Pro Bowl, first as starter)...other honors included First-Team All-Pro choice by Sports Illustrated (Dr. Z's), Second-Team All-Pro accolades from AP and Football Digest, and First-Team All-NFC selection by UPI and Football News...anchored Cowboy line which established team record by allowing just 20 sacks (93 yards in losses), surpassing previous best of 23 set in '92...team also led NFL in allowing fewest yards in QB sacks, while ranking fourth in total sacks against...in 26-9 win over Steelers (9/4), earned game ball in first regular season action since suffering knee injury against Vikings in '93...part of offensive line which did not allow sack in 28 pass attempts against Cardinals (10/9). suffered sprained ankle in third quarter versus Eagles (10/16) and did not return to action...,despite ankle injury, started and played entire game in following week at Cardinals (10/23). 1993: Despite having season cut short by knee injury, selected to second straight Pro Bowl...additional honors included Second-Team All-Pro recognition from College and Pro Football Newsweekly, as well as First-Team All-NFC honors by UPI and Football News...middle of line that helped RB Emmitt Smith earn third straight rushing title and rank second in NFL in rushing offense (135.1 yards per game)...in addition to outstanding run blocking. offensive line allowed lowest number of sacks in NFL (29 for just 10.2 yards per game)...given game ball in Vikings' game (12/12). despite leaving with torn ACL (right knee)...underwent surgery on Jan. 4, 1994. 1992: Anchored line that helped team to victory in Super Bowl XXVII... selected to first Pro Bowl, while gathering Second-Team All-Pro honors from AP...also received All-NFC recognition from UPI and Football News...part of O-line that allowed just 23 sacks (second lowest in NFL) for 112 yards in loss (lowest in NFL) ... offensive front registered 11 regular season games of permitting one sack or less, also helped pave way for Smith's second straight rushing title...not on active roster versus Redskins (9/7) and at Giants (9/13) in aftermath of contract holdout. 1991: Started all 16 games at center (plus two post-season contests) and graded out as one of team's top linemen on weekly basis...key figure on offensive line that produced NFL's top rusher (E. Smith, 1,563 yards)...centered line that surrendered one sack or less in eight games. 1990: In second season, became full-time starter for Cowboys...finished season with 16 starts, grading out as one of top linemen on offensive front. 1989: Saw action in all 16 games, starting final four games at center ... graded out as team's best lineman over

'96 Houston Oilers

four starts...became first rookie to start at center for Cowboys since Robert Shaw (1979)...drafted by Cowboys with first pick in third round (57th overall) in 1989...part of draft class that produced Troy Aikman, Daryl Johnston and Tony Tolbert.

COLLEGE: Four-year starter at University of Pittsburgh...earned First-Team All-America honors as senior ... also Outland Trophy finalist and Lombardi Award semifinalist...in addition to recognition on field, was two-time Academic All-America and one of 11 National Football Foundation and Hall of Fame scholar-athletes...slowed by ankle injury in junior campaign, missing only game of collegiate career...received Third Team All-America notice and made Football News Sophomore All-America Team... became starting guard for Pitt in third game of freshman year ... holds degree in communications.

PERSONAL: Single, resides in Houston, Texas...hobbies include music and reading...spokesman for Half Priced Books "Just Read" program with Cowboys' Daryl Johnston... attended Cathedral Prep (PA) High, lettering in football and was member of National Honor Society...named H.S. Football All-America by USA Today and Parade Magazine as senior...father, Marty, was teammate of Hall-of-Fame receiver Fred Biletnikoff on Eric Tech's 1960 H.S. football team., born Mark Matthew Stepnoski, Jan. 20, 1967, in Eric, Pennsylvania.

STEPNOSKI'S NFL STATISTICS Games/Starts (Playoffs): 1989 16 4, 1990 16 16, 1991, 16 16 (2/2) 1992 14 14 (3/3), 1993, 13/13, 1994, 16/16 (2/2), 1995, 16/16, Totals: 107/95 (p-total 7/7) **Tasper Strong** Wide Receiver 6' 1", 177 lbs., 1st Year College: Illinois Mt. Carmel (IL) H.S.: Acquired: FA in '95 Born: Aug. 28, 1972


PRO: Tough receiver with good size and hands...spent most of rookie season on Oilers' practice squad.

1995: Originally signed by Oilers on June 2...waived on Aug. 27 ... signed to team's practice squad on Aug. 30...signed to 53-man roster on Dec. 22...placed on inactive list at Bills (12/24).

**COLLEGE:** Finished career at Illinois with 67 receptions for 1,077 yards (16.1 avg.) and four TDs...started every game

at split end as senior and earned Coaches' Senior Contribution Award...caught personal-best 39 passes with two TDs while leading team in receiving yards (697) and average per catch (17.4)...had longest reception of career (52 yards). set career bests with six grabs for 116 yards versus Washington State...equalled catch mark with six against both Minnesota (81 yards) and Wisconsin (74


96 Houston Ollers



Oil Slicke

yards)...registered 13 receptions for 210 yards (16.2 avg.) and one TD in eight games as **junior**...caught at least one pass in every game played...started final seven games at split end...made 15 receptions for 188 yards (12.5 avg.) and one TD as **sophomore**...had game-winning, 25-yard TD grab in corner of end zone with 1:36 left in Purdue game...had five receptions for 55 yards in Holiday Bowl versus Hawaii...saw limited action at receiver as **freshman**...redshirted in '90...leisure studies/program management major.

**PERSONAL:** Single, resides in Chicago, Illinois during off-scason...All-Catholic League selection at Mt. Carmel (IL) High...won back-to-back state championships as junior and senior...caught 24 passes for 361 yards and two TDs as senior...uncles Othello Strong and Theodore Strong, Jr. were original members of Harlem Globetrotters basketball team...born Jasper Jamal Strong, Aug. 28, 1972, in Chicago, Illinois.



**PRO:** Tough, explosive runner with great balance...rushing total (947 yards) was second-highest rookie mark in Oiler annals (#1

Earl Campbell, 1,450 in '78)...one of 19 players in AFC to finish with 1,000 or more combined yards from scrimmage (1,151 total; r-947, p-204)...has two 100yard rushing games.

1995: Started ten games, leading team in rushing yards and rushing TDs...was also fourth on team in receptions...finished seventh in AFC in rushing...with runs of 43 and 74 yards in '95, became first back to have two carries of 35 yards or longer in one season since Earl Campbell in '83 (42 vs. Lions, 11/13: 35 vs. Dolphins, 12/4)...saw action in first NFL game at Jaguars (9/3), rushing for 47 yards on six carries (7.8 avg.) with long of 32...first rush was 8-yarder in first quarter...also caught first pass (0 yards)...versus Steelers (9/10), recorded 6-yard score for first NFL rushing TD ... also had three kickoff returns for 48 yards (long of 23) ... made first start versus Browns (9/17) and rushed for 26 yards on 14 carries...also caught two passes for



32 yards, including 19-yard screen pass...rushed for one score and caught first TD pass (8 yards) at Bengals (9/24) for first multi-TD game of career...caught season-best eight passes for 53 yards, including 17-yard TD reception versus Jaguars (10/1)...recorded first 100-yard rushing performance at Browns (11/5), gaining 108 yards on 17 carries (6.4 avg.) with long of 43...made start at RB versus Broncos (11/26) and raced 74 yards for TD on first carry of game...longest run from scrimmage since 80-yarder by Larry Mori-

'96 Houston Oilers 118

arty versus Raiders in '83 (9/11)...that was 23 different running backs or fullbacks and 4,640 carries between two runs...finished with 13 rushes for 104 yards (8.0 avg.) and one TD...rushed for 80 yards and two TDs (4 and 7 yards) on 24 carries at Bills (12/24)...was second multi-TD game of season and first time with two rushing scores...drafted by Oilers in third round in '95 (89th overall) with pick obtained from Vikings in trade for QB Warren Moon.

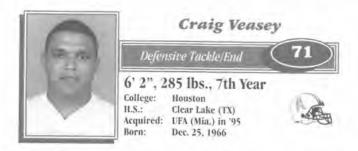
COLLEGE: Playing in (1) games (17 starts) over four-year collegiate career at Texas A&M finished fourth on Aggies' all-time rushing list with 3,014 yards on 604 carries (5.0 avg.)...equaled Darren Lewis' school career record with 45 total TDs (41 rush, 4 rec.)...made 38 receptions for 380 yards...played in three post-season games (1 start) with 79 yards and one TD on 31 rushes...fulltime starter as senior, rushing for 868 yards and 12 TDs on 199 carries (4.4 avg.)...had career-best 17 catches for 235 yards and four TDs...led Aggies in scoring with 96 points...ran for 124 yards and two scores in win over Texas Tech...amassed 136 yards and hauled in 60-yard TD pass to give Aggies 7-0 win over Rice ... carried 18 times for 134 yards and two TDs (57 and 35 yards), while catching 25-yard scoring pass versus SMU ... named First-Team All-Southwest Conference as junior, posting career-best 996 yards on 191 carries...equaled personal mark of 13 rushing TDs...yardage ranked ninth best on season charts, while TD total was seventh highest in Aggie annals, also had 11 receptions for 72 yards, named SWC Offensive Player of Week with 201 yards (9thbest Aggie total) on 25 tries and 80-yard TD (10th longest in school annals) in opening game versus LSU, added another 107 yards and three TDs in victory over Missouri., despite only starting season finale versus Texas, rushed for 856 yards and 13 scores on 154 attempts as sophomore earned Second-Team All-SWC honors. added 54 yards on eight catches...named SWC Offensive Player of Week by AP for 179-yard effort versus Texas Tech. ...given Chevrolet MVP of Game with 116 yards on nine attempts, including 84-yard TD run (6th longest in A&M history) versus Baylor, had three TDs versus SMU and Texas...gained 294 yards on 60 carries with three TDs as freshman ... also had pair of catches for 19 yards...had 84 yards and TD on 12 rushes in college debut.. majored in kinesiology.

**PERSONAL:** Single, splits time between Groveton and Houston, Texas in off-season...enjoys fishing...member of Aggie Athletes Involved (AAI), working in community during college...First-Team All-America selection by Super Prep and Blue Chip at Groveton (TX) High...rated 13th best prospect in country by Super Prep...led team to pair of Class 2A state titles...gained 8,441 yards (3rd best in national H.S. history) with 115 total TDs...rushed for 3,701 yards as senior...also lettered in track...had 45 TDs in college (96 pts.) and one score in Cotton Bowl for total of 161 total touchdowns dating back to career at Groveton High...that's 966 points scored since first play in high school through final game of college career...born Rodney Dejuane Thomas, March 30, 1973, in Trinity, Texas.

			SHING			
	(2	Regular Se	ason, 0 Play	yoffs)		
Date	Opponent	Rec.	Yds.	Avg.	LG	TD
11.5/95	ar Cleveland	17	108	.6.4	13.	10
11 26 95	DENVER	14	111.0	8.0	7.91	

96 Houston Oilers 119

			Ru	shing				Ree	eiving		
Year Team	G/S	Att.	Yds.	Avg.	LG	TD	Rec.	Yds.			TD
1995 Hou.	16 16	251	947	3.8	791	5	39	201	5.2	19	1
Totals	16/10	251	947	3.8	74t	5	39	204	5.2	19	2
Playoffs	0/0	0	0	0.0	0	0	0	0	0.0	0	0
			К	ckoff	Retu	rns					
Year Team		No.		Yds.		A	vg.	1	LG		TD
1995 Hou		3		-18		1	6,0		25		0
Totals		3		48		10	5.0		23		0
Playoffs		0		0		(	0.0		0		0



**PRO:** Versatile lineman...can play both defensive end and tackle...saw action with Oilers in '92 and '93 before rejoining Dolphins...started pro career with Steelers (1990-91).

**1995:** Saw action at all four defensive line positions with pair of starts at DT...placed on inactive list versus Steelers (9/10)...saw time at both tackle positions at Bears (10/22), notching pair of solo stops and one pass defensed...with injuries at DE, saw action at both end positions as well as at DT versus Bengals (11/12)...made fourth career start versus Jets (12/17), replacing Glenn Montgomery (inactive, shoulder) at RDT...finished with pair of solo tackles...start at

Oit Stiecks Single-Game Highs Most Total Tackles 5 (twice), vs. Buston (11/24/91), vs. Buffalo (12/19/93), Most Solo Tackles 9 vs. Houston (11/24/91) Most Sacks 1 (six times), last vs. Detroit (12/25/94)

RDT at Bills (12/24) and had season-high four tackles (1 solo). 1994: Played in 12 games for Dolphins with one start at Green Bay (9/11)...recorded season high for sacks while picking up first career interception (7-yard return) vs. Packers (9/11)...saw action in both of Miami's playoff games and had two solo tackles. 1993: Originally joined Dolphins as free agent on March 17 ... waived on Aug. 30. and claimed by Oilers on Aug. 31...saw limited action at Saints (9/5) and was inactive versus Chiefs (9/12)...waived by Houston on Sept. 14 and re-signed by Miami on Sept. 15...played in 14 games for Dolphins, posting two tackles in debut at Bills (9/26)...registered sack against Giants (12/5)...had season-high five tackles (3 solo) versus Bills (12/19)...recorded three tackles and sack at Chargers (12/27). 1992: Released on final roster cut by Steelers and signed by Oilers on Sept. 2...appeared in four games at DE with Houston, registering a solo stop versus Chargers (9/27) ... waived on Oct. 24 and claimed by Patriots...did not see game action in New England and released on Oct. 30. 1991: Set personal highs in total and solo tackles in second season with Steelers...made two starts at

96 Houston Oilers


DT, both against Oilers (11/24 and 12/8)...recorded sack at Colts (10/6)...posted season-high five tackles (4 solo) and sack versus Oilers (11/24). **1990:** Placed on Steelers' injured reserve for first six games of rookie season after being poked in eye prior to preseason contest with Eagles (9/1)...activated from IR on Oct. 13...has season-best four tackles at Oilers (12/30)...drafted by Steelers in third round (81st overall) in 1990.

**COLLEGE:** Three-year starter at Houston...had 18.5 sacks over collegiate career...First-Team All-America and All-SWC selection as *senior*...had 85 tackles, 13 sacks and four fumble recoveries...made eight starts at defensive end as *junior*...registered 41 tackles and 1.5 sacks before injuring leg...shared team lead with four sacks as *sophomore*...majored in radio/television.

**PERSONAL:** Married to Julie (5/8/93), couple resides in Houston, Texas with daughter, Meghan Noelle (1/30/94)...,selected as Parade All-America at Clear Lake (Texas) High...born Anthony Craig Veasey, Dec. 25, 1966, in Houston, Texas.

	Team	G/S	So	1		st.	To	Int	Sacks	ED	EE	INT	V.de.	PD
rear	ream	6/3	30	10	/5.3	SL.	10	LAD	Sacas	IN		174.1	145.	
1990	Pitt.	10.0	5	(0)	- 4	(0)	-9	(0)	0.0	1	0	- 10	0	-1
1991	Pitt.	13.2	13	(0)	- 1)	(0)	22	(0)	2.0	0	0	U.	- 0.	1.1
1992	Hou	1.0	1	(0)	0	$(\Pi)$	1	(0)	0.0	0	0	0	0	1
1993	Ho. Mi	15.0	12	(0)	8	(0)	20	(0)	2.0	0	0	0	0	1
1004	Mia.	12/1	0	(10)	111	(0)	12	(0)	25	- 0	- E	1	-1	
1995	Hou	15/2	1.4	(11)	.4	(0)	17	(0)	0.0	0	0	.0	0	1
Tota	Is	69/5	56	(0)	25	(0)	81	(0)	6.5	1	1	1	7	4
Playe	offs	2/0	2	(0)	0	(0)	2	(0)	0.0	0	0	0	0	. 0





Single-Game Highs

Most Total Tackles

6 vs. N.Y. Jets (12/17/95) Most Solo Tackles

a (twice).

vs. Detroit (12/10/95).

vs. N.Y. Jets (12/17/95)

Most Sacks

E5 vs. N.Y. Jets (12/17/95)

PRO: Strong player with great explosiveness...possesses ability to play both defensive tackle or end...was first Oilers' defensive lineman to earn All-Rookie honors since Ray Childress in '85.

**1995:** Started nine games at LDT, finishing with third-highest tackle total among defensive linemen...also saw action at RDT...received All-Rookie accolades from Pro Football Weekly/PFWA, College and Pro Football Newsweekly and Football News...saw time at RDT in first NFL game at Jaguars (9/3), picking up assisted tack-le...made first NFL start at Bears (10/22), replacing Ray Childress (inactive, shoulder) at LDT...racked up three tackles and

first career forced fumble (recovered by CB Cris Dishman), which led to 39-yard Al Del Greco field goal...versus Buccaneers (10/29), recorded first career sack by dropping QB Trent Dilfer for 9-yard


96 Houston Oilers, 121

loss in third quarter...started at LDT versus Lions (12/10) and had five tackles (season-high 4 solo), including stop for 2-yard loss on RB Barry Sanders...collected first multi-sack game of career versus Jets (12/17), recording 1.5 sacks for 11.5 yards in losses...added season-high six tackles (4 solo - tied season high)...left game with torn cartilage in left knee and did not return...placed on inactive at Bills (12/24)...had arthroscope to repair damage to knee (1/11/96)...drafted by Oilers in fifth round (159th overall) in 1995 with choice received from New England Patriots for loss of DT Tim Roberts.

**COLLEGE:** Finished collegiate career at Auburn after stint at Hinds J.C. (Raymond, MS)...had 1-18 tackles (94 solo) and 15 sacks in two seasons with Auburn...Second-Team All-Southeastern Conference selection as **senior**...led Tigers in sacks with 11 for 69 yards in losses...was second among defensive linemen in tackles. posting 87 stops (56 solo) with nine behind line of scrimmage...recorded ten hits (7 solo) and two sacks versus Mississippi...credited with 12 tackles (8 solo) and pair of sacks versus Florida...started five games as **junior** at Auburn, recording 61 stops (38 solo) with six for losses...had five sacks, two fumble recoveries and career-best four passes batted down...had season-high eight tackles, one sack and fumble recovery versus LSU...equalled eight stops against Mississippi...collected 80 tackles (50 solo) and 11 sacks...majored in education.

**PERSONAL:** Single, resides in Lavonia, Georgia during off-scason...hobbies include fishing and hunting...would like to coach H.S. football after playing career...All-State selection at Franklin Academy (GA)...had ten sacks as senior...also lettered in track and baseball...raised in Lavonia (GA)...born Gary Lamar Walker, Feb. 28, 1973, in Royston, Georgia.

								1715					
Year Te	am G/S	Se	olo	A	ist.	To	tal	Sacks	FR	FF	INT	Vds.	PD
1995 Ho	0 15/9	22	(0)	10	$(\Omega)$	32	(0)	2.5	11	1	0	0	0
Totals	15/9		(0)		(0)	32	(0)	2.5	0	1	0	0	0
Playoffs () special			(0)	0	(0)	0	(0)	0.0	0	0	0	0	0



**PRO:** Powerful hitter who always gives tremendous effort...excellent special teams player with knack for getting to football...played fullback in Oilers' short-yardage package as rookie...Oilers' Ed Block Courage Award recipient for '95, returning to play in all 16 games after suffering complete ACI. ligament rupture.

**1995:** Set season highs in total and solo tackles, while finishing tenth on team in stops...replaced Micheal Barrow at MI.B in fourth quarter versus Steelers (9/10) and had one assisted tackle...with injuries to Al Smith (out for season, foot) and Barrow (knee), made

96 Houston Oilers

second start of career versus Browns (9/17)...led team in tackles from MLB position with seven stops (2 solo)...at Bengals (9/24), forced fumble on scramble by QB Jeff Blake (ball out of bounds) for first FF of career...made fourth consecutive start at MLB at Vikings (10/8) and finished second on team in tackles with career-best nine stops (career-high 7 solo)...also registered first NFL sack by dropping QB Warren Moon for 8-yard loss...at Chiefs (11/19), credited with kickoff return for loss of 3 yards...made sixth start of career versus Jets (12/17), as



Oilers opened game defensively with four LBs and three DBs. 1994: Saw action in every game, primarily as extra linebacker against run and on special teams...finished season as team's second-leading tackler on special teams with 11 stops (10 solo)...also saw action at fullback, blocking on short-yardage situations...took snaps as extra linebacker in running situations against Bengals (11/25) and teamed with S Blaine Bishop to stop RB Derrick Fenner short on fourth-and-one play...also saw first action at fullback. leading way for RB Gary Brown on second quarter TD run (1 yard) versus Bengals...in Raiders' game (10/30), recovered fumble on Oilers' 2-yard line after RB Harvey Williams lost exchange from QB Jeff Hostetler., made first career start against Steelers (11/6) as Oilers began game with four LBs and three DBs. had season-best three ST tackles (all solo) at Bengals (11/13)...picked up season-high five tackles (3 solo) from LB position versus Giant (11/21)...left season finale versus Jets (12/24) in second quarter after suffering knee (left) injury on kickoff coverage underwent surgery (1/13/95) on left knee to repair ligament and cartilage damage...drafted with Oilers' compensatory selection in sixth round (194th overall) in 1994.

COLLEGE: Set school and conference tackling record during fouryear career at UTEP., ended up with 566 tackles (393 solo) to go with 12 sacks, six fumble recoveries, four forced lumbles, four INTs and 12 passes defensed...named First-Team All-WAC three successive years. First-Team All-America selection as senior while also earning First-Team All-WAC honors and being named that conference's Defensive Player of Year...as team captain, started all 11 games at RILB., contributed career-best 151 tackles (99 solo), three forced fumbles and pair of interceptions...national player of week with 26 tackles (16 solo), one interception and forced fumble against UNLV ... in junior campaign, earned First-Team All-WAC accolades with 138 total hits (108 solo) and pair of sacks...named Sports Illustrated and WAC Player of Week against Tulsa with 16 tackles and blocked punt (own recovery in end zone for TD)...closed season with 22 tackles and sack against Fresno State. .sophomore honors included First-Team All-WAC and Honorable Mention All-America...had 148 tackles (94 solo), four fumble recoveries and four QB drops ... in on 17 tackles versus New Mexico State and 13 against Hawaii...in season finale against Louisiana Tech, had 15 stops, sack and fumble recovery. freshman All-America with 129 tackles (92 solo) plus career-high six sacks...also named Second-Team All-WAC and was conference's Newcomer of Year...contributed 14 total hits versus Sam Houston State, 12 plus sack versus New Mexico and 15 against Air Force...redshirted in 1989...majored in graphic design.

**PERSONAL:** Single, spends off-season in Fort Worth, Texas., donates time working with mentally handicapped children in Tarrant County, Texas., hobbies include card collecting and drawing...lists favorite movies as "The Crow" and "Blazing Saddles" and favorite TV shows as "Seinfeld." "Roseanne" and "Family Matters"...enjoys listening to Toni Braxton...attended Everman High in Everman.

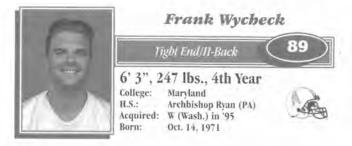
96 Houston Oilers

Texas, lettering in football and track...born Barron Winfred Wortham, Nov. 1, 1969, in Fort Worth, Texas.

Ycar	Team	G/S	Solo	Ass	st.	Total	Sacks	FR	FF	INT	Yds.	PD
	Hou.	10/1	15 (10) 23 (9)	15	(0) (D)	22 (11) 38 (10)		1	0	10 24	0	0
Total	a	32/6 0	38(19) 0 (0)	22	A.24	60(21) 0 (0)	1.0	1	1	0	0	1

# ADDITIONAL STATISTICS

Kickoff Returns: 1 for -3 yards at Kansas City 11/19/95



**PRO:** Versatile player who has seen action at TE. H-back and FB over career...spent first two NFI. campaigns with Washington Redskins (1995-94).

1995: Claimed by Oilers off waivers from Redskins on Aug. 18...started ten games, seeing time at TE, H-Back and FB...recorded more receptions (40) and yards (471) in '95 than over total of past two years (1993-94 totals: 23 rec. for 168 yds.)...finished third on team in receiving...scored first rushing TD of career at Bears (10/22) on 1-yard dive from fullback position in I-formation... started in two-tight end set at Chiefs (11/19) and set single-game career high in receptions with five for 44 yards ... versus Lions (12/10), tied career high with five catches for 71 yards, including long of 30 ... started at H-back position at Bills (12/24), but

Oct Stiebs Single-Game Highs Most Receptions 5 (three time) at Kansas Gity (11:19:95), is. Detroit (12:10:95), at Buffalo (12:24:95) Most Receiving Yards 72 at Buffalo (12:24:95) Longest Reception 56t at Buffalo (12:24:95) Most TO Receptions 1 (twice), is. Datlas (10:2:94), at Buffalo (12:24:95)

saw most of action at TE...tied career high with five catches for career-best 72 yards, including career-long 36-yard TD reception. 1994: Moved to fullback for Redskins, playing in nine games with one start...added four stops (2 solo) on special teams...made lone start of season at FB versus Cowboys (10/2) and pulled in Heath Shuler's first NFL TD pass (8 yards)...had 20-yard catch versus Cardinals (10/16), had highest reception total of season at Cowboys (11/20), grabbing three passes for 13 yards. 1993: Saw action in nine games with seven starts as rookie TE...out of lineup until week seven due to concussion suffered in Redskins' preseason finale ... in NFL debut on Monday Night against Bills (11/1), made first career start and caught one pass for 11 yards. followed with four receptions for 31 yards versus Colts (11/7) ... hauled in pair of passes for 34 yards versus Eagles (11/28), including long of 20...originally drafted by Redskins in sixth round (160th overall) in 1993. 96 Houston Oilers

**COLLEGE:** Forfeited year of eligibility to enter NFL draft after tight end position was phased out of Maryland's "Run 'N Shoot" offense...still finished collegiate career as Terrapins' all-time leading receiver with 134 catches...as redshirt **senior**, became Terps' career receiving leader with 6-yard grab with 0:06 left versus North Carolina State...from H-back position, gained 102 yards on 19 carries with two TDs against North Carolina...closed out career with personal-best 162 yards and one TD on 30 carries in 53-23 win over Clemson...set school season record with 58 catches for 509 yards as **freshman**...also set Terps' game record with 14 receptions against Virginia Tech...criminal justice major.

**PERSONAL:** Single, resides in Ashburn, Virginia during off-scason...two-time All-Catholic and First-Team All-City selection at Archbishop Ryan (Philadelphia, PA) High...All-Scholastic choice in H.S. over last two years...as senior captain, helped lead team to Catholic League title...also lettered basketball and baseball...born Frank Wycheck, Oct. 14, 1971, in Philadelphia, Pennsylvania.

			Receiving					Rushing				
Year	Team	G/S	Rec.	Yds.	Avg.	LG	TD	Att.	Yds.	Avg.	LG	TD
1993	Wash.	9/7	16	113	7.1	20	Ū.	0	0	0.0	0	0
1994	Wash.	9/1	7	55	7.9	.20	1	0	0	0.0	0	0
1995	Hou.	16/10	90	471	11.8	361	1	1	1	1.0	11	1
Totals Playoffs		34/18	63	639	10.1	36t	2	1	1	1.0	1t	1
		0/0	0	0	0.0	0	0		0	0.0	0	0

# Special Teams/Return Tackles: 5-0-5 in 1995, 2-2-4 in 1994, 0-0-0 in 1995 for total of "-2-9 (p-total of 0-0-0) Kickoff Returns: 4 for 84 yards with long of 43 in 1994.

Fumbles Recovered: 1 in 1995



'96 Houston Oiler 125

HALL OF FAME OILERS

Four former Oilers have achieved the ultimate honor in their sport-induction into the Pro Football Hall of Fame in Canton,

Ohio. The distinguished foursome includes George Blanda (inducted in 1981), Ken Houston (inducted in 1986), Earl Campbell (inducted in 1991) and Charlie Joiner (inducted in 1996).

Blanda played quarterback and was the placekicker for the Oilers from 1960-66 during an NFL-record 26-year career (Bears 1949, Colts 1950, Bears 1950-58, Raiders 1967-75). His NFL career records include most games (340), most points (2,002), most PATs (943) and second in most field goals (335). As an Oiler, Blanda led the team to back-toback AFL championships in '60 and '61. He was the team's lead-



ing passer and scorer in each of his seven Oiler seasons. Blanda's 36 touchdown passes in 1961 stood as an NFL record for 23 years.



Included among his Oiler records are most points (596) and most PATs (299).

Houston is considered one of the finest safeties in NFL history. Originally a ninth round draft choice from Prairie View (threetime national champions), he played 14 seasons, including 1967-72 for the Oilers and 1973-80 for the Redskins. He finished his career with 49 interceptions before retiring to pursue a coaching career. In 14 seasons, Houston achieved Pro Bowl status an amazing 12 consecutive times (1968-69 AFL, 1970-79 NFL), including five selections as an Oiler and seven as a Redskin. At one

point in his career, Houston played in 183 consecutive games. He still holds NFL records for most interceptions returned for a touch-

down in a career (9), in a season (4, 1971), and in a game (tied-2, vs. San Diego 12/19/71).

Campbell came to Houston as the first player selected in the 1978 NFL draft after having won the 1977 Heisman Trophy at the University of Texas (he was later selected as the Southwest Conference's Offensive Player of the Decade for the 1970's). Campbell played eight NFL seasons (6 1/2 for Houston, 1 1/2 for New Orleans) from 1978-85 and ranked as the seventh leading rusher in league history with 9,407 yards. In addition, he was eighth alltime in NFL annals in both rushing touchdowns (74) and at-



96 Houston Oilers 126

tempts (2,187). Known as "The Tyler Rose," he led the league in rushing in each of his first three seasons, winning the NFL's Most Valuable Player award in each of those years. Campbell's string of four consecutive 1,000-yard seasons, beginning with his rookie year, was interrupted by the strike-shortened nine-game season in 1982. However, he posted his fifth 1,000-yard effort the following season. During his career, Campbell was selected to five Pro Bowls (1978-81, 1983). Campbell holds virtually every Oiler rushing record including most yards in a career (8.574) and in a season (1,934 in '80). His 19 rushing touchdowns in 1979 was the third highest single-season total in NFL history while that 1,934 yards in '80 was also the third best in the league record book. One of Campbell's highest honors occurred when he was officially designated as a Texas Legend by the State Legislature. Davy Crockett, Sam Hous-

ton and Stephen F. Austin are the only others to achieve that highranking honor, and Campbell is the only designee in this century.

Joiner began his 18-year career (1969-86) as a fourth-round draft choice of the Oilers in 1969. He recorded 82 receptions for 1,480 yards and 12 touchdowns before moving on to the Cincinnati Bengals in a trade during the 1972 season. Joiner was then traded to the San Diego Chargers in 1976, and went on to collect 750 career receptions for 12,146 yards and 65 touchdowns. He stands fifth on the NFL's all-time list for receptions and receiving yards. As an Oiler, Joiner led the




1971 squad in receiving yards (681) and touchdown receptions (7). He was also the Oilers hig-play receiver in '71, recording five of the team's nine longest plays from scrimmage.

# **RETIRED JERSEYS**

In the 36-year history of the Houston Oilers, only four players have had the distinction of having their jersey number retired. That honor belongs only to #43, Jim Norton: #65, Elvin Bethea: #34. Earl Campbell; and #63, Mike Munchak.

Norton played nine seasons for the Oilers (1960-68) as a safety



and as a punter, establishing team records at both positions. As a rookie from the University of Idaho, Norton was a member of the Oilers' 1960 AFL Championship team. A four-time league all-star, he holds the Oiler record for most interceptions in a career with 45. Also an accomplished punter, Norton is tops in club history with 519 career punts for a 42.3-yard career average and a long kick of 79 yards (11/22/64 vs. Kansas City).

Bethea joined the Oilers in 1968 after an outstanding career at North Carolina A&T. He started at defensive end in the opener in '68 and didn't miss a game until breaking his arm in November.

'96 Houston Oilers 127

1977. That streak of 135 consecutive games played stands second in team history. An eighttime Pro Bowler (1970, 1972-76, 1978-80), Bethea also holds the Oiler records for most games played (210) and most seasons played (16, 1968-83). Bethea led the team in quarterback sacks six times, including a career-best mark of 17 in 1973. The Oilers honored him with an "Elvin Bethea Appreciation Night" on August 4, 1983.

Campbell, whose achievements are profiled in the "Hall of Fame Oilers" section on the previous page, was honored by having his number retired at ceremonies on August 13, 1987.



Munchak joined the Oilers as a first-round draft pick in '82 out of Penn State. He was the first offensive lineman taken in the entire



draft and the eighth overall selection. Munchak won the starting left guard position as a rookie and went on to play in 12 campaigns (1982-93) and 159 games (156 starts) for the Oilers. He is third on the team's all-time list for seasons played and ranks fifth in games played. Munchak became a fixture on an offensive line that helped the Oilers to seven consecutive playoff appearances (1987-93). One of the premier guards in the National Football League, Munchak was selected to NFL's "Team of the Decade" for the 1980's and was chosen in 1989 to Oilers' 30th Anniversary "Dream Team." He also holds the Oiler record for Pro Bowl selections with nine (seven as starter).

Munchak announced his retirement on July 21, 1994, and on the same day, K.S. "Bud" Adams, Jr. announced that jersey #63 would

96 Houston Oilers

be retired on "Mike Munchak Appreciation Day" on Nov. 6, 1994.


Norton, Bethea, Campbell and Munchak's jerseys are permanently displayed at the team's training facility and serve as a constant reminder of their tremendous contributions to the community and to the team.

Campbell was honored by having his number #34 retired at ceremonies on August 13, 1987.





1996 DRAFT RECAP								
Rd.	No.	Player	Pos.	Ht.	Wt.	Birth- date	College	
1	14	Eddie George	RB	6-5	232	9/24/73	Ohio State	
2a	58	Bryant Mix	DT/DE	6.3	301	7/28/72	Alcorn State	
2b	-18	lason Layman	TG	6-5	306	7/29/73	Tennessee	
3	74	Terry Killens	LB	6-1	232	3/24/74	Penn State	
4a	107	Kendrick Burton	DE	6-5	288	9/7/73	Alabama	
ib.	109	Jon Runyan	T	6-7	308	11/27/73	Michigan	
5	113	Rayna Stewart	S/CB	5-10	192	6/18/73	N Arizona	
6	177	Anthony Dorsett	CB	5-11	203	9/14/73	Pittsburgh	
7	218	Mike Archie	RB	5-8	205	10/14/72	Penn State	



**COLLEGE:** Drafted with choice acquired from Seattle Seahawks for DT Glenn Montgomery...recipient of Heisman Trophy in '95, given

to top player in college football ... powerfully built runner with great stamina and leg drive ... effective receiver out of backfield...despite only two years in starting lineup, ranked second on Ohio State's alltime rushing list with 3,768 yards on 683 carries (Archie Griffin 5,589 yds., 1972-75)...44 career rushing touchdowns rank third in OSU annals (Pete Johnson 56, 1973-76; Keith Byars 46, 1982-85)...in 45 regular season games, had 3,578 yards and 43 TDs on 643 carries...added 60 receptions for 516 yards and one score...totaled 40 rushes for 190 yards and one score, while catching three passes for 19 yards in three bowl appearances...won Heisman Trophy and Doak Walker Award (premier running back in country) as senior ... unanimous First-

Heisman Oilers Became fourth Heisman Trophy winner to be drafted by Houston, joining running backs Billy Cannon, Earl Campbell and Mike Rozier. Cannon joined Oilers from LSU as team's first-ever draft choice on Nov. 22, 1959. Oilers moved into first overall position of '78 draft to nab Campbell from University of Texas. Rozier was selected in first round of 'S-i Supplemental Draft of USFL players


Oil Slicks

Team All-America choice...First-Team All-Big Ten selection as well as Offensive Player of Year...led country in scoring during regular season (12.1 pts. per game)...ranked fifth in nation in rushing (152.17 yds. per game) and fourth in all-purpose yardage (185.42 yds. per game)...set school record for rushing yards with 1,927 on 328 attempts (5.9 avg.)...attempts were second highest total behind Byars (336 in 1984)...25 total TDs (24 rush, 1 rec.) ranked second only to Johnson's 26 (25 rush, 1 rec.)...ran for over 100 yards in each of final 12 games, breaking mark of 11 consecutive by Griffin (1973-74)...also during regular season, set career highs in receptions (44), receiving yards (399) and TD receptions (1)...finished with 13 starts, including bowl game... carried 36 times for 212 yards and two scores in 30-20 win over Washington...picked up 207 yards and pair of TDs on 32 runs against Notre Dame...had three rushing TDs (1, 1, 51 yds.) in 27-16 victory over Wisconsin...followed with four scores (3, 9, 10, 3 yds.) in triumph over Iowa...four TDs were most by Buckeye since Byars scored five versus Illinois in

96 Houston Ollers 130

'84 recorded third-longest run from scrimmage in school history with 87-yard TD run against Minnesota...set OSU game record with 314 yards on 36 attempts with 64 and 73-yard scores versus Illinois...also had 13-yard TD reception...topped previous high of 274 yards set by Byars versus Illinois in '84...closed out collegiate career with 25 carries for 101 yards and one TD, while making three catches for 19 yards versus Tennessee in Citrus Bowl...led team in rushing as junior with seventh highest total in team history (1.442 yds.)...finished with 261 carries for 1,353 yards and 12 TDs in 12 regular season starts...added 15 carries for 89 yards in Citrus Bowl...276 total attempts ranked third on OSU's season chart...also caught 16 passes for 117 yards...crossed century mark in rushing eight times and had at least one TD in 10 games ... amassed 206 yards on 39 tries, including 6-yard score to give Buckeyes 17-15 decision over Northwestern...had 29 carries for 219 yards and 76yard TD in 23-7 defeat of Michigan State...marked first time in OSU history that one player rushed for over 200 yards twice in one season...76-yarder was fifth-longest carry in school records...reserve tailback as sophomore, seeing action in every game but Michigan contest...finished season with 42 rushes for 223 yards and three TDs...scored on pair of 1-yard runs versus Pittsburgh ...came off bench to carry 11 times for season-high 96 yards, including 1-yard TD in 45-24 victory over Purdue...played in Holiday Bowl but did not have any carries...appeared in every regular season game as freshman, missing Citrus Bowl with bruised shoulder, saw action at both tailback and fullback, carrying 37 times for 176 yards and five TDs., first rush was 3-yard gain versus Louisville...picked up first-career TD (1 yard) against Bowling Green...had three scores (1, 1, 2 yards) versus Syracuse and rushed for 97 yards versus Northwestern...majored in pre-landscape architecture.

**PERSONAL:** Single, spends time in Philadelphia, PA., rushed for 2,572 yards with 32 TDs at Fork Union (VA) Military Academy., gained 1,372 yards and 15 scores while serving as team captain in final season...won state titles in high and low hurdles as senior...attended Abington (Philadelphia, PA) High before transferring to Fork Union after sophomore year...born Edward Nathan George, Sept. 24, 1973, in Philadelphia, Pennsylvania.



COLLEGE: Powerful pass rusher with explosive initial burst...has seen action at both defensive tackle and end...began at Northwest Mississippi (Senatobia, MS) Community College before moving on to Alcorn State...finished collegiate career with 60.5 sacks for 248 yards in losses...started 40 of 44 games, collecting 375 tackles (206 solo), seven passes defensed, nine forced fumbles and five recoveries...First-Team All-Southwestern Athletic Conference selection as senior...lined up at right defensive end. recording 52 tackles (35 solo), 8.5 sacks for 51 yards in losses and one forced fumble...posted eight stops (6 solo) and five sacks in 21-10 win over Texas Southern, followed with four solo tackles, 2.5 sacks and one forced fumble against Arkansas-Pine Bluff,...had 11 tackles (7 solo) Versus Samford earned First-Team All-SWAC honors as

96 Houston Oilers 131

junior...manned right defensive tackle position in first year with Braves...set school record with 13 sacks for 69 yards in losses...finished third on team in tackles with 95 stops (54 solo), including five hits (4 solo) versus Youngstown State in opening round of NCAA Division I-AA playoffs...also recovered fumble in playoff game...regular season stats also included pair of forced fumbles and one pass defensed...recorded pair of sacks versus Tennessee-Chattanooga and



Alabama State...posted 15 tackles (7 solo) and 3.5 sacks versus Texas Southern...had 14 stops (9 solo) in 41-37 defeat of Southern University...suffered neck injury versus Samford and missed Troy State game...returned to earn SWAC Defensive Player of Week honors with 10 tackles (5 solo), three sacks and three QB pressures (including one that resulted in fumble) in 52-24 win over Jackson State...did not play in '93...led team to **JuCo** national title in second season at Northwest Mississippi...honored twice with Second-Team All-America...started 20 of 23 games over two-year J.C. career, recording 228 tackles (117 solo), 39 sacks for 128 yards in losses, six passes defensed, six forced fumbles and four recoveries...majored in health and physical education.

**PERSONAL:** Engaged to fiancee, Tonette Harris...resides in Water Valley, Mississippi...nicknamed "Big Mix" because of size...enjoys fishing and would like to coach H.S. football after career...All-State selection at Water Valley (MS) High...born Bryant Lee Mix, July 28, 1972, in Water Valley, Mississippi.



Jason Layman Tackle/Guard 66 6' 5", 306 lbs., Rookie College: Tennessee

H.S.: Sevier County (TN) Acquired: 2nd RD (B) in '96 (48th) Born: July 29, 1973

COLLEGE: Drafted with selection acquired from Atlanta through Oakland in exchange for swapping first-round positions with Raiders...intelligent player with excep-

Raiders...intelligent player with exceptional pass blocking skills...began collegiate career at defensive tackle before moving to offensive line...has seen action at center, guard and tackle...First-Team All-Southeastern choice as **senior**...started first five games at left tackle before shifting to left guard for rest of season...made 67 knockdowns while grading 84% for blocking consistency...provided superb pass protection as Vols set school season records with 250 completions on 391 attempts for 3.031 yards (previous highs: 231 of 366 for 2,813 yds. in '91)...had highest grade for blocking consistency with 90% and nine knock-



down blocks as offense amassed 521 yards in 49-31 victory over Arkansas...started entire **junior** season at left tackle, earning Second-Team All-SEC honors...part of offensive line that led way to

'96 Houston Oilers 132

Vols 414.6 total yards-per-game average...team also ranked 15th in nation with average of 231.2 rushing yards per game...graded 82.3% for blocking consistency while making 58 knockdown blocks...came up with seven knockdown blocks as team gained 665 total yards in 65-0 shutout of Vanderbilt...helped Vols pick up 499 yards of offense in Gator Bowl win over Virginia Tech ... moved from center to left tackle in fall drills as sophomore ... started every game and earned Second-Team All-America recognition...helped Vols set school season record of 31 touchdown passes while offense led conference with average of 480.5 yards per game...had five first-half knockdowns in first game at left tackle, including one to free Heath Shuler as Vol QB tossed 10-yard TD strike in 50-0 win over Louisiana Tech., executed perfect roll block to bring down LB Andre Royal and DE Jeremy Nunley and spring RB Charlie Garner for 73-yard TD jaunt that gave Vols 17-17 tie with Alabama...began freshman season as reserve defensive tackle but moved to offensive line early in year after injuries hit that unit...played in eight games, starting versus Vanderbilt, Kentucky and Boston College (Hall of Fame Bowl) at center...performed as reserve defensive tackle versus USC and Louisville in '91 before being granted medical redshirt due to hamstring pull...majored in psychology.

**PERSONAL:** Single, resides in Sevierville, Tennessee...enjoys golf, hunting and fishing...First-Team All-America selection at Sevier County (Sevierville, TN) High...H.S. nickname was Smokey Bears...was rated premier defensive lineman in country by Super Prep...unanimous First-Team All-State pick as senior, recording 60 tackles (46 solo) and eight sacks...led team to state playoffs three straight years...also lettered in track...born Jason Todd Layman, July 29, 1975, in Sevierville, Tennessee.



Terry Killens

6' 1", 232 lbs., Rookie College: Penn State H.S.: Purcell (OH) Acquired: 3rd RD in '96 (74th) Born: March 24, 1974

**COLLEGE:** Tough blitzing player with fine combination of aggressiveness, power and speed...played in 42 games at Penn State with

12 starts...career stats include 143 tackles (75 solo), 15 sacks for 134 yards in losses, 10 passes defensed, three fumbles recovered and one forced...Second-Team All-Big Ten Conference selection as *senior*...saw action at outside linebacker and left defensive end...started all 11 games, recording season highs for total tackles (62), solo tackles (32), sacks (11) and tackles for losses (13 for 88 yds, in losses)...also had first career forced fumble while recovering another...registered



seven tackles with 8-yard sack and pair of pass deflections in 24-23 decision over Texas Tech...named Big Ten Conference and Sports Illustrated Defensive Player of Week with seven tackles (6 solo), four sacks for 27 yards in losses, one forced fumble, and blocked punt with 25-yard return for TD in win over Indiana...had pair of sacks in Outback Bowl win over Auburn...played in every game as *junior*, starting versus Minnesota at right outside linebacker...fin-

96 Houston Oilers 133

ished with 42 tackles (17 solo), three sacks for 13 yards in losses, four passes defensed and one fumble recovery ...in only start of season against Golden Gophers, posted eight tackles, recovered one fumble and had 9-yard sack...had five tackles (4 solo) and one sack in 38-20 Rose Bowl win over Oregon...saw action in nine games as **sophomore**, missing Indiana and Ohio State contests with knee injury...season stats included 23 tackles (13 solo) and one sack for 12-yard loss...posted five tackles versus USC...recorded blocked punt and pair of solo stops against Rutgers...one of two true **freshman** to letter...played in every game, mostly on special teams...registered 16 tackles (13 solo) with one stop for 5-yard loss...majored in communications and broadcasting.

**PERSONAL:** Single, resides in Cincinnati, Ohio...dedicated senior season at Penn State to mother, who passed away in May '95 from cancer...All-City, All-District, All-Conference and All-Ohio selection while serving as team captain during three-year career at Purcell (Cincinnati, OH) High...was team's MVP as senior...born Terry Deleon Killens, March 24, 1974, in Cincinnati, Ohio.



Kendrick Burton

6' 5'', 288 lbs., Rookie College: Alabama H.S.: Hartselle (AL) Acquired: 4th RD (A) in '96 (107th) Born: Sept. 7, 1973

Defensive End

COLLEGE: Agile pass rusher who has good use of hands and spin move...has seen action at defensive end and tackle...overcame


injury problems early in collegiate career to record 46 tackles (31 solo), five sacks for 39 yards in losses and 17 QB pressures...lined up at left defensive end as *senior*, starting eight of 11 games...finished with 22 tackles (11 solo), two sacks and nine pressures...also blocked PAT in win over North Texas State...had seasonhigh five tackles with 7-yard sack and one pressure in 27-11 besting of N.C. State...posted 12-yard sack against Mississippi...saw action in every game as



**junior**, making starts versus Georgia (weakside defensive tackle) and Mississippi (strongside defensive end)...recorded 23 stops (19 solo), three sacks for 20 yards in losses, eight QB pressures and three passes defensed...had 4-yard sack versus Vanderbilt...pressured QB Eric Zeier to toss interception, preserving 29-28 decision over Georgia...registered pair of sacks for 16 yards in losses against LSU...played in first three games of **sophomore** season before suffering dislocated right knee versus Arkansas...sat out next four contests before returning for final five games...finished with one solo tackle, coming in 40-0 shutout of Southern Mississippi...did not play as **freshman** under NCAA Proposition 48 rules...majored in public relations.


**PERSONAL:** Single, resides in Hartselle, Alabama...enjoys fishing...First-Team All-America and All-State selection at Hartselle (AL) High...rated top defensive lineman in country by Super Prep magazine...posted 144 tackles (91 solo) and 23 sacks as senior...born Kendrick Duran Burton, Sept. 7, 1973, in Decatur, Alabama.

96 Houston Ollers 134




**COLLEGE:** Drafted with selection acquired from Oakland in exchange for swapping first-round positions with Raiders...entered

NFL draft with one year of eligibility left at Michigan...massive drive blocker with good mobility for size...three-year starter at tackle and guard...First-Team All-Big Ten Conference and Third-Team All-America selection as **junior**...started entire year at left tackle, posting 72 knockdowns and 87.3% grade for blocking consistency...held DE Simeon Rice at bay and registered seven knockdown blocks, including one that opened hole for RB Tim Biakabutuka's 35-yard TD run in 38-14 triumph over Illinois...had nine knockdowns as Wolverines exploded for



381 yards rushing in 31-23 defeat of Ohio State...recipient of Hugh Rader Award as **sophomore**, given to team's top offensive lineman...added Honorable Mention All-Big Ten honors...started in every game but two at left guard, missing lowa contest with sprained ankle and Holiday Bowl versus Colorado State with broken foot...helped offense amass 498 total yards in 45-23 win over Purdue...was **freshman** All-America and Second-Team All-Big Ten selection...moved into starting lineup at left tackle and remained for seven games...shifted to left guard for final four games. including Hall of Fame Bowl versus N.C. State...in first career start, led way for RB Tyrone Wheatley's Lyard TD run as offense rolled up 402 yards against. Notre Dame...redshirted in '92...enrolled in Division of Kinesiology, majoring in movement science.

**PERSONAL:** Single, resides in Flint, Michigan...First-Team All-Big Nine Conference selection on defense, adding Second-Team honors on offense at Carman-Ainsworth (Flint, MI) High...rated seventh on Detroit Press' Fab 50 List...also played at tight end...two-time All-Conference pick in basketball...also lettered in track, winning state Class A shot put title (61'6")...born Jon Daniel Runyan, Nov. 27, 1973, in Flint, Michigan.



**COLLEGE:** Versatile player known for aggressive hitting... has seen action at cornerback, safety and linebacker...played in 42 games

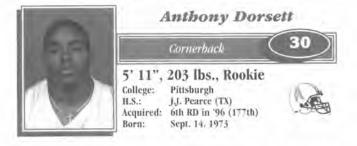
'96 Houston Oilers, 135

with 33 starts at Northern Arizona...finished with 154 tackles (102 solo), one sack, four interceptions and 40 passes defensed...also had three forced fumbles and two recoveries...special teams stats included 12 kickoff returns for 238 yards (19.8 avg.), one punt return for 40 yards and one blocked punt...also lettered twice on Lumberjacks' track team...candidate for Buck Buchanan Award as **senior**, given to top defensive player in Division 1-AA ranks...earned First-Team

Oct Steeds Scholar-Athlete Received degree in advertising in May of '95 from Northern Anzona. Currently working on master's degree in business administration while serving internship with NAU's marketing department.

All-America and All-Big Sky Conference honors...made 11 starts at left cornerback, recording 35 tackles (24 solo) with pair for 31 yards in losses...broke up career season-high 18 passes and intercepted one with 23-yard return...also forced and recovered fumble...held opponents to no receptions in five contests...opened season with blocked punt versus New Mexico ... registered six hits (3 solo) while batting away three passes in win over Cal-Sacramento...deflected three passes, posted three tackles and returned INT 23 yards in Idaho contest...had seven hits (4 solo) in 42-14 defeat of Idaho State...earned First-Team All-Big Sky Conference accolades as junior ... manned left cornerback position and saw action at free safety...started entire season, posting 46 tackles (36 solo), 17 passes defensed and career-best two INTs also forced one fumble...picked off pass, broke up another and registered four tackles (2 solo) in 59-21 win over Southern Utah State...added seasonhigh 13 tackles (10 solo) with one pass defensed in 35-21 decision over Eastern Washington...collected 5-yard INT return and three passes defensed versus Cal-Poly...played at left outside linebacker as sophomore...posted career season-best 51 tackles (32 solo), one sack, one INT and four passes defensed... also forced and recovered fumble...in first game since '91, recorded 10 tackles (6 solo), 9-yard sack, pair of stops for losses and one forced fumble in 31-27 win over Southern Utah State., had seven solo hits and picked off pass in corner of end zone in 23-9 besting of Cal-Northridge ... granted medical redshirt in '92 after arthroscopic knee surgery...saw action in 10 games as reserve right cornerback as freshman...finished with 22 stops (10 solo) and one pass defensed...made first career tackle in 22-15 win over Eastern New Mexico ... had seasonhigh seven tackles (3 solo) versus Idaho...majored in advertising.


**PERSONAL:** Married to Sonia (12/29/95), couple lives in Houston, Texas...All-Conference and All-League selection at Chatsworth (CA) High...was team captain, carning Most Iospirational and Most Valuable Defensive Player honors...saw action at defensive back and running back...named scholar-athlete...also lettered in track and basketball...born Rayna Cottrell Stewart, IL, June 18, 1973, in Oklahoma City, Oklahoma,



**COLLEGE:** Player with great combination of athletic ability, size and speed...came on in last two seasons at Pittsburgh, playing in 12.

96 Houston Oders

games with 17 starts. .finished collegiate career with 80 tackles (68 solo). 14 passes defensed, three interceptions, one sack and one fumble recovery. .also saw action at wide receiver...lettered twice on Panther track team...joined football teammates Dietrich Jells and Jay Jones on ix400-meter relay team that won Big East Outdoor Championship...also captured titles in 55-meter ICAAAA Indoor and 200-meter Big East Outdoor Finals...started entire season at right cornerback as **senior**...posted 32 tackles (28 solo), seven passes defensed and three



INTs...collected eight tackles and picked off two passes versus Ohio State...also had INT against Boston College...as **junior**, played in nine games with six starts at right cornerback...recorded seasonbest 35 tackles (28 solo) and seven passes defensed...missed Texas clash with hamstring injury...in first career start, posted four tackles with fumble recovery against Boston College...had eight stops (7 solo) with three pass break ups versus Miami before injuring ankle...sat out season finale against Rutgers...played in every contest as **sophomore**, seeing action mostly on special teams...began year as reserve cornerback, but was moved to wide receiver when injuries hit that unit...did not have any tackles or receptions...saw action in all 11 games as **freshman**, recording 15 tackles (12 solo)...had sack for 12-yard loss versus Minnesota...registered season-high six tackles (5 solo) against Maryland...redshirted in '91...majored in communications.

**PERSONAL:** Single, resides in Dallas, Texas...Honorable Mention All-District at J.J. Pearce (Dallas, TX) High...played at wide receiver and cornerback in senior season...attended Richland (Dallas, TX) High for first three years...also lettered in track...born Anthony Drew Dorsett, Jr., Sept. 14, 1973, in Aliquippa, Pennsylvanla.



Mike Archie

Running Back

5' 8", 205 lbs., Rookie College: Penn State H.S.: Sharon (PA) Acquired: 7th RD in '96 (218th) Born: Oct. 14, 1972

COLLEGE: Effective inside runner with good receiving skills out of backfield...also standout special teams player...including bowl

appearances, played in 48 games with 13 starts...rushed for 1,830 yards and 14 touchdowns on 328 carries...added 77 receptions for 582 yards and eight scores...special teams stats included 28 punt returns for 374 yards with one TD, and 12 kickoff returns for 260 yards...as senior, played in every game with eight starts...ranked second on team in rushing with 512 yards and one TD on 97 carries...also caught 21 passes for 141 yards with pair of scores...recorded 22-yard TD run versus Temple...had 93 yards on 11 tries against Rutgers...caught 16-yard TD '96 Houston Ollers



pass to give Lions 26-23 decision over Purdue...closed out collegiate career with five rushes for 41 yards, three punt returns for 30 yards and 8-yard scoring grab in Outback Bowl victory over Auburn...played behind Ki-Jana Carter at tailback as junior ... finished with 52 carries for 303 yards and five scores...added seasonbest 22 receptions for 215 yards and two TDs...including returns, averaged 9.2 yards every time touched ball...had 65 yards rushing on 6 tries with pair of scores (4, 35 yds.), two receptions for 25 yards and 70 yards on pair of kickoff returns in win over lowa...recorded 17-yard rushing TD and pulled in 15-yard scoring pass in 63-14 victory over Ohio State ... gained 126 combined yards and tossed 55-yard option pass for score in 59-31 triumph over Michigan State...Rose Bowl stats included three rushes for 16 yards and three catches for 29 yards...recorded career season-highs in rushes (132), yards (766) and scores (6) as sophomore ... tacked on 111 yards and two TDs on 18 catches...played in every game with starts versus Northwestern and Michigan State...carried 11 times for 120 yards, including 1-yard score in win over Maryland...gained 134 yards with 15 and 9-yard scores in victory over Illinois...followed with career-high 173 yards on 27 tries with pair of TDs (5, 23 yds.). and 4 receptions for 41 yards against Northwestern...yardage was most by Lion runner in regular season since Blair Thomas' 214 yards versus Notre Dame in '87...posted 69 yards on 13 carries in Citrus Bowl...was jack-of-all-trades as freshman, finishing as only PSU player to score on run, reception and return...posted 113 yards rushing and two scores on 24 attempts...added nine catches for 67 yards and one score...had 15-yard scoring grab in first game on offense...brought back punt return 62 yards for score against Pittsburgh...carried twice for 10 yards in Blockbuster Bowl...redshirted in '91...majored in hotel, restaurant and institutional management.

**PERSONAL:** Single, resides in Sharon, Pennsylvania...three-time All-Conference selection at Sharon (PA) High...named Pennsylvania Player of Year by USA Today as senior, adding All-State honors...Played in Pennsylvania-Maryland "Big 33" and Western Pennsylvania-Eastern Ohio All-Star games...born Michael Lamont Archie, Oct. 14, 1972, in Sharon, Pennsylvania.



'96 Houston Oiler.

138

1996 Draft Class ...

# ALL-TIME DRAFT

## 1960

First Selections: Peter Arena (G), Northwestern, Dick Bass (HB), College of Pacific William Bohler (T), St. Ambrose Larry Calwell (T), Louisville Billy Carmon (HB), Louisiana State: Doug Cline (LB), Clemson. DeJustice Coleman (HB), Blinois, Bob Cran-dall (HB), New Mexico, Cleatus Dramon (C), Hardin-Simmons, John Gremer (G), Blinois, George Herring (T), North Texas State. Don Hitt (C), Oklahoma State: Steve Johnson George Herring (1), North Texas State, Don Hitt (C), Oktanoma State, Stee Johnson (QII), Pepperdine, John Lands (F), Montana, Jacky Lee (QB), Cincinnati, Bruce Maher (HB), Detroit, Don Mattson (T), Southern California, Mike McGee (G), Duke, Hugh McIn-nis (E), Mississippi State. Max Messner (T), Cincinnati, George Mulholland (E), New Mesi-co State, Gary O'Steen (HB), Alabama Gene Prebola (E), Boston University (E), New Mesi-co State, Gary O'Steen (HB), Alabama Gene Prebola (E), Boston University (E), New Mesi-co State, Palmer tyle (T), Michigan State, William Roach (T), Texas Christian Robert Summy During (E), New Mesi-(E), Rutgers, Phillip Snowden (QB), Missouri, Don Underwood (T), McNeese State, Duane Whetstone (FB), George Washington, Bob White (FB), Ohio State, Maury Youmans (T). Syracuse.

Second Selections: Clair Branch (RB), Texas-Austin, Dave Chamberlain (HB), Miami (Ohio), Stan Fanning (DE), Idaho, Don Cochran (T), Alabama, Jim Glasgow (T), Jackson State, Dave Graham (E), Virginia, Bob Haas (HB), Missouri, Lowell Hughes (QB), Kerth (Onio) - Stat Fahming (ED), Virginia, Bob Haas (HB), Missouri, Lowell Hughes (QB), Kent State, Date Graham (E), Virginia, Bob Haas (HB), Missouri, Lowell Hughes (QB), Kent State, Date Johannson, (T), Augustana, Jim Marshall (DT). Ohio State: Ron Morrison (T), New Mexico, Jerry Muenniok (C), Texas-Austin, Paul Oglesby (T), UCLA, John Peppercoru (E), Kansas, Bob Peterson (C), Oregon, Bob Talamini (G), Kentucky, Bob Towns (E), Georgia, Bob Waaden (E), Auburn, Jim Welch (HB), Southern Methodist, Jim Wolff (HB), Panhandle A&M.

# 1961

Mike Ditka (E), Pittsburgh 2: Tom Goode (C), Mississippi State, 3: Walter Sugge (T), Mississippi State, 4: Robby Walden (HB), Georgia 5, Monte Lee (LB), Texas-Austin, 6: Jake Gibbs (QB), Mississippi, 7: Dick Reynolds (T), North Carolina State, 8: Houston Antwine (G), Southern Illimois, 9: Ratjb White (T), Bowling Green, 10: Charles Lee (C), Iowa 11 Robert Bird (G), Bowling Green, 12: Boh McLeod (D, Abilene Christian, 13: Gerald Hin-ton (G), Louistana Tech, 14: Jimmy King (T), Clemson, 15: Dennis Ferriter (C), Marquette, 16: Larry Wood (HB), Northwestern, 17: San Fewell (T), South Carolina, 18: Mike Grims-ley (HB), Michigan State, 19: Myron Pearson (HB), Colorado, 20: Lewis Johnson (HB), Hoirda A&M, 21: Ron Miller (QB), Wisconsta, 22: Bob Kelly (G), New Mexico State, 25: James Anderson (FB), Mississippi, 23: Ken Gregory (E), Whitfer, 25: Jack Kreider (HB), Tulsa, 26: Don Fuell (QB), Mississippi Southern, 27: Boyd King (C), Rice, 28: John Frongillo (C), Baylor, 29a, Tom Lewis (E), Lake Forost, 29b, Errol Linden (DE), Houston 30: Jim Stroud (T), Rice,

## 1962

1 Ray Jacobs (DT), Howard Payne, 2 Earl Gros (FB), Louisiana State, 3. Pete Case (T), Georgia 4a Gary Cutsinger (DE), Oklahoma State, 4b (choice to San Diego) 5 Bill Rice (E), Alabama 6 Ray Philon (G), Texas Christian, 7, Guo Gonzales (G), Tulane, 8, Clyde Brock (DT), Utab State, 9, Larcy Onesti (LB), Northwestern 10, Bob Moses (E), Texas-Austin, 11, John Thomas (G), McMurry 12, Jack Collins (HB), Texas-Austin, 13, Rovee Cas-sell (E), New Mexico State, 14, Glynn Griffing (QB), Mississippi, 15, Ken Shaffer (T), Mar-querte, 16, Billy Riv Adams (FB), Mississippi, 17, Bill Miller (DT), New Mexico Highlands, 18, Art Perkins (HB), North Texas State, 19, Bobby Janetk (DB), Lawar Tech 20, Joe Bob Jsbell (G), Houston, 21, Roland Jackson (FB), Rice, 22, Ken Bolin (HB), Houston, 23, Bill Van Burren (C), Iowas 24, Boyd Melvin (T), Northwestern, 25, Bob Johnson (T), Rice 20, Harold Hays (G), Mississippi Southern, 27, Roger McFarland (HB), Kansas, 28, Gary Hen-son (B), Colorado

#### 1963

1. Danny Brabharo (LB), Arkansas. 2. Don Estes (1), Louisiana State. 3, Jerry Cook (HB), Texas-Austin. 4a, Lee Roy Caffey (LB), Texas A&M. 4b. Jerry Hopkins (C), Texas A&M. 5a, Homer Jones (RB), Texas Southern. 5b. Don Chuy (T), Clemson. 6, Lionel Aldridge (DE), Urah State. 7, Johnny Baker (LB), Mississippi State. 8, Jim Burson (HB), Auburn. 9, Hd Burke (1), Notre Dame. 10, (choice to Denver). 11a, Tom Brown (G), Pittsburgh. 11b, (choice to Beston). 12 (choice to Oakland). 13a, (choice to Oakland). 13b, Dennis Ward (G), Oldahoma. 14). Don Truill (QB), Baylor. 15. No choice. 16, Rex Benson (T), Miani. 17 Jerry Griffin (E). Louisiana Tech. 18, Paul Lea (HB), Oklahoma. 19. Bob Hoover (HB), Florida. 20, Wayne Lee (C), Oktahoma. 21. Staley Faulkner (T), Texas-Austin. 22. San Byer (LB), Texas A&M. 25, Gene Ratesz (E), Rice. 24. Bob Burton (T), Grambling. 25. Gary Kaltenbach (T), Pittsburgh. 26, Dave Thiesen (HB), Nebraska. 27, Al Hildebrand (1), Stan-ford. 28. Tim Stein (C), Miami (Ohio). 29. Oliver Ross (T), West Texas State.

# 1964

1. Scott Appleton (D'I), Texas-Austin, 2a. Charley Taylor (HII), Arizona State 2b. Billy Trui-ax (E), Louistana State, 3, Bolbhy Crenshaw (G), Baylor, 4. Ode Burrell (HB), Mississippi State, 5a. John Varnell (DT), West Texas State, 5b. Sid Blanks (HB), Texas & Al, 6. Dave Wilcox (DE), Oregon, 7. (choice to Denver), 8. Earl Scats (HB), Printre View, 9. Jerry Bur-ton (HB), Northwest Louisiana, 10. Sammy Odcom (LB). Northwest Louisiana, 11. Owen Dejanovich (G), Arizona State, 12. Berny Nelson (Db), Alabama, 13. (choice to Kansas Guy) 14. Ken Henston (C), Texas Christian, 15. Pat Crain (FB), Clemson, 16. Bill Munson (QB), Utah State, 17. Dick Leeuwenburg (D), Stanford, 18. Boh Nichols (T), Stanford, 19. Carl Robinson (T), Praire Yiew, 20. Pete Jaquess (DB), East New Mexico, 21. Jerry Cole (B), Southwest Texas 22. Ed Kessler (FB), North Carolina, 23. Jim Whitchcad (T), Geor, ga, 24. John Garretti (LB), Oklahoma, 25. Dick Bowe (T), Rice, 26. Alex Zenko (T), Kent State. State

# 1965

Lawrence Elkins (E), Baylor. 2a. Malcolm Walker (C), Rice. 2b. Ralph Neely (T), Okla-hioma. 3. Ernie Koy (HB). Texas-Austin. 4. Bobby Maples (LB), Baylor. 5. Frank Molden, (T), Jackson State 6. Dennis Murphy (T). Florida State. 7. No choice. 8a, Rav Ogdon (HB), Alabama. 8b. Boy Hilton (UB), Jackson State. 9. George Kinney (DT), Wiley. 10. Maxie Wilfiams (G), S.f. Louisiana. 11. Trade to Oakland. 12. Bob Reed (G), Tennessee State. 13 Jobb Felts (HB), Florida A&M. 14. Norman Frans (T), Texas Christian. 15. Tony Guillory (JB), Lamar Tech. 16. Junior Coffey (RB), Washington. 17. Jian Grisham (FB), Oklahomta.

96 Houston Oilers

18a. Russ Mundy (FB), West Texas State. 18b. Russell Wayr (LB), Rice. 19. Frank Fox (F), Sam Houston State. 20. Gus Brezina (G), Houston.

# 1965 Redshirt Draft

I. Doimy Anderson (108), Texas Tech. 2. Gien Ray Hines (T), Arkansas. 3. Mike Shinn (E), Kansas. 4. Ollie Cordill (QB), Memphis State. 5. Jerry Crumpler (T), Missouri. 6. Traded to Oakland. 7. Leo Lowery (FB), Texas Tech. 8. Len Sears (T), South Carolina. 9. Tom Bleick (10B), Georgia Tech. 10. George Hafner (QB), McNeese State. 11. Bill Anderson (QB), Tulsa. 12. Harlan Lane (E), Baylor.

#### 1966

1. Tommy Nobis (LB), Texas-Austin, 2: Stan Hindman (G), Mississippi, 3: George Rice (BT), Louisiana State, 4: George Allen (T), West Texas State, 5: Hoyle Granger (TB), Mississippi State, 6: Dave Long (E), Jowa, 7: Hartwell Menclee (DB), New Mexico State, 8: Dan Bland (DB), Mississippi State, 9: Dick Suffell (DB), Southwest Texas, 10: Wilbur Aylor (G), Southwest Texas, 10: Wilbur Aylor (G), Southwest Texas, 11: Monty Ledbetter (E), N W. Louisiana, 12: Harry Day (E), Memphis State, 13: Fred Zimmerman (IB), Toledo, 14: Butch Lince (T), North Dakota, 15: Tommy Dillard (F), Austin Peay, 16: Steve Smith (E), Michigan, 17: Tyle Loebach (T), Simpson, 18: Ed Buzzell (QB), Otrawa, 19: Frank Fuller (T), Drake, 20: Dave Odegaard (T), Benidji State

#### 1966 Redshirt Draft

 Tom Fisher (LB), Tennessee. 2, Tim Van Galder (QB), Iowa State. 5, Ralph Dunlop (T), Baylor. 4, Bill Davis (QB), Lamar Tech. 5, Richard Gover (T), Virginia State. 6, John Gary (T), Granbling. 7, Clyde Pertaway (T), No. Carolina A&T. 8, Roger Marshall (QB), Baylor.
 Lee Garner (LB). Mississippi 10, Dan Goich (T), California. 11, Charles Arkwright (T), Georgia.

#### 1967

La George Webster (LB), Michigan State, Ib. Tom Regner (G), Notre Danie 2a. Bob Davis (QB), Virginia, 2b. Roy Hopkins (RB), Texas Southern, 3 Larry Carwell (CB), Iowa State, 4, Carel Stith (DT), Nebraska, 5a. Pete Johns (S), Tulane, 5b. Wilhe Parker (DT), Arkansas AM&N, 5b. Zeke Moore (CB), Lincoln, 6. Pere Barnes (LB), Southern — Ed Carrington (TE), Virginia (signed late), 8a. Johnny Brunson (RB), Benediet (injured), 8b. Sharon Washington (WR). Northeast Missouri, 9. Ken Houston (S), Pratrie View, 10a. Woody Campbell (RB), Northeast Missouri, 9. Ken Houston (S), Pratrie View, 10a. Woody Campbell (RB), Northewstern, 30b. Tim Sheehan (C), Stanford, 11. Harold Decker (DB), Kalamazoo, 12. Traded to Bulfalo, 13. Traded to Bulfalo, 14. Henry Hallstock (G), Lincoln, 15. Marvin McQueen (LB), Mississippi (Army), 16. Rex Keeling (K), Samford, 17. Larry Lee (WR), Texas A&M.

#### 1968

 Traded to Kansas City. 2. Mac Haik (WR), Mississippi. 5. Illvin Bethea (DE), N. Carolina A&T. 4. Jim Betrne (WR), Purduc. 5. Bob Longo (TE), Putsburgh. 6. Traded to Cancinnau. 7. Paul Toscano (DB), Wyoming. 8. Traded to New York. 9a. Bob Robersson (1), Illinus. 9b. Traded to Miami. 10a. Joe Peace (tB), Luusiana Tech. 10b. Tom Domres (DT), Wisconsin. 11. Bill Halley (TE), La Verne (injured). 12. Barry Lischner (RB), Missouri. 13. Jim Dousay (RB), Louisiana State (injured). 14. Rich Stotter (LB), Houston. 15. Traded to San Diego. 16. Bob Smith (S), Miami (Ohio). 17. Billy Alsbrook (DB), North Carolina College

#### 1969

4. Rom Pritchard (LB), Anzona State, 2. Jerry LeVias (WR), 5. Methodiar 3a, Elbern Drungo (f), Tennessee State, 3b Rich Johnson (UB), Illinois, 4a, Charlie Joiner (WR), Grambling ab, Roy Gerela (K), N. Mexico State, 5. Johnny Peacock (S), Houston, 6. Willie Grate (WR), South Carolina State, 7. Mike Richardson (RB), 5. Methodiat, 8. Glean Woods (DT), Prairie View, 9. Ed Watson (LB), Grambling, 10a, Joe Pryor (TE), Boston College, 10b, Bolt Naponic (QB), Illinois, 11. Terry May (DE), Souther Amethodiat, 12. George Resley (DT), Texas A&M, 13. Richard Pickens (RB), Tennessee, 14. Roy Don Reeves (DB), South Carolina, 15. John Tyszkiewicz (G), Chattanooga, 16. Loyd Wainscon (LB), Texas-Austin, 17. Hank Autry (C), S. Mississippi.

## 1970

 Doug Wilkerson (G), No. Carolina Central. Za: Leo Brooks (DT), Texas-Austin. 2b. Bill Dusenbery (RI), J.C. Smith. 3: Traded to Cleveland. 4: Spike Jones (P), Georgia. 5a, Ron. Saül (G), Michigan State. 5b. Ed Duley (DT), Northern Arizona. 6: Benny Johnson (CD), J.C. Smith. 7: Charles Olson (S), Concordia (Minn.), 8: Mike McClish (T), Wisconsin. 9: Charles Blossom (DF), Texas Southern. 10: Joe Dawkins (RB), Wisconsin. 11: Robert Morris (C), Duke. 12: Richard Dawkins (TE), J.C. Smith. 13: Jess Lewis (LB), Oregon State. 14: Clare Rasmussen (T), Wisconsin St. (Osh.), 15: Dave Sharp (T), Stanford. 16: No choice: 17: Julian Fagan (P), Missispip)

## 1971

 Dan Pastorini (QB), Santa Clara, 2, Traded to New Orleans. 3, Lynn Dickey (QB), Kausas State. 1 Larron Jackson (T), Missouri 5, Willie Armstrong (RB), Grambling 6, Wille Alexander (CB), Alcorn A&M. 7a, Phil Croyle (LB), California (Berk), 7b, Larry Wai son (T), Morgan State. 8, Traded to Denver, 9, Floyd Rice (LB), Alcorn A&M. 10, Russell Price (DE), N. Carolina Central. 11. Macon Hughes (WR), Rice. 12, John Thompson (G), Minnesota. 13, Joe Hoing (G), Arkansas Tech. 14, Dick Adams (DB), Mianu (Ohio). 15, Andy Hopkins (RB), S.F. Austin. 16, Moxes Denson (RB), Maryland State. 17, Calvin Fow (JB), Michigan State.

#### 1972

 Greg Sampson (DT), Stanford, 2. Traded to New Orleans for Mike Tilleman, 3a. Lewis, Jolley (RB), N. Carolina, 3b. Solounon Freelon (G), Granbling (from Kansas Cury), 4. Traded to St. Louis for Dave Olerich, 5. Traded to Denver for Cleo Johnson 6a. Joe Bullard (DB), Tulane, 6b. Elmer Allen (G), Mississippi, 7. Iric Hutchinson (DB), Northwestern, 8. Guy Roberts (LB), Maryland, 9, Willie Postler, (T), Montana, 10a. Rhert Dawson (WR), Florida State, 10b, Jim Builer (TE), Tulsa, 11, Ron Fusins (T), Baylor, 12, Willie Rodgers (RB), Jackson Mate, 13, Willie Roberts (DB), Houston, 14. Gary Crockett (C) Lamar University, 15, Traded to Pittsburgh for Worthy McClure, 16. Guy Murdock (C), Michigan, 17. Kelly Cochrane (OB), Mauni (Pla.).

96 Houston Oilers

1973

Ia John Matuszak (DT), Tampa, Ib. George Amundson (RB), Iowa State (from Atlanta for Mike Tillemal). 2. Traded to New Orleans for Mike Tilleman. 3. Traded to Baltimore for Bill Curry. 4. Gregg Bingham (LB): Purdue: 5. Edesel Garrison (WR), Southern California, 6. Ron Mayor (TE), Morgan State, 7. Shelby Jordan (T), Washington (St.L.), 8. Joe Ulatak (DB), Nebraska, 9. Mark Williams (K), Rice: 10. Darrell Vaughan (DT), Northern Colorado, (1) Larry Eaglin (CB), 5.F. Austin 12. Brad Lyman (WR), UCLA 13. Willie Minin (G), Northerstern Oklahoma, 14. Ron Lou (C), Arizona State, 15. Roger Gorce (LB), Baylor, 16. Tim Dameron (WR), East Carolina, 17. Randy Braband (LB), Texas-Austin.

# 1974

Traded to Dallas for Tody Smith and Billy Parks. 2. Traded to Bullado for Al Cowlings. 5.
 Traded to Dallas for Tody Smith and Billy Parks. 3. Steve Manstedi (LB). Nebraska: 5.
 Traded to Bullas for Tody Smith and Billy Parks. 4. Steve Manstedi (LB). Nebraska: 5.
 Traded to Washington for Alvin Haymond 6a. Traded to New Orleans for James Pord. 6b.
 Booker Brown (G). USC (from Los Angeles for Bob Crum). \*. Leonard Fairley (DB). Al-corn A&M. 8. Mikke McCoy (DB). Western Kentucky. 9. Traded to New England for Sreve Kiner, 10. Traded to New Orleans for James Ford. 11. Steve Taylor (C). Auburn: 12. Rickey Brown (LB). Florida. 15. Dan Dison (G). Boise State: 14. Traded to Buffalo for Levert Carr. 15. Billy Johnson (SP). Widener, 16. Matthew Williams (RB), N.E. Louisiana. 17. Bill Hedge (T), N.W. Missouri State

## 1975

La. Robert Brazile (I.B), Jackson State. Ib: Don Hardeman (RB), Texas A&I. 2, Immett Edwards (WR), Kansas. 3, Traded to Atlanta for Duane Benson. 4, Traded to Dallas for Mike Montgomery 5, Traded to Oakland for Tommy Maxwell. 6, Jesse O'Neal (DE), Grambling 74, Mike Bield (O'D), Mixni (Ohio), 75, Mark Coiney (DB), Cameron State, 8, Jerry Lawrence (DT), South Dakota State. 9, Bob Bruer (TE), Mankato State. 10, Alan Pringle (K), Rice. 11, John Sawyer (TE), S. Mississippi, 12, Willie Miller (WR), Colorado State. 15, Hickey Seales (WR), Virginia Tech. 14, Jody Medford (OG), Rice, 15, Jack Holmes (RB), Texas Southern, 16, Ken Lambert (DB), Virginia Tech. 17, Rickey Seeker (C), Texas A&M.

#### 1976

Traded to San Francisco for Vic Washington. 2. Mike Barber (TE), Louisiana Tech. 3. Traded to Kansas City (part of Curley Culp rrade). 4a. Traded to Oakland to complete Tommy Maxwell trade. 4b. Steve Largent (WR), Tulsa. 5. Traded to Kansas City in Elmo Wright deal. 6. Todd Simonsen (T), South Dakota State. 7. Traded to Kansas City in Elmo Maras trade. 8a. Larry Marris (T), Oklahoma State 8b. Blobby Simon (T), Grambling. 9. Art Simper (LB), Ball State. 10. Steve Kincannon (QB), Humboldt State. 11. Skip Walker (RD), Texas A&M. 12. Larry Bell (DT), E. Texas State. 15. Damy O'Rourke (WR), Colorado State. 14. John Reiner (D), Wisconsin. 15. Bobby Ilyars (DT). Cheney State. 16. Claude Johnson (LB), Florida A&M. 17. Allen Misher (WR), LSU

#### 1977

 Morris Towns (T), Missouri. 2. George Reihner (G), Penn State. 3a. Traded to San Francisco completing Vie Washington trade. 3b. Tim Wilson (RB), Maryland tchoice from Green Bay in Lynn Dickey trade). 3c. Jimmy Giles (TE), Alcorn State (choice from Miami in Green Bay in Lynn Dickey trade). 3c Jimmy Giles (T2), Alcorn State (choice from Miami in Ken Ellis trade; traded to Tampa Bay). 3d. Rob Carpenter (RB), Miami (Ohio) (choice from Oakland via Buffato in limment Edwards trade). 4a. Traded to Kansas City for Elmo Wright. 4b. Warren Anderson (WB), West Virginia State (choice from San Diego via Miami in Ken Ellis trade). 5 Choice forieited 6a. Gary Woolfred (DB), Florida State. 6b. David Carter (C), Western Kentucky (choice from New England for past considerations). 7 Trad-ed to New York Giants for Joe Dawkins. 8a. Steven Davis (WB), Georgia (choice from Seat-te in Steve Largent trade). 8b. Eddie Foster (WR), Houston. 9. Bull Currier (DB), South Carolina. 10. Harvey Hull (JB), Mississippi State. 11. Al Romano (JB), Pittsburgh. 12. Ove Johnsono (V). Ablette Christion Johansson (K), Abilene Christian

# 1978

Earl Campbell (RB). U of Texas (choice from Tampa Bay). 2 Traded to Tampa Bay (part of Earl Campbell (rade). 3. Gifford Nielsen (QB). Brigham Young U 4. Mike Renfro (WB), Texas Christian U. 5. Fraded to Kansas City (part of Otts Taylor trade). 6. Conrad Rucker (FE). Southern University. 7. Traded to Buffalo (part of Jimmy Deau (rade). 8. J.C. Wilson (DB), U, of Pittsburgh. 9. Jim Mol (DE), Morningside Col. (lowa). 10. Stephen Young (FE), Wake Forest U. 11. Willie Thicklein (WR). Alabama State U. 12, John Schult-macher (OG), U. of Southern California.

#### 1979

1 Traded to Kansas City for second round in "9 & '80. 2 Mike Stensrud (DE), Iowa State 2b. Jesse Baker (DE), Jacksonville State. 3a. To Tampa Bay (Earl Cambell). 4b. Kenny King (RB), Oklahoma (choice from Washington, Ron Saul trade). 4. Traded to San Diego. 5. Traded to Tampa Bay, 6a. Daryl Hunt (LB), Oklahoma Iniis. (choice from Buffalo, Elbert Drungo trade). 6b. Mike Murphy (LB), Southwest Missouri. 7. Tim Ries (DB), Southwest Missouri. 8. Carter Hartwig (DB), Southern California. 9. Richard Ellender (WR), McNeese State Tinis. 10. Choice Iorfeited (supplemental selection for Johnnie Dirden). 11. Mike Taylor (OT), Georgia Tech. 12, Wayne Wilson (RB), Shepherd College.

#### 1980

To New England, for Leon Gray. 2a. (from Kansas City) Angelo Fields (OT), Michigan-State. 2b. Daryle Skaugstad (MG). California-Berkeley. 5. Tim Smith (WR). Nebraoka. 4. Chris Combs (FE), New Mexico. 5. John Curker (LB). Oklahoma State. 6. To New England, for Leon Gray. (completes trade). 7. Craig Bradshaw (QB). Utah State (from Oakland, Tatum trade: Oflers ower to N.Y. Jers for Rich Caster). 8. Harold Bailey (QB/TE). Oklahoma State. 9. Ed Harris (RB), Bishop College. 10. To Seattle, for Sammy Green. 11. Ed Preston (WR), Western Kentucky. 12. Wiley Pitts (WR), Teoply.

#### 1981

To Oakland, for Dave Casper, 2. To Oakland, for Dave Casper, 3. Michael Holston (WR), Morgan State, 4. Nick Tyre (OT), BYU 5. Delberty Fowler (JJ), West Virginita, 6. To Seat-ile, for Sammy Green, 7b. Don Washington (DB), Texas AMI (chnolice from Oakland, com-pletes Tatum-King trade). 8. Willie Tullis (WR), Troy State, 9. Avon Riley (LD), UCLA, 10.

96 Houston Ollers

Larry Jones (RB), Colorado State, 11, Claude Matthews (OT), Auburn, 12, Bill Capece (K), Florida State.

# 1982

1. Mike Munchak (OL). Perm State. 2a. To Oakland (completes Dave Casper acquisition). Mike Munchak (0H), Perm State: 2a. To Oakland (completes Dave Casper acquisition).
 Oliver Luck (QB), Weat Virginia (from Los Angeles through Tampa Bay through Miami Mike Barber trade). 3a. To Los Angeles (Mike Barber trade). 3b. Stanley Edwards (FB), Michigan (from New York Giants; Rob Carpenter trade). 3c. Robert Abraham (LB), North Carolina State (from Los Angeles through Denver, Mike Barber trade). 4. Stevé Bryani (WB): Purdue 5. Maktolm Lavlor (DT), Tennessee State. 6. Gary Allen (RB), Hawaii. 7. To Detroit (Luther Bradley trade). 8. To Los Angeles for Lewis Gilbert. 9. Mait Bradley (DS), Penn State: 10. Ron Reves (QB), Texas Tech. 11. Jim Campbell (TE), University of Ken-tuck: 12. Donnie Centi (RB). University of Ken-tuck: 13. Donnie Centi (RB). University of Ken-tuck: 14. Donie Centi (RB). University of K tucky. 12. Donnie Craft (RB), University of Louisville

# 1983

Bruce Matthews (OT), USC. 2a, Harvey Safem (OT), Cal-Berkeley. 2b. (choice from Seattle) Christ dei Keith Bostic (DB), Michigan, 5a. Tim Joiner (JB), LSU. 3b. (choice from Seattle) Christ Dressel (TE), Stanford, 5c. (choice from Green Bay) Steve Brown (CB), Oregon, 4a, Greg. Hill (CB), Oklahoma State: 4b. (choice from LA, Rams) Mike MtCloskey (TE), Penn State 5a, Earry Moriarty (RB). Notre Dame. 5b. (choice from Miami) Jerome Foster (MG), Ohio State 6, Steve Haworth (S), Oklahoma.<sup>2</sup> Herkie Walls (WR/KB), Texas. 8. Robert Thompson (LB), Michigan. 9, Kevin Potter (S), Missouri 10. To Green Bay (for Mark Koncar). 11 To New York Giants (for future choice). 12. To New York Giants (for future choice) NOTE: 11th and 12th round pick in 1985 traded to New York Giants for 9th round pick in 1984.

#### 1984

 Dean Steinkuhler (OT), Nehraska, Za, Doug Smith (DE), Auburn, Zb. Bo Eason (PS), Cal-Davis, 5, Johnny Meads (LB), Nichoffs State, 4a, Mark Studaway (DE), Tennessee, 4b, Patrick Allen (CB), Urah State, 4c, To Washington, 5, Robert Lyles (LB), Texas Christian, Ga, John Grimsley (LB), Kentucky, 6b, Eric Mullins (WR), Stanford, 7, Wille Joyner (RB), Maryland, 8, Kevin Baugh (WR KR), Penn State, 9a, Jeff Donaldson (DB), Colorado, 9b, Mike Johnson (DE), Illinois, 9c, Mike Russell (LB), Toledo, 10, To LA, Rams, 11, To LA. Raiders, 12. To LA. Rams.

#### 1985

La: To Minnesota. Ib. (choice from Minnesota) Ray Childress (DE), Texas A&M. Ic. (choice from New Orleans for Earl Campbell) Richard Johnson (CB), Wisconsin. 2a: To Denver, 2b. (choice from Denver) Richard Byrd (DE). 5. Mississippi: 3a: To N.Y. Giants for Butch Woolfolk. 3b: To LA: Raiders for Jim Romano. 3c. (choice from Denver) Mike Kelley (CAOG). Notre Dame 4: Tom Briefel (LB). Stanford: 5a: To Dallas for Butch Johnson. 5b (choice from Kansas City for Bob Hamm) Frank Bush (LB). N.C. State: 5c. (choice from Denver) Lee Johnson, (P.K), RVU Ga: To LA: Raiders for Jim Romano. 6h (choice from Kansas City for Bob Hamm) Jerank Bush (LB). N.C. State: 5c. (choice from Kansas City for Bob Hamm) De Krakoski (LB). Washington: 7. Mike Akiu (WR), Hawati. 8. Chuck Thomas (C), Oklahoma. 9. Steve Tasker (PRKR), Northwestern. 10. Mike Golic (C). Notre Dame. 11. Willie Drewrey (WR/RS). West Virginia. 12. Mark Vonderbaar (OT), Min nesota. nesota

# 1986

 Jun Everen (QB), Pordue 2. Ernest Givins (WR KR), Louisville 3. Allen Pinken (RB), Notre Dame 4. To Kansas Gity. 5. Jeff Parks (TE). Auburn, 6. Ray Wallace (IB), Pinrdue 7. To LA, Rams for Drew Hill, 8. Larry Griffin (C.O), North Carolina, 9. Bob Sebriog (LB), Blie nois, 10. Don Sommer (C.G), Texas-El Paso, 11. Mark Cochran (T), Baylor, 12. Chuck Banks (RB), West Virginia Tech.

#### 1987

La, Alonzo Highsmith (FB), Mrami (Fla.). th. (choice from LA, Rams for Jun Everen) Haywood Jeffues (WR). North Carolina State, 2a. To Kansas City. 2b. (choice from Kansas City) Walter Johnson (LB), Louisiana Tech. 5. Cody Carlson (QB), Baylor, 4a. To LA: Rams Cuty Watter Johnson (LD), Louisiana Tech, 5 Cody Carlson (QB), Baytor at To LA Rams for Drew Hill, 4b (choice from Kansas City) Mark Dusbabek (LB). Minnesota, 5a, To Washington for Tony Zendejas, 5b. (choice from LA Rams for Jim Kverett) Spencer Till-man (RB), Oklahoma, 6a Al Smith (LB), Utah State, 6b. (choice from Kansas City for Larry Morrarty) Toby Caston (LB). Louisiana State: 7. Robert Banks (DF,LB), Notre Dame, 8. Michel James (WR), Washington State, 9. Wes Neighbors (C), Alabianta, 10. Curris Duncan (WR), Northwestern, 11. John Davis (T/C). Georgia Tech, 12. Ira Valentine (RB), Texas A&M A&M

#### 1988

La. (choice from LA. Rams for Jim Everett) To LA. Raiders, for Scan Jones. Ib. Lorenzo, White (RB), Michigan State. 2: (reacquired from LA. Raiders with Scan Jones) Quintin Jones (CB), Pittsburgh. 3a: To San Diego: Ab. (choice from San Diego) Greg Montgomerry (P). Michigan State. 3: To LA. Raiders for Scan Jones. 4: To LA. Raiders for Sean Jones. 5a. (choice from San Diego) Cris Dishman (CB), Purdue. 5b. Chris Verhulst (TD), Chicu State. 6: Run Crain (IB), Auburn. 7: Tracey Eaton (S), Portland State. 8: David Viaene (C), Minnesota-Duluth. 9: David Spradin (LB), Texas Christian. 10: Marco Johnson (WRKR), Hawan, 11: Jethro Franklin (DE), Fresno State. 12: John Iiraniley (LB), Georgia.

#### 1989

David Williams (T), Florida. 2. Scott Kezak (LB), Oregon. 5. Bubba McDowell (S), Miami (Fla.). 4. Rod Harris (WR-KR). Texas A&M. 5. Glenn Montgomery (NT), Houston. 6. Bo Or-lando (CB), West Virginia. 7. Texty Rogers (LB), Fresno Statte. 8. Alvaid Mays (CB), West Virginia. 9. Bob Mrosko (TE), Penn State. 10. Tracy Johnson (PB). Clemson. 11. Brian-Smider (T), West Virginia. 12. Chuck Hartlieb (QB), Jowa.

#### 1990

Lamar Lathon (LB), Houston. 2. Jeff Alm (DT), Notre Dame. 5. Willis Peguese (DE), Mia-mi (Pla.). 4. Eric Still (G/T), Tennessee. 5. Richard Newbill (LB), Miami (Fla.). 6. Tony Jones (WR), Texas. 7. Andy Murray (FB), Kentucky 8. Breit Tucker (DB), Northern Illi-nois. 9. Par Coleman (WR), Mississippi. 10. Dee Thomas (DB), Nicholfs State. 11. Joey

96 Houston Oilers

Banes (T), Houston, 12. Reggie Slack (QB), Auburn

#### 1991

1. To New England. 2a. (choice from New England) Mike Dumas (S). Indiana. 2b. (choice To New England 2a (choice from New England) Mike Dumas (5), (Indiana, 2b) (coolec from Minnesota through Dallas) Darryll Lewis (CB), Arzona, Ze, John Flannery (C), Syra-cuse 3a Steve Jackson (CB), Purdue, 3b, (choice from Miami) Kevin Donnalley (T), North Carolina, 1a, (choice from New England) David Rocker (DT), Auburn, 4b, Marcus Robert-son (CB), Iowa State, 5, Gary Wellman (WR), USC, 6, To Philadelphia, 7, Kyle Freeman (LB), Angelo State, 8, Gary Brown (RB), Penn State, 9, Shawn Jefferson (WR), Central Florida, 10, Curits Moore (LB), Kansas, 11, James Smith (S), Richmond, 12, Alex Johnson (WR), Miami (Fla.).

#### 1992

To San Diego. 2, Eddie Robinson (LB), Alabama St. 5, Corey Harris (WR), Vanderbilt, 4, Mike Mooney (T), Georgia Tech. 5a. Joe Bowden (LB), Oklahoma, 5h. (from New Orleans) Tony Brown (CB), Fresno State, 5c. Tim Roberts (DT), Southern Miss, 6. Mario Bailey (WR), Washington, 7: Elbert Turner (WR), Illinois, 8. Bucky Richardson (QB), Texas A&M, 9: Bernard Dafney (T), Tennessee, 10. Dion Johnson (WR), East Carolina, 11: Anthony Davis (LB), Utah. 12, Joe Wood (PK), Air Force,

#### 1993

Brad Hopkins (T), Illinois. 2: Micheal Barrow (LB), Miami (Fla.). 3: To Philadelphia. 4: Travis Hannah (WR), USC. 5: John Henry Mills (TE), Wake Forest. 6: Chuck Bradley (T), Kentucky. 7: Patrick Robinson (WR), Tennessee State, 8: Blaine Bishop (CB), Ball State.

#### 1994

Henry Ford (DE), Arkansas. 2. Jeremy Nunley (DE). Alabama. 3. (compensatory selection) Malcolm (Seabron) Floyd (WR), Fresno State. 4a. (choice from Minnesota for Warren Moon) Mike Davis (CB), Cincinnati, 4b. Sean Jackson (RB), Florida State. 5a. Roderick Lewis (TE). Anzona. 5b. (compensatory selection) Jim Reid (T), Virginia. 6a. Lee Gissendaner (WR), Northwestern. 6b. (compensatory selection) Barron Wortham (LB), Texas-El Paso. 7. Lemanski Hall (LB), Alabama.

#### 1995

 Steve McNair (QB), Alcorn State. 2. Anthony Cook (DT/DE), South Carolina State. 3a. Chris Sanders (WR), Ohio State. 3b. (choice from Minnesota for QB Warren Moon) Rod-ney Thomas (RB), Texas A&M. 3c. (compensatory selection) Torey Hunter (CB), Washing-ton State. 4. Michael Roan (TE), Wisconsin. 5a. To Washington in Wilber Marshall ruling. 5b. (choice from New England for loss of Tim Roberts) Gary Walker (DT/DE), Auburn. 6. Hicham El-Mashtoub (C), Arizona. 7. C.J. Richardson (S), Miami (FL). 1

#### 1996

1a. To Oakland. Ib. (choice from Seattle for DT Glenn Montgomery) Eddie George (RB). Ohio State: Za. Bryant Mis (DT/DE), Alcorn State: Zb. (choice from Atlanta through Oak-land) Jason Layman (T/G). Tennessee: 3, Terry Killens (LB). Penn State: 4a. Kendrick Bur-ton (DE), Alabana: 4b. (choice from Oakland) Jon Runyan (T). Michigan. 5. Rayna Stewart (S.CB). Northern Arizona. 6: Anthony Dorsett (CB), Pittsburgh. 7. Mike Archie (RB), Penn State

Position	No.
Offensive Line	168
Running Back	97
Linebacker	73
Wide Receiver	70
Defensive Back	64
Defensive Line	5-1
Tight End	35
Quarterback	32
Kicker	6
Punter	4



**PRODUCING THE OILERS** 

### Colleges and universities which have produced Oiler players, 1960-1995

Abilene Christian 1, Alabama 7, Alabama A&M 1, Alabama-Birmingham 1, Alabama State 3, Alcorn A&M 3, Alcorn State 4, Angelo State 1, Arizona 6, Arizona State 8, Arkansas 7, Arkansas A&M 1, Arkansas AM&N 1, Arkansas State 1, Auburn 9, Austin College 1, Austin Peay 1, Bakersfield J.C. 1, Ball State 3, Baylor 13, Bethune-Cookman 4, Bishop College 1, Bishop's (Quebec) 1. Boston College 2, Bowling Green 2, Brigham Young 5, C.W. Post 1, California 2, Cal-Berkeley 4, Cal-Davis 2, Cal-Lutheran 1, Cal State-Fullerton 1, Cal State-Long Beach 2. Cameron State 1. Central Florida 1. Chico State 1. Cincinnati 3, Citadel 1, Clemson 7, Colgate 1, Colorado 6, Colorado State 4, Columbia 1, Delaware 1, Delaware Valley 1, Delta State 1, Doane (Neb.) 1. Drake I, Duke I, East Carolina I, Eastern Michigan I, East Texas State I. Eastern Illinois 1, Eastern New Mexico 1, Eastern Washington 1, Florida 8, Florida A&M 1, Florida State 6, Fresno State 3, Georgia 4, Georgia Tech 4, Grambling 8, Grand Valley State 1, Hamline 1, Hawaii 4, Heidelberg 1, Hillsdale 1, Houston 19, Howard Payne 5, Huston-Tillotson 1, Idaho 3, Idaho State 1, Illinois 8, Indiana 1, Indiana (Pa.) 1, Iowa State 7, J.C. Smith 3, Jackson State 7, Jacksonville State 1, Kansas 4, Kansas State 4, Kent State 1, Kentucky 5, Kentucky State 2, Lafayette 1, Lamar 3, Lamar Tech 4, Langston 1, Lenoir-Rhyne 1, Lincoln 2, Livingston 1, Louisiana State 6, Louisiana Tech 2, Louisville 2. Maryland 5, Maryland State 1, McMurray 1, McNeese State 3, (Univ.) Memphis State 3, Miami 8, Miami-Ohio 2, Michigan 7, Michigan State 7, Minnesota 3, Mississippi 4, Mississippi Southern 1, Mississippi State 6, Mississippi Valley I, Missouri 4, Montana 2, Montclair State 1, Morgan State 4, Morris Brown 2, Murray State 1, Nebraska 9, Nebraska-Omaha 1, Nevada-Las Vegas 2, Nevada-Reno 2, New Mexico 3, New Mexico Highlands 3, New Mexico State 5, Nicholls State 3, Norfolk State 1, North Carolina 5, North Carolina A&T 1, North Carolina Central 1, North Carolina State 3, North Central State 1, North Park 1, North Texas State 4, Northeastern 1, Northeast Louisiana 2, Northern Michigan 1, Northwest Louisiana 6, Northwest Oklahoma 1, Northwestern 6. Notre Dame 14. Occidental 1. Ohio 1, Ohio State 6. Oklahoma 9. Oklahoma State 8, Oregon 2, Oregon State 1, Palomar J.C. 1, Pennsylvania 1, Penn State 8, Pittsburgh 7, Portland State 4, Prairie View 5, Presbyterian (SC) 1, Purdue 12, Rice 4, Ripon 1, Sam Houston State 4, San Diego State 3, San Francisco 1, San Jose State 2, Santa Clara 1, Southern 10, Southern Methodist 5. South Carolina 3, South Carolina State 1, South Dakota State 1, Southern Illinois 2, Southern Mississippi 5, Southeastern Louisiana 1, Southeast Missouri 1, Southwest Missouri State 1, Southwest Texas State 1, Stanford 5, Stephen F. Austin 6, Syracuse 2, Tampa 1, Temple 1, Tennessee 4, Tennessee State 4, Texas 14, Texas A&I 4, Texas A&M 15, Texas-Arlington 1, Texas Chris-tian 8, Texas-El Paso 1, Texas Southern 14, Texas Tech 8, Toledo 2, Troy State 1, Tulane 3, Tulsa 5, UCLA 7, USC 14, Utah State 6, Vanderbilt 1, Villanova 1, Virginia 3, Virginia Tech 1, Wake Forest 2, Washington 6, Washington State 2, Weber State 1, West Texas State 1, West Virginia 6, West Virginia Tech 1, West Virginia Wesleyan 1, Western Illinois 1, Western Kentucky 1, Wichita State 1, Widener 1, Wisconsin 6, Wisconsin-Milwaukee 1, Wylie 1, Wyoming 3

No College 1 (Toni Fritsch)



At Oklahoma

Linebacker Joe Bowden



With the Oilers

The Top Ten - Houston 19, Texas A&M 15, Notre Dame 14, Texas 14, Texas Southern 14, USC 14, Baylor 13, Purdue 12, Southern 10, Auburn 9, Nebraska 9, Oklahoma 9

96 Houston Oilers

# **ALL-TIME ROSTER**

## COACHES

(1960-1996)

BOLD indicates active with Oilers

BOLD	multitutes
Armstrong, Neill	
Baggett, Charlie	1993-94
Baugh, Sammy	1961-65
Beatty, Bruce	
Beightol, Larry	1995
Bettis, Tom 198	36-87, 93-91
Biles, Ed. 197	4-80, 81-85
Boghosian, Sam	
Bourgeois, Andy	1975-83
Breaux, Don	
Bugel, Joe	
Bush, Frank	
Callahan, Ray	
Campbell, Hugh	
Carpenter, Lew	
Childress, Joe	
Conkright, WF. "Red" Coury, Dick	
Coury, Dick	
Dalton, O. Kay	
Devlin, John	1981-85
Devore, Hugh	1966-70
Dickson, George	
Dry, F.A	1966-70
Durden, Earnel	
Eddy, Jim	1990-92
Ettinger, John	1904
Faragalli, Joe Fisher; Jeff	1985
Gaines, Gene	1001.05
Galat, Joe	
Gambold, Bob	1070 07
Gilbride, Kevin	1000.04
Gillman, Sid	1072.74
Gluman, Sid	1001.00
Glanville, Jerry Helton, Kim	1087.80
Henning, Dan	1072
Hill, King	1071-80
Houston, Ken	1982.85
Huff, Gary	1986
thumber fiel	1071
Ty, Frank "Pop"	1962-63
Jackson, Milt	1986-88
Jamieson, Dick	1986-87
lones lune	
Iones, Ronnie	1993
Jones, Ronnie	60-61, 66-70
Lemmerman, Bruce	1984-85
Lowry Man	
Madro loe	
McCulmon Miller	1986-87
McCullough, Ken McFadin, "Bud" Lewis	
McFadin, "Bud" Lewis	
Munchak, Mike	
Nolan, Dick	1981
Norris, Rex	1995-96
Novak, Frank	
Padilla, Bob	1984-85
Palmer, Chris	
Pardee, Jack	
Percentiello Larry	1972-75
Pendergast, Clancy	
Perry, Rod	1995-96
Peterson, Bill	
Petitbon, Richie	
Phillips, O.A. "Bum" Phillips, Wade	1974-80
Phillips, Wade	19-6-80

Pitts, Elijah	
Polsfoot, Fran	1968-71, 75-76
Purnell, Russ	
Rapp, Vic	
Reese, Floyd	
Rhome, Jerry	
Rice, George	
Roberts, Al	
Robinson, Wayne	
Ryan, Buddy	
Rymkus, Lou	
Saban, Nick	
Schlinkman, Walt19	



QB Jerry Rhome (1970)

Selcer, Dick	
Sherman, Ray	
Shipp, Ken	
Shively, Doug	
Shofner, Jim	
Sidwell, Steve	
Simmons, Warren	
Simpson, Jackie	
Smith, Jerry	
Smith, Richard	
Smith, Sherman	
Speedie, Mac	
Spencer, Joe	
Stanley, Jim	
Staub, Ralph	
Steber, John	
Steckel, Les	
Studley, Chuck	
Taylor, Hugh "Bones	
Thomas, Pat	
Wallner, Fred	
Walsh, Bill	
Watterson, Steve.	
Williams, Gregg.	
Woolley, Joe	
Young, Bob	1990-94
Young, John Paul	
Yowarsky, Walt	
Zwahlen, Emic	

## PLAYERS

### (1960-1995)

### BOLD indicates active with Oiler-

"Played in 1987 replacement games only ŧ í

11	
Abraham, Robert [LB], N.C. State	82-87
Akiu, Mike [WR]. Hawau	85-86
Aldridge, Allen [DE], Prairie View	
Aldridge, Melvin [S], Murray State	
Alexander, Willie [CB], Alcorn A&M	71.79
Allen, Dalva [DE], Houston	
Allen, Gary [RB]. Hawaii	
Allen Geo. [DT], W. Texas State	
Allen_Patrick [CB], Utab State	
Alm, Jeff [DT], Notre Dame	00.03
Alston, Mack [TE], Maryland State	
Amundson, Geo. [RB], Iowa State	
Anderson, Billy [WB], Tulsa	
Anderson, Herbie [CB], Texas A&L	
Anderson, Warren [WR], W Virginia	
Appleton, Scott [DT], Texas-Austin	
Armstrong, Adger [RB], Texas A&M.	
Aroold, Walt [TE], New Mexico	
Atchason, Jack [TE], W. Illinois	
Atkins, Bob [8], Grambling	70-75
Autry, Hank [C], So. Mississippi	69.70
Avery Steve [FB], No. Michigan	
B	

10
Babb, Gene [LB], Austin College
Bailey, Harold [WR], Oklahoma St81-83
Bailey, Mario [WR], Washington
Baker, Ed [QB]. Lafayette
Baker, Jesse [DE], Jacksonville St.(AL) 79-87
Baker, Johnny [LB], Mississippi St63-66
Baker, Melvin [WR], Texas Southern72
Banfield, Tony [CB]. Oklahoma St 60-65
Banks, Chuck [FB], W. Virginia Tech86
Banks, Robert [DE], Notre Dame
Barber, Mike [TE], Louisiana Tech 76-81
Barnes, Pete [LB], Southern 67-68
Barnes, Tomur [CB], North Texas. 94-95
Barrow, Micheal (LB), Miami (TL), 93-95
Bass, Glen [WR], East Carolina
Baumgartner, Steve [DE], Purdue77-79
Beathard, Pete [QB], USC
Beams, Byron [DT], Notre Dame 61
Beck, Braden [K], Stanford 71
Beirne, Jun [WR], Purdue
Bell, Billy [CB], Lamar
Belotti, George [C], USC
Benson, Duane [LB], Hamline
Bergey, Bruce [DT], UCLA
Bethea, Elvin [DE], N. Carolina A&T .68-83
Beverly, David [P], Auburn 74
Billingsley, Ron [DT], Wyoming 71-72
Bingham, Gregg [LB], Purdue
Birdsong, Craig [S], N. Texas State
Hisbop, Blaine [5], Ball Mate
Bishop, Sonny [G], Fresno State
Blabak Ion (8) Naturalia
Blahak, Joe [S], Nebraska
Blanda, George [QB], Kentucky
Blanks, Sid [RB], Texas A&I
bosic, Kein [5], suchigan
Borchan, Ron [LII]. Occidental
Boucher, Scott [G], N.E. Louisiana*
Bowden, Joe [LR], Oklabouna
Brabham, Danny [LB], Arkansas
Bradshaw, Craig [QB], Utah State
Brendle, Bebart D.B.I. Loslove, Store, 75.9
Brazile, Robert [LB], Jackson State75-84
Brezina, Bobby [RB], Houston
Briebl, Tom [LB], Stanford
Brooks, Billy [WR], Oklahoma
Brooks, Leo [DT], Texas-Austin 70-72
Brown, Don [RB], Houston
Brown, Gary [RB], Penn State 91-95
Brown, Reggie [WR], Alabama State 93-94
Brown, Souny [S], Oklahoma
Brown, Steve [CB], Oregon 83-90
Brown, Tony [CB], Fresno State
Bryant, Domingo [S], Texas A&M 87-88

Bryant, Steve [WR], Purdue	and an Manufactured
Burka: Ed [G], Notre Dame64 Burrough, Ken [WR], Tesas Southern _71841 Burton, Al [DE], Bethume-Cookman76 Bush, Frank [LB], N.C. State8586 Butter, Jim [TE], Tulsa72 Butter, Skip [K], Tesas-Arlington72-77 Butte, Marion [RB], Florida State95 Dlyrd, Richard [DT], So. Mississippi8589 Cardioux, Rich [P], Washington94-95 Campbell, Earl [RB], Texas858 Campbell, Earl [RB], Nearin (OII)77-81 Carnon, Billy [RB], Louisiana State60-65 Carbon, Cody [QB], Baylor87-94 Carroll, John [LB], Texas Tech66 Carroll, Ronnie [G OT],870 Carroll, John [LB], Texas Tech66 Carroll, Ronnie [G OT],870 (Carroll, Ronnie [G OT],881 Carroll, John [LE], Florida State74-75 Carson, John [TE], Georgia60 Carroll, David [C], Wentucky77-84 Carvell, Lary [CB], Iowa State74-88 Caston, Toby [LB], Iouisiana State74-88 Caston, Toby [LB], Iouisiana State74-88 Caston, Toby [LB], Louisiana State74-88 Caston, Toby [LB], Louisiana State74-88 Caston, Toby [LB], Louisian State74-75 Clarke, Rohn [S], Purdue71-74 Cheek, BW [RB], Frasas Outhern64 Chundler, Christ (QB], Washington,75 Charles, John [S], Purdue71-74 Cheek, BW [RB], Frass Southern75 Clarke, Koobe [RB], Behume-Cookman.79-89 Clinc, Doug [LB], Clemson666 Clinton, Charles [CB], San Jose State*87 Cochrane, Kelly [QB], Miami (PI)72 Cole, Hanzy [WR], Texas Christian74 Coleman, Ronme [RB], Alahama A&M481 Compton, Dik [WR], Meassispip90 Coleman, Ronme [RB], Louiselle75 Cowlings, Al [LB], ColaBerkeley87 Davith Carolina Mate75 Cowlings, Al [LB], Colaberkeley74 Cardbon (FR], Louiselle75 Cowlings, Al [LB], Southern76 Daris, Boh [QE], Vigmin76 Daris, Boh [QE], Vigmin	Bryant, Steve [WR], Purdue 82-84
Burrell, Ode (RB), Mississippi State, 64-69 Burrough, Ken [WR], Texas Southern, 71-81 Burton, AI [DE], Bethune-Cookman, 72-77 Butter, Skip [K], Texas-Arlington, 94-95 Carlotter, Skip [K], Portal State, 95 Byrd, Richard [DT], So Mississippi, 35-89 Camarillo, Rich [P], Washington, 94-95 Campbell, Earl [RB], Pexas, 78-84 Campbell, Earl [RB], Pexas, 78-84 Campbell, Earl [RB], Baylor, 87-94 Carpenter, Rob [RB], Miami (OH), 77-81 Carnon, Billy [RB], Louisiana State, 60-63 Carbon, Cody [QB], Baylor, 87-94 Carrenter, Rob [RB], Miami (OH), 77-84 Carrent, Ronnie [G-DT], Sam Houston State, 74-75 Carson, John [TE], Fexas Tech, 60 Carrington, Ed [TE], Virginia, 69 Carroll, Ronnie [G-DT], Sam Houston State, 74-75 Carson, John [TE], Jecos Let, 60 Carren, David [C], W. Kentucky, 77-84 Carter, Par [TE], Notre Dame, 80-85 Castor, Rich [WR], Jackson State, 78-88 Caverels, Ron [LB], Arkansa, 66-68 Cacil, Chuck [S], Arizona, 95 Chancelor, Ken [C], Houston, 64 Chundler, Chris [QB], Vaushington, 95 Chancelor, Ken [C], Houston, 64 Chundler, Chris [QB], Washington, 95 Chancelor, Ken [C], Houston, 64 Chundler, Chris [QB], Washington, 95 Chancelor, Ken [C], Houston, 72 Cheeks, BW [RB], Texas Southern, 72 Cheeks, BW [RB], Texas Southern, 72 Cheeks, BW [RB], Texas Southern, 72 Cheeks, BW [RB], Chemson, 60-66 Clinton, Charles [CB], San Jose State, 87 Cochle, Ray DU, Texas State, 87 Cochle, Kaiphard [D], Anburn, 72 Cheeks, BW [RB], Resas State, 87 Cochle, Ray [DL], Texas State, 87 Cochle, Ray [DL], Caesas State, 87 Cochle, Ray [BB], Bethune-Cockman, 79-80 Clinton, Chris [WR], Meassippi , 90-94 Coeman, Ronne [RB], Mainmi (H), 72 Cole, Hanzy [WR], Texas Christian, 71 Coleman, Ray [DL], Caesas State, 87 Cochle, Eric [RB], Su Texas State, 87 Cochle, Eric [RB], Su Texas State, 87 Cochle, Ray [WR], Texas Christian, 71 Coleman, Ray [M], 10-82 Corok, Ray [M], 10-83 Caushing (C], 10-10-83	Burke Ed IGL Notre Dame 64
Burrough, Ken [WR], Texas Southern .71-81 Burton, Al [DE], Bethune-Cookman	Burrell Ode (RB) Mississioni Seite 64.60
Burton, Al [DE], Bethume-Cookman	Bureauch Kos (WB) Taxas Southass 71.01
Bush. Frank [115], N.C. State	
Butler, Jim [TE], Tulsa72 Butler, Marion [RB], Florida State75 Butte, Marion [RB], Florida State75 Burde, Richard [DT], So. Mississippi85-89 Camarillo, Rich [P], Washington91-95 Campbell, Earl [RB], Texas78-89 Campbell, Earl [RB], Texas78-89 Campbell, Earl [RB], Texas78-89 Campbell, Baylor87-94 Carbon, Cody [QB], Baylor87-94 Carpenter, Rob [RB], Manni (OH)77-84 Carroll, John [LB], Texas Tech66 Carroll, Ronnie [G-DT], Sam Houston State74-75 Carson, John [TE], Georgia60 Carroll, Ronnie [G-DT], Sam Houston State74-75 Carson, John [TE], Georgia60 Carroll, Ronnie [G-DT], Sam Houston State74-75 Carson, John [TE], Chorida State78-84 Carter, David [C], W Kentucky77-84 Carter, David [C], W Kentucky78-84 Carter, Par [TE], Florida State78-86 Caster, Ritch [WR], Lackson State78-86 Caster, Ritch [WR], Lackson State78-86 Caster, Ritch [WR], Lackson State78-86 Caster, Ritch [WR], Lackson State78-88 Caveness, Ron [LB], Arkansas55 Charles, John [S], Purdue71-74 Cheek, Richard [G], Auburn72 Cheeks, BW [RB], Texas Southerm65 Childress, Ray [DL], Texas A&M. 85-95 Cindrich, Ralph [LB], Pinsburgh73-75 Cark, Boobe [RB], Bethune-Cookman980 Cline, Doug [LB], Clemson66 Clinton, Charles [CB], San Jose State87 Cobhes, Rell [QB], Maini (H],72 Cole, Haoy [WR], Texas Christian71 Coleman, Ronnie [RB], Mainwa A&M. 74-81 Compton, Dick [WR], Mexas Christian71 Coleman, Ronnie [RB], Mainwa A&M. 74-81 Compton, Dick [WR], Mexas State87 Cooks, Rayford [DE], No. Texas State87 Couring, Bill [C], Georgia Tech73 Curier, Bill [DB], South Carolina779 Curier, Bill [DB], South Carolina779 Curier, Bill [DB], South Carolina73 Davidson, Gere	Burton, Al [DE], Bethune-Cookman 6
Butler, Skip [K], Texas-Arlington	bush, Frank [LB], N.C. State
Butler, Skip [K], Texas-Arlington	Butler, Jim [TE], Tulsa
Byrd, Richard [DT], So. Mississippi85.89 Caldwell, Bryan [DE], Arizona State	Butler, Skip [K], Texas-Arlington72-77
Byrd, Richard [DT], So. Mississippi85.89 Caldwell, Bryan [DE], Arizona State	Butts, Marion [RB], Florida State
C Caldwell, Bryan [DE], Arizona State — 84 Cambriell, Earl [RB], Texas — 78-89 Campbell, Earl [RB], Texas — 78-89 Campbell, Woody [RB], Northwestern, 67-71 Carnoon, Billy [RB], Louisiana State, 60-63 Carbon, Cody [QB], Baylor, — 87-94 Carpenter, Rob [RB], Mami (OH), … 77-84 Carrell, John [LB], Fexas Tech, … 60 Carrington, Ed [TE], Virginia, … 60 Carrington, Ed [TE], Virginia, … 60 Carron, Romie [G OT], … Sam Houston State, … 74-75 Carson, John [TE], Georgia … 60 Carrell, John [LB], Kexnucky, … 77-84 Cartrell, Romie [G OT], … Sam Houston State … 74-75 Carson, John [TE], Georgia … 60 Carrell, David [C], W Kentucky, … 77-84 Carter, Par [TE], Notre Dame … 80-85 Caster, Rich [WR], Jackson State … 78-80 Caston, Toby [LB], Louisiana State … 78-88 Caston, Toby [LB], Louisian State … 78-88 Caston, Toby [LB], Louisian State … 74-75 Charles, John [S], Purdue … 71-74 Cheek, She [RB], Arkansas … 66-68 Cecil, Chuck [S], Arizona … 655 Childress, Ron [LB], Hrkansas … 66-68 Cecil, Chuck [S], Arizona … 655 Childress, Ray [DL], Texas A&M … 85-955 Cindrich, Ralph [LB], Pirtsburgh … 72-75 Clark, Koobe [RB], Behume Cookman. 79-80 Cline, Doug [LB], Clemson … 60-66 Clinton, Charles [CB], San Jose State" … 87 Coobrane, Retly [QB], Maimi (PI) … 72 Cole: Haoy [WR], Texas Christian … 71-74 Cleek, Rayford [DE], No. Feast State" … 87 Coobrane, Rat [WR], Messissipp … 90-94 Coleman, Ronme [RB], Alabama A&M ~ 74-81 Compton, Dick [WR], Meassistip … 90-94 Coleman, Ronme [RB], Alabama A&M ~ 74-81 Compton, Dick [WR], Meassistip … 90-94 Coleman, Ronme [RB], Alabama A&M ~ 74-81 Compton, Dick [WR], Meassistip … 95- Cook, Rayford [DE], No. Feast State" … 87 Coobel, RJ, EdaFerkeley … 84 Carder, John [LB], Culawolle # 2-83 Cray, Dobie [WR], Howard Payne … 64- Croyle, PH [LB], Claiberkeley … 84 Cardoney Mark [S], Cameron State … 74-80 Culpepper, Ed [DT], Alabama … 72-79 Cury, Bill [C], Georgia Tech … 87- Dawidson, Greng [VR], Isc 77-79 Cury, Bill [C], Georgia Tech … 87- Davidson, Kermy [DF], Suthera … 77-79 Cury, Bill [C], Georgia Tech … 87- Bavidson,	Byrd, Richard (DT), So. Mississippi
Camarillo, Rich [P], Washington	the second secon
Camarillo, Rich [P], Washington	
Campbell, Earl [RB], Texas	Caldwell, Bryan [DE], Arizona State
Camphell, Woody [R0], Northwestern, 67-71 Campon, Billy [R0], Louisiana State, 60-63 Carbon, Cody [QB], Baylor, 87-94 Carpenter, Rob [RB], Maimi (OH),77-81 Carriel, John [LB], Texas Tech. 60 Carroll, Ronnie [G DT], Sam Houston [G DT], Sam Houston State, 74-75 Carson, John [TE], Georgia, 60 Carroll, Ronnie [G DT], Sam Houston State, 74-75 Carson, John [TE], Georgia, 60 Carrer, David [C], W. Kentucky,77-84 Carter, Pat [TE], Florida State, 74-75 Carseell, Larry [CB], Iowa State, 67-68 Casper, Dave [TE], Notre Dame, 80-85 Caster, Rich [WR], Jackson State, 78-80 Caston, Toby [LB], Jouissian State, 87-88 Cavenes, Ron [LB], Arkansas, 66-68 Cecil, Chuck [S], Arizona, 95 Chancelor, Ken [C], Houston, 64 Chundler, Chris [QB], Washington, 95 Chancelor, Ken [C], Houston, 64 Chundler, Chris [QB], Washington, 95 Charles, John [S], Purdue, 71-74 Cheek, Richard [G], Auburn, 72 Checks, BW [RB], Texas Southern, 655 Childress, Ray [DL], Texas A&M, 85-95 Cindrich, Ralph [LB], Pittsburgh, 75-75 Clark, Boobie [RB], Bethune-Cookman, 79-80 Clinton, Charles [CB], San Jose State*, 87 Cobble, Eric [RB], SW. Texas State*, 87 Cobble, Eric [RB], Louisville, 90-94 Coleman, Ronnie [RB], Maimi (H), 72 Cole, Hazy [WR], Texas Christian, 71 Coleman, Rat [WR], Messissipti, 90-94 Coleman, Ronnie [RB], Labanan A&M, 74-84 Compton, Dick [WR], Messissipti, 90-94 Coleman, Rat [WR], Massissipti, 90-94 Coleman, Ronnie [RB], Louisville, 82-83 Crau, Dobie [WR], Howard Payne, 64 Croyle, PH [LB], Cal-Berkeley, 87 Conde, Mark [S], Cameron State, 74-80 Culpepper, Ed [DT], Arizona State, 74-80 Culpepper, Ed [DT], Arizo	
Gamon, Billy [R0], Louisiana State. 60-63 Garbon, Cody [QB], Baylor	Campbell, Earl [RB], Texas
Gamon, Billy [R0], Louisiana State. 60-63 Garbon, Cody [QB], Baylor	Campbell, Woody [RB], Northwestern . 67-71
Carbon, Cody [QB], Baylor	Cannon, Billy [RB], Louisiana State 60-63
Carpenter, Rob [RB], Mami (OH)77-81 Carr Levert [T], No. Central State72-75 Carrell, John [LB], Texas Tech	
Garn Levert [7], No. Central State72-73 Garrell, John [LB]. Texas Tech	
Carrell, John [LB]. Texas Tech. 60 Carrongton, Ed [TE], Virginia. 69 Carroll, Ronnie [G DT], Sam Houston State. 74-75 Carson, John [TE], Georgia 60 Carret, David [C], W. Kentucky. 77-84 Carter, David [C], W. Kentucky. 77-84 Carwell, Larry [CB]. Iowa State. 67-88 Casper, Dave [TE], Notre Dame. 80-85 Caster, Rich [VR], Jackson State. 78-80 Caster, Rich [VR], Jackson State. 71-74 Check, Richard [G], Auburn. 72-72 Charles, John [S], Purdue. 71-74 Check, B&W [RB], Texas Southern. 65 Childress, Ray [DL], Texas A&M. 85-95 Childress, Ray [DL], Texas Southern. 65 Cohildress, Ray [DL], Texas Southern. 79-80 Chine, Doug [LB], Clemson 60-66 Clinton, Charles [CB], San Jose State* 87 Cochrane, Kelly [OB], Miami (PI) 72 Cole, Jinzy [WR], Texas Christian. 71 Coleman, Rat [WR], Messissippi . 90-94 Coleman, Ronne [RB], Alahama A&M. 74-81 Compton, Dick [WR], McMurray 65 Cooks, Rayford [DE], No, Texas State* 87 Cooker, John [LB], OkLaberts 87 Cooker, John [LB], Oklahoma State. 80-82 Concey, Mark [S], Cameron State 75 Cowlings, AI [LB], USC. 75-74 Craft, Donnie [RB], Lousville 82-83 Craft, Donnie [RB], Lousville 82-83 Craft, Donnie [RB], Lousville 82-83 Crafter, Hil [JB], South Carolina. 77-79 Curry, Bill [C], Georgia Tech. 75-79 Curry, Bill [C], Georgia Tech. 87-80 Davidson, Kermy [DT], SU. 94-95 Davidson, Nermy [C], Scuthern 70 Davis, John	Carp Longer [T] No. Consul Corp. 72.73
Carrington, Ed. [TE], Virginia	Gan teven [1], No. Central State
Carroll, Ronnie [G-DT]. Sam Houston State	
Sam Houston State	Carrington, Ed [TE], Virginia
Sam Houston State	Carroll, Ronnie [G/DT],
Carson, John [TF], Georgia	Sam Houston State
Carter, David [C], W. Kentucky	Carson, John [TE], Georgia
Carter, Pai [TE]. Florida State94 Carwell, Larry [CB]. Iowa State80.85 Casper, Dave [TE], Notre Dame80.85 Caster, Rich [WR], Jackson State87.80 Caston, Toby [LB], Louisiana State87.80 Caston, Toby [LB], Arkansas66.68 Cecil, Chuck [S], Arizona95 Chancelor, Ken [C], Houston64 Churdler, Christ [QB], Washington95 Charles, John [S], Purdue71.74 Check, B&W [RB], Texas Southerm65 Childress, Ray [DL], Texas A&M85.95 Charles, John [S], Purdue71.74 Check, B&W [RB], Texas Southerm65 Childress, Ray [DL], Texas A&M85.95 Charles, Goobe [RB], Bethune-Cookman.79.80 Cline, Doug [LB], Clemson60.66 Clinton, Charles [CB], San Jose State*87 Cobbie, Eric [RB]; S.W. Texas State*87 Cochrane, Kelly [QB], Miami (P1)27 Cole: Linzy [WR], Texas Christian71 Coleman, Rart [WR], McMurray65 Cooks, Rayford [DE], No. Texas State*87 Cooker, John [LB], Oklahoma State, 38-82 Conce, Mark [S], CanBerkeley84 Corker, John [LB], Chalerkeley84 Corker, John [LB], Chalerkeley75 Cowlings, Al [LB], Cal-Berkeley75 Cowlings, Al [LB], Cal-Berkeley74-80 Culp. Curdey [DT], Arizona State74-80 Culp. Curdey [DT], Arizona State75 Curving, Ball [C], Cal-Berkeley71-79 Curry, Ball [C], Georgia Tech75 Curving, Carv [DE], Oklahoma State74-80 Culp. Curdey [DT], Arizona State75 Curving, Ball [C], Georgia Tech75 Curving, Ball [C], Georgia Tech75 Curving, Ball [C], Georgia Tech75 Davidson, Greg [C], No, Iexas87 Davidson, Kermy [DT], Arizona State75 Davidson, Kermy [DT], Arizona State75 Davidson, Kermy [DT], Arizona State75 Davidson, Kermy [DT], Su75 Davidson, Kermy [DT], Su75 Da	Carter, David [C], W Kentucky 77.8.
Carvell, Larry [CB], Iowa State	Carter, Pat [TF], Florida Sense
Gasper, Dave [TE], Notre Dame	
Caster, Rich [WR], Jackson State	
Caveness Ron [LB] Arkansas. 66-68 Cavels, Ron [LB] Arkansas. 66-68 Cavel, Chuck [S], Arizona. 64 Cavel, Chuck [S], Arizona. 65 Cavel, Chuck [S], Arizona. 65 Childress, Ron [LG], Houston	Casper, Dave [TE], Notre Dame
Caveness Ron [LB] Arkansas. 66-68 Cavels, Ron [LB] Arkansas. 66-68 Cavel, Chuck [S], Arizona. 64 Cavel, Chuck [S], Arizona. 65 Cavel, Chuck [S], Arizona. 65 Childress, Ron [LG], Houston	Caster, Rich [WR], Jackson State 78-80
Cecil, Chuck [S], Arizona	Caston, Toby [LB], Louisiana State
Cecil, Chuck [S], Arizona	Caveness, Ron [LB], Arkansas
Chancelor, Ken [C], Houston	Cecil, Chuck [S], Arizona
Charles, John [S], Purdue	Chancelor, Ken [C], Houston 64
Chieles, John [S], Purdue	Chundler Chris IORI Washington 05
Check, Richard [G], Auburn	
Checks, B.W. [RB], Texas Southern	Chools Richard (C), tokura
Childress, Ray [D1], Texas A&M	Check, Renard [0] Auburn.
Cindrich, Ralph [LB], Pitsburgh. 73-75 Clark, Boobe [RB], Bethune-Cookman. 79-80 Cline, Doug [LB], Clemson. 60-66 Clinton, Charles [CB], San Jose State*87 Cobhee, Eric [RB], S.W. Texas State*87 Cochene, Kelly [QB], Miami (P1)72 Cole, Linzy [WR], Texas Christian71 Coleman, Ronnie [RB], Alafsama A&M. 74-81 Coleman, Ronnie [RB], Alafsama A&M. 74-81 Compton, Dick [WR], Mexissisippi90-94 Coleman, Ronnie [RB], Alafsama A&M. 74-81 Compton, Dick [WR], Mexississippi90-94 Coleman, Ronnie [RB], Alafsama A&M. 74-81 Compton, Dick [WR], McMurray65 Cook, Anthony (DE/DT]. South Carcolina Mate	
Clark, Boobie [BB], Berhunc-Cookman. 79-80 Clinc, Doug [LB], Clemson60-66 Clinton, Charles [CB], San Jose State*87 Cobble, Eric [BB], S.W. Texas State*87 Cochrane, Relly [QB], Miami (FL)72 Cole: Jinzy [WR], Texas Christian71 Coleman. Part [WR], Messisippi90-94 Coleman. Ronnie [RB], Alahama A&M. 74-81 Compton, Dick [WR], Messisippi	Childress, Ray [DL], Texas A&M85-95
Clark, Boobie [BB], Berhunc-Cookman. 79-80 Clinc, Doug [LB], Clemson60-66 Clinton, Charles [CB], San Jose State*87 Cobble, Eric [BB], S.W. Texas State*87 Cochrane, Relly [QB], Miami (FL)72 Cole: Jinzy [WR], Texas Christian71 Coleman. Part [WR], Messisippi90-94 Coleman. Ronnie [RB], Alahama A&M. 74-81 Compton, Dick [WR], Messisippi	Cindrich, Ralph [LB], Pittsburgh73-75
Clinton, Charles [CB], San José State*87 Cobble, Eric [RB], S.W. Texas State*87 Cochrane, Kelly [QB], Miami [H]	Clark, Boobie [RB], Bethune-Cookman. 79-80
Clinton, Charles [CB], San José State*87 Cobble, Eric [RB], S.W. Texas State*87 Cochrane, Kelly [QB], Miami [H]	Cline, Doug [LB]. Clemson
Cobble, Eric [BB], S.W. Texas State*87 Cochrane, Relly [QB], Miami (PL)72 Cole: Juay [WR], Texas Christian	Clinton, Charles ICBI, San Jose State# 87
Cochrane, Kelly [QB], Miami (FL)	Cobble, Eric (RB), S.W. Texas State# 87
Cole, Linzy [WR], Texas Christian	Cochrane Kelly [OB] Miami (U) 77
Coleman, Part [WR], Mississippi	
Coleman. Romne [RB]. Alabama A&M. 74-81 Compton, Dick [WR]. McMurray	
Comption, Dick [WR], McMurray	
Cook. Anthony (DE/DT). South Carrollua State	Coleman, Ronnie [RB], Alabama A&M 74-81
South Carolina State         95           Cooks, Raytord [DE], No. Tesas State*         87           Cooper, Joe [K], Cal-Berkeley         84           Corker, John [LB], Oklahoma State         80-82           Conney, Mark [S], Cameron State         75           Cowlings, Al [LB], USC.         73-74           Craft, Donnie [RB], Lousvolle         82-83           Craye, Dobnie [WR], Howard Payne         64           Croyle, Phil [LB], Cal-Berkeley         71-73           Culp, Curley [DT], Arizona State         74-80           Cumpepper, Ed [DT], Alabama         62-63           Curningham, Dick [LB], Arkamsas.         73           Curroy, Bill [C], Georgia Tech         73           Curnor, Chris [WR], Klonera State         74-80           Curroy, Bill [C], Georgia Tech         73           Curnor, Chris [WR], Oktahoma St.         62-68           Darby AI [WR], Florida         76           Darington, Chris [WR], Welly, Were State*         87           Daum, Mitch [TE], Wyonning         87           Davidson, Kermy [DI], ISU         94-95           Davidson, Kermy [DI], ISU         94-95           Davidson, Kerm [WR], Citadel         66           Davis, John [G.C], Georgia Tech         87-88	
Cooks, Rayford [DE], No. Texas State"87 Cooper, Joe [K], CabBerkeley	Cook. Anthony [DE DT].
Cooks, Rayford [DE], No. Texas State"87 Cooper, Joe [K], CabBerkeley	South Carolina State
Cooper, Joe [K], CabBerkeley	Cooks, Rayford [DE], No. Texas State#
Cortney, Mark [5], Cameron State	Cooper, log [K], Cal-Berkeley 84
Cortney, Mark [5], Cameron State	Corker, John HBL Oldahoma State 80.87
Cowlings, AI [LB], USC. 73-74 Craft, Donnie [RB], Lousville 82-83 Crag, Dobie [WR], Howard Payne	Cotney Mark [S1 Common Series 72
Craft. Donnie [RB]. Louisville 82-83 Craug. Dobie [WR]. Howard Payne	Condinor ALIER 180 777
Cray, Dobie [WR], Howard Payne	Cell Domain [BH] 1
Croyle, Phil [Lå], Cat-Berkeley	Cram Donnie [Rh], Louisville
Croyle, Phil [Lå], Cat-Berkeley	Craig, Dobie [WR], Howard Payne
Culpepper, Ed [DT], Alabama	Croyle, Phil [LB], Cal-Berkeley
Culpepper, Ed [DT], Alabama	Culp, Curley [DT], Arizona State
Curningham, Dick [LB], Arkansas	Culpepper, Ed [DT], Alabama
Currier, Bill [DB], South Carolina	Cunningham, Dick [LB], Arkansas, 75
Cutsinger, Gary [DE], Oklahoma St62-68 Darby, Al [WR], Fiorida	Currier, Bill (DB), South Carolina, 77,79
Cutsinger, Gary [DE], Oklahoma St62-68 Darby, Al [WR], Fiorida	Curry Bill [C]. Georgia Tech 73
D Darby AI [WR], Florida	Cutainner Gar IDEL Oldahama St. 63.68
Darby, AI [WR], Florida	
Darrington, Chris [WR], Weber State*87 Daum, Mitch [TE], Wyoming	D
Darrington, Chris [WR], Weber State*87 Daum, Mitch [TE], Wyoming	Darby AI [WR], Florida
Dauin, Mirch [TE], Wyoming	Darrington, Chris [WR], Weber State*
Davidson, Greg [C], No. Texas	Daum Mitch ITEL Weaming 87
Davidson, kerny [Di], 151	Davidson, Greg [C], No. Jexus
Davidson, Pere [WR], Citadel	Davidson, Kenny [DE], 181 04.95
Davis, Bob [QB], Virginia	Davidson Pete IWRI Cundel 40
Davis, Bruce [T], UCLA	Davis Rob (OR) Vienning
Davis, Donnie [TE], Southern 70 Davis, John [G.C], Georgia Tech. 87-88 Davis, Marvin [LB], Southern 74 Davis, Mike [CII], Cincinnati 94 Dawkins, Joe [RB], Wisconsin 70-74, 76 Dawson, Doug [G], Texas 90-93	Dates Borr (7) 1611
Davis, John [G.C], Georgia Tech	Davis, Bruce [1], UCLA
Davis, John [G.C], Georgia Tech	Davis, Donnie [TE], Southern0
Davis, Marvin [LB], Southern 74 Davis, Mike [CB], Cincinnati 94 Dawkins, Joe [RB], Wisconsin 70-71, 76 Dawson, Doug [G], Texas 90.95	Davis, John [G/C]. Georgia Tech
Davis, Mike [CB], Cincinnati	Davis, Marvin [LB], Southern
Dawkins, Joe [RB], Wisconsin 70-74, 76 Dawson, Doug [G], Texas 90-95	Davis, Mike [CII], Cincinnari 0a
Dawson, Doug [G], Texas. 90.93 Dawson, Rhert (WR], Florida State. 72	Dawkins, Joe [RB], Wisconsin 70-71 76
Dawson, Rhett [WR], Florida State72	Dawson, Doug [G], Texas 00.04
and the property correct state2	Dawson, Rhett (WR), Florida State, 71
	a state of the period state 2

96 Houston Oilers

Dean, Jimmy [DE], Texas A&M
Del Greco, Al IKI, Auburn
Dempsey. Tom [K], Palomar, J.C
Dewveall, Willard [TE], SMU
Dickenson, Bo [RB], Mississippi So63
Dickey, Lynn [QB], Kansas State71-75
Dietrich, John [K], Ball State"
Dirden, Johnnie [WR], Sam Houston 78
Dishman, Cris [CB], Purdue
Dixon, Joe [DT]. Tulsa 87
Dodge, Kirk [1.B]. Nevada-Las Vegas
Donaldson, Jeff [S], Colorado
Domres, Tom [DT], Wisconsin 68-71
Donnalley, Keviu [TG]. No. Carolina
No. Carolina
Douglas, John [CB]. Texas Southern 69-70
Dressel, Chris [TE], Stanford
Drewrey, Willie [WR], W. Virginia85-88, 93
Drungo, Elbert [T], Tennessee State 69-77
Dukes, Mike [LB]. Clemson
Dumas, Mike [S], Indiana
Dumas, Mike [S], Indiana
Duncan, Curtis [WR], Northwestern 87-93
Duniven, Tom [QB], Texas Tech 77-78
E
Eaglin, Larry [CB], S.F. Austin
Eason, Bo [S], Cal-Davis
Fatuan, Irt [T], UCIA
Eaton, Tracey [S], Portland St
Eccles, Scott [TE], F. New Mexico* 87
Edwards, Emmett [WR], Kansas
Edwards, Stan [RB], Michigan 82-86
Elkins, Lawrence [WR], Baylor
Ellender, Richard [WR], McNeese State. 79
Fl-Mashtoub Hicham [C].
Arizona
Frans Josh (DT)
Mahama-Birmingham
Evans, Robert [E], Texas A&M
Evans, Norman [T]. Texas Christian
Eyre, Nick [T], BYU
F
Fairley, Leonard [S], Alcorn A&M74
Fairs, Eric [LB], Memphis State 86-91
Farr, Miller [CB], Wichita State
Faryniarz, Brett [LB], San Diego State
Faulkner, Stanley [1], Texas
Fanning, Stan [DE], Idaho
Fanucci, Mike [DE], Arizonia State 73
Ferguson, Gene [T], Norfolk State 71-72
Fields, Angelo [T], Michigan State
Plannery, John [G C]. Syracuse 91-94
Ployd, Don [DE], Texas Christian 60-68
Hoyd (Scabron), Malcolm (WR),
Fresho St
Fonte, James [QB], Delaware Valley74, 76
Ford, Bernard [WR], Central Florida90
Ford Henry IDEI, Arkansas
Foster, Eddie [WR], Houston
Foster, Jerome [DE] Ohio State
Fowler, Jerry [G]. N.W. Louisiana
Fox, Scott [LB], Austin Peay*
France, Doug [T], Ohio State
Franklin, Jerrell [G], Southern*
Frazier, Wayne [C], Auburn
Ferzier Willie [11]
Arkansas A&M 64-65, 71, 75
Freelon, Solomon [G], Grambling
Frey, Dick [G], Texas A&M
Frey, Dick [G], Texas A&M
Frongillo, John [C], Baylor
Fuller, William [DE], No. Carolina
Funchess, Tom [T], Jackson State 71-73
Furrer, Will [QB], Virginia Tech
G
Garcia, Teddy IKI, N.E. Louisiana
Garcia, Teddy [K], N.E. Louisiana

Golic, Mike [DT]. Notre Dame	.85-87
Goode, Tom (C). Mississippi State -	
Goodman, Brian [G], UCLA	75-74
Gordon, Bobby [S], Tennessee	
Gossett, Jeff [P], E. Illinois	
Graf, Rick [LB], Wisconsin	91.92
Granger, Hoyle [RB], Mississippi St. 6	6-70.72
Grant, Ken [G], Howard Payne	
Gray, Jerry [CB], Texas	92
Gray, Leon [OT], Jackson State	79-81
Gray, Mel (KR/WR), Purdue	
Greaves, Gary [DE], Miami (FL)	
Green, Dave [P], Ohio	
Gresham, Bob [RB], W. Virginia	. 73-74
Griffin, Larry [D8]. No. Carolina	
Grimsley, John [LB], Kentucky	.84-90
Groman, Bill [WR], Heidelberg60	
Groth, Jeff [WR], Bowling Green	79-80
Gruneisen, Sam [C], Villanova	
Guy, Buzz [G], Duke	
Guidry, Paul [LB]. McNeese State	
Guzik, John [LB], Pittsburgh	61
H	
Hadl, John [QB], Kansas	
Hagwood, Rickey [DE], So. Carolin	
Haik, Mac [WR], Mississippi	68-71
Hall, Ken [RB]. Texas A&M	
Hall, Lemanski [LB], Alabama	
Hamm, Bob [DE], Nevada Reno	
Hannah, Travis [WR], USC	
Hardeman, Don [RB], Texas A&L	.75-77
Harris, Corey [WR], Vanderbilt	
Harris, Larry [G], Oklahoma State	
Harris, Leonard [WR], Texas Tech .	87.93
Harris, Odie [S.CB], Sam Houston-	St
Hartwig, Carter [DB], USC	
Harvey, Claude [LB], Prairie View.	
Harvey, Jim [G]. Mississippi	
Hatchett, Derrick [CB], Texas	
Hatfield, Mark [7], Bisbop's (Q)	
Havig, Dennis [G], Colorado	
Hawkins, Nat [WR], Nevada-Las Vej	
Hayes, Jim [DT], Jackson State	



Hendrickson, Steve [HB/FB]. 95 Hill, Greg [CB]. Oklahoma State

RB Hoyle Granger

gton"8 state	Hill, Kent [G], Georgia Tech times, Glen Ray [T], Arkanxas Hinton, Edide [WR], Oklahoma Hoage, Terry [S], Georgia Hoagin, Fred [C], Pittsburgh	
	ton Oilers	

Hotiman, Dalton [RB]. Baylor ..... Holston, Mike [WR], Morgan State ... 81-84 Hopkins, Andy [RB], S.F. Austin 71 Hopkins, Brad [T], Illinois 93-95 Hopkins, Roy [RB], Texas Southern .67-71



QB Archie Manning
Houston, Ken [S], Prairie View
Howell, Pat [G], USC
Howfield, Ian [K], Tennessee
Humphrey, Buddy [QB], Baylor
Hunt, Calvin [C], Baylor
Hunt, Daryl [LB], Oklahoma
Hunt, Kevin [T], Doane (NE)
Hunter, Herman [RB], Tennessee St*
Hunter, Torey [CB], Washington M95
Husmann, Ed [DT], Nebraska
I
Jackson, Andrew [RB], Iowa State
Jackson, Bob [RB], New Mexico State 64
Jackson, Kenny [WR], Penn State 89
Jackson, Sean [RB], Florida State
Jackson, Stere (CB), Purdue
Jacobs, Ray [DT], Howard Payne
James, Arrike [TE], Delta State
James, John [P], Florida
Jamison, Al [T], Colgate 60-62
Jancik, Bobby [5], Lamar Tech
Jaquess, Pete [CB], New Mexico
Jefferson, Charles [DB], McNeese St., 79-80
Jefferson, Thad [LB], Hawaii#
Jeffires, Haywood [WR], N.C. State
Jenkins, Al [G], Morris Brown
Johns. Pete [S], Tulane
Johnson, Al [S], Cincinnati 72-78
Johnson, Alex [WR], Miami (FL)
Johnson, Benny [CB], J.C. Smith70-73
Johnson, Billy [WR/KR], Widener74-80
Johnson, Byron [LB], Baylor*
Johnson, Charley [QB], New Mex. St. 20-71
Johnson, Ezra [DE], Morris Brown 90-91
Johnson, John H. [RB], Arizona State66
Johnson, Kenny [S], Mississippi St 86-89
Johnson, Lee [P], BYU
Johnson, Mike [DF], Illinois
Johnson, Rich [RB], Illinois
Johnson, Richard [CB], Wisconsin
Johnson, Tracy [FB], Clemson
Johnson, Walter [LB], Louisiana Tech .87-88
Johnston, Mark [CH], Northwestern, 60-63
Joiner, Charlie [WR], Grambling
Joiner, Tim [LB], LSU
Jolley, Lewis [RB], No. Carolina 72-75
Jones, Gene [CB], Rice
Jones, Harris [G], J.C. Smith
Jones, Quintin [S], Pittsburgh
Jones, Sean [DE], Northeastern
Jones Spike IPI, Georgia 70
Jones, Spike [P], Georgia
Jones, Victor (RB), LSU 90-91
benness community accountered and allows)

	-
Jones, Willie [DE], Kansas State	57
Joyner, Larry [5], Minnesota*	87
Joyner, Willie [RB], Maryland	44
K	
Kafennzis, Kurt [S], Hawair*	87.
Kay, Bill [CB], Purdue 814	83
Kellemeyer, Doug [G], BYU*	37
Kelley, Mike [C/G], Notre Dame	17
Kelly Bob (DT) New Mexico State 614	12
Kempl, Florian [K], Pennsylvania	44
Kempl, Florian [K], Pennsylvania 82-5 Kendalf, Chuck [S], UCLA	50
Kendalf, Chuck [S], UCLA	35
Kennedy, Mike [DB], Toledo	S4.
Kerbow, Randy [WR], Rice	24
Kidd, Billy [C], Houston	\$7
Kennard, Ken [DE], Cargelo State	10
Kinger Steve [1 B] Termescen 74.7	20
King Claude [RB] Houston	3
King, Kenny [RB], Oklahoma	70
Kinney, George [DE], Wylie Kirk, Ernest [DE], Howard Payne	17
Knight, Leander [S], Montclair State	10
Knoff, Kurt [DB], Kansas	8
Koncar, Mark [T], Colorado	32
Kotz, Jack [1], venn state Knight, Leander [S], Montclair State Shoff, Kurt [DB], Kansas	13
Kush, Rod [S]. Nebraska-Omaha85-8	50
	-
Ladd, Ernie [DT], Grambling	NY .
Lanphear, Dan [DE], Wisconsin	22
Larkin, Frie [T], Miami (EL)*	÷.
Laraway, Jack [LB], Pordue	11
Lee, Jackey [OB], Cincinnati, 60-63, 66-6	7
Lewis, Lakey [QB], Cincinnan., 60-63, 66-6 Leedbetter, Monte [WR], N.W. Louisiana, G. LeMoine, Jim [G], Utah State	2
LeMoine, Jim [G]. Utah State	5
LeVias, Jerry [WR], SMU	0
Leavis, Darryll [CB], Arizona	5
Lewis, Richard [LB], Portland State Lewis, Roderick [TE], Arizoni 93-5	2
Leuis, Roderice [1E], Arizons	6
Logan James [[B] Memphis	5
Lou. Ron ICL Arizona State 72-73-7	6
Loveall, Calvin (CBL Idaho) 8	ŝ.
Luck, Oliver [QB], W. Virginia. 82-8	6
Lumpkin, Ron [CB], Arizona State	5
Lumpkin, Ron [CB], Arizona State	5
Lyday, Allen [S], Nebraska	7
Lyles, Robert [LB], TCU	0
M	
Madsen, Lynn [DE], Washington8	6
Maggs. Don [T/G]. Tulane 86-9	2
Majors, Joe [DB]. Florida State 6	0
Manning, Archie [QB], Mississippi	1
Maples, Boody [C], Baylor,	0
Marcontell, Ed [G], Lamar Tech	-
Marshall, Rich [DT], S.F. Austin	8
Marshall, Wilber [LB], Florida	4
Martin, Charles [DT], Livingston 8	7
Martin, Emanuel [CB], Alabama State9	5
Maston Le'Shai IRBI Baylor 03.0	4
Multheus, Bruce [G C T], USC	ŝ.
Matuszak, John [DT], Tampa 7	3
Mauck, Carl [C], Southern Illinois	1
Maxwell, Tommy (S), Texas A&M	4
Mayo, Ron ITEL Morean State 7	3
Mays, Damon [WR], Missouri	3
Mayes, Ben [DT], Drake	0

McCollum, Bubba [DT], Kentucky 74 McConnell, Brian [LB]. Michigan

McDole, Ron [DE], Nebraska 62 McDonald, Keith [WR], San Jose St.\* 87 McGbee, Kanavis [DE], Colorado.....95 McKeehan, James [TE], Texas A&M...95 McLeod, Bob [TE]. Abilene Christian ...61-65 

73

'96 Houston Oilers 148

McNeil, Gerald [WR], Baylor	
McNeil, Clifton [WR], Grambling	
McPherson, Don [QB]. Syracuse	
Meadows, Darryl [DB], Toledo	
Meads, Johnny [LB], Nicholls State	
Meredith, Dudley [DT], Lamar Tech. 65, 68	
Merkens, Guido [DB/WR],Sam Hou., 78-80	
Meyer, John [LB]. Notre Dame	
Michael, Rich [T], Ohio State	
Mikolas, Doug [NT], Portland State88	
Miller, Bill (DT), N. Mexico Highlands 62	
Miller, Clay [T], Michigan*87	
Miller, Ralph [G], Alabama State	
Mills, John Henry [TE/LB].	

Wake Forest .... Milstead, Charles [QB], Texas A&M., 60-61 Miotke, Frank [WR], Grand Valley St. 91 Mitchell, Leroy [CB], Texas Southern . 69-70 Montgomery, Greg [P], Michigan St. ...88-93 Montgomery, Mike [WR]. Kansas State ... 74 Moran, Eric [T], Washington 84-86 Moriarty, Larry [FB], Notre Dame ...., 83-86 Mrosko, Bob [TE], Penn State .89 Murphy, Mike [LB], S.W. Missouri State .. 79 Musgrove, Spain [T], Utah State 10 N

Naponic, Bob [QB], Illinois	
Neil, Kenny [DE], Iowa State*	.87
Nelson, Benny [S], Alabama	
Nery, Ron [DE], Kansas State	
Newsome, Tony [CB], S.F. Austin	
Nicholson, Oliver [LB], Texas South	cm75
Niclsen, Gifford [QB], BYU	78-85
Nix, Kent [QB], Texas Christian	
Norgard. Erik [C.G]. Colorado	90.95
Norton, Jim [5]. Idaho	60-68
Nunley, Jeremy [DE], Alabama	.94-95
0	

Odom, Sammy [LB], N.W. Louisiana
Olerich, Dave [LB], San Francisco
Oliver, Hubert [FB], Arizona
Onesti, Larry [LB], Northwestern
Orlando, Bo [S], West Virginia
Otto, Bob [DE], Idaho State*
Owens, Joe [DE], Alcorn State
P

Parker, Willie [DT], Arkansas AM&N 67-70 Parks, Billy [WR], Cal St.-Long Beach 73-75 75 Parks, Dave [WR]. Texas Tech ..... 86-87 Parks. Jeff [TE], Auburn Paesley, Cliff [P], Oklahoma State ..... 77-82 Pastorini, Dan [QB], Santa Clara ...... 71-79 Peguese, Willis [DE], Miami (FL) ......90-92 Perkins, Willis [G], Texas Southern . 61, 63 Perlo, Phil [G], Maryland . 60 Petersmark, Brett [C], E. Michigan\* 87 Pettyjohn, Barry [T], Pittsburgh 87 Phillips, Wes [T], Lenoir Rhyne 79 Pinkett, Allen [RB], Notre Dame 86-91 Post, Dickie [RB], Houston 71 Pritchard, Ron [LB], Arizona State.....69-72 Q Quinn, Steve [C], Notre Dame 68

R Randall, Tom [G], Iowa State

Randle, Tate [DB], Texas Tech		
Ransom, Brian [QB], Tennessee St.,.	85-84	
Reaves, John [QB], Florida		
Reed, Alvin (TE). Prairie View	.67-72	
Reed, Leo [G], Colorado State		
Regner, Tom [G], Notre Dame	67.72	
Reid. Jim [T/G]. Virginia		
Reihner, Geo. [G], Penn State77-	80, 82	
Reinfeldt, Mike [5], WisMilwaukee.	76-83	
Renfro, Mike [WR], TCU	78-85	
Rhome, Jerry [QB], Tulsa		
Rice, Andy [DT]. Texas Southern		
Rice, Floyd [LB], Alcorn A&M	.71-73	
Rice, George [DT], Louisiana State	66-70	
Richardson, Bucky [QB], Texas A&M.	.92-94	
Richardson, Mike [RB], SMU		
Rieves, Charles [LB], Houston.		
Riley, Avon [LB], UCLA	.81-86	
Roaches, Carl [KR], Texas A&M		
Roan, Michael [TT], Wisconsin		
Roberts, Guy [LB], Maryland		
Roberts, Tim [DT], So. Mississippi	.92-94	
Robertson, Bob [T], Illinois		
Robertson, Marcus [S], Jowa St	.91-95	
Robinson, Eddie [LB], Alabama St		
Robinson, Paul (RB), Arizona		
Rodgers, Willie [RB]. Kenrucky St		
Romano, Jim [C], Penn State		
Rossovich, Tim [LB], USC		
Rozier, Mike [RB], Nebraska		
Rucker, Conrad [TE], Southern	.78-79	
Rudolph, Council [DE], Kentucky S	172	
Rushing, Marion [LB], So. Illinois		
Russell, Devele [WR], Arkansas S	95	
Salem, Harvey [T], Cal-Berkeley	.83-86	
Sampson Grag [T] Stanford	72,78	

Sampson, Greg [T], Stanford.... Saul, Ron [G]. Michigan State 10.75 Sawyer, John [TE], So, Mississippi 75.70 Severson, Jeff [5], Cal St.-Long Beach...73-74 Simonsen, Todd [T], So. Dakota State .76 Skaugstad, Daryle [DT]. Cal-Berkeley...81-82 Slaughter, Webster [WR].

92.94 San Diego State, Sledge, Leroy [RB], Bakersfield J.C. 71



G John Schuhmacher

Small, Donovan [5], Minnesota*
Smiley, Tom [RB], Lamar Tech
Smith. M [LB]. Utab State
Smith, Bob [5]. Miami (OH)
Smith, Bubba [DE], Michigan State 75-76
Smith, Dave [RB] Ripon
Smith, Dave [WB], Indiana (PA)
Smith, Doug [DT]. Auburn

'96 Houston Oilers 149

and the second	
Smith, Larry [LB], Kentucky*	
Smith, Sid [C], USC	
Smith, Inu [WR], Nebraska	80.86
Smith, Tody [DE], USC	73.76
Sochia, Brian [DT], N.W. Oklahoma	83-85
Sowells, Rich [DB], Alcorn State	
Spears, Anthony [DE], Portland Sta	tc89
Spence, Julian [S], Huston-Tilotson	60-61
Spikes, Jack [RB], Texas Christian - Stabler, Ken [QB], Alabama	
Stabler, Ken [QB], Alabama	.80-81
Steinfeld, Al [G/T], C.W Post	
Steinkuhler, Dean [G T]. Nebraska	.84-91
Stemrick, Greg [CB], Colorado St. Stensrud, Mike [DT], Iowa State	75-82
Stensrud, Mike [DT], Iowa State	-79-85
Stepnoski, Mark [C], Pittsburgh.	
Stub, Carel [DT], Nebraska	
Stoepel, Terry [T], Tulsa	70
Stone, Donnie [RB], Arkansas	
Stotter, Rich [LB], Houston	
Strahan, Arthur [DE], Texas Souther	
Stringer Art [LB], Ball State	
Strong, Jasper [WR], Illinois	
Stroth, Vince [G], BYU Studaway, Mark [DF], Tennessee	
Studdard, Les [C], Texas	01
Sturm, Jerry [C], Illinois	71
Suci, Bob [S], Michigan State	
Suggs, Walt [T], Mississippi State	62.71
Sullivan, Kent [P], Cal-Lutheran	
Superick, Steve [P], West Virginia*	87
Superick, Steve [P], West Virginia* - Sutton, Mickey [S], Auburn	66
Swatland, Dick [G], Noire Dame	68
T	
Talamini, Bob [G]. Kentucky	60.67
Tasker, Steve [WR], Northwestern	
Tatum, Jack [DB], Ohio State	80
Taylor, Altie [RB], Utah State	76
Taylor Linnel (WR)	
New Mexico Highlands	67-68
New Mexico Highlands. Taylor, Malcolm (DE), Tenn. St., 82	85.86
Teeter, Mike [DE], Michigan	.93-94
Thomas, Bill [RB], Boston College	73
Thomas, Dee [CB], Nicholls State Thomas, Earl [WR], Houston	
Thomas, Earl [WR]. Houston	76
Thomas, Lee [DE], Jackson State	1.0175
Thomas, Rodney [RB], Texas A&J Thomas, Stan [T], Texas	195
Thomas, Stan [T], Texas	.93-95
Thomaselli, Rich [RB], West Virginia Wesleyan Thompson, Emmuel [CB], Texas A& Thompson, Ted [LB], SMU	
West Virginia Wesleyan	.81-82
Thompson, Emmuel [CB], Texas A&	1- 87
Thompson, Ted [LB], SMU	75-84
Thornton, James [TE], Cal St -Fulleru	in
Tilleman, Mike [DT], Montana	71-72
Tillman, Spencer (RB),	650.7
Oklahoma	92.94
Tobin, Bill [RB], Missouri	
Tolar, Charles [RB], N.W. Louisiana Tolbert, Jim [CB], Lincoln Tolliver, Billy Joc [QB], Texas Tech.	.00-00
Tolliger Billy for [OB] Terry Tech	0.1
Towns, Morris [T], Missouri	77.83
Trammell, Allen [S], Florida	66
Trask, Orville [DT]. Rice	60.61
Trull, Don [QB], Baylor	61-69
Tuatagaloa, Natu IDT/DEL Californi:	1. 95
Tullis, Willie [DB], Troy State	81-84
Turner, Dwain [DT], Rice*	
U	
Underwood, Olen [LB], Texas	66-70
V	
Valentine: Ira [RB], Texas A&M	87
Vanoy, Vernon [DT]. Kansas.	74
VPANEY, CIVID IDI DEL Houston, U.2.	20.50
Verhulst, Chris [TE], Chico State	88.80
Viltz, Theo [CB], USC	66
Vogel, Paul [LB], South Carolina*	
Voight, Mike [RB], No. Carolina	
W	
Wainscott, Lloyd [LB], Texas	69.70
Walker, Gary [DT], Anburn	.95
Walker, Wayne [K], N.W. Louisiana	68
Wallace, Ray (FB), Purdue	80-87
WILLIAM THE ATTACK AT A TOTAL AT A	
Wallner, Fred [G], Notre Dame, Walls, Herkie [WR], Texas	

Walsh, Ward [RB]. Colorado71-72
Walters, Joey [WR], Clemson
Walton, Sam [T]. East Texas State
Washington, Ted [LB], Miss. Valley 73-82
Washington, Vic [RB], Wyoming
Watson, Ed [LB], Grambling
Webster, George [LB], Michigan St67-72
Wegener, Bucky [DT], Missouri
Weger, Mike [5], Bowling Green
Weir, Sammy [WR], Arkansas State
Wellman, Gary [WR], USC



1.B Ted Washington

Wells Robert [T], J.C. Smith
Wells, Terence [RB], So. Mississippi74
Wharton, Hogan [G], Houston
White, Bob [RB]. Ohio Stare
White, Jun [DE], Colorado State 74-75
White, John [TE], Texas Southern 60-61
White, Lorenzo [RB]. Michigan State
White, Robert, [CB], Lamar*
Whitley, Wilson [DT], Houston
Whittington, C.I. [FS]. Prairie View. 74-78
Wilkerson, Doug [G], N.C. Central 70
Williams, David [T], Florida
Williams, Doug [T.G], Texas A&M . 86-88
Williams, Jamie [TE], Nebraska
Williams, Lee [DE], Bethune-Cookman, 91-93
Williams, Maxie [G], S.E. Louistana
Williams, Oliver [WR], Illinois* 87
Williams, Ralph [G], Southern
Williams, Richard [RB], Memphis State
Williams, Sam [CB]
New Mexico Highlands
Williamson, Lee [QB], Presbyterian (SC) .94
Willis, Fred (RB), Boston College
Wilson, J.C. [DB]. Putsburgh 78-85
Wilson, Tim [RB/TE], Maryland 77-82
Wisener, Gary [CB], Baylor
Witcher, Albert [S], Baylor
Witkowski, John [QB], Columbia
Wittenborn, John [G], S.E. Missouri, 64-68
Woods, Glenn [DT] Prairie View
Woods, Robert [WR], Grambling 78
Woolfolk, Butch [RB], Michigan
Wortham, Barron [LB], LTEP
Wright, Elmo [WR], Houston
Wyatt, Alvin [CB], Southern
Wycheck, Frank [IE], Maryland
Yarno, George [C/G], Washington St
Yeats, James [TE], Florida
Young, Almon [G], Bethune-Cookman* .87
Young, Bob [G], Howard Payne 71-80

96 Houston Oilers



## **1995 GAME SUMMARIES**

## GAME #1 HOUSTON 10, JACKSONVILLE 3

JACKSONVILLE, SEPT. 3-The Oilers defeated the Jacksonville Jaguars 10-3 in front of 72,363 fans at Jacksonville's Municipal Stadium. The Ollers wasted no time, taking the opening kickoff of their '95 season and promptly piecing together a 13-play, 78-yard scoring drive culminating with a 4-yard touchdown pass from QB Chris Chandler to WR Haywood Jeffires and an Oilers 7-0 lead. On the first play of the Oilers' next drive, Chandler suffered a bruised left shoulder. Although he played the remainder of the half, he was replaced by Will Furrer to open the second half. Following Jacksonville's second punt of the third quarter, the Oilers gained possession on their 40-yard line and marched 59 yards on nine plays before settling for a K Al Del Greco 19-yard offering and a 10-0 lead with 5:22 remaining in the third quarter. The field goal marked the 12th consecutive for Del Greco and set a team record, surpassing Florian Kempl's 1983 mark of 11. The big play on the drive was a 32-yard scamper by Oiler rookie RB Rodney Thomas on 3rd-and-3 from the Jaguars' 39-yard line. The Jaguars were able to close within seven points when K Mike Hollis capped an 11-play, 66-yard drive with a 26-yard field goal cutting the Oilers lead to 10-3. The Jaguars started three drives over the final 11 minutes, but were forced to punt twice, CB Darryll Lewis intercepted Mark Brunell's pass on the first play of Jaguars' last drive to seal the victory.

Houston	- 2	0	4	0	10		Hon.	Jax.
Jacksonville	.0	0.	0	.4	4	First Downs	14	10
						Rushes-Yards	+1-100	22-101
Honston-Jeffires 4 pass from Chandler						Passing Yards	-80	15
(Del Greco kick) Honston—Del Greco 19 field goal						Total Yards	240	110
						Had QB Sacked	0-0	4:24
Jacksonville-Hollis 26 field goal				Passes	23-13-0	26-10-1		
Jucustini		0.201	icio s	Cont		Punts	9-11.4	8-45-1
						Fumbles Lost	3.1	2+1
						Penalties Yards	10-69	6-30
						A-72.465		

#### INDIVIDUAL LEADERS

RUSHING—I louston: G. Brown 29-101, R. Thomas 6-17, Hannah 1-5, Furrer 5-1, T. McNair 1-5, Chandler 1-0

Jacksonville: Brunell 2-56, Stewart 6-25, Cobb 9-18, Maston 2-16, Beuerlein 1-6, Christopherson 2-0

PASSING-Houston Chandler 14-9-0, 61 yards, 1 TD: Forrer 9-4-0, 19 yards, 0 TD

Jacksonville: Benerlein 17-7-0, 54 yards, 0 TD: Branell 9-3-1, 15 yards, 0 TD RECEIVING—Houston T. McNair 4-10, Russell 2-24, R. Lewis 2-18, Hannah 1-10, Wycheck 1-9, Sanders 1-5, Jeffires 1-4, R. Thomas 1-0

Jacksonville: Howard 3-33, Givins 2-19, Tillman 1-8, W. Jackson 1-1, Laro 1-6, Griffith 1-3, Christopherson 1-(-1)

INTERCEPTIONS-Houston D. Lewis 1-10

Jacksonville: None:

SACKS—Houston: Cook 2-9, Childress, I-7, Barrow 0.5-4, McGhee II 5-4 Jicksonville: None

### GAME #2 PITTSBURGH 34, HOUSTON 17

**HOUSTON, SEPT. 10**—The Oilers were defeated by the Pittsburgh Steelers 34-17 in front of 44,122 fans at Houston's Astrodome. The Steelers got on the board quick when WR Andre Hastings returned a puni "2 yards for a touchdown and a 7-0 lead with just 1.11 gone in the first quarter. After both teams exchanged punts, the Oilers took possession on their 40-yard line and used four plays to march 35 yards before K Al Del Greco closed the score to 7-3 with a 43-yarder. The Steelers responded with an eight-play, 87-yard drive that culminated in a QB Mike Tomczak-to-Mark Bruener 15-yard touchdown pass and a 14-3 Pittsburgh advantage. Midway through the second quarter, the Oiler defease stuffed the Steelers on downs and took over at their 1-yard line with 5-41 left in the first half. Following a Camarillo punt, the Steelers began at their 41-yard line with 1:49 remaining in the first half. They used eight plays to move to the Oilers' 25-yard line before K Norm Johnson con-

96 Houston Oilers

nected on a 42-yard field goal with two seconds left in the half to give the Steelers a 17-3 halftime lead. The Steelers took the second-half kickoff and moved 55 yards on five plays, including a 22-yard touchdown run by RB Fred McAfee to put the Steelers up 24-3. Houston responded with a 16-play, 67-yard scoring drive that closed the score to 24-10 when QB Chris Chandler

bootlegged the ball into the end zone from one yard out with 4:07 left in the third quarter After forcing the Steelers to punt, the Oilers took over at their 36vard line and used three plays to move to the Steelers' 18-yard line before a Chandler pass intended for RB Todd McNair was intercepted by S Myron Bell at Pittsburgh's 11-yard line. On the ensuing Steeler possession, LB Joe Bowden forced a RB Erric Pegram fumble that was recovered by DT Ray Childress at the Steelers' 45-yard line. The Oilers offense used three plays to move 28 yards to the Pittsburgh 17-yard line, before a Chandler-attempted-pass-to-WR Derek Russell fell incomplete. On the next play, Chandler was sacked (by Kevin Greene), fumbled and the ball was recovered DE Ray Seals. The Oilers held the Steelers again, and took over at



their 14-yard line following a Pittsburgh punt. However, three plays later, 8 Carnell Lake picked off a Chandler pass and returned it 32 yards for a Pittsburgh score and a 31-10 lead. On the Ollers ensuing possession, the team marched 76 yards on seven plays, which culminated in a RB Rodney Thomas 6-yard run closing the score to 31-17 with 2:42 remaining in the game. An onside kick attempt failed, and the Steelers tacked on a 40-yard field goal to close the scoring.

Pittsburgh	11	÷.	-	10	.34
Houston	5	0	-	7	1.7

Pittsburgb—Hastings 72 puni ceturn (Johnson kick)

Houston-Del Greco 45 field goal

Pittsburgb-Bruener 15 pass from Tomczak (Johnson kick)

Pittsburgb-Johnson 42 field goal

Pittsburgh—McAfee 22 run (Johnson kick) Houston—Chandler 1 run (Del Greco kick) Pittsburgh—Lake 32 interception return

(Johnson kick) Houston—R. Thomas & run (Del Greco kick)

Pittsburgb-Johnson 40 field goal

First Downs	19	19
Rushes-Yards	36-127	24-38
Passing Yards	123	178
Total Yards	250	246
Had QB Sacked	0-0	4-38
Passes	22-13-0	35-19-2
Punts	4-39.3	5-12.6
Fumbles/Lost	1-1	2.1
Penalties Yards	12-71	5-66

Pitt.

Hou.

A-44.122

#### INDIVIDUAL LEADERS

RUSHING—Plusburgh: Morris 23-84, McAfee 2-28, Pegram 8-18, Tomczak 2-7. C. Johnson 1-(-10)

Honston: R. Thomas 5-25: G. Brown 14-22, Chandler 3-4, Furter 1-(-5), Sanders 1-(-6) PASSING--Pittsburgh: Tomczak 22-13-0, 123 yards, 1 TD

Houston: Chandler 30-15-2, 176 yards, 0 TD; Furrer 5-1-0, 40 yards, 0 TD

RECEIVING-Pittsburgh: Bruener 2-24, McAfee 2-22, Thigpen 2-17, Hastings 2-14,

C. Johnson 2-14, Morris 1-13, Pegram 1-12, Haves 1-7

Houston, T. McNair 7-66, Russell 3-60, G. Brown 5-9, Sanders 2-52, Jeffires 2-13, Hannah 1-11, R. Thomas 1-3

INTERCEPTIONS-Prosburgh: Lake 1-32, Bell 1-4

Houston: None

SACKS-Putsburgh, C. Brown 3-20, K. Greene 1-18

Houston: None

## GAME =3 CLEVELAND 14, HOUSTON 7

**HOUSTON, SEPT. 17**—The Oilers were defeated by the Cleveland Browns 14-7 in front of 36.077 fans at the Houston Astrodome, After a scoreless first quarter, the Browns took a 7-0 lead on a QB Vinny Testaverde-to-WR Kevin McCardell 15-yard touchdown pass with 13:19 remaining in the first half. The Browns used two plays to move 13 yards for the score after S Stevon Moore

96 Houston Oilers

had intercepted QB Will Furrer's pass at the Oilers' 28-yard line. The Oilers trailed 7-0 at the half despite posting almost 200 yards of total offense and holding the Browns to 93 total yards. Following a scoreless third quarter, the Ollers pieced together a 12-play, 85-yard drive that culminated in a Furrer-to-WR Haywood Jeffires 4-yard pass play to tie the score at 7-7 with 12:17 left in the game. The drive was highlighted by a 48-yard pass from Furrer to WR Chris Sanders. On the Browns ensuing drive, however, they used six plays to march 78 yards, including a Testaverde-to-WR Michael Jackson 35-yard touchdown play and a 14-7 advantage with 9:27 remaining in the contest. After both teams exchanged punts, the Oilers took possession for the last time on their 29-yard line with 3:06 left in the game. The club used four plays to move to the Browns' 35-yard line where they faced a 4th-and-6. Furrer connected with RB Todd McNair on a flare pass out of the backfield, but LB Mike Caldwell brought the running back down just inches short of the first down with two minutes remaining in the game. The Browns ran out the clock to close with the victory.

Cleveland	0	T	0	7	14		Clev.	Hon.
Houston	0	0	0	7	1	First Downs	1.1	20
						<b>Bushes-Yards</b>	30-132	29-71
Cleveland-M	cCard	cfl 15	pass	from	Testaven	le Passing Yards	1.48	250
(Stover kick)						Total Yards	270	327
Houston-leff	ires 4	pass I	iom l	Furre	T.	Had QB Sacked	1-9	1-12
(Del Greco ki						Passes	23-10-0	11-22-1
Cleveland-M	lacks	on 34	Dass	from	n Testaver	de Punts	8-13.6	4-50.0
(Stover kick)						Fumbles/Lost	0.0	2.0
1. The second						Penalties Yards	6-64	3.10

4-36.077

#### INDIVIDUAL LEADERS

RUSHING-Cleveland: Hoard 20-88, Testaverde 4-18, 1. White 4-18, Byner 2-8

Houston: G. Brown 12-29, R. Thomas 14-26, Furrer 3-16 PASSING-Cleveland: Testaverde 23-10-0. 147 yards, 2 TDs

Houston: Furrer 41-22-4, 268 yards, 1 TD

RECEIVING-Cleveland. McCardell 3-53, M. Jackson 2-45, Byner 2-20, Rison 1-15, Hartley 1-12, L. White 1-2

Houston: T. McNair 9-70, Jeffires 5-14, Sanders 2-90, R. Huomas 2-32, Wycheck 2-23, R. Lewis 1-6, Russell 1-1

INTERCEPTIONS-Cleveland Moore 5-36, Caldwell 1-0

Houston: None

SACKS-Cleveland, Pleasant 1-12 Houston: Ford 1-9

## GAME #4 HOUSTON 38, CINCINNATI 28

CINCINNATI, SEPT. 24-The Ollers defeated the Cincinnati Bengals 38-28 in front of 46,332 fans at Riverfront Stadium. After fumbling on their opening possession and forcing the Bengals to punt, the Otlers took over at their 20-yard line and used four plays to move 18 yards before QB Chris Chandler connected with rookie WR Chris Sanders for a 58-yard score and a 7-0 lead. Following another Bengals punt, Houston started at their 16-yard line and marched 84 yards in four plays with the drive culminating in a Chandler-to-WR Haywood Jeffires 23-yard hookup, giving the Oilers an early 14-0 lead. The Bengals responded when RB Harold Green scored from 23 yards out on the second play of the second quarter to cut the Oilers lead to 14-7 On the Oilers ensuing drive, the team used 11 plays to move 74 yards. topped by a Chandler 8-yard pass to rookie RB Rodney Thomas for the score and a 21-7 Houston advantage. Cincinnati came back with a 10-play, 78-yard drive in which QB Jeff Blake connected with WR Carl Pickens for an 8-yard score, cutting the Houston lead to 21-14 with 3/04 remaining in the first half On their next possession, the Ollers used 1:52 to move 70 yards in four plays, the last 46 yards were covered by a second Chandler-to-Sanders touchdown connection, increasing the Oiler lead to 28-14 at the half. The Bengals took the second half kickoff and converted it into a touchdown to close within 28-21 on just three plays, the last of which was a Blake-to-WR Darnay Scott 51-yard score. Starting at their 30-yard line following the kickoff, the Oilers pieced together an eight-play, 70-yard drive that was capped by a Rodney Thomas 1-yard run for the touchdown and a 35-21 advantage. On the ensuing kickoff, converted LB John Henry Mills forced a David Dunn fumble (recovered by WR-Travis Hannah) and the Oilers took over on the Bengals' 25yard line. However, for the first time the team was unable to convert on a

'96 Houston Otlers

third-down situation, and settled for a K Al Del Greco 41-yard field goal and a 38-21 lead with 6:24 left in the third quarter. The Bengals scored the game's final touchdown when Blake hit TE Tony McGee from a yard out to cap a five-play, 80-yard drive with 3:42 remaining in the contest.

Houston	1.1	14	10	11	38
Cincinnati	£1	14	1	7	28

Houston—Sanders 58 pass from Chandler (Del Greco kick)

Houston—Jeffires 23 pass from Chandler (Del Greco kick)

Cincinnati—H. Green 23 run (Pelfrey kick) Houston—R. Thomas 8 pass from Chandler

(Del Greco kick) Cincinnati—Pickens 8 pass from Blake

(Pelfrey kick) Houston-Sanders 46 pass from Chandler

(Del Greco kick) Cincinnati—Scott 51 pass from Blake. (Pelfrey kick)

Houston-R. Thomas I run (Del Greco kick)

Houston-Del Greco 4) field goal

Cincinnati-Tony McGee 1 pass from Blake (Pelfrey kack)

INDIVIDUAL LEADERS

RUSHING-Houston: R. Thomas 25-76, G. Brown 6-42. Chandler 5-19

Cintinnali H. Green 10-39, Cothran 2-9, Blake 1-7, Scott 1-5, Joseph 1-0

PASSING-Houston: Chandler 26-25-0, 352 yards, 4 TDs

Cincinnati: Blake 46-24-0, 356 yards, 3 TDs

RECEIVING—Houston, T. McNair 5-62, Rossell 4-89, Jeffres 4-61, R. Thomas 4-16, Sanders 2-104, R. Lewis 2-13, Roan 2-7

Cincinnati, Tony McGee 8-109, Pickens 7-77, Scott 4-125, Ware 2-36, Hill 1-8, H. Green 1-3, Cothran 1-(-2)

INTERCEPTIONS-Houston None

Cincinnati: None

SACKS—Houston: Ford 1-9 Cincinnati, Wilkinson 1-2

## GAME #5

### JACKSONVILLE 17, HOUSTON 16

HOUSTON, OCT. 1-The Oilers were defeated by the Jacksonville Jaguars in front of 36,346 fans at Houston's Astrodome. The Jaguars' Darren Carrington intercepted QB Chris Chandler's first pass of the game and returned it to the Ollers' 20-yard line. Five plays later, FB Ryan Christopherson carried the ball over from 1 yard out for a Jaguars touchdown and 7-0 lead. Following an Oilers punt, Jacksonville took possession on their 24-yard line and used seven plays to move 72 yards before settling for a K Mike Hollis 22-yard field goal and a 10-0 lead. After both teams exchanged two punts, the Oilers took over at their 27-yard line and pieced together a 13-play, 62-yard drive that culminated in a 29-yard K Al Del Greco field goal, cutting the Oilers deficit to 10-3. The Oilers got the ball back on their 29-yard line after DT Ray Childress forced a RB James Stewart fumble and DT Glenn Montgomery recovered it. The offense then moved 36 yards in 1:40 for Del Greco's second offering of the day, a 53-yarder, and a 10-6 halftime score. On the Jaguars opening possession of the second half. DE Kenny Davidson sacked QB Steve Beuerlein. forcing a fumble, which Davidson recovered at the Jaguars' 43-yard line. Nine plays later, Chandler found RB Rodney Thomas for 17-yard touchdown pass that gave the Oilers their first lead of the day at 13-10 with 8:20 left in the third quarter. Following a Jacksonville punt, the Oilers consumed 6:45 while using 14 plays to move 67 yards for Del Greeo's third kick of the game, a 32yarder, and 16-10 lead with 14:11 remaining in the contest. Two plays later, CB Darryll Lewis intercepted a Beuerlein pass and returned it 12 yards to Jacksonville's 26-yard line But, two plays later, RB Rodney Thomas fumbled into the Jaguars end zone (recovered by LB Reggie Clark) and the scoring opportunity was lost. Following two Jaguar punts and one Oilers punt, the Oilers gained possession on their 43-yard line with 2:47 remaining in the game However, two plays later Rodney Thomas fumbled and Jacksonville recovered (S Darren Carrington) at the Oilers' 15-yard line with 2:27 left. The Jaguars then used four plays to move to the 15-yard line before QB Mark Brunell found WR Desmond Howard for the score and a Jaguars' 17-16 lead. With 1.03 remaining, the Oilers used seven pass plays and four completions 96 Houston Oilers

	non.	6.374.
First Downs	24	20
Rushes-Yards	30-137	15-60
Passing Yards	350	517
Yotal Yards	-487	
Had-QB Sackee	1 1-2	1-9
Passes	26-25-0	16-24-0
Punts	4-33.8	1-16.3
Fumbles/Lost	1-1	3-2
Penaltics/Yards	10.67	9-84

4-10.352

to move 41 yards. With four seconds left, Del Greco's fourth kick of the day hooked wide left from 52 yards out as time expired.

Jacksonville	10	0	11	-	17		Jax.	Hou.
Houston	0	6	-	4	16	First Downs	16	10
						Rushes-Yards	20-68	28-91
Jacksonville-	-Chris	toph	crsor	1.1	n	Passing Yards	151	206
(Hollis kick)						Total Yards	219	297
Jacksonville-	-Holli	\$ 221	ield a	tices	Had QB Sacked	3-23	2.19	
Houston-Del						Passes	27-15-1	17.27-1
Houston-Del						Punts	5-46.2	1-01.8
Houston-R. 1					Chundler	Fumbles/Lost	2-2	3.2
(Del Greco ki			7433.1	i dani j	Chandier.	Penalties Yards	7-58	7+70
Houston-Del	Grece	32.6	ield g	oal				
Jacksonville-					n Brunell	A-30.340		

### INDIVIDUAL LEADERS

RUSHING—Jacksonville: Stewart 11-23, Maston 3-22, Brunell 1-12, Christopherson 50 (1 Houston: R. Thomas 17-59, Butts 7-14, Chandler 3-14, T. McNair 1-4

PASSING—facksonville: Beuerlein 18-8-1, 117 yards, 0 TD; Brunell 9-7-0, 57 yards, 1 (1) Houston: Chandler 47-27-1, 225 yards, 1 TD

RECEIVING—Jacksonville: W. Jackson 6-48. Mirchell 3-36, Howard 3-32, Stewart 2-1\* Griffith 1-11

Houston: R. Thomas 8-53, Jeffres 5-66, T. McNair 3-24, Russell 3-21, Hannah 2-19 Wycheck 2-17, Roan 2-5, Lundy 1-11, Sanders 1-0

INTERCEPTIONS-Jacksonville: Carrington 1-17

Houston D. Lewis 1-12

SACKS-Jacksonville Logari 1-10, Frase 1-9

Houston: Davidson 1-15. Montgomery 1-5. McGhee 1-3

## GAME #6 MINNESOTA 23, HOUSTON 17 (OT)

**MINNEAPOLIS, OCT. 8**—The Oilers were defeated by the Minnesota Vikings in front of 56,430 fans at Minnesota's Metrodome 23-17 in overtime. In the game, the Oilers opened with a 16-play, 73-yard drive that resulted in a K AI Del Greco 19-yard field goal and an Oiler 3-0 lead. The Vikings' K Fuad Reveiz then countered with 38-yard field goal to tie the game at 3-3. The Oilers marched 46 yards in 10 plays for another Del Greco offering, this time a 50-yarder, and a 6-3 lead. The Vikings responded, with a nine-play, 39-yard scoring drive that was aided by a WR David Palmer 42-yard kickoff return and an Oilers' penalty on a fourth-down field goal attempt. The drive was culmi-



nated by a QB Warren Moon-to-WR Cris Carter 4-yard pass play. Trailing 10-6, the Oilers turned the ball over on their next possession and the Vikings took over on Houston's 40-yard line with 5:08 left in the first half. On the sixth play of that drive, CB Darryll Lewis stepped in front of a Moon pass intended for Carter and raced 78 yards for an apparent touchdown, however, the play was nullified by a roughing the passer call. Moon hit Carter on the next play for 17-yard score and a 17-6 Vikings halftime lead. On the third play of the Vikings opening series of the second half. Darryll Lewis picked off a Moon pass and the Oilers took over at Vikings' 45-yard line. However, the Oilers were unable to convert the turnover and punted the ball back to Minnesota. The Vikings started their second drive of the third quarter at the

their 10-yard line, and on the third play of that drive, S Chuck Cecil intercepted a Moon pass and returned 20 yards for a score. A RB Rodney Thomas twopoint conversion closed the deficit to 17-14 with 10:45 remaining in the third quarter. After both teams exchanged several punts, the Oilers took possession on their 21-yard line with 12:53 left in the contest. The Oilers marched 53 yards in 10 plays before settling for a Del Greco 44-yard field goal to tie the score at 17-17. In overtime, the Vikings won the toss and were forced to punt. However, they pinned the Oilers offense back inside their own 5-yard line. With Will Furrer, replacing an injured Chris Chandler (shoulder), the

96 Houston Oilers

Oilers moved to the 55-yard line before a CB Dewayne Washington Interception that eventually led to the Vikings winning touchdown, a 20-yard run by RB Robert Smith 7.50 remaining in the extra period

Houston	3	1.	8	3	0	17
Minnesota	0	17	0	0	ō	24

Honston—Del Greco 19 field goal Minnesota—Reveiz 38 field goal Honston—Del Greco 50 field goal Minnesota—Carter 4 pass from Moon (Reveiz kick)

Minnesota—Catter 17 pass from Moan (Reveiz kick)

Houston—Ceril 20 uncreeption return (R. Thomas (099)

Houston-Del Greco () field goal Minnesota-R. Smith 20 run

	Hou.	ALL MAN
First Downs	15	21
Rushes-Yards	25-75	28-107
Passing Yards	128	281
Total Yards	205	388
Had QB Sacked	4-28	1-8
Passes	32-20-2	13-28-2
Punts	5-39.8	5-38.8
Fumbles/Lost	1-0	1-1
Penalties/Yards-	8-12	12-75

4-50.430

#### INDIVIDUAL LEADERS

RUSHING-Houston R. Thomas 9-45, Buits 14-29, Chandler 2-1

Minnesota R. Smith 20-63, Lee 5-52, Moon 3-12

PASSING—Houston: Chandler 30-20-1, 156 yards, 0 TD; Furrer 2-0-1, 0 yards, 0 TD Minnesota: Moon 43-28-2, 289 yards, 2 TDs

RECEIVING-Houston: R. Thomas 5-20, Jeffires 4-11, Roan 3-28, Russell 3-22.

Sanders 2-25. Wycheck 2-16, R. Lewis 1-1

Minnesota: Carter 12-115, Reed 5-58, Lee 4-50; Ismail 2-55, Jordan 2-10; Cooper 1-10, R. Smith 1-7, Evans 1-6

INTERCEPTIONS-Houston Cecil 1-20, D. Lewis 1-2

Minnesota: Washington 1-25, Harrison 1:15

SACKS-Houston Wortham 1-8

Minnesota: McDaniel 1-11, B. Thomas 4-9, Del Rio 1-8-

## GAME #7 CHICAGO 35, HOUSTON 32

CHICAGO, OCT. 22-The Oilers were defeated by the Chicago Bears 35-32 in front of 63,545 fans at Soldier Field. After the Bears took the opening kickoff and both teams exchanged turnovers on their first offensive plays, the Bears took possession on the Oilers' 41-yard line and used six plays to move 31 yards before settling for a K Kevin Butler 28-yard field goal and a 3-0 lead. The Bears increased their lead to 6-0 when they pieced together a 13-play. 79-yard drive that resulted in a Butler 22-yard effort. After another Houston punt, the Bears used just three plays, the last a 76-yard touchdown pass from QB Erik Kramer to WR Curtis Conway, to move 79 yards. Trailing 13-0, the Oilers were backed up deep in their own end, and on a 2nd-and-15 from the 5-yard line, QB Chris Chandler was sacked for a safety by DE Al Fontenot, improving the Chicago lead to 15-0. Following the Oilers free kick, the Bears marched 57 yards in seven plays, culminated by a RB Rashaan Salaam 1-yard run for a touchdown and a 22-0 Houston deficit. Following a TE Michael Roan fumble at the Bears' 18-yard line, Chicago moved 52 yards in 11 plays to setup Butler's 47-yard offering and a 25-0 Bears lead. With 4:36 remaining in the first half, the Oilers finally got on the scoreboard when QB Chris Chandler found RB Todd McNair for a 24-yard score to cap a six-play, 71-yard drive. After QB Chris Chandler successfully carried the ball in for the twopoint conversion, the Oilers trailed 25-8. The Bears responded with a sixplay, 29-yard drive that resulted in Butlers' fourth field goal of the half and increased the margin to 28-8 with 1:26 left in the half. On the second play of the Otlers' ensuing possession, Chandler was sacked by DE Alonzo Spellman, fumbled and Chicago recovered at the Houston 17-yard line with 51 seconds left. However, on a 2nd-and-goal from the 3, with 22 seconds left, CB Darryll Lewis stepped in front of Kramer's pass intended for WR Jeff Graham and raced 98 yards for a touchdown, cutting the margin to 28-15 at the half. Houston close to within 28-22 with a three-play, 80-yard drive ending with HB Frank Wycheck's I-yard dive. On the Bears next possession, DT Gary Walker forced a Salaam fumble which CB Cris Dishman recovered on the Bears' 42. Houston then used seven plays to cover 20 yards before settling for an AI Del Greco 39-yard kick and a 28-25 deficit. The Bears responded with a 73-yard march culminated by a Kramer-to-Graham 18-yard score on the 12th play and a Chicago 35-25 lead. The Oilers moved 83 yards in 11 plays capped by a Chandler-to-WR Haywood Jeffires 6-yard pass play for the game's final score. The Bears recovered an attempted onside kick and ran out the clock.

96 Houston Ollers

-	_				-			
1		-						13.6
Houston	0	15	-10	7	32	March Revision	Hou.	Chic
Chicago	15	1.5	11	7	15	First Downs	15	20
1784 C						Rushes-Yards	15-10	38-13
Chicago-Bu			A			Passing Yards	281	34
Chicago-Bu						Total Yards	327	484
Chicago-()		6 pas	is from	n Kra	mer	Had QII Sacked	2.15	0.0
(Butler kick						Passes Punts	38-24-0	11-21-2
	Chicago-Chandler sacked by A. Fontenot						3-15.0	2.30.5
for safety						Fumbles/Lost	4.3	1-1
Chicago-Sa				- kick	χ.	Penalties Yards	9.65	7.74
Chicago-Bu	fler 47	field	goal			A second		
Houston-1 (Chandler r		r 24 J	sass Ir	om (	handler	A-03,515		
Chicago-Hu	tler 35	field	goal					
Houston-D (Del Greco	Lewis			biom	retarit			
Houston-W		Init	(Del	Gree	o kicki			
Houston-D								
Chicago—Gr. (Butler kick	aham 1				mer			
Houston-)e	flires 6	pass	from	Chan	dler (De	l Greeo kičký		
		1	ND	ivi	DUA	L LEADERS		
Wycheck	1-1	n Bu	118 772	ET / B	Thomas	b.Ll, T. McNair 1-7, C Green 3-5, Keamer 5-6		
PASSING-1	iouston	Cha	ndlet	38-2	1-0, 296	yards, 2 TDs		

Chicago: Kramer +1-24-2, 349 yards, 2 TDs.

RECEIVING—Houston: Jeffires 6:67, T. McNair 6:52, Scabron 4:81, Hannah 2:60, R. Lewis 2:16, Butts 2:10, Roan 1:6, R. Thomas 1:4

Chicago: Graham 9-137, Conway 3-111, Tioipson 3-31, R. Green 3-10, Carrer 2-22,

A. Johnson 2-10, Jennings 1-15, Wetnight 1-7 INTERCEPTIONS—Houston: D. Lewis 2-96

Chicago: None

SACKS—Houston: None Chicago: Spellman 1-10, A. Fontenot 1-5.

#### GAME #8

HOUSTON 19, TAMPA BAY 7

HOUSTON, OCT. 29-The Oilers defeated the Tampa Bay Buccaneers 19-7 in front of 31,489 fans at Houston's Astrodome. The Oilers controlled the ball for more than 41 minutes, including an 18-play, "1-yard drive that consumed 9:33, and led to a K Al Del Greco 19-yard field goal to open the game. Following a Tampa Bay punt, the Oilers moved 21 yards in six plays before Del Greco connected from 45 yards out to give Houston a 6-0 lead. The Bues responded with a 12-play, 92-yard drive that resulted in a QB Trent Dilfer 21yard scramble for a score and a Tampa Bay 7-6 advantage with 10:42 remaining in the first half. On the Oilers ensuing drive, they marched 47 yards in 16 plays consuming 9:17, before Del Greco hit his third offering of the gamethis time from 41 yards out - to give the Oilers a 9-7 halftime lead. After each team exchanged two punts, the Buccaneers took possession on their 35yard line, but on their third play from scrimmage, a Trent Dilfer pass intended for TE Jackie Harris was intercepted by CB Cris Dishman, and the Oilers took over at their 46. The Houston offense then used eight plays to cover 50. yards before RB Marion Butts rumbled for the final 4 yards and a touchdown on the ninth play, to give the Oilers a 16-7 lead. Following another Dishman interception, a Del Greco miss from 50 yards and a Reggie Roby punt, the Oilers took control of the ball at their 11-yard line with 9:34 remaining in the game and proceeded to use 9:13 and 16 plays to move 68 yards before Del Greco connected from 39 yards out to cap the game's scoring.

Tampa Bay	0	-	0	0	8		T.B.	Hou.
Houston	0	3	-	. 8	19	First Downs	10	22
						Rushes-Yards	17-94	-12-119
Houston-Del	Greek	5191	ield g	teos		Passing Yards	61	150
Houston-Del	Greece	151	ield g	mal	Total Yards	155	275	
Tampa Bay-					t kicki	Had QB Sacked	3-21	2-11
Houston-Del						Passes	23-10-5	29-19-0
Houston-Bur					icks.	Punts	5-12.0	2-12.0
Houston-Del						Fumbles/Lost	0.0	1-1
inclusion incl						Penalties Yards	6-11	1.15

4-51,489

96 Houston Oilers 158

#### INDIVIDUAL LEADERS

RUSHING—Tampa Bay: Rhett 13-57, Dilter 2-25, Ellison 1-24, Hawkins 1-11 Houston: R. Thômas 23-89, Butts 14-35, T. McNair 1-8, Chandler 3-0, Sanders 1-(-15)

PASSING-Tampa Bay: Differ 23-10-5, 82 yards, 0 TD

Houston Chandler 29-19-0, 167 yards, 0 TD RECEIVING—Tampa Ray, Dawsey 4-52, Harris 2-36, Moore 2-0, Hawkins 1-5,

Harper 1-3

Houston: T. McNarf 6-65, Wyclieck 4-27, Scabron 3-24, Jeffires 2-25, Sanders 2-10, R. Lewis 1-6, R. Thomas 1-4

INTERCEPTIONS-Tampa Bay: None

Houston: Dishmart 2-17, O. Harris 1-0 SACKS-Tampa Bay: Culpepper 1-10, Doison 1-1

Houston: Walker 1-9, Cook 1-5, Bishop 0 5-3 5, Robinson 0 5-3 5

## GAME #9

### HOUSTON 37, CLEVELAND 10

**CLEVELAND**, NOV. 5—The Oilers defeated the Cleveland Browns 37:10 in front of 57,881 fans at Cleveland Stadium. After forcing the Oilers to punt on their first possession, the Browns opened the game's scoring when they marched 76 yards in 12 plays, which culminated in a QB Eric Zeier-to-WR Andre Rison 4-yard pass and a Browns' 7-0 lead. The Oilers responded with a ten-play, 19-yard drive that resulted in a KAI Del Greco 44-yard field goal. After the Browns' Matt Stover missed short from 50 yards out, the Oilers used 4-52 to move 58 yards before QB Chris Chandler ran two yards for a touch-

down on the ninth play of the drive. Leading 10-7, the Houston defense forced a WR Michael Jackson fumble (forced by LB Joe Bowden, recovered by S Blaine Bishop) and took possession on Houston's 43-yard line. Chandler guided the Oilers offense to a touchdown when he hit WR Haywood Jeffires from 23 yards away to cap a seven-play, 57-yard drive and gave the Oilers a 17-7 halftime lead. The Browns took the second half kickoff and marched 60 yards in eight plays before settling for a Stover 20-yard field goal, cutting the Houston advantage to 17-10. However, on the Oilers ensuing drive, they used just four plays to move 66 yards capped by a Chandler 15-yard pass to WR Malcolm Seabron to give Houston a 24-10 lead. On the Browns next possession, DE Kenny Davidson intercepted a Zeier



pass intended for RB Ernest Byner. With the Oilers taking over at the Browns' 49-yard line, they used four plays to move 21 yards before settling for a Del Greco 45-yarder and a 27-10 lead. Cleveland's next possession ended on it's third play with CB Darryll Lewis picking off Zeier and returning it 25 yards to the Cleveland 30. The Oilers then used six plays to move 10 yards before Del Greco connected on his third offering of the game — this time from 37 yards out — and the Oilers increased the lead to 30-10. On the Browns ensuing possession, S Blaine Bishop intercepted a Zeier pass and returned 62 yards for the game's final score with 15:04 remaining in the contest.

Houston	5	14	10	10	37
Cleveland	7	0	.5	0	10
Cleveland-	tison 3	pass	from	Zere	r
(Stover kick	).				
Houston-De	d Gree	16.0	field ;	gial	
Houston-Cl	undle	2 ru	n (De	I Gre	co kick)
Houston-Ich	fores 2	5 pas	s fron	n Chi	indler
(Del Greco l	kicki				
Cleveland-	shower	20 fie	ld go	al	
Houston-Se					handler
(Del Greco )					
Houston-De		0.45	field	goal	
Houston-De					

Houston—Del Greco 37 field goal Houston—Bishop 62 interception return (Del Greco kick)

	sion.	C
First Downs	16	25
Rushes-Yards	27-136	23-102
Passing Yards	1.41	265
Total Yards	277	367
Had QB Sacked	1-12	3-8
Passes	22-17-1	51-28-3
Punts	2-40.0	0-0.0
Fumbles/Lost	0-0	0.2
Penalties Yards	0-15	6-17

4-57,881

96 Houston Oiler 159

#### INDIVIDUAL LEADERS

RUSHING—Houston R. Thomas 17-108, Chandler 3-10, Buits 5-9, G. Brown 2-5, T. McNair 1-5, S. McNair 1-(-1)

Cleveland: I. White 13-42, Zeier 4-31, Byner 4-23, Rison 1-5, Vardell 1-1

PASSING—Houston: Chandler 20-16-0, 149 yards, 2 TDs: Purrer 2-1-1, 4 yards, 0 TD, S. McNair 0-0-0, 0 yards, 0 TD

Cleveland: Zeier \$4-28-3, 275 yards: 1 TD

RECEIVING—Houston: Jeffires 4-57, Scabron 4-50, T. McNair 3-16, Wycheck 2-18, K. Thomas 2-1, R. Lewis 1-6, Sanders 1-5

Cleveland: Kinchen 6-43, McCardell 4-39, Byner 4-56, Rison 3-57, L. White 5-45, R. Smith 3-31, Alexander 2-18, Vardell 2-1, M. Jackson 1-3

INTERCEPTIONS-Houston: Bishop 1-62, D. Lewis 1-25, Davidson 1-3

Cleveland: Langham 1-29

SACKS-Houston: Robinson 2-5, Montgomery 1-5

Cleveland: P. Johnson 1-12

## GAME #10 CINCINNATI 32, HOUSTON 25

HOUSTON, NOV. 12-The Ollers fell to the Cincinnati Bengals 32-25 in front of 32,998 fans at Houston's Astrodome. The Bengals took the opening kickoff, and after a penalty was added to the 46-yard return by Jeff Hill, the Bengals started at the Oilers' 26-yard line. Four plays later they took a 7-0 lead when RB Eric Bienlemy scored on a 1-yard run. The Oilers responded with a 10-play, 46-yard drive that resulted in a K Al Del Greco 40-yard field goal. Trailing 7-3, LB Eddie Robinson intercepted a QB Jeff Blake pass and returned it 49 yards for a touchdown and a Houston 10-7 lead. The Bengals took the ensuing kickoff and marched 72 yards on nine plays before for a 33yard field goal from K Doug Pelfrey and a 10-10 tie. The Bengals moved out 13-10 after receiving the ball at their 2-yard line and using 14 plays to move 66 yards, capped by a Pelfrey 49-yard effort. On the ensuing kickoff, CB Chris Shelling forced a KR Mel Gray fumble and the Bengals recovered at the Oilers' 12-yard line. Three plays later, Pelfrey hit from 27 yards out to give the Bengals a 16-10 advantage. The Oilers would take over at their 36-yard line and use 11 plays to move 48 yards before Del Greco connected on a 34yarder to close the gap to 16-13 at the half. After CB Darryl Williams intercepted a pass from QB Chris Chandler on Houston's first drive of the second half, Blake capped an eight-play, 69-yard drive with a 50-yard score to WR Carl Pickens for a 25-13 Cincy lead. On the Oilers' next possession, they lost Chandler for the game (lower leg), and then surrendered a safety when a Rich Camarillo punt was blocked by Williams out of the end zone. Trailing 25-13, the Oilers forced a Bengals' punt and then used 12 plays to move 73 yards before Del Greco connected from 34 yards out, cutting the Cincy lead to 25-16 with 11:26 left in the game. After forcing a Cincinnati punt, Gray fumbled and the Bengals recovered at the Oilers' 12-yard line. On the next play, Blake found Pickens for the second time and a 32-16 Cincy lead. QB Will Furrer then guided Houston 77 yards on 12 plays before hitting WR Chris Sanders for a 3-yard score on the 13th play. Trailing 32-22 after a failed two-point attempt, the Oilers attempted an onside kick but could not capitalize. The Oilers then used their time outs and forced a Cincinnati punt. On the punt, Lee Johnson dropped the ball and RB Dennis Lundy recovered at the Cincinnati 22 and returned it 16 yards to the Cincinnati 4-yard line. Three plays later, Del Greco closed the Bengals' lead to 32-25 when he connected from 23 yards out. However, for the second time, Bengals' Pickens was able to secure the attempted onside kick and Cincy ran out the clock.

Cincinnati	10	tr.	.0	7	52		Cin.	Hou.
Houston	10	3.	0	12	25	First Downs	16	19
						Rushes-Yards	51-80	22-107
Cincinnati-	Bienic	my 1	THIT	Pelfr	ev kucky	Passing Yards	220	180
Houston-De					at searce	Total Yards	300	287
Houston-Rol					o return.	Harl QB Sacked	0.0	9.53
(Del trreco k				- Jeans		Passes	34-21-1	11-20-1
Cincinnati-		33.6	old g	land		Punts	5-10.0	5-51.0
Cincinnati-						Fumbles/Lost	2-2	5.1
Cincinnati-						Penalties Yarils	5.62	4-50
Houston-De								
Cincinnati- (Pelfrey kick)	Picken				Blake	A-32,998		
Cincinnati-	D. Will	iams.	block	ked C	offirama			

96 Houston Oilers

punt out of end zone for salety Houston—Del Greco 3) field goal Cincinnati—Pickens 12 pass from Blake (Pelfrey kick)

Houston—Sanders 3 pass from Furrer (two-pt, conversion failed)

Houston-Del Greco 25 field goal

#### INDIVIDUAL LEADERS

RUSHING—Cincinnati: Bieniemy 19-55, Blake 7-49, Joseph 2-4, Burns 1/1, Dumn (4-13), L. Johnson 1-(40)

Houston: R. Thomas 16-65, T. McNair 4-37, Furrer 1-5, Chandler 1-0

PASSING—Cincinnani Blake 34-21-1, 220 yards, 2 TDs.

Houston: Chandler 20-12-1, 155 yards, 0 TD; Furrer 18-8-0, 56 yards, 1 TD

RECEIVING—Cincinnati, Pickens 7(108, Bicthemy 6-18, Joseph 3(21, Sadowski 2)19, Scott 2(17, McGee 1)7

Houston: Jeffires 6-62, T. McNair 5-31, Sanders 5-42, Wycheck 2-39, Hannah 2-23, R. Thomas 2-14

INTERCEPTIONS-Cincinnati D Williams 1-D

Houston: Robinson 1-49

SACKS—Cincinoatic Stallings 1-18, Rg. Jones 1-8, McDonald 1-4, A. Smith 1-1 Houston: None

### GAME #11 KANSAS CITY 20, HOUSTON 13

KANSAS CITY, NOV. 19-The Oilers fell to the Kansas City Chiefs 20-13 in front of 77,576 fans at Arrowhead Stadium. After both teams exchanged punts to open the game, the Oilers began their second drive at their own 20yard line. Facing a 3rd-and-11, QB Chris Chandler's pass was deflected off the hands of second-year receiver Malcolm Seabron and was intercepted by LB Anthony Davis at the Houston 33-yard line. The Chiefs moved the ball 3 yards on three plays before settling for a K Lin Elliott 47-yard field goal and a 3-0 lead. On the Oilers next possession, Chandler was again intercepted - this time by DB Willie White at the Houston 39-yard line - and returned it 30 yards to the Oilers 9. Three plays later, QB Steve Bono found former Houston receiver Webster Slaughter for a 3-yard score to increase the Chiefs lead to 10-0. After both teams exchanged punts and the Oilers turned the ball over on downs, the Chiefs took possession at their 42-yard line. On the second play of that drive, CB Cris Dishman stepped in front of a Bono pass intended for WR Willie Davis and recorded his third interception of the season with 5:02 left in the first half. The offense responded with a ten-play, 55-yard drive that was capped by a Chandler-to-WR Chris Sanders 1-yard touchdown pass. After a failed two-point attempt, the Oilers entered the second half trailing 10-6. Following a scoreless third quarter of action, the Chiefs increased their lead to 13-6 early in the fourth quarter when Elliott connected from 21 yards out, following a ten-play, 34-yard drive set up by a DT Joe Phillips interception off a Chandler pass. Following an exchange of punts, the Oilers took possession at their 35-yard line with 4:42 left in the contest. The offense proceeded to march 65 yards on nine plays for the tying score - a Chandler-to-Sanders 40-yard connection on 4th-and-25 with 1.55 remaining in the game. After the Oilers defense forced a Kansas City punt, the Oilers offense started at their 15-yard line with 51 seconds left in the game. After a screen for no gain, RB Todd McNair took a draw and raced 17 yards up the middle of the field, but fumbled after being hit by Doug Terry and Mark Collins. Collins returned the fumble 36 yards for the game's winning touchdown.

Houston	0	6	0	7	15		Hou.	K.C.
Kansas City	×.	-	0.	10	20	First Downs	16	11
						Rushes-Yards	51-105	26.66
Kansas City-	a di la ca	1.171	ield.	fron		Passing Yards	189	115
Kansas City-					m Bener	Total Yards	294	181
(Elliou kick)	chaup	inci	s tors	5 111		Had QB Sacked	0-0	1-7
Nouston-Sal	Acres 1	iniz	terro	ch.	nillin	Passes	38-19-5	50-13-1
(two-pt. conv				o cana	moner	Purits	6-123	7-14.6
Kansas City-				licion.		Fumbles Lost	2-1	1-1
Houston-San				· · · · ·	and the second	Penalties Yards	8.70	5-45
(Del Greco ki Kansas City- (Elliott kick)	ck)					A**.5*0		

### INDIVIDUAL LEADERS

RUSHING—Houston: R. Thomas 25-58, T. McNair 4++0, Chandler 2-5 Kansas City, Allen 16-19, Anders 3-13, 1601 5-6, Bono 1-6-10, Vanover 1-(-1) PASSING—Houston: Chandler 38-19-5, 189 yards, 2 TDs Kansas City: Bono 30-15-1, 122 yards, 1 TD

'96 Houston Oilers 161

RECEIVING—Houssian: Jeffires 5:51, Wycheck 5:41, Sanders 4:00, R. Thomas 3:11, T. McNair 2:20

Kansas City. Slaughter 5-50, Anders 2-22, Cash 2-15, Hughes 2-12, Walker 1-15, W. Davis 1-12, Dawson 1-12, Allen 1-4

INTERCEPTIONS—Houston Dishman 1-0 Kansas City, W White 1-50, A Davis 1-11, Phillips 1-2

SACKS-Houston Bishop 1-7

Kansas City: None

### GAME #12 HOUSTON 42, DENVER 33

HOUSTON, NOV. 26—The Oilers defeated the Denver Broncos in front of 36,115 fans at Houston's Astrodome. The Broncos opened the scoring when K Jason Elam capped the club's first drive by connecting on a 56-yard field goal to open the game and give the Broncos an early 3-0 advantage. The Oilers responded with a touchdown when RB Rodney Thomas ran 74 yards for a score on the team's second play of the game. Trailing 7-3, the Broncos regained the lead three plays later when QB John Elway connected with WR Anthony Miller for a 50-yard score, giving Denver a 10-7 lead. The Oilers then pieced together a nine-play, 73-yard drive that culminated in a QB Chris



Chandler-to-WR Chris Sanders 36-yard score and a 14-10 Oilers' lead. After Elam missed wide left from 48 yards out, the Oilers took possession on their own 38-yard line and used six plays to move 61 yards before RB Marion Butts carried the ball over from 1-yard out on the seventh play of the drive to give the Oilers a 21-10 lead. After both teams exchanged turnovers, Broncos' rusher Terrell Davis went around the left end for 60 yards and a touchdown cutting the Oilers lead to 21-17 with 3:31 left in the first half. The Oilers responded with a five-play. 65-yard drive that ended when Chandler hit Sanders for a second time from 35 yards out. Leading 28-17, the Oilers opened the second half with a 12-play. 72-yard drive that finished with a Chandler-to-WR Haywood Jeffires 12-yard score and a Houston 35-17 advantage.

Denver came back with a 38-yard drive that pulled them to within 11. at 35-24, when RB Aaron Craver scored on a 1-yard run. Following an Oilers punt, the Broncos marched 50 yards on 15 plays before Elam hit his second offering of the game (35-yarder) to close Denver to within eight at 35-27 with 12:08 remaining in the game. However, the Oilers offense countered with a nine-play, 82-yard drive that resulted in a RB Marion Butts 5-yard score and an Oilers 42-27 advantage with 6:49 left in the contest. The Broncos scored five plays later when Elway found Miller for their second score of the game, a 35-yarder. But, the Broncos two-point attempt failed and Houston held on for the victory.

Denver	10	-	1	9	53
Houston	1.1	10	1	-	-(2)

Denver-Elam 56 field goal

Houston—R. Thomas <sup>-4</sup> run (Del Greco kick) Denver—Miller 50 pass from Elway (Elam kick)

Houston-Sanders 36 pass from Chandler (Del Greco kick)

Houston-Butts I run (Del Greco kick)

Denver-T Davis 60 run (filam kick)

- Houston-Sanders 35 pass from Chandler (Del Greco kick)
- Houston—Jeffires 12 pass from Chandler (Del Greco kick)
- Denver-Craver 1 run (Elam kick)
- Denver-Elam 35 field goal
- Houston-Butts 5 run (Del Greco kick)
- Denver-Miller 35 pass from Elway

(two-pt. conversion failed)

	Den.	Hou.
First Downs	22	23
Rushes-Yards	24-140	32-168
Passing Yards	332	280
Total Yards	172	1.18
Had QB Sacked	0-0	0-0
Passes	41-27-2	26-18-0
Punts	1-58.0	2-10.5
Fumbles/Lost	1.0	2.2
Penalties Yards	11-78	3-15

A-36,113

'96 Houston Oilers

#### INDIVIDUAL LEADERS

RUSHING—Denver, T. Davis 19-110. Graver 4-25, Milburn 1-5 Houston: R. Thomas 13-104, Butts 10-36, G. Brown 6-34, Chandler 2-1, T. McNar 1-6-7).

PASSING-Denver: Elway 41-27-2, 332 yards, 2 TDs

Houston: Chandler 26-18-0, 280 yards, 3 TDs

RECEIVING—Denver, Sharpe 8-65, T. Davis 7-50, Miller 6-152, McCaffrey 2-29, R. Smith 4-24, Pritchard 1-14, Craver 4-12, Ilyans 1-6

Houston, Sanders 5-147, Wybeck 4-51, T. McNair 2-28, Jeffires 2-17, G. Brown 2-ft R. Lewis 1-14, Hannah 1-11, R. Thomas 1-4

INTERCEPTIONS-Denver. None

Houston Barnes 1-0, Jackson 1-0

SACKS-Denver None

Houston: None

## GAME =13 PITTSBURGH 21, HOUSTON 7

PITTSBURGH, DEC. 3-The Oilers were defeated by the Pittsburgh Steelers 21-7 in front of 56,013 fans at Three Rivers Stadium. After the Oilers had punted four times in the first quarter and the Steelers three, the Steelers took possession on their 49-yard line with 52 seconds left in the first period and proceeded to score three plays later when QB Neil O'Donnell connected on a 33-yard scoring strike with WR Yancy Thigpen. Trailing 7-0, the Oilers responded a series later when QB Chris Chandler hit rookie wideout Chris Sanders for a 76-yard touchdown and a 7-7 tie. After S Chuck Cecil intercepted an O'Donnell pass at the 1-yard line and returned it to the 13, the Oilers were forced to punt with 1:40 left in the first half. The Steelers started the drive at their 41-yard line with the Oilers missing CB Darryll Lewis (knee) and S Blaine Bishop (hamstring). Pittsburgh used six plays to move 59 yards for the touchdown, an O'Donnell-to-TE Mark Bruener 7-yard pass, and a 14-7 halftime lead. With Houston QB Chris Chandler unable to play because of the flu, the second half became a defensive battle in which the Oilers punted six times while the defense forced three turnovers. The game's last score came when Steelers' RB Bam Morris carried the ball in from 30 yards out with 3:27 left in the contest.

Houston		~			7		Hou.	Pitt.
Pittsburgh	-	-	0	-	21	First Downy	11	17
						Rushes-Yards	27.75	30-155
Pittsburgh-	Thiene	19 35	Dass	from	O'Donnell	Passing Yards	174	205
(Johnson kie			Lune		0.00000	Total Yards	249	358
Houston-Sar		0 035	s looi	n Ch	andler	Had QB Sacked	6.33	2.4
(Del Greco k		. pas			arrest	Passes	35-17-1.	10-15-2
Pittsburgh-		in The	uss fr	in t	Honord	Punts	11-37.2	9-38.8
(Johnson kie			Arres an	- marine	, tooline in	Fumbles Lost	2-1	3.2
Pittsburgh-	· · · · · · · · · · · · · · · · · · ·	30 ri	in ()e	hnse	in kick)	Penalities-Yards	5-12	6-39
						4-56,013		

#### INDIVIDUAL LEADERS

RUSHING—Houston R Thomas 20-56, T. McNair 4-18, Burts 2-1, Chandler 1-0 Pittsburgh: Morris 18-102, Pogram 8-24, Hastings 1-13, Stewart 1-7, J.L. Williams 1-7, O'Donnell 1-(-1)

PASSING—Houston: Chandler 11-8-0, 111 yards, J TD, Furrer 22-9-1, 96 yards, 0 TD Pittsburgh: O'Donnell 39-15-2, 209 yards, 2 TDs, Stewart 1-0-0, 0 yards, 0 TD

RECEIVING-Houston Jeffires 4-32, Wycheck 3-50, R. Thomas 3-6, Sanders 2-81,

T. McNair 2:17, Russell 1-9, Hannah 1-8, R. Lewis 1-4

Pittsburgh: Thigpen 6-94, Mills 2-47, Hastings 2-46, J.L. Williams 2-5,

C. Johnson 1-15, Bruener 1-7, Morris 1-(-5)

INTERCEPTIONS-Houston Cecil 1:13, O. Harris 1-44

Pittsburgh: Perry 1-25

SACKS-Houston: Ford 1-1, Davidson 1-0

Pinsburgh Steed 1-11, Greene 1-8, Seals 1-6, Buckner 1-4, Gildon 1-2, Henry 1-2

### GAME #14 DETROIT 24, HOUSTON 17

HOUSTON, DEC. 10—The Oilers were defeated by the Detroit Lions 24-17 in front of 35.842 fans at Houston's Astrodome. The Lions got on the board first when QB Scott Mitchell found WR Herman Moore for a 13-yard score and a Lions 7-0 lead in the first quarter. On the Oilers ensuing drive, the team marched 57 yards on nine plays before QB Chris Chandler connected

96 Houston Oilers

with WR Haywood Jeffires for a 9-yard score on the team's tenth play of the drive, tying the game at 7-7 with 14:55 left in the first half. Three series later, the Lions capitalized on an Oilers' turnover (RB Rodney Thomas fumble) and moved 23 yards in eight plays, capping the drive with a K Jason Hanson 36yard field goal, giving the Lions a 10-7 lead with 1-14 remaining in the half. On the Oilers' next play from scrimmage, Chandler was sacked by LB Antonio London and fumbled (recovered by CB Ryan McNeil), Detroit took over at the Oilers' 9-yard line; and on the next play, RB Barry Sanders ran off-tackle to the right side for the Lions' second touchdown and a 17-7 halftime lead. In the second half, after both teams had exchanged three scoreless drives, the Oilers took possession on their 24-yard line following a S Chuck Cecil interception. Rookie Steve McNair, who had replaced Chandler at quarterback to start the second half, led the Oilers on an eight-play, 46-yard drive that resulted in a 47-yard field goal by K M Del Greco, cutting the Detroit lead to 17-10 with 15 seconds left in the third quarter. The Lions responded with a fiveplay, 67-yard drive that resulted in a Mitchell-to-Moore hookup from 14 yards out and a 24-10 Lions lead. After both teams exchanged turnovers, Houston took possession at their 41-yard line. Five plays later, McNair found WR Chris Sanders up the right sideline for a 39-yard touchdown, cutting the Oiler deficit to 24-17 with 8:47 left in the game. On the ensuing kickoff, CB Steve Jackson forced an Allen Williams fumble (recovered by CB Tomur Barnes) and the Oilers took over at the Lions' 39-yard line. However, McNair was intercepted (LB Mike Johnson) after the club had moved to the 4-yard line. The Otlers mustered one last drive in which they marched 50 yards in five plays to the Lions' 12, a McNair pass fell incomplete in the end zone as time expired.

Detroit	-	10	15	-	24		Det.	Hou.
Houston	11	-	14	1.4	17	First Dawns	15	26
Houston	0.				AC 1	Rushes-Yards	23-59	26.93
Detroit-Mo				a.e.d.		Passing Yards	263	312
(Hanson ki		pass n	rom .	vitteri	en	Total Yards	3.2.2	105
Houston-Je		-		1 Acres	william.	Had OB Sacked	4-20	5-54
		mass	ircan	Char	DITET.	Passes	36-16-2	19-31-5
(Del Greco		0.14	1.14			Punts	5-38.6	4:39 \$
Detroit-11a					-01	Fumbles/Lost	3-2	5.4
Detroit-Sar					ck)	Perrafties Yards	.8.52	5-54
Houston-D								
Detroit-Mo (Hanson ki	ck)					A35.842		
and the barrent states		10 March 10	100		8.6. 81			

Houston—Sanders 59 pass from 5. McNair (Del Greco kick)

#### INDIVIDUAL LEADERS

RUSHING-Detroit: Sanders 19-54, Morton 1-8, Mitchell 2-4, Royals 1-(-7)

Houston: R. Thomas 21-74, S. McNair 3-10, Butts 2-9

PASSING-Detroit: Mitchell 36-16-2, 283 yards, 2 TDs

Houston: Chandler 21:15-2, 143 yards, 1 TD, S. McNau 27:16-1, 203 yards, 1 TD, Camarillo 1-0-0, 0 yards, 0 TD

RECEIVING—Detroit. Moore 7:105. Perriman 6:428, Sanders 2:55. Morton 1:17 Houston: Jeffires 8:72, T. McNair 6:40, Wycheck 5:71. Russell 4:75, Sanders 4:61, R. Thomas 3:21, R. Lewis 1:6

INTERCEPTIONS-Detroit. M. Johnson 2-25. Clay 1-17

Houston: Barnes 1-6, Cecil 1-2

SACKS-Detroit Scroggins 1,5-11, London 1-19, Wells 0,5-1

Houston: D. Lewis 1-9, Robinson 1-6, Barrow 1-5

### GAME #15 HOUSTON 23, NEW YORK JETS 6

HOUSTON, DEC. 17—The Oilers defeated the New York Jets 23-6 in front of 55,875 fans in Houston's Astrodome. After both teams exchanged punts to open the game, the Oilers took possession on the Jets' 41-yard line following a 20-yard punt return by Mel Gray. The Oilers then used seven plays to move just 9 yards before K Al Del Greco connected from 49 yards out for 5-0 Houston lead. After the Oilers defense forced another New York punt. RB Gary Brown carried three times for 12 yards before rooke QB Steve McNair, who was making his first career start, found WR Haywood Jeffres for a 35-yard score and a 10-0 lead with 38 seconds left in the first period. That's where the score stayed until the Oilers took control of the ball at the Jets' 41-yard line with 1:47 remaining in the first half. Five plays later, Del Greco hit his second offering of the game from 53 yards out to give the Oilers a 13-0 halftime lead. After a scoreless third quarter, the Oilers pieced together an 14play, 57-yard drive that resulted in a 24-yard field goal and increased the Houston lead to 16-0 with 10:24 left in the game. After another Jets' punt.

'96 Houston Oilers 164

the Oilers used eight plays to move 85 yards in 4:36 capped by RB Marion Butts' touchdown from 1-yard out, giving the Oilers a 23-0 lead with 4:35 remaining in the game. The Jets responded with a seven-play, 75-yard drive in which QB Boomer Esiason found TE Johnny Mitchell for 17-yard score with 2:27 remaining in the contest. But a two-point attempt and subsequent onside kick failed and the Oilers ran out the clock with two first downs by Butts, including a fourth-and-1 conversion with 51 seconds left in the game.

New York	0	0	0	- 6	- Ó	
Houston	10	3	0	10	23	
Houston-D	el Grece	2.491	ield s	goal		

Houston-Jeffires 35 pass from S. McNair (Del Greco kick) Houston-Del Greco 53 field goal Houston-Del Greco 24 field goal Houston-Butts 1 run (Del Greco kick) New York-Mitchell 17 pass from Esiason

(two-pt, conversion failed)

First Downs	10	21
Rushes-Yards	16-30	38.108
Passing Yards	1.54	166
Total Yards	164	274
Had QB Sacked	3.27	2-32
Passes	54-19-0	27-13-0
Punts	9.38.4	6-12.2
Fumbles/Lost	2.0	2-0
Penalties Yards	ô-102	.0.65

NV

Bou

4-35.873

#### INDIVIDUAL LEADERS

RUSHING-New York: Moore 11-15, B. Baxter 3-15, Estason 2-0

Houston: G. Brown 12-40, Bittts 11-29, R. Thomas 12-20, S. McNair 3-13

PASSING-New York: Esiason 34-19-0, 161 yards, 1 TD Houston: S. McNair 27-15-0, 198 yards, 1 TD

RECEIVING-New York: Mitchell 7-72, Yarborough 3-59, Chreber 3-24, F. Baxter 3-20, Wilson 1-77 Moore 1-0, B. Baxter 1-(-1)

Houston: Sanders 3-82, Wycheck 3-35, R. Lewis 2-18, Russell 2-11, Jollutes 1-35, R. Thomas 1-15, G. Brown 1-(-11

INTERCEPTIONS-New York None

Houston: None

SACKS-New York: B. Houston 1-22, M. Lewis 1-10

Houston: Walker 1.5-11.5, Ford 1-12, Barrow 0.5-3.5

### **GAME #16** HOUSTON 28, BUFFALO 17

ORCHARD PARK, DEC. 24-The Oilers defeated the Buffalo Bills 28-17 in front of 45,253 fans at Buffalo's Rich Stadium. After a scoreless first quarter. Buffalo took control of the ball at their own 12-yard line with 14:05 left in the second stanza. Oiler defensive ends, Anthony Cook and Henry Ford, combined to sack Bills' QB Todd Collins to set up second-and-20 at the Buffalo 2-vard line. From there, Cook would again penetrate the Buffalo front to sack Collins in the end zone for a safety and a 2-0 Oiler lead. The Oilers were

forced to punt after the free kick, but regained possession on a CB Steve Jackson interception to give Houston the ball at the Buffalo 26-yard line. Four plays later, K Al Del Greco split the uprights from 39 yards out to convert the turnover into a 5-0 Oiler advantage. Houston extended their lead in the second quarter to 8-0 after a 13-play, 66yard drive, which culminated in a 33yard field goal by Del Greco. Down by eight points to start the third quarter, WR Damon Thomas helped set up the Bills' first score by forcing Oiler KR Mel Gray to fumble on the opening kickoff of the second half (recovered by Buffalo S Greg Evans). K Steve Christie turned the Houston miscue into a 44-yard field goal, cutting the Oiler lead to five points. The Oilers responded on their ensuing drive by marching 61 yards in



just four plays, topped by a 4-yard touchdown run by RB Rodney Thomas (two-point conversion failed). The score was set up by a 44-yard pass from QB Steve McNair (who was making his second consecutive start) to WR Chris Sanders, and a pair of runs for 13 yards by Thomas. The Oiler defense, who limited the Bills to -14 yards passing in the first half, forced another punt and gave the ball back to the offense on the Buffalo 48-yard line with 8:34 left in the third quarter. Houston then used 4:10 to drive 48 yards for Rodney

'96 Houston Oilers

Thomas' second score (7-yard run) and a 21-3 lead. TE Frank Wycheck helped to extend the Oiler lead to 28-3 in the fourth quarter by taking a Mc-Nair pass 36 yards for a touchdown. Buffalo QB Alex Van Pelt, who took over for Collins in the third quarter, rallied the Bills late in the fourth quarter with a pair of touchdown passes, a 15-yarder to WR Andre Reed and a 19-yarder to WR Justin Armour, but fell short as the Oilers prevailed 28-17.

Buff.

21-76

33-16-1

9-11.6

2-0

6-16

15

172

Houston	0	8	13	7	28		Hou.
Buffalo	0	0	3	14	17	First Downs	15
						Rushes-Yards	35-135
Houston-Co	ollins sa	cked	by C	ook i	or safety	Passing Yards	164
Houston-De						Total Yards	299
Houston-De			~ ~ ~ ~			Had QB Sacked	1-1
Buffalo-Ch						Passes	26-12-0
Houston-R	Thoma	510	un			Punts	7-42.4
(two-pt. con	version	faile	(b)			Fumbles/Lost	1-1.
Houston-R.				el Gr	eco kick)	Penaltics/Yards	7.61
Houston-W (Del Greco	ycheck					A	
Buffalo-Re (Christie kie		ass fi	om V	an Pe	elt		
Buffalo-An	mour I	pas	s from	n Var	Pelt		

#### INDIVIDUAL LEADERS

RUSHING—Houston: R. Thomas 24-80, G. Brown 5-20, T. McNair 1-17, S. McNair 4-16, Butts 1-2

Buffalo: Jourdain 8-31, Holmes 9-22, T. Thomas 3-20, Collins 1-3

PASSING-Houston: S. McNair 26-12-0, 168 yards, 1 TD

Buffalo: Collins 15-6-1, 30 yards, 0 TD; Van Pelt 18-10-0, 106 yards, 2 TDs RECEIVING—Houston: Wycheck 5-72, Jeffires 2-32, Sanders 1-44, Scabron 1-12;

R. Lewis 1-5, Russell 1-3, R. Thomas 1-0


Buffalo: Cline 3-18, Reed 3-38, Armour 3-35, Coons 3-28, L. Johnson 1-8, Jourdain 1-7, Gardner 1-9

INTERCEPTIONS-Houston: S. Jackson 1-0

#### Buffalo: None

(Christie kick)

SACKS—Houston: Cook 1.5-7, Barrow 1-17, S. Jackson 1-8, Bowden 1-5, Ford 0.5-5 Buffalo: Hansen 1-4



'96 Houston Oilers 166

## **1995 HONOR ROLL**

#### MICHEAL BARROW

Sports Illustrated All-Pro Team (Dr. Z's All-Pro Team) Sports Illustrated All-AFC Central Team

#### **BLAINE BISHOP**

AFC Pro Bowl Sports Illustrated All-Pro Team (Dr. Z's All-Pro Team) Football Digest Second-Team All-Pro Pootball News All-AFC Team UPI Eirst-Team All-AFC Central Team Sports Illustrated All-AFC Central Team

CHRIS CHANDLER

AFC Offensive Player of the Week (Week 4)

AL DEL GRECO

USA Today All-Joe Team

CRIS DISHMAN

AFC Defensive Player of the Week (Week 9)

KEVIN DONNALLEY

Sports Illustrated All-AFC Central Team

#### DARRYLL LEWIS

AFC Pro Bowl Football Digest First-Team All-Pro Football News All-AFC Team UPI Second-Team All-AFC Sports Illustrated All-AFC Central Team

#### **BRUCE MATTHEWS**

AFC Pro Bowl (Starter) Football News All-AFC Team UPI First-Team All-AFC Sports Illustrated All-AFC Central Team

#### JOHN HENRY MILLS

AFC Special Teams Player of the Week (Week 4)

**CHRIS SANDERS** 

Pro Football Weekly PFWA All-Rookie Team

#### MARK STEPNOSKI

AFC Pro Bowl

#### RODNEY THOMAS

Sports Illustrated AFC Central Rookie of the Year Sports Illustrated All-AFC Central Team

#### GARY WALKER

Pro Football Weekly/PFWA All-Rookie Team College & Pro Football Newsweekly All-Rookie Team Football News All-Rookie Team

96 Houston Ollers

## 1995 REGULAR SEASON STATISTICS

#### WON 7, LOST 9 (\*Overtime)

F

RESL	LTS	Date	Opponents	Attendance
(W).	10-3	9/03	ar Jacksonville	72,363
(L)	17-34	9/10	Pittsburgh	-49,122
(1.)	7-14	9/17	Cleveland	36,077
(W)	38-28	9.24	at Cincinnati	46,332
(1)	16-17	10/01	Jacksonville	36.340
(1.)*	17-23	10.08	at Minnesota	56,430
(1)	32-35	10.22	at Chicago	65.545
(W)	19.7	10.29	Tampa Bay	31.489
(W)	37-10	11/05	at Cleveland	57,881
(L)	25-32	11/12	Cincinnati	32,998
(1.)	13-20	11/19	at Kansas City	77,576
(W)	42.53	11/26	Denver	30,113
(1)	7-21	12/03	at Pittsburgh	56.013
(1.)	17-24	12/10	Detroit	35.842
(W)	23-6	12/17	New York Jets	35.873
(W)	28-17	12/24	at Buffalo	45,255

TEAM STATISTICS	Oilers	Opponents
TOTAL FIRST DOWNS		267
Rushing	109	85
Passing	157	157
Penalty	29	25
3rd Down: Made Att	99/228	71.212
3rd Down Pct	43.4	33.5
4th Down: Made Att		5/15
ath Down Pct	58.3	33.3
POSSESSION AVG.	32:12	27:48
TOTAL NET YARDS	4905	1651
Avg. Per Game	306.6	290 ~
Total Plays	1040	983
Avg. Per Play	47	4.7
NET YARDS RUSHING	1664	1526
Avg. Per Game	104.0	95.4
Total Rushes	478	-100
NET YARDS PASSING	3241	5125
Avg. Per Game	202.0	195.3
Sacked Yards Lost.	32/271	30/200
Gross Yards	3512	5325
Att Completions	536 314	553/289
Completion Pct	58.6	52.3
Had Intercepted	18	21
PUNTS/AVERAGE	79/40.3	86.42.4
NET PUNTING AVG	79/34.6	86/36_1
PENALTIES YARDS	98/791	118/962
FUMBLES/BALL LOST	36/20	28/17
TOUCHDOWNS	-18	38
Rushing	1.2	11
Passing	22	24
Returns	-4	3

SCORE BY PERIODS	1	2	3	4	OT	TP
OILERS TOTAL	70	103	85	90	0.	348
Opp. Fotal.	85	98	36	101	6	324

SCORING	TTD	TDR	TDP	TDRT	PAT	FG	5	TP
Del Greco		0	0	0	33 33	2731	0	114
Sanders	9	Ű	9	π.	0, 0,	0.0	Ū.	54
Jeffires		0	8	0	0.0	0.0	0	48
R. Thomas		5	-2	0	0.0	0.0	0	4.4.
Butts	·	-1	0	0	0/0/	0 0	0	24
Chandler		2	0	0	0.0	0.0	0	14
Wycheck		1	1	0	0:0	0.0	0	1.2
Bishop		0	0	1 L	0/ 0.	0 0	0	- 6
Cecil	L	0	- 0	1	0.0	0.0	0	0
D Lewis		0	0	1	0/07	0.0	0	6
T. McNair		0	1	0	0/ 0	0 0	0	6
Robinson	I	0	-0	1	0/ 0.	0.0	0	0
Scabron	1	0	1	11	0/ 0.	0/0	0	- 0
Cook	.0	0	- 0.	0	0.0	0.0	1	2
OILERS TOTAL	.58	12	22	4	33.35	27/31	1	348
Opp. Total		11	23	3	35.35	19/24	2	524

2-Pt. Conversions: Chaudler, R. Thomas, OILERS 2-5, Opponents 0-2

'96 Houston Oilers

-				Luin		IC.	1775
RUSHING	Att.	Yds		Irg.		LG	TD
R. Thomas	251	94		3.8		741	5
5. Brown		29		3.4		21	0
Butts	71	18		2.6		9	4
f. McNair	19	13		~.2		22	()
Chandler.	28	5	8	2.1		9	2
S. McNau	11	3	8	5.5		13	- 0
urrer	8	2	0	2.5		11	- 0
lannah	1		5	5.0		5	0
Wycheck			1	1.0		Et	1
Sanders		-1	0	.9.5		-6	0
DILERS TOTAL		166		3.5		740	12
Opp. Total		152		3.8		601	11
opp. rout and the second				- nav			
RECEIVING	Rec.	Yd	s. 1	ivg.		LG	TD
leffires .	61	68	4	11.2		351	8
T. McNair		50		8.4		25	1
Wycheck		17		11.8		361	1
		20		5.2		19	2
R. Thomas							9
Sanders		82		25.5		761	
Russell		52		13.4		57	0
R Lewis				7.3		16	(
Seabron		16		15.9		34	
Hanoah		1.1	2	14.2		42	
Roan	. 8		6	5.8		11	0
G. Brown	6		6	2.7		7	- 0
Butts		1.1.1	0	5.0		10	
undy		1	1	11.0		11	(
OILERS TOTAL		351		11.2		761	.22
Opp. Total		532	-	11.5		761	24
alle realized and		100					
INTERCEPTIONS	No.	Yd	s	Arg.		LG	TD
D Lewis		14		24.2		981	1.1
Cecil			5	11.7		201	1
Dishman		1		5.7		17	(
			6-	3.0		6	i
Barnes							ì
Harris				0.0		0	
lackson			0	0.0		0	t
Bishop			12	62.0		621	1
Robinson			10	19.0		491	
Davidson	. 1		3	3.0		3	t
OILERS TOTAL		.51		15.1		981	3
Opp Total	. 18	20	15	14.7		321	
and the second	1	1.1	daried in the	100	3.33	1.25	
		Avg.	Net	TB	In 20	LG	BIA
	165	41.1	34.8	8	26	- 60	
Del Greco 1	15	15.0	15.0	0	0	15	1
	180	40.3	34.6	8	26	60	
Opp Total	645	12.4	36.1	10	29	58	)
			1.54				
PUNT RETURNS	No.	FC	Yds.	3	lvg.	LG	77
Gray	30	20	30,4		10.1	20	
Hannah	5	1	36		7.2	11	(
OILERS TOTAL	35	.21	539		9.7	20	(
Opp. Total	35	17	.288		8.2	721	
KICKOFF RETURNS	No.	Yd		Avg.		LG	71
Gray				22.3		54	
R. Thomas			18	16.0		23	(
Butts	2	1 I I I	ta.	7.0		14	(
Landy	. 2		28	14.0		17	
Barnes			-1	-1.0		-4	(
Bowden	. 1		0	6.0		6	1
R Lewis	i i		5	5.0		5	1
Wortham			-5	-3.0		-3	1
OILERS TOTAL	64			20.0		54	
	78			18.8		47	
Don Total		1.11		antica.			
Opp. Total							
Opp. Total	1.10	20.20	10.10	41	2-19	50+	Toto
FIELD GOALS	1-19	20-29	30-39		12	50+	27/3
Opp. Total FIELD GOALS Del Greco OILERS TOTAL		20-29 3.3 3.3	30-39 8 8 8 8	1	0/12 0/12	50+ 5/5 3/5	Tota 27/3 27/3

 $\begin{array}{l} \textbf{Del Greeo:} (19G) \; (43G) \; (41N) \; (41G) \; (29G, 53G, 32G, 52N) \; (19G, 50G, 41G) \; (46N, 39G) \\ (19G, 45G, 41G, 50N, 59G) \; (44G, 45G, 57G) \; (40G, 34G, 34G, 23G) \; ( ) \; ( ) \; ( ) \; ( ) \; (47G) \\ (49G, 53G, 24G) \; (39G, 33G) \end{array}$ 

**Opponents:** (36N, 26G) (42G, 40G) ( ) ( ) (22G) (38G) (28G, 22G, 47G, 35G) (38N) (50N, 20G) (33G, 49G, 2<sup>+</sup>G) (4<sup>+</sup>G, 21G) (56G, 48N, 35G) ( ) (36G, 49N) ( ) (44G)

SACKS: Cook 4.5, Ford 4.5, Robinson 5.5, Barrow 3.0, Walker 2.5, Davidson 2.0, Montgomery 2.0, Bishop 1.5, McGhee 1.5, Bowden 1.0, Childress 1.0, Jackson 1.0, D. Lewis 1.0, Wortham 1.0, OILERS 30.0, OPPONENTS 32.0

ŕ

96 Houston Oilers

				Comp.	Yds./	
PASSING	Att.	Comp.	Yds.	Pct.	Att.	TD
Chandler	356	225	2460	63.2	6.91	17
Furrer	99	18	483	18.5	1.88	1
S. McNair,	80	-01	569	51.5	7.11	4
Camarillo	1	0	0	0.0	0.00	(
OILERS TOTAL	536	314	3512	58.6	6.55	22
Opp. Total	553	289	3325	52.3	6.01	2-
	Pct.		Pct.		Sacks/	OB
PASSING	TD	Int.	Int.	LG	Lost	Rating
Chandler	4.8	10	2.8	Tot	21/173	87.8
Furrer	2.0	-	7.1	48	5 35	90.1
S. McNair	5.8	4	1.3	53	6 63	817
Camarillo	0.0	.0	0.0	0	0/ 0	39.0
OILERS TOTAL	4.1	18	3.4	76t	32/271	77.9
Opp. Total	4.3	21	5.8	76t	30/200	69.3

## **DEFENSIVE STATISTICS**

COMPILED FROM PRESS BOX STATS (Figures in parenthesis indicate additional special teams, interception, and fumble return tackles)

							PD
Bishop *** 75	(1)	22 (1)	97 (2)	1.5/10.5	1.62	4/3	11
Barrow 54	(1)	52 (0)	86 (1)	3.0.29.5		1.2	1
Robinson **** 48	(2)	24 (0)	72 (2)	3.5/11.5	149	1/1	6
Cecil * +4		16 (0)	60 (1)		3:35		4
D. Lewis ** 50		8 (1)	58 (4)	1.0.9.0	0.145		21
Dishman 48		10	58	1.11.210	3/17	2.2	11
Bowden 38	(3)	13 (2)	51 (5)	1.0/3.0		1.4	2
Montgomery 26		20	46	2.0/8.0		2/0	
Ford 27		16	-13	4.5/39.0		2.0	3
Wortham 23		15 (1)	38(10)	1.0.8.0		0/1	1
Walker 22		10	32	2.5.20.5		0.1	
Davidson 16		16	32	2.0.15.0	13	1/1	1.
	(16)	2 (2)	23(18)	2.46 1 2.47	26	1/1	15
Cook 13		9	22	4.5.21.0			- 22
Jackson 17	(8)	+ (1)	21 (9)	10.8.0	20	0.1	5
O. Harris 10		9 (6)	19(15)		2.0	0.1	4
Veasev 1-	- NC 4		17		24		1
Childress 8		3	15	1.0/7.0		1/1	4
A Smith 5		2		1.00 .00		1/1	3
McGhee 4		3	-	1.5/7.0			1
T. Hunter 6		0 (1)	6 (4)	1. 6. 1.			3
Evans 2		1 (0)	3 (1)				- 2-
Robertson 2		0 (0)	2 (1)				
Hall I	1.57	1 (2)	2 (4)				- 1
	(1)	0 (1)	1 (2)				
Mills	(15)	(1)	(16)			0.1	
T. McNair	(8)	(0)	(8)			0.1	
Hannah	(5)	(2)				1.0	
Seabron	(5)	(2)	(7)			1.0	
Hendrickson	(4)	(1)	( <sup>7</sup> ) (5)				
Stepnoski	(4)	(0)	(4)				
R. Thomas	(4)	(0)	(4)				
Lundy	(2)	(1)	(3)			1/0	
Camarillo	(2)	(0)	(2)			1.0	
Matthews	(2)	(0)	(2)			0/1	
G. Brown	(1)	(0)	(1)			10	
Donnalley	(1)	(0)	(1)			10	
Furrer	(1)	(0)	(1)			1.0	
R. Lewis	(1)	(0)	(D)				
Russell	(1)	(0)	(1)				
Sanders	(1)	(0)	(1)				
Tuatagaloa	(1)	(0)	(1)				
D. Williams	(1)	(0)	(1)				
Del Greco	(0)	(1)	(1)				
Chandler	1.SI	1.1	111			5/0	
Hopkins						3.0	
S. McNair						2.0	
Eatman						1.0	
Grav						1/0	
Roan						10	
Wycheck						1.0	

\* 20-yd. INT ret. for TD at Vikings. 10/8 \*\*\* 98-yd. INT ret. for TD at Browns, 11/5 \*\*\*\* 98-yd. INT ret. for TD vs. Bengals, 11/12

96 Houston Oilers

## **1995 MISCELLANEOUS** STATISTICS

#### DRIVE ENGINEERING

	Drives							_			Points		
QB	Started	TD	FG	FGA	PNT	DWN	TRN	SAF	GM	HILF	Yielded	Drive	Efficiency
Chandle	er 124	25*	• 18	4	15	2	23	1	2	5	2.29*	. 1.8	34.7%
5 McNa	air 37	ô.	6	11	17	š	2	0	-4	1	59	1.6	32,4%
Furrer	36	3.	3	1	16	3	.8	1	2	U	29.	0.8	16.7%
Hou	197	34"	.27		78	ŝ	55	2	8	6	317*	. 1.6	31.0%
Opp.	198	35.	19	5	86	-	35	1	-64	- 1	299*	1.5	27.3%

#### YARDS GAINED BY DOWN

Ist Down-\_\_\_\_\_ 2nd Down-\_\_\_\_\_ 5rd Down-\_\_\_\_\_ uh Down-\_\_\_\_ Season 
 Team
 Att
 Yds
 Avg
 Att
 Yds
 Att</t

#### FIRST DOWN TENDENCIES

	Rush	ing-	_	Passir	12	_	Overa	11	_	Time	s Gain	ed-	
Team	Plays	Yds.			Yds.		Plays	Yds.	Avg	10+	5+	. 0	Neg
Hou	237	659	2.8	212	1215	5.7	449	1874	4.2	53	165	109	54
Opp.	226	918	9.1	196	1094	5.6	122	2012	1.8	65	163	1118	34

#### THIRD DOWN EFFICIENCY Lef Doner Simmin

	210.74	iwit on	uataon									
Team	1	2	3	4	5	6	-	8	.9	111+	Total	Pct
Hou	25/32	9/18	15.21	8/16	10.22	6.16	7/20	1.1.3	1/7	14.63	-99/228	43.4%
Opp.	13/20	4.13	8/15	6/17	- 14	5.14	6/17	1.11	7/20	1370	71/212	33 5%

#### INSIDE THE 20-YARD LINE

	NO	TD	FG	FGA	INT	PMBL.	DWN	GAME	HUE	PTS
Hou	-1-1	.22 •	3.0	0	4	2	0	2	0	193*
Opp.	90	22.	13	1	1	-1	1	1	- 0	105.

#### GOAL-TO-GO SITUATIONS

	NO	TD	FG	FGA:	INT	FMIII.	DWN	GAME	1117	61.8
Hou.	18	12 .	5	13	1	0	11	0.	- 0 -	-96*
Opp.	17	11	1	D.	1	-0	1	11	-0	89

#### TAKEAWAYS-GIVEAWAYS

NO Result TD\_FG\_FGA\_SAF\_INT\_FMU\_PNT\_DWN\_GM\_HDJ PIS 9 \*\* 8 n. 1 8750 1Ê 2 5 - 67 11 3 Takcaways 38

SAF INT PMB PNT DWN GM HUF PTS NO Result TD FG FGA 1 1 3 1 112 15 0 3. .2 Giveaways 38

#### KICKOFF ANALYSIS

	TOTAL	RET	115	SQB	ONS	OB	FG	Avg. Ret. Against
Del Greco	83	78	0	0	5	Ð	()	18.8
Thai	:85	78	- (7	0	5	0		18.8
Opp.	73	64	.1	0	3	4.	1	20.0

Includes two-pt. conversion(s)

# Includes end of regulation prior to overtime

· Includes TD in OT with no PAT or missed conversion

96 Houston Oilers, VI.

## **1995 GAMES PLAYED**

IR = Injured Reserve NF = Non-Football Injury List

NAME	,	2	3		5	6	7	8	. 9	10	11	12	13	14	15	16	GAMES PLAYED/ STARTED
B. Addison	IR	IR	IR	IR	IR	IR	IR	ER	_	_							0.0
T. Barnes	P	P	P	P	p	P	P	p	p	P	P	P	F	P			15/0
M. Barrow	LB	LB	11.	<u>, 11</u>	11.	P	LB	LB	LB	LB	LB	LB	LB	LB	LB	1.15	15/12
B. Bishop	-55	55			-55	-55	-55	55				-55	- 55	- 55	55	- 55	10.10
J. Bowden	P					LB	LB	LB									16-14
C. Brown	PS	N	N	N	N	N	N	N	N	N		N	N		N		0.0
G. Brown	RB				II.	II.	11.	H.	P		- P		X				10/4
M. Butts R. Camarillo	P	N P	P	P	p p	P P	P	RB									12/2
C. Cecil	0.	. 11.		FS	p	FS	FS	IS			P FS	P		-			16/0
C. Chandler		QB			QB								QB				14.13 13.13
R. Childress	1.1	LT	LT	LT	LT	LT	II.	IL	IL	IL	n.	n.					66
A. Cook	LE	LE	LE		X	P	P	P	P		X	11.		IL	p		10.4
K. Davidson	0.	P	P	LE	LE	LE	LE	LE	LE	LE					LE		15.13
A. Del Greco	Р	p	P	P	P	р	Р	P	p	P	P	P	P		P		16.0
C. Dishman	CB	CB	CB	<b>CB</b>	CB	CB	CB	CB	CB	CB	CB	CB	CB	CB	CB	X	15.15
K. Donnalley	RG	RG	RG	RG.	RĞ	RG	RG	RG	RG	RG	RG	RG	RG	RG	RG	RG.	16/16
L Eauman	P	P	P	P	P	P	P	P	RT	RT	P	RT	RT	RT	RT	RT	16/7
H. El-Mashtouh		11,	11.	11.	IL	11.	Π.	N	Р		П.	Х	X	Х	X	P	2.49
J. Evans	PS	PS	PS	PS	PS	P5	P5	PS	PS	P	P	P	P	P	P	P	7.0
H. Ford	RE	RE	RE	RE	RE	RE	RE	RE	RE		RE	RE	RE	RE	RE	RE	16/16
W. Furrer M. Gray	P	4 19	QB	P	X P	P	X	X	P	P	X	X	P	11.	11.	X	74
L Hall	P	P	P	P	p	P	р Р	P P	P P		P	P	11.	P	P	P	15.0
T Hannah	P	P	P	P	P	P	p	P	P	P	X P	II. P	IL. P	P	P	P	12.0
L Harden	N	N	N	N	N	N	N	N	N	N	N	N	N	PS	PS	P PS	16.0
O. Harris	P	P	P	P	FS	P	P	C P	P	P	P	P	P	P	P	P	16/1
M. Hatfield	N	Ň	N	N	N	N	N	N	Ň	N	N	II.	H	TL.	n.	11.	0.0
S. Hendrickson	N	N	N	N	N	N	N	N	N	N	N	P	P		HB	P	5/1
B. Hopkins	ET	1.F	LT	LT.	LT.	LT	1.7	LT	LT.	LT	LT	LT	LT	LT	LT	LT	16/16
P. Hunt	IR	IR	IR	IR	IR	$\mathbf{R}$	IR	IR	IR	IR	IR	IR	IR	IR	IR	IR	0.0
T. Hunter	P	P	P	p	P	If.	Р	P	Р	П.	11,	P	p	11.	P	P.	12:0
S. Jackson	П.	11.	11.	II.	11.	$\mathbf{h}$	p	P	P	Р	p	P	P	p	II.	CB	10/1
H. Jeffires					WR					WR			WR	WR	WR	WR	16/16
D. Lewis	CB								CB	CB	CB	CB	CB	CR	P	CB	16/15
R. Lewis	P	TE	P	TE	TE	P	P	TE	P	P	TE	p	TE	TE	TE	TE	16/9
J. Logan D. Lundy	PS	PS PS	P PS	P	P P	n. X	NP	N	N	N	N	N	N	N	N	N	3/0
B. Matthews	IG	LG	LG.	LG.		1.6		P LG	P	P	P	N	P	N	N	N	7/0
K. McGhee	p	p	P	P	P	p	P	P	LG P	LG IL	LG IL	LG IL	LG IL	LG IL	LG IL	LG IL	10/10
J. McKeehan	N	N	Ň	Ň	N	N	N	N	N	N	N	N	11.	11.	IL.	II.	0.0
S. McNair	11	11.	11	11.	11.	IL.	II.	n.	P	11.	IL	IL.	HL.			OB	42
T. McNair	p.	p	RB	P	RB	II.			RB	RB	P	RB	P	p	P	P	157
J.H. Mills	p.	P	P	P	-p	P	P	P	P	P	P	p	P	p	p	p	1640
G. Montgomery	RT	$\mathbf{KL}$	$\mathbf{RT}$	$\mathbf{RT}$	RT	RT	RT	RT	RT	RT	RT	RT	RT	RT	p	11	15/14
E. Norgard	P.	P	X	p	.p	p	P	р	P	P	р	- p	p	$\mathbf{p}$	P	P	15.0
J. Nunley	11.	11.	U.	11,	N	N	N	N	N	N	N	N	N	N	N	N.	0.0
J. Reid	П.	X	X	Х	11.	X	X	X	Р	X	X	P	P	P	P	P	6.0
C.J. Richardson		PS	15	PS	PS	PS	PS	PS	PS	N	N	N	N	N	Ŋ	N	0/0
M. Roan M. Robertson	IL.	II.	P	P		TE	TE	11.	11.	11.	IL.	11.	IL.	II.	11.	II.	5/2
E. Robinson	FS LB	FS LB	IL LB	IL.	II. LB	IL LB	II. LB	II. LB	IL.	H. LB	II. LB	11.	IR	IR	IR	IR	2/2
D. Russell	WR				WRY		11.	IL.	IL.	4L	IL.	LB P	LB	LB	LB	LB P	16/16
C. Sanders	p	e e e	WR	p						WR				WR		WR	16/11
M. Seabron	P	p.	11.	P	P	P	P	P		WR	p	p	P	P	p	P	15/0
A. Smith	1.8	LB	11.	11.	IR	IR	IR	fR	IR	IR	IR	IR	IR	IR	IR	IR	2/2
M. Stepnoski	X.	С.	C.	C	C	C	C	0	C	6			C	C	C	.0	16/16
J. Strong	$\mathbf{PS}$			PS	PS									PS	PS	П.	0.0
R. Thomas	P	P	RB	p	RB	RB	RB	P	$\mathbf{p}$	RB	RB			RB	p	RB	10/10
S. Thomas	X				NF							N	N	N	N	N	0.0
J. Thornton	TE		TE	11.	H.		II.		11.		Р	N	N	N	N	N	4.2
N. Tuatagaloa	N	N	N	N	N	N	N	N	N	N	N	N	X	Х	Ц,	P	1.0
C. Veasey	P	11.	- p-	P	P	P	P	P	P	P	P	6	P	þ	RT	RT	15/2
G Walker D. Williams	P	P	P. PT.	P	P				UT		LT		LT	LT	LT	IL	15.9
L. Williamson	RT	İR			IR				IL IR		RT	N	N	N	N	N	10.9
B Wortham	p			LB		LB	P	p	P	P			IR	IR	IR	IR	0.0
F. Wycheck	TE			TE	p	p.	P				P	P	P		LB	P	16.5
. MICHCCK	112	16	r	6.65	.c.	1	1	e	TE	.6	115	115.1	113	1E	TE	П₿	16.10

96 Houston Oilers

## **1995 SUPERLATIVES**

#### OILERS

LONGEST PASS COMPLETION:

LONGEST PUNT RETURN LONGEST KICKOFF RETURN LONGEST INTERCEPTION RETURN: 98t yards by Darryll Lewis at Chicago, 10/22 LONGEST PUNT: LONGEST FIELD GOAL

MOST RUSHING ATTEMPTS: MOST YARDS RUSHING: MOST PASSES ATTEMPTED:

MOST PASSES COMPLETED:

MOST YARDS PASSING

MOST PASSES CAUGHT

MOST YARDS ON RECEPTIONS.

MOST TOUCHDOWN PASSES: MOST INTERCEPTIONS THROWN. MOST RUSHING TOUCHDOWNS:

MOST TOUCHDOWN RECEPTIONS:

LONGEST RUN FROM SCRIMMAGE: LONGEST PASS COMPLETION:

LONGEST PUNT RETURN:

LONGEST KICKOFF RETURN LONGEST INTERCEPTION RETURN: LONGEST PUNT: LONGEST FIELD GOAL. MOST RUSHING ATTEMPTS:

MOST YARDS RUSHING:

MOST PASSES ATTEMPTED:

MOST PASSES COMPLETED:

MOST YARDS PASSING: MOST PASSES CAUGHT:

MOST YARDS ON RECEPTIONS:

MOST TOUCHDOWN PASSES: MOST INTERCEPTIONS THROWN:

MOST RUSHING TOUCHDOWNS:

MOST TOUCHDOWN RECEPTIONS:

LONGEST RUN FROM SCRIMMAGE: 74t yards by Rodney Thomas vs. Denver, 11/26

- 76t yards from Chris Chandler to Chris Sanders at Pittsburgh, 12/3
- 20 yards by Mel Gray vs. N.Y. Jets, 12/17
  - 54 yards by Mel Gray at Chicago, 10/22
- 60 yards by Rich Camarillo at Buffalo, 12/24
  - 53 yards by Al Del Greco
  - vs. Jacksonville, 10/1, vs. N.Y. Jets, 12/17
- 29 by Gary Brown at Jacksonville, 9/3
- 108 by Rodney Thomas at Cleveland, 11/5 47 by Chris Chandler (27 completions)
  - vs. Jacksonville, 10/1 27 by Chris Chandler (47 attempts)
  - vs. lacksonville, 10/1
  - 352 by Chris Chandler (23 of 26) at Cincinnati, 9/24
    - 9 by Todd McNair (70 yards) vs. Cleveland, 9/17
  - 147 by Chris Sanders (5 catches) vs. Denver, 11/26
    - 4 by Chris Chandler at Cincinnati, 9/24
    - 4 by Will Furrer vs. Cleveland, 9/17
    - 2 by Marion Butts vs. Denver, 11/26; Rodney Thomas at Buffalo, 12/24
    - 2 by Chris Sanders at Cincinnati, 9/24, at Kansas City, 11/19, vs. Denver, 11/20

#### **OPPONENTS**

- 60t yards by Terrell Davis, Denver, 11/26
- 76t yards from Erik Kramer
- to Curris Conway, Chicago, 10/22 72t yards by Andre Hastings.
- Pittsburgh, 9/10
- 47 yards by Glyn Milburn, Denver, 11/26 32t yards by Carnell Lake, Pittsburgh, 9/10
- 58 yards by Tom Rouen, Denver, 11/26
- 56 yards by Jason Elam, Denver, 11/26
- 29 by Rashaan Salaam (109 yards),
- Chicago, 10/22 110 by Terrell Davis (19 attempts).
  - Denver, 11/26 54 by Eric Zeier (28 completions).
  - Cleveland, 11/5 28 by Warren Moon (43 attempts)
  - Minnesota, 10.8; Eric Zeier (54 attempts), Cleveland, 11/5
  - 356 by Jeff Blake (24 of 16), Cincinnati, 9/24
  - 12 by Cris Carter (115 yards). Minnesota, 10/8
  - 152 by Anthony Miller (6 catches). Denver, 11/26
    - 3 by Jeff Blake, Cincinnati, 9/24
      - 3 by Trent Dilfer, Tampa Bay, 10/29; Eric Zeier, Cleveland, 11.5
      - 1 by Fred McAfee, Pittsburgh, 9/10. Harold Green, Cincinnati, 9/24; Ryan Christopherson, Jacksonville, 10/1; Robert Smith, Minnesota, 10/8; Rashaan Salaam, Chicago, 10/22; Trent Dilfer, Tampa Bay, 10/29; Eric Bieniemy, Cincinnati, 11/12: Terrell Davis, Denver, 11/26; Aaron Craver, Denver, 11/26; Bam Morris, Pinsburgh, 12/3: Barry Sanders, Detroit, 12/10.
      - 2 by Cris Carter, Minnesota, 10/8; Carl Pickens, Cincinnati, 11/12; Anthony Miller, Denver, 11/26; Herman Moore, Detroit, 12/10.

96 Houston Oilers 173



FIRST DOWNS RUSHING YARDS PASSING YARDS TOTAL OFFENSE TOTAL PLAYS. RUSHING ATTEMPTS: PASSING ATTEMPTS: 49 vs. Detroit, 12/10 22 at Cleveland, 11/5 PASSES COMPLETED: 31 vs. Detroit, 12/10 12 at Buffalo, 12/24

FUMBLES LOST:

YARDS PENALIZED

TIME OF POSSESSION:

### BEST

26 vs. Detroit, 12/10 11 at Pittsburgh, 12/3 168 vs. Denver, 11/26 
 168 vs. Denver, 11/26
 58 vs. Pittsburgh, 9/10

 350 at Cincimitati, 9/24
 80 at Jacksonville, 9/5
 48" at Cincinnan, 9/24 78 vs. Detroit, 12/10 203 at Minnesota, 10/8 50 at Cleveland, 11/5 42 vs. Tampa Bay, 10/29 15 at Chicago, 10/22 PASSES HAD INTERCEPTED: 0 at Jacksonville, 9/3; at Cincinnati, 9/24: at Chicago, 10.22; vs. Tampa Bay, 10/29; vs. Denver, 11/26; vs. N.Y. Jets. 12/17; at Buffalo, 12/24 0 vs. Cleveland, 9/17: at Minnesota, 10.8; at Cleveland, 11.5; vs. N.Y. Jets, 12/17 15 vs. Cleveland, 9 17:

vs. Tampa Bay, 10/29: Kansas City, 11/19 vs. Denver, 11/26

#### WORST

22 at Cleveland, 11/5 4 vs. Cleveland, 9/17

3 at Chicago, 10/22; vs. Cincinnati, 11/12; vs. Detroit, 12/10

-11-51 vs. Tampa Bay, 10/29 -22:50 at Chicago, 10/22

## TEAM DEFENSIVE HIGHS AND LOWS

BEST

FIRST DOWNS:

RUSHING YARDS: PASSING YARDS: TOTAL OFFENSE: TOTAL PLAYS RUSHING ATTEMPTS: PASSING ATTEMPTS PASSES COMPLETED

PASSES INTERCEPTED

FUMBLES RECOVERED

vs. Tampa Bay, 10/29: vs. N.Y. Jets, 12.17 30 vs. N.Y. Jets, 12:17 
 15 at Jacksonville, 9/3
 349 at Chicago, 10/22

 146 at Jacksonville, 9/3
 480 at Chicago, 10/22
 13 vs. Tampa Bay, 10/29 
 15
 vs. tumpa bay, two

 15
 at Cincinnati, 9/24

 22
 vs. Pittsburgh, 9/10

 54
 at Cleveland, 11/5

 10
 at Jacksonville, 9/3

 28
 at Minnesota, 10/8, an Cleveland, 11/5
 vs. Cleveland, 9/17: vs. Tampa Bay, 10/29 3 vs. Tampa Bay, 10,29; at Cleveland, 11.5 2 at Cincinnaii, 9/24; vs. Jacksonville, 10-1

at Cleveland, 11.5; vs. Cincinnati, 11/12;

96 Houston Oilers

74

OPP. YARDS PENALIZED. TIME OF POSSESSION

at Pittsburgh, 12/3 vs Detroit, 12/10 102 vs. N.Y. Jets. 12.17

50 at Jacksonville, 9.3 18/09 vs. Tampa Bay, 10/29 57-10 at Chicago, 10/22

WORST 10 at Jacksonville, 9/5 26 at Chicago, 10/22

- 153 at Pittsburgh, 12/3
- 480 at Chicago, 10/22 80 at Cleveland, 11/5

  - at Cleveland, 11.5
  - 0 vs. Pittsburgh, 9-10; vs. Cleveland, 9.17: at Cincinnati, 9/24: vs. N.Y. Jets, 12/17
  - 0 vs. Cleveland, 9.17; vs. Tampa Bay, 10/29 vs. Denver, 11/26: vs. N.Y. Jets, 12/1 at Buffalo, 12/24

<sup>70</sup> vs. Jacksonville, 10/1;

Derois O norenott 95.

12.04 10	1217	12/10	123	126	01.11	11.12	2	10.29	10/22	8.01	10.1	424	106	201/6	100	
	N.Y. Jets	Dennit	III Pinsburgh	Denver	(iii Kansas Carv	Uncontait	or (develand)	Tampa Bay	on Chicago	or Minnesola	Jacksonville	/// Cancinitisti	Geveland	Pittsburgh	of Jacksonville	
7	1-	26	Ξ	12	10	419	10	C.	3	15	19	2	20	14	-	15.
c	x.	*	ų.	4	x	6	1	-	ñi -		4		0	5	æ	In an
	10	5	a,	15,	ч	ī.	si	10	2	×	4	7	12	x	2	1385 1001835 13 19 3935 15 19 391
-		4	0	÷.		-	-	-	-	14.	-	se.	) e	6	•	IS IT AS
-	~		-	4	6		1	z	*	6	-	4			9	PASS BY PRIVER
15	12	-	-10	=	-	16	10	10	10	Ŧ	19	Ŧ	-	-	16	Constant Constant Constant Constant Constant Constant Constant Constant Constant Constant Constant Constant
5	1	-	2		1			0			-		a	0	-0	100 2000 COX 200 100 2000 COX 200 101 2000 COX 2000 101 2000 10000 1000 10000 1000 1000 10000 1000 10000
								0		0	-					"THID AND AND
0		2			10	7					E	Ě	0			THIN COM
190	ş	105	249	\$ 08	294	¥	1	2	52.7	205	1.62	5	127	216	240	10. 19. 11 MA
20	9	s)	66	5	69	3	8	x	55	8	3	6.5	-	13	Ĩ	034585 034585 04045 04045 04045 04045 04055 04055 04055 04055 04055
- 2	÷.	52	3.8	đ	9.6	4.1	5.5	3.8	59	5.4	5.0	3	1.0	14	3.8	TOTAL STATES
145	106	45		108	105	107	1.91	119	÷	4	10	9	14	-58	100	CALARIA ANDA OFFICIAL ANDA ANDRIGH CHARA
		5 20	17	52	18	22	-	42	15	15	17	- 10	29	2	-	AT SAL CALL
15	\$8. · ·			10							12					CARDS AND RANS AND COLORADO AND COLORADO AND COLORADO AND COLORADO AND COLORADO AND COLORADO
1.4	1.00	3.0	2.8	55	2.4	6.4	10.5	1.8	1.5	5.0	34	**	11	10-	3.9	112 12 12
10	100	312	17	280	(89)	180	10	350	281	128	206	086	256	Z	ž	NET PARTS PASSING
	Ri.	u;	2	0	0	*		10	14		14	-	-	11	0	D. TARD, WES
-	75	\$	15		=	3	F.	-	15	28	10	1-	E	- 58		4 30 %
164	196	340	207	280	189	211	155	167	290	150	15	12	264	210	Æ	AND TOST CHOST
10	17	10	3	20	18	2	Ŕ	ż	18	r.	1	26	5	35	2	BUS LOAN CROSS LABOR CROS LABOR CROSS LABO
12	-	5	-	×	10	20	3	-	2	20	3	- 13	12	19	14	The All P
	\$	- 03	2	109.2			4	3	63	0.2	-	- 39	1.	12	\$6.5	AND
10.0	-	3	15	11	10	3	1.5	~	).	. "	1.4	1	1			1 Co 70.
0		1.2	-		19	17	1		0	22	-		-	· *-		in the th
1	÷	1	1	1		1	10	1	4	×	1			1	10	10 34
2	3	3	- 7	19		ŧ	3	15	20	5	3	. 9	10	00	69	F. PERIOIS
1.42	2.0	3	2	1.5	-	1	0.0	Ξ	\$	140	12	1	14	-	12	
244			100	-	1	a less	2-10	2-12.0	0.66.6	N.W.Y	1	*00*	+.90.0	1000	9-44-4	4. 4.
2.4	0+12.2	14	1.5				0.0	10	0.6			2 3	8	-	-	1 1
1				- 0					17					1		1 2 4
13	6			1. 7	1.5			1	X			1		1		ANRAGE REACTOR AND REACTOR AND
R	1	1					F	1	17	1			-			
-	į,		1		- 1		1			-						ALSHNG DASSIC
10.	1	-	1	2			1				-			12		2 4
1	10								1							ARDES SS
1						1 1	2 6								8 3	
10.40	24.4	¢ 1	10.02	12-57	40.44	43.43	20, 10,	1.31	1 2	10.00	1.15	- 04	0.01		10.41	THE OF ROSERS

## OLLEINSILVIS EAUSILICS 1662 EVME-BX-EVME

1995 GAME-BY-GAME DEFENSIVE STATISTICS

质

625 20 20 20 20 20 20 20 20 20 20 20 20 20																
1. 5. 10 14																
HOR STORIG	1	10.01	3			26.67						ŝ, i	4	20:00	\$5.77	\$0.52
		1.01			- 1-	9	1		5		2 3	5 3	ŝ			52
Willing States	1	4. 7	1				1			9.19	1			¢.	-1	۳.
1. 1.	1.1		1 9			1	1		1		1		4	0	-	ē.
CHARLES CHARLES	1	1	1					1	1		1		•	9	-	0
			1		4	1	1	1	1	11	•		*	٩.	-1	-
SAUCH SHOLD SHARES		-			•		• •		1	-	- 1		1			ġ.
4. 4	×	3	2	. M	1 1	1	1 2		1	1	1		8 8	9. j	5	ė.
	1		0			1	1	1		1		• •	4.	•	-	-
an ista	814.1	2.02.4	119.0	10.1	C.M. P	1 38.8	2.40.5	100	000	Same P	100	10.00	1.00	1 100	2-58 0	1 165-16
LOT-STUDIO CRATINGIA	2.1 8	+				÷.		16		1						1
			0-0	1	1.0	13	1		13	1 2	2		1	1	ar i	5
· · ·	M	F	3	2	3	1	1	1	i, iş	- 59		3	1.05	8	2	
10 MD	3	2	4			2	÷	14		l,						
ALAR CHARTER	1-			1.0	ł.,	-	-			1					4 4	
CHINO WIN	38.5	19		-		-							4			
Stor all and	8	8	9	14	3.5	65	58	2.54	51.9	61.9	14.3	02.0	4.5		11.22	
PROFESSION PROFESSION	10	1	10	17	-	17	5	107	Ą	ā	3	5	1	1	1	1
1.50.	92	22	-	.0	4	\$	4	5	2	3	- 194	1		1		
HE CONTRACTOR	10	18	5	1955	1	1992	101	85	275	220	24	178	1007	100		
	24.	-			197	×	-	ł.	1	-	12	1				
CONTROL AND	1	-	1		-			12. 6					1	. 50	1	107
ALDER CALER ALERCE CALER ALERCE ALERES REAL CALERES REAL CALER	15	12	1304	5	151	187	649	- (3)	i e	++	~	-		-		
1, 12. 14	1.	10			-			ľ	205	220	115	592	205			
TO THE MILLS	10	2.5	-	9	÷	8.8	1	5	7	2.6	2	5.8	-	3.6	0.1	198
Turn Bray	2	ġ,	9	÷	30	28	38	5	-	2	26	7	105	12	100	-
	101	5	28	3	10	5	15	5	70	100	ŝ		15	-		2
Son true Int	2.8	2	- 97	-0-0	1		17		- 7	12		1	10		÷	
an in the		Ċ.		÷	1	1.0	2	4.0	4.6	10.1	2.4		3	2	3	2
N 1 10	55	58	2	3	3.	1.	6	10	0.14	65	5	\$	î'	62	15	40)
THO BOR	9±1	336	$\widetilde{f}_{ij}$	10	216	1985	1004	155	1.04	10.15	141	£	855	175	164	E
	9	-			0				~	C.	-	1				-
TRUE CHOCHES		-				5							Ľ			
1. 41			-					-	1	-	1	-	0	-	1	-
to an	2	0.1	ē .	1	8	36	15	10	<u>-</u>	14	-	-	1	-	2	2
	4	*	*	÷	-	¢	٠	*	<i>v</i>	ir:	*	٠	-	+	*	-
A A A A A A A A A A A A A A A A A A A	8	ч.	-	a.	•	-1	-	-	+	-	•	•	-	÷	-	-1
St. W.S. Day	•	2	-0	÷	1	5	5	se.	*	8	X.	16		-11	1	*
10 150	0	10	•	5 15			æ	~			+			*	-	
~	Э	6	2	20	10	74	30	8	$\hat{x}_i$	10	i i	33		51	3	-5
	wille	48	pu	-(187	ville	12		No.			4		4			15
	9.5 allacksomile III 6 4	Pursburgh 19 8	Geveland 114	9.21 = Cheman 20	Jacksonville 10 5	10.8 w Minnesota 21 n	10/22 ° 0 Chicago	10.29 Tampa Bay 10	(1)5 o Cleveland	Cincinnati	11 (10 search in [1])	Denver	1.2.9 in Parsburgh 17	Detroit	N.V. Jere	12.24 of Bullalo-
	6	9	-16	12	10.1	8	17	8		11/12	61	11.26	-	12,10	171	10

96 Houston Oilers

1995 INDIVIDUAL RUSHING STATISTICS (ATTEMPTS-YARDS-LONGEST-TOUCHDOWNS)

Date	Onnonent	R. Thomas	G. Brown	Butts	T. McNair	Chandler	S. McNair	Furrer	Hannah	wycneck
	(a) lacksonville	6-47-32-0	29-101-21-0	NOR	1-3-3-0	1-0-0-0	IA	3-4-9-0	1-5-5-0	0-0-0-0
01/0	Pittsburgh	5-23-12-1	14-22-5-0	NOR	0-0-0-0	3-4-3-1	IA	1-(-5)-(-5)-0	0-0-0-0	0-0-0-0
117	Cleveland	14-26-9-0	12-29-10-0	NOR	0-0-0-0	DNP	IA	3-16-11-0	0-0-0-0	0-0-0-0
9/74	@ Cincinnati	25-76-10-1	6-42-13-0	NOR	0-0-0-0	5-19-9-0	IA	DNP	0-0-0-0	0-0-0-0
10/1	lacksonville	17-59-11-0	IA	7-14-9-0	1-4-4-0	3-14-7-0	IA	DNP	0-0-0-0	0-0-0-0
10/8	(a) Minnesota	9-45-27-0	IA	14-29-7-0	IA	2-1-3-0	IA	0-0-0-0	0-0-0-0	0-0-0-0
10/22		4-11-7-0	IA	7-21-8-0	1-7-7-0	2-6-6-0	IA	DNP	0-0-0-0	1-1-1t-1
10/29	Tampa Bay	23-89-13-0	IA	14-35-5-1	1-8-8-0	3-0-5-0	IA	DNP	0-0-0-0	0-0-0-0
v	0	17-108-43-0	2-5-5-0	3-9-3-0	1-5-5-0	3-10-7-1	1-(-1)-(-1)-()	0-0-0-0	0-0-0-0	0-0-0-0
11/12	Cincinnati	16-65-14-0	DNP	0-0-0-0	4-37-22-0	1-0-0-0	IA	1-5-5-0	0-0-0-0	0-0-0-0
61	3	25-58-8-0	0-0-0-0	0-0-0-0	4-44-18-0	2-3-3-0	IA	DNP	0-0-0-0	0-0-0-0
26	11/26 Denver	13-104-74t-1	6-34-12-0	10-36-6-2	1-(-7)-(-7)-0	2-1-2-0	IA	DNP	0-0-0-0	0-0-0-0
c	12/3 @ Pittsburgh	20-56-15-0	DNP	2-1-1-0	4-18-12-0	1-0-0-0	IA	0-0-0-0	0-0-0-0	0-0-0-0
12/10	Detroit	21-74-15-0	0-0-0-0	2-9-6-0	0-0-0-0	0-0-0-0	3-10-6-0	IA	0-0-0-0	0-0-0-0
12/17		12-26-12-0	12-40-8-0	11-29-7-1	0-0-0-0	DNP	3-13-13-0	IA	0-0-0-0	0-0-0-0
24	0	24-80-20-2	5-20-5-0	1-2-2-0	1-17-17-0	IA	4-16-11-0	DNP	0-0-0-0	0-0-0-0

1995 RUSHING STATISTICS

96 Houston Oilers

UCHDOWNS)
ONGEST-TO
(NUMBER-YAKDS-LONGEST-TOUCHDOWNS)

Date	opponent	Jennes	1. McNair	Wycheck	K. Thomas	Sanders	Kussell	K. Lewis	Seabron	Hannah	Roan
9/3	@ Jacksonville	1-4-4t-1	4-10-5-0	0-6-6-1	1-0-0-0	1-5-5-0	2-24-14-0	2-18-11-0	0-0-0-0	1-10-10-0	IA
01/6	Pittsburgh	2-15-8-0	7-66-24-0	0-0-0-0	1-3-3-0	2-52-35-0	3-60-26-0	0-0-0-0	0-0-0-0	1-11-11-0	IA
6/17	Cleveland	5-44-14-1	9-70-16-0	2-22-13-0	2-32-19-0	2-90-48-0	1-4-4-0	1-6-6-0	IA	0-0-0-0	0-0-0-0
9/24	@ Cincinnati	4-61-23t-1	5-62-25-0	0-0-0-0	4-16-81-1	2-104-58t-2	4-89-57-0	2-13-8-0	0-0-0-0	0-0-0	0-7-7-0
10/1	Jacksonville	5-66-21-0	3-24-9-0	2-17-9-0	8-53-17t-1	1-9-9-0	3-21-14-0	0-0-0-0	0-0-0-0	2-19-10-0	2-5-5-0
10/8	@ Minnesota	4-41-18-0	[A	2-16-14-0	5-20-7-0	2-25-13-0	3-22-10-0	1-4-4-0	0-0-0-0	0-0-0	3-28-11-0
10/22	@ Chicago	6-67-19-1	6-52-24t-1	0-0-0-0	1-4-4-0	0-0-0-0	IA	2-16-12-0	4-81-34-0	2-60-42-0	1-6.60
10/29	Tampa Bay	2-25-14-0	6-65-18-0	4-27-16-0	1-4-4-0	2-16-11-0	IA	1-6-6-0	3-24-10-0	0-0-0-0	IA
5/11	@ Cleveland	4-57-23t-1	3-16-9-0	2-18-14-0	2-1-4-0	1-5-5-0	IA	1-6-6-0	4-50-15t-1	0-0-0-0	IA
11/12	Cincinnati	6-62-18-0	5-31-10-0	2-39-33-0	2-14-9-0	3-42-23-1	IA	0-0-0-0	0-0-0-0	2-23-16-0	IA
61/11	(a) Kansas City	5-54-19-0	2-20-20-0	5-44-18-0	3-11-7-0	4-60-40t-2	IA	0-0-0-0	0-0-0-0	0-0-0-0	IA
11/26	Denver	2-17-12t-1	2-28-18-0	4-51-20-0	1-4-4-0	5-147-36t-2	0-0-0-0	1-14-14-0	0-0-0-0	1-11-11-0	IA
12/3	@ Pittsburgh	4-32-10-0	2-17-13-0	3-50-29-0	3-6-4-0	2-81-76t-1	1-9-9-0	1-4-4-0	0-0-0-0	1-8-8-0	IA
12/10	Detroit	8-72-16-1	6-40-15-0	5-71-30-0	3-21-10-0	4-61-39t-1	4-75-22-0	1-6-6-0	0-0-0-0	0-0-0-0	IA
12/17	N.Y. Jets	1-35-35t-1	0-0-0-0	3-35-13-0	1-15-15-0	3-82-53-0	2-14-10-0	2-18-16-0	0-0-0-0	0-0-0-0	IA
12/24	@ Buffalo	2-32-27-0	0-0-0-0	5-72-361-1	1-0-0-0	1-44-44-0	1-3-3-0	1-5-5-0	1-12-12-0	0-0-0-0	IA

**1995 RECEIVING STATISTICS** 

96 Houston Oilers

(ATTEMPTS-COMPLETIONS-YARDS GAINED-PERCENTAGE-TOUCHDOWNS-INTERCEPTIONS-LONGEST-SACKS-YARDS LOST) **1995 INDIVIDUAL PASSING STATISTICS** 

Date	Opponent	Chandler	Furrer	5. MCNAIF
	(a) Jacksonville	14-9-61-64.3-1-0-14-0-0	9-4-19-44.4-0-0-10-0-0	IA
9/10	Pittsburgh	30-15-176-50.0-0-2-35-4-38	5-4-40-80.0-0-0-24-0-0	IA
2/12	Cleveland	DNP	41-22-268-53.7-1-4-48-1-12	IA
9/24	@ Cincinnati	26-23-352-88.5-4-0-58t-1-2	DNP	IA
1/01	Jacksonville	47-27-225-57.4-1-1-21-2-19	DNP	IA
10/8	@ Minnesota	30-20-156-66.7-0-1-18-3-28	2-0-0-0.0-0-1-0-0-0	IA
10/22	a Chicago	38-24-296-63.2-2-0-42-2-15	DNP	IA
10/29	Tampa Bay	29-19-167-65.5-0-0-18-2-11	DNP	IA
11/5	(a Cleveland	20-16-149-80.0-2-0-23t-0-0	2-1-4-50.0-0-1-4-0-0	0-0-0-0.0-0-0-1-12
11/12	Cincinnati	26-12-155-46.2-0-1-33-2-12	18-8-56-44.4-1-0-11-2-19	VI
11/19	@ Kansas City	38-19-189-50.0-2-3-40t-0-0	DNP	IA
11/26	Denver	26-18-280-69.2-3-0-36t-0-0	DNP	IA
12/3	@ Pittsburgh	11-8-111-72.7-1-0-76t-4-29	22-9-96-40.9-0-1-29-2-4	IA
12/10	Detroit	21-15-143-71.4-1-2-30-1-19	IA	27-16-203-59.3-1-1-39t-2-15
12/17	N.Y. Jets	DNP	IA	27-13-198-48.1-1-0-53-2-32
12/24	0)	IA	DNP	26-12-168-46.2-1-0-44-1-4

1995 PASSING STATISTICS 呙

Camarillo 1-0-0-0.0-0-0-0-0-0 vs. Det., 12/10

	Opponent	Bishop	Barrow	Robinson	Cecil	D. Lewis	Dishman	Bowden	Montgomery	Ford	Wortham	Walker	Davidson	Barnes	Cook	Jackson
9/3	(a Jacksonville	9-()-9	3-2-5	2-1-3	IA	3-0-3	2-0-2	1-0-1	0-1-1	4-0-4	0-0-0	0-1-1	IA	0-0-0	2-1-3	IA
9/10	Pittsburgh	2-3-5	1-10-11	2-2-4	IA	4-2-6	4-2-6	1-3-4	1-2-3	0-3-3	0-1-1	2-1-3	1-2-3	2-0-2	3-3-6	IA
21/6	Cleveland	9-1-9	IA	1-3-4	3-2-5	1-0-1	1-1-2	9-1-5	2-2-4	3-2-5	2-5-7	0-0-0	2-1-3	1-0-1	3-1-4	IA
9/24	@ Cincinnati	3-0-3	IA	2-0-2	2-0-2	9-0-9	3-0-3	3-0-3	2-0-2	2-0-2	4-0-4	2-0-2	1-0-1	0-0-0	DNP	IA
10/1	Jacksonville	3-2-5	IA	1-3-4	0-0-0	2-0-2	1-1-2	1-2-3	2-2-4	0-1-1	6-2-8	0-0-0	2-0-2	2-0-2	DNP	IA
10/8	@ Minnesota	8-3-11	0-2-2	3-2-5	6-2-8	9-0-9	5-2-7	1-3-4	1-1-2	1-1-2	7-2-9	0-0-0	1-1-2	2-0-2	1-1-2	2-0-2
52	10/22 @ Chicago	8-0-8	5-0-5	3-0-3	6-0-6	7-0-7	5-1-6	2-1-3	3-1-4	2-0-2	0-1-1	3-0-3	0-0-0	3-0-3	0-1-1	1-1-2
10/29	Tampa Bay	6-2-8	5-2-7	3-3-6	2-0-2	2-1-3	1-0-1	1-1-2	1-2-3	0-2-2	0-0-0	1-0-1	0-0-0	0-0-0	1-1-2	0-0-0
10	11/5 @ Cleveland	3-0-3	8-1-9	5-2-7	5-2-7	5-0-5	5-1-6	5-0-5	4-1-5	2-0-2	0-0-0	2-0-2	2-0-2	3-0-3	2-0-2	1-0-1
11/12	Cincinnati	1-4-5	4-5-9	5-3-8	1-3-4	2-4-6	4-1-5	4-0-4	2-2-4	1-2-3	0-2-2	0-3-3	2-3-5	0-0-0	0-0-0	0-1-1
61	11/19 @ Kansas City	7-0-7	9-0-9	3-0-3	5-0-5	1-1-2	1-0-1	2-0-2	4-0-4	2-0-2	0-0-0	2-0-2	1-0-1	0-0-0	DNP	3-0-3
11/26	Denver	3-3-6	5-2-7	9-1-10	3-2-5	5-0-5	4-1-5	2-1-3	3-4-7	1-2-3	0-0-0	0-1-1	1-4-5	0-0-0	IA	7-1-1
	12/3 @ Pittsburgh	3-1-4	3-4-7	3-1-4	2-3-5	2-0-2	5-0-5	2-0-2	0-2-2	5-1-6	0-0-0	2-1-3	2-4-6	4-0-4	IA	2-0-2
12/10	Detroit	9-0-9	6-1-7	4-0-4	1-0-1	2-0-2	9-0-9	1-0-1	1-0-1	2-0-2	0-1-1	4-1-5	1-0-1	3-0-3	IA	0-0-0
12/17	N.Y. Jets	6-2-9	3-3-6	1-0-1	2-2-4	0-0-0	1-0-1	4-1-5	0-0-0	2-0-2	1-1-0	4-2-6	0-0-0	1-2-3	0-0-0	IA
+	12/24 @ Buffalo	5-0-5	5-0-5	1-3-4	3-0-3	2-0-2	DNP	3-0-3	IA	0-2-2	4-0-4	IA	0-1-1	DNP	1-1-2	7.1.8

1995 INDIVIDUAL TACKLE STATISTICS (SOLOS-ASSISTS-TOTAL)

'96 Houston Oilers

1995 TACKLE STATISTICS (Top 15 Only)

# 1995 GAME-BY-GAME THIRD DOWN EFFICIENCY

					101	00 01 544						
			•		*	5	9	7	80	6	+01	TOTALS
	ALL	1.2	1.11	20	100	0.0	0.1	1.2	0/0	0/0	50	01/0
	CHICLS	- Viv	0.0	WW.	0.0	101	0.1	0.1	1/2	0/0	0.5	2/12
Jacksonville	laguars	D.W.	0.1	1/1	0/0	0.0	0/2	1/2	1/2	1/1	50	61.0
	Olicis	NT -	0.0	0/0	0.0	0/0	1/1	1/0	0/0	0/0	1/5	5/11
	Sicelets	2/4	101	200	1.1	-CI	0/1	0.0	0/0	1/0	1/3	- FU/4
	Ollers	07	100	100	0.0	101	0/2	0.0	0.0	2.2	0.3	5/11
- 1	Browns	0/0	N.C.	1/1	0.0	210	L'IL	0/2	IN	0/0	1.5	1-126
	Oders	100	100	0.0	11	1/0	0.1	0.0	101	0.0	2.7	6.15
- 1	Bengais	5.6	2.4	00	11	0.0	0.0	0.2	1.0	0.0	34	11/16
	Oders	-	100	0.0	1.0	0.0	0.0	0.0	0/0	0.1	5.0	1/8
- 1	aguats	1/4	TIN	-UNI	1/1	0/1	0.1	0.1	0/0	0/0	1.5	6.14
	Chick	1	101	U.L.	01	1/1	0/0	1/2	1/0	0/0	27	8/16
	VININGS	0.0	0/0	0/0	-1/0	1/4	0/0	1/2	0.0	0/2	1/1	3/10
	VJUC15	1/1	0.0	10	0.2	0/0	0/0	1/3	0/1	3/3	1/3	7/15
In Chicago	Dilnee	3/4	2/2	2/3	- 1/1	0.0	0/0	0/0	T/T	0/0	0/2	9/10
	Rudenners	0.0	0.0	0.0	0.0	1/3	1/1	1/0	111	0.0	0/4	3/10
	Others	00	0.2	0/0	0.0	1/0	1/1	0/0	0.1	0/0	-13	4/10
	Remark	20	1/2	02	0.1	0/0	0.2	12	0/0	1/2	2/4	2112
	Dilors	0.1	IU	13.	0.1	2/2	0.0	13	0/0	0/0	5	0.10
	Hennals	2.2	0.0	0.0	14	2/3	0/1	0/0	1.0	0.1	6.0	51/6
	Dilors	105	0.0	1/2	1.0	1/2	0/0	1.0	0.0	1/0	0.1	0114
1.1.1	Charle	0/0	0.1	2/3	1.0	0.0	1/1	0.2	0.0	6.0	0.2	5/14
41.	Office	3/3	0.0	1/2	0/0	2/3	101	0/0	101	0.0	III	11/6
	Deserves	112	0.0	0/1	0.0	0/0	0/0	2/2	0.1	0/2	2/5	7/13-
	Other	0.0	1/0	1/1	0.3	0/1	13	0/0	0/1	1.0	6/0	2/10
	Contras	100	3/2	0.0	1.1	13	0/0	0/0	0/1	1/2	1/5	-1/9
	(Marches)	0.0	0/0	0/0	1/4	0/0	1/2	0/0	1.0	0/1	3/5	1/14
	Cuers	100	100	0.0	1	0.0	0/2	0/0	0.1	0/0	2/6	4/14
	LIONS	200	0.0	0/0	0.0	11	0/1	1.1	0/3	0/0	0/6	2.12
	Clicks	0.0	0.0	111	0.0	0/0	- 1/0	1/2	1/2	0/1	0.5	3.14
	1013	0.0	101	.01	14	0.0	1/2	2/4	0/1	0/0	0.3	6/15
	Diffe	0.0	0.0	1.1	0.0	0.0	0.1	0/1	0.2	0/2	0/2	1/12.
	Culture	62/50	0/18	15/21	8/16	10/22	6/16	7/20	61/6	1/1	14/63	99.228
	Characterie	12/00	4/14	8.14	21/9	1110	\$/14	21/9	4/14	7.20	15/70	21/2/12

96 Houston Oilers

1995 GAME-BY-GAME PASSER RATING

Date	Opponent	Att.	Comp.	Yards	Pct.	CLL.	Trut.	Rating
9/3	Oilers (Chandler/Furrer)	23	13	80	56.5%	-	0	78.7
	@ Jacksonville (Beuerlein/Brunell)	26	10	69	38.5%	0	-	30.6
01/6	Oilers (Chandler/Furrer)	35	19	216	54.3%	0	2	49.2
	Pittsburgh (Tomczak)	22	13	123	59.1%	-	0	89.7
6/12	Oilers (Furrer)	41	22	268	53.7%	1	+	42.6
	Cleveland (Testaverde)	23	10	147	43.5%	2	0	93.9
9/24	Oilers (Chandler)	26	23	352	88.5%	÷	0	158.3
	(a Cincinnati (Blake)	46	24	356	52.2%	ĸ	0	5 00
1/01	Oilers (Chandler)	24	27	225	57.4%	-	-	68.1
	Jacksonville (Beuerlein/Brunell)	27	15	174	55.6%	-	-	1 64
10/8	Oilers (Chandler/Furrer)	32	20	156	62.5%	0	2	48.4
	(a) Minnesota (Moon)	43	28	289	65.1%	2	2	80.5
10/22	Oilers (Chandler)	38	24	296	63.2%	2	0	104.7
	(a) Chicago (Kramer)	41	24	349	58.5%	2	2	82.3
10/29	Oilers (Chandler)	29	19	167	65.5%	0	0	80.7
	Tampa Bay (Dilfer)	23	10	82	43.4%	0	~	13.6
11.5	Oilers (Chandler/Furrer/McNair)	22	17	153	77.3%	2	-	106.8
	(a) Cleveland (Zeier)	54	28	273	51.9%	-	~	49.4
1.12	Oilers (Chandler/Furrer)	<del>1</del> 4	20	211	45.5%	-	-	58.0
	Cincinnati (Blake)	34	21	220	61.8%	2	-	87.9
61/11	Oilers (Chandler)	38	19	189	50.0%	2	3	49.1
	(a) Kansas City (Bono)	30	13	122	43.3%	1	-	52.4
11/26	Oilers (Chandler)	26	18	280	69.2%	3	0	143.1
	Denver (Elway)	41	27	332	65.9%	2	2	86.6
12/3	Oilers (Chandler/Furrer)	33	17	207	51.5%	-	-	68.6
	(a Pittsburgh (O'Donnell/Stewart)	40	15	209	37.5%	2	2	50.9
12/10	Oilers (Chandler/McNair/Camarillo)	6 <del>1</del>	31	346	63.3%	2	~	72.3
	Detroit (Mitchell)	36	16	283	44.4%	2	~	67.2
12/17	Oilers (McNair)	27	13	198	48.1%	-	0	85.1
	N.Y. Jets (Esiason)	34	19	161	55.9%	1	0	78.2
2/24	Oilers (McNair)	26	12	168	46.2%	1	0	80.3
		33	16	136	48.5%	2	-	67.2
TV10		536	314	3512	58.6%	22	18	6.77
	Opponents	553	289	3325	52.3%	24	21	6.03

			-	1 1		DUTE DIMEN DUN	- Ka pan	TRN	SAF	CLK	STVIDA	PTS/Drive	Efficiency
		Drives	al	54	LUN	- INF	Nine a	-	-	-	10	0.8	W.51
	Ollers	13	1	-	0	6	0	-		1	AT	100	GIN
Tarbermelle.	Tantars	EI.	0	1	1	s	0	2	0	-	-	710	250
INCOMPANY INCOMPANY	/ Viluan	10	0	-	0	10	0	~	0	-	2	1.4	- P.C7
	() IICIS	-		-	0		-		0	0	20	2.0	40%
usburgh	Steelers	10	1.	4	-	-	-	-	0	0	-	0.0	.466
17	Ollers	-	-	0		F				1	14	14	18%
eveland	Browns	11	7	0	0	0	1		0	-	20	20	36%
24	Ollers	13	5	-	0	ł	0	-		4 9	00	14	16.11
Circonati	Bernoals	11	+	0	0	Ŧ	-	-	0	0	07		100.000
ALL THURSDAY	Dilers	12	-	*	-	Ŧ	0	-	0	0	16	01	1.00
the sollar	l'inverse	II.	2	-	0	'n	0	+	0	0	17	51	16.72
CRNHIMIC	Jakuato -	-	0	7	0	1	0	2	0	-	6	0.8	16.7
80	Children	11		-			0		0	1	23	1.8	51%
Minnesota	VIKINGS	01		-	-		11		-	0	25	2.1	33%
1/22	Ollers	71	1	-		-			0	0	3.5	2.4	50%
Chicago	Bears	14	5		0	4		-		10	10	2.1	56%
1/29	Otlers	6	-	Ŧ	-)-							10	10%
umpa Bay	Buccaneers	10	_	0	-	-		-		-	112	3.0	60%
15	Oilers	10	3	5	0	4		- 4		-	00	0.0	18%
Cleveland	Browns	11	-	-	-	0	10		-	-	18	16	150
M2.	Offers	II	-	*	0				1		201	1.6	440
ncinnati	Bengals	H	÷	*	0	5	0	4		-	12	0.0	1496
(10)	Oilers	11	~	0	0	0	-	7			10	01	2440
Kansas City	Chiefs	13	1	2	0	-	0	-	0	-	CT CT	0.1	COMO.
/26	Ollers	10	9	0	0	~	0		0.0		21	107	254
PRVPE	Broncos	11	7	2	-	_	0	-2	0	-	2	1.1	600
2/4	Ollers	11	1	0	0	11	2	7	0.0				1000
Pinsburgh	Steelers	11	3	0	0	6	0	V	0		17	4	10%
010	Offers	16	~	1	0	Ŧ	-	0	0	N C		1	200
erroit	Lions	14	Ŕ	1	-	5	-	5	0	0	15	104	200 C M
-1.4	Dilers	12	4	*	0	9	0		0	-	67	20	0.0
Total Variab	Price and	11	-	0	0	6	-	0	0	0	0	00	360
104	12.24 Ollers 14	H	-	2	0	F.	0	0	0	4	07	2	20.6
Buffalo	Bills	14	2	-	0	6	0	-	-	0	1	7.1	010
CATAL	Ollers	-61	34	22	+	-82	\$	33	2	14	114	01	and a
- TANK	Onnorate	198	35	19	r	86	5	35	1	101	667	1	0.7

**1995 DRIVE CHART** 

1995 OILERS INSIDE THE 20

Date	Opponents	Trips/ Scores		FG/AIL.	Points	Ints.	Fum.	TOS	Downs	Clock
93	@ Jacksonvill	e 3/2	1	J/f	10	0	0	0	0	1
9:10	Pittsburgh	4.2	2	0.0	14	1	1	2	0	0
9/17	Cleveland	2.1	1	0.0	-	1	0	1	0	à.
9/24	@ Cincinnati	2/2	2	13-03	11	0	0	0	Ð	a
10/1	Jacksonville	13	1	2.2	1.5	0	1	1	- Ó	0
10.8	10 Minnesota	1.1	0	1.1	4	0	0	0	Ω.	ō.
10/22	@ Chicago	2/2	2	0.0	14	0	0	0	0	0
10/29	Tampa Bay	4/4	1	3.5	10	0	0	Ū.	0	0
115	in Cleveland	3 3	2	J.T.	17	n	0	0	0	ė.
11/12	Cincinnati		1	33	15	0	0	a.	D.	0
11-19	@ Kansas City	2/2	2	0.0	13	Đ.	0	0	0.	U.
11-26	Denver	3/3	5	0.0	21	0	- 0	0	Ū.	D
12/3	br Pittsburgh	0.0	-0	0/0	0	0	0	11	0	0
12/10	Detroit	4.1	1	0.0	7	2	0	2	0	1
12/17	N.Y. Jets	3/5	1	2/2	13	0	0	0	U.	1)
12/24	@ Buffalo	3/3	2	1/1	16	0	0	0	0	0
TOTA	LS	44/36	22	14/14	193	4	2	6	0	2

# **1995 OPPONENTS INSIDE THE 20**

Dale	Opponents	Trips/ Scores		FG/Att.	Points	Ints.	Fum.	TOs	Downs	Clock
9/3	@ Jacksonvill		0	1/2	3	0	0	0	0	0
9/10	Pittsburgh	2/1	1	0.0	-	0	0	u	1	0
9.17	Cleveland	1/1	1	u n	-	0	0	0	0	0.
9.24	@ Cincinnati	2/2	2	0.0	14	0	0	ō	Ö	0
10/1	Jacksonville	3/3	2	1/1	17	0	0	0	0	0
10/8	@ Minnesota	3.3	2	1.1	1-	0	0.	0	0	0
10/22	@ Chicago	0.5	2	3.3	.23	F.	0	1	0	()
10/29	Tampa Bay	0/0	0	0.0	0	0	0	0	0	0
11/5	@ Cleveland	272	1	1.1	10	0	0	0	0	0
11/12	Cincinnati	4/4	-2	2.2	20	0	0	0	Ð	0
11/19	@ Kansas City	3/2	1	1/1	10	.0	1	1	0	0
11/26	Denver	3/2	1	1.1	10	0	0	0	0	4
12/5	@ Pittsburgh	1/1	1	0.0		0	0	0	0	0
12/10	Detroit	1/4	3	1.1	24	0	0	61	O.	0
12/17	N.Y. Jets	14	L	0.0	6	0	0	a	0.	0
12/24	@ Buffalo	4/4	2	111	17	ō	0	ė.	0	0
TOTA	LS	40/35	22	13/14	192	1	1	2	1	1



USUAL STARTING LINEUP Offense

WR	84	Haywood Jeffires
1.1	72	Brad Hopkins
1.67	74	Bruce Manhews
C	53	Mark Stepnoski
RG-	77	Kevin Donnalley
RT	73	David Williams (9)
	75	Irv Eatman (7)
TE.	89	Frank Wycheck
WR	81	Chris Sanders
QB	12	Chris Chandler
RB	20	Rodney Thomas
HIR	48	Todd McNair

# Defense

- J.K.	-90	Kenny Davidson (12)
	78	Anthony Cook (4)
1.1	96	Gary Walker (9)
	70	Ray Childress (6)
RT	04	Glenn Montgomery
RE	-92	Henry Ford
1.1.15	50	Eddie Robinson
MUB	56	Micheal Barrow
RI.B	58	Joe Bowden
LCB.	28	Cris Dishman
RCB	29	Darryll Lewis
-85	23	Blaine Bishop
FS	26	Chuck Cecil
ĸ	3	Al Del Greco
- K	- P	ALDELGTEED

P 16 Rich Camarillo

HONORS
Pro Bowl
Blaine Bishop, Darryll Lewis,
Bruce Matthews,
Mark Stepnoski
All-Pro
Blaine Bishop (2nd team),
Darryll Lewis
All-Rookie
Chris Sanders, Gary Walker

s	Won 7, econd (Fled)—C Head Coach:	entre	I Divis	ion
8/5 8/12 8/19 8/20	Presense ARIZONA Washington (Knox SAN DIEGO Dallas (San Antor	ville, 'I	N) (OT). Canceled	13 16 by NFL
	Regular See	ison	(7.9)	
9/3	at Jacksonville	W	10-3	72,363
9/10	PITTSBURGH	L	17-54	44.122
9/17	CLEVELAND	1.	7-14	36.077
9/24	at Cincinnati	w	38-28	96.352
10.1	JACKSONVILLE	L		36,346
10.8	at Minnesota	Û.	17.23*	
10.22	at Chicago	1.	32-35	
10/29	TAMPA BAY	W	19-7	51.489
11.5	at Cleveland	W	37-10	57,881
11/12	CINCINNATT	1.	25-32	32,998
11/19	at Kansas City	1.	13-20	77,576
11.26	DENVER	W	-12-33	36,113
12/3	at Pittsburgh	1.	7-21	56,013
12/10	DETROIT	1.	17-24	35.842
12/17	N.Y. JETS	W	25-6	35,873
12/29	ar Buffalo	W	28-17	45,253
• overi	ime			

	and a strain of a strain of
	OILERS LEADERS
Rushing	Rodney Thomas 251-947, 5 TD
Receiving	Haywood Jeffires 61-681, 8 TD
Passing	Chris Chandler 356-225, 2460 yds. 10 (NT, 17 TD
Scoring	Al Del Greco 114, 33 PAT, 27 FG
Punt Ret.	Mel Gray 30-303, 0 TD
Kick Ret.	Mel Grav 55-1183, 0 TD
Punting	Rich Camarillo 77-3165, 41.1 avg
Ints.	Darryll Lewis 6-145, 1 TD
Tackles	Blaine Bishop 97 (75 solo)
QB Sacks	Anthony Cook 4.5, Henry Ford 4.5

# TEAM STATISTICS

	Hou.	Avg.	Opp.	dvg.
Total Yds	1905	306.6	1651	290.7
Rush Yds.	1664	104.0	1526	95.4
Pass Yds.	3241	202.6	3125	195.4
Points	348	21.8	324	20.3

AMERICAN FOOTBALL CONFERENCE

# NATIONAL FOOTBALL CONFERENCE

EAST	ERN	DIVI	SION		EAST	ERN	DIVIS	SION	-
	W	L	T	PCT.		W	L	T	Pct.
Buffalo	10	6	- 0	.625	Dallas	12	4	0	25(
* Indianapolis	9	17	0	565	- Philadelphia	10	6	11	625
" Miami	4	7	10	.563	Washington	6	10	0	3.74
New England	5	10	0	575	N.Y. Giants	5	11	D	- 513
N.Y. Jets	3	15	0	.188	Arizona	1	12	0	.250
CENT	RAL	DIVIS	SION		CENT	RAL	DIVIS	SION	
	W	L	T	Pct.		W	L	T	Pcl.
Pittsburgh	1.E	5	.0	.688	Green Bay	11	5	0	.688
Cincinnati	. 7	9	0	.438	<sup>4</sup> Detroit	10	6	0	.625
Houston	7	. 9	0	.138	Chicago	- 10	7	0	563
Cleveland	5	1.1	0	.313	Minnesota	8	8	0	500
Jacksonville	- U	12	0	.250.	Tampa Ilay	7	.9	0	438
WEST	ERN	DIVI	SION		WEST	ERN	DIVIS	SION	_
	W	L	T	Pct.		W.	L	T	Pet

WESTERN DIVISION					WESTERN DIVISION			
W	L	T	Pct.		W	L	T	Pct.
13	- 3	0	813	San Francisco.	11	5	0	.688
-9	7	0	.563	= Arlanta	÷9.	-	0	563
R	-8	0.	500	St. Louis	-	9	()	138
в	-16	0	500	Carolina	1	9	11	138
-8	59	0	500	New Origans	1	9	0	138
	13 9 8 8	W         L           13         3           9         7           8         8           8         8	W         L         T           15         3         0           9         7         0           8         8         0           8         8         0           8         8         0	W         L         T         Pct.           13         3         0         813           9         7         0         563           8         8         0         500           8         8         0         500	W         I.         T         Pet.           13         3         0         813         San Framusco           9         7         0.         563         «Atlanta           8         8         0.500         St. Louis         St. Louis           8         8         0.500         Carolina         St. Louis	W         I.         T         Pet.         W           15         3         0         813         San Francisco 11           9         7         0         563         "Atlanta         9           8         8         0         500         St Fouris         "           8         8         0         500         Carolina         "	W         I.         T         Pet.         W         L           13         3         0         813         San Framesco 11         5           9         7         0         563         *Atlanta         9         7           8         8         0         500         St forms         7         9           8         8         0         500         Carolina         7         9	W         L         T         Pet.         W         L         T           15         3         0         815         San Francisco 11         5         0           9         7         0         563         *Arlanta         9         7         0           8         8         0         500         St. Francisco         11         5         0           8         8         0         500         Carolina         9         0

\* Wild Card for PlayedIs

96 Houston Oilers

# USEAL STARTING LINEUP

offe	nse	
WR	80	Haywood Jeffires
WR	84	Webster Slaughter
1.1	72	Brad Hopkins
LG	55	John Bannery
C	74	Bruce Matthews
RG	24	Kevin Donnalley
RT	75	David Williams
TE.	85	Pat Carter
WR	81	Emest Givins
QB.	11	Billy Joe Tolliver (7)
	14	Cody Carlson (5)
	-	Bucky Richardson (4)
RB	10	Lorenzo White
	.53	Gary Brown

# Defense

LE	90	Kenny Davidson
$\mathbf{LT}^{\dagger}$	-9	Ray Childress
RT	-94	Glenn Montgomery
RE	57	Lamar Lathon
LLB	50	Eddie Robinson
MLB	54	Al Smith
RLB	56	Micheal Barrow
LCB	28	Cris Dishman
RCB	29	Darryll Lewis
55	23	Blaine Bishop
FS	.51	Marcus Robertson

K 3 Al Del Greco P 16 Rich Camarillo

HONORS Pro Boul Bruce Matthews All-Pro None

### Won 2, Lost 14 Fourth-Central Division Head Coach: Jack Pardee (10 Games) Jeff Fisher (6 Games) Preseason (2.3) 17 731 24 ar Kansas City 86 -8 15 n 18 8/20

1994

5

i

	Regular Sea			100 1000
	at Indianapolis			47.372
		1.		64,402
9/18	BUFFALO		-15	55.424
9.25	CINCINNATI		20-13	44.253
10.3	at Pittsburgh	1.	14-30	57,274
10/13	CLEVELAND.	A.	8-11	50.364
10.29	at Philadelphia	.1.	0.21	65,233
	at L.A. Raiders	1.	19-17	40,473
11/6	PITTSBURGH	1.	9.12*	47,822
11.13	at Cincinnati	1.	31-34	54,908
11.21	N.Y. GIANTS	A.	10-13	53,201
11/27	at Cleveland	1.	10-3-1	65,088
	ARIZONA	1.	12-30	39.821
	SEATTLE	i.	11-16	31,153
	at Kansas City	L.	9.41	79.319
	N.Y. JETS	11	24-10	31,176

	OILERS LEADERS
Rusbing	Lorenzo White 191-757, 3 (D)
Receiving	Slaughter (8-846, 2 TD; Jeffires 68-783, 6 TD)
Passing	Billy for Tolliver 240-121, 1287 yds.
	7 INT. 6 TD
Scoring	Al Del Greco 66, 18 PAT, 16 FG
Punt Ret.	Ernest Givins 37-210, 1 TD
Kick Ret.	Todd McNair 23-481, 0 TD
Punting	Rich Camarillo 96-4115, 42.9 avg.
Ints.	Daeryl) Lewis 5-57, 0 TD
Tackles	Al Smith 112 (9" solo)
<b>OB</b> Sacks	Laniar Lathon 8.5

# TEAM STATISTICS

	Hou.	A#g.	opp.	Avg.
Total Yds.	4481	280.1	4915	507.2
Rush Yds.	1682	105.1	2120	132.5
Pass Yds.	2799	175.0	2795	174.7
Points	226	14.1	352	22.0

# AMERICAN FOOTBALL CONFERENCE

# NATIONAL FOOTBALL CONFERENCE

W/ L

10 6 0

9 7 0

9

6 WESTERN DIVISION

W L T

-

9.1 12 0.

T Pct. 750

0 0 563 500

 $\mathbf{D}$ 188

(J

ö

4 4)

10 n.

> 3 0 .813

9 0 438

10 0 438

Pct. T

625

564

563

563

575

Pct.

138

250

EAST	DIVIS	EASTERN DIVISION						
	11	L	T	PCT.		10	L	T
Miami	10	0	- 0	625	Dallas	12	- 4 -	0
"New England	10	6	11	625	NY Gants	- 9	7	0
Indianapolis	8	8.	()	500	Arizona	8	8	0
Buffalo	-	43	10	138	Philadelphia	7	12	0
N.Y. Jets	h.	10	1)	375	Washington	3	15	- 0
CENT	RAL	DIVIS	SION		CENT	RAL	DIVIS	NOIN

Pct.

CEN	CEI				
	W.	I.	T	Pct.	
Pittshurgh	12		(1	750	Minnesota
Cleveland	11	5	11	688	* Green Bay
Cincinnati	3	13	0	_188	= Detroit
Houston	1	1.4	0	125	* Chicago
					Tampa Bay

- 63	ESTERN	DIV	ISION	
	W	L	T	

San Diego	11	5	.0	688
* Kansas City	-0	1	- 0	563
L.A. Raiders	9	1.7	0	563
Denver	-	.9.	0	438
Seattle	Č5	10	H	375

\* Wild Card for Playoffa -

\* Wild Card for Playoffs

San Francisco, 13 New Orleans

Atlanta

L.A. Rams

1993

USUAL STARTING LINEUP

Offe	nse	
WR	84	Haywood Jeffires
WR.	89	Webster Slaughter
13	72	Brad Dopkins
1.6	63	Mike Munchak
C	74	Bruce Matthews
RG.	66	Doug Dawson
BT	73	David Williams
WR	81	Ernest Givins
WR	80	Curtis Duncan
QB	1	Warren Moon
RB	35	Gary Brown
	44	Lorenzo White
Defe	nse	
1.15	95	William Fuller

1.7	79.	Ray Childress
RT	.94	Glenn Montgomers
RIC	96	Sean Jones
LLB	50	Eddie Robinson
MLB	54	Al Smith
RLB	58	Wilber Marshall
	59	Joe Bowden
LCB	28	Cris Dishman
RCB	24	Steve Jackson
\$5	25	Bubha McDowell
FS	31	Marcus Robertson
К.	÷	Al Del Greco
P		Greg Montgomery

HONORS
Pro Bowl
Ray Childress, Haywood
Jeffires, Sean Jones, Bruce
Matthews, Greg Montgomery,
Warren Moon, Mike Munchak,
Webster Slaughter
All-Pro
Ray Childress (2nd team), Al
Del Greco (2nd team). Bruce
Matthews, Mike Munchak,
Greg Montgomery, Marcus

Robertson All-Rookie Brad Hopkins

Greg Montgomery

	Won 12, First—Centra Head Coach: J	al Di	vision	
87 846 821 828	Preseaso New Orleans (San DETROIT Dallas (San Antor SEATTLE	Antonio, T	nio, TX). O	20 24 23 20
	Regular Sea	son (	12-4)	
9.5	at New Orleans	1.	21-33	69,029
9.12	KANSAS CITY	W/	50-0	59,780
9.19	at San Diego	L.	17-18	58,519
9.26	L.A. RAMS	1.	13-28	53.072
10/11	at Buffalo	1.	7-35	79,613
10/17	at New England	W	28-14	51.037
10.24	CINCINNATI	15	28-12	50,039
11/7	SEATTLE	W	24-14	
11/14	at Cincinnati	W	38-3	
11/21	at Cleveland	11	27-20	71,668
1.1/28	PITTSBURGH	12	23-3	61,238
12.5	ATLANTA	W	33-17	58,186
12/12	CLEVELAND	W	19-17	58,720
12/19	at Pittsburgh	11	26-17	57,593
12/25	at San Francisco	W	10.7	61,744
1/2	N.Y. JETS	W	24-0	61,040
A	FC DIVISIONAL	1.43	OFF GA	ME
1.16	KANSAS CITY	1	20-28	64,011

	OILERS LEADERS
Rushing	Gary Brown 195-1002, 6 TD
Receiving	Webster Slaughter 77-904, 5 TD
Passing	Warren Moon 520-303, 3485 yds.
	21 INT, 21 TD
Scoring	Al Del Greco 126, 39 PAT, 29 FG
Punt Ret.	Willie Drewrey 11-275, 0 TD
Kick Ret.	Willie Drewrey 15-295, 0 TD
Punting	Greg Montgomery 54-2462, 45.6 avg.
Ints.	Marcus Robertson 7-137, 0 TD
Tackles	Al Smith 95 (67 solo)
QB Sacks	Sean Jones 13
	TEAM STATISTICS

	Hou.	Avg.	Opp.	Avg.
Total Yds.	5658	353.6	1874	304.6
Rush Yds.	1792	112.0	1273	79.6
Pass Yds.	3866	241.6	3601	225.1
Points	368	25.0	258	14.9

# AMERICAN FOOTBALL CONFERENCE

# NATIONAL FOOTBALL CONFERENCE

E.4.57	ERN	DIVI	SION	C	£457	ERN	DIVIS	SION	
	W.	L	T	PCT.		$\mathbf{W}$	L	T	Pct.
Buffalo	12	-	0	750	Datlas	12	4	0	~50
Miami	- 9.	-	0	563	"NY togots	11	5	0	688
NY Jets	8	8	0	500	Philadelphia	R	8	0	500
New England	5	11	0	313	Phoenix	1.00	. 9	0	138
Indianapolis		- 12	0	.250	Washington		12	- 0	250
CENT	RAL	DIVE	SION		CENT	RAL	DIVIS	NON	-
	W.	L	T	Pct.		W.	L	T	Pct.
Houston	12	A	-0	.750	Detroit	10	6-	0	625
* Pinsburgh	-9	-	0	565	* Minnesota	0		0	563
Cleveland	~	- 9	0	138	" Green Bay	11	7	11	563
Cinonnati	3	13	0	188	Chicago	-	9	0	0.424
WEST	ERN	DIVE	SION		Tampa Bay	5	11	0	313
	W	L	T	Pct.	ct. WESTERN DIVISION			SION	
Kansas City	11	5	0	.688		W	L	T	Pct.
*LA. Raiders	10	6	0	.625	San Francisco	10	Ö.	0	.625
* Denver	- 9	+	0	563	New Orleans	8	8	0	500
San Diego	8	н	0	500	Atlanta	0	10	0	375
Seattle	0	10	0	375	L.A. Rams	5	) I	0	315
									10.024

\* Wild Card for Playoffs

- Wild Card for Playoth

96 Houston Ollers

# USUAL STARTING LINEUP

Offe	nse		
WR	84	Haywood Jeffires	
WR	89	Webster Slaughter	
	83	Leonard Harris	
LT	78	Don Maggs	
1.G	63	Mike Munchak	
- C.	74	Bruce Matthews	
RG	00	Doug Dawson	
RT	75	David Williams	
WR	81	Ernest Givins	
WR.	80.	Curtis Duncan	
QB.	- E.	Warren Moon (10)	
100	1.4	Cody Carlson (6).	
RD		Lorenzo White	

# Defense

LE	95	William Fuller
1.1	74	Ray Childress
333	76	Jeff Alm
	99	Doug Smith
RE	96	Sean Jones
LLB.	57	Lamar Lathon
MLB.	54	Al Smith
RLB	50	Eddie Robinson
LCB	28	Cris Dishman
RCB	21	Jerry Gray
55	25	Bubba McDowell
FS	31	Marcus Robertson
ĸ	4	Al Del Greco

P 9 Greg Montgomery

# HONORS

Pro Bowl

Ray Childress, Curtis Duncan. Ernest Givins, Haywood Jeffires, Bruce Matthews, Warren Moon. Mike Munchak, Al Smith, Lorenzo White All-Pro Ray Childress, Bruce Matthews, Mike Munchak (2nd team), Al Smith All-Rookie Eddie Robinson

	Won 10, Second—Cent Head Coach:	al D	lvision	
	Preseaso			
8/1	Dallas (Tokyo, Jaj	5an) -		54 23
89	at Detroit			
8/18	at Dallas			17 16
8/22	at New Orleans			5.5 5
8/29	at L.A. Raiders			26 30
	Regular Sea	son (	10-6)	
9/6	PITTSBURGH	1.	24-29	63,713
9/13	at Indianapolis	W	20-10	14,851
9/20	KANSAS CITY	W	23-20*	60,955
9/27	SAN DIEGO	W	2740	57,491
10/11	at Cincinnati	W	58-29	54,254
10/18	at Denver	T.	21-27	74,827
10/25	CINCINNATI	W	26-10	58,701
11/1	at Pittsburgh	1.	20-21	58,074
11/8	CLEVELAND	L.	10-24	57.348
11.15	at Minnesota	W	1*13	56.726
11/22	at Miami	1.	16-19	63.597
11/20	at Detroit	W	24-24	73,711
12/7	CHICAGO	W	24-7	62,195
12/13	GREEN BAY	1.	11-16	57,285
12/20	at Cleveland	11	17.14	59,898
12/27	BUFFALO	W	27-3	61,742
	AFC WILD C	arp	GAME	
1/3	at Buffalo	J	38-41+	75,141
* over	time			

	DILERS LEADERS
Rusbing	Lorenzo White 265-1226; 7 TD
Receiving	Haywood Jeffires 90-013, 9 TD
Passing	Warren Moon 346-224, 2521 vds: 12 INT, 18 TD
Scoring	Al Del Greco 104, 91 PAT, 21 EG
Punt Rel.	Webster Slaughter 20-142, 0 TD
Kick Ret.	Pat Coleman 14-290, 0 TD
Punting	Greg Montgomery 53-2487, 46 9 avg.
Ints.	Jerry Gray 6-24, 0 TD
Tackles	Al Smith 122 (70 solo)
QB Sacks	Ray Childress 15

# TRAM STATISTICS

	Hou.	Arg.	opp.	Arg.
Total Yds.	5655	353.4	4211	263.2
Rush Yds.	1626	101.6	1634	102.1
Pass Yds.	4029	251.8	2577	161.1
Points	352	22.0	258	16.1

# AMERICAN FOOTBALL CONFERENCE

EAST	ERN	DIVIS	TON	
	W	L	T	PCT.
Miami	11	5	0	.688
* Initialo	H	5	0	688
Indianapolis	9	7	0	503
N.Y. Jets	4	12	0	.250
New England	2	10	.0	125

GEN	TRAI.	DIVIS	MORY.	
	W	L	T	Pct.
Pittsburgh	11	5	- 11	688
Houston	10	0	0	.625
Cleveland	-	-47	11	4.38
Cincinnati	5	II	- ()	.313

WES7	ERN	DIVIS	NON	
	W	L	T	Pct.
San Diego	11	5	0	688
4 Kansas City	IO	6	0.	.625
Denver	8	8	0.	.500
LA Raiders		.9.	0	438
Seattle	2	1.1	0	125

\* Wild Card for Playoffs

NATIONAL FOOTBALL CONFERENCE

EAST	ERN	DIVIS	ION	
	W	L	T	Pct.
Dallas	13	3	0	.813
* Philadelphia	11	5	0.	.088
Washington	-9	7	0	563
N.Y. Giants	6	10	81	.375
Phoenix	4	12.	52	.250

			-	20.0
	W	L	T	Pcl.
Minnesota	11	5	11	.688
Green Bay	9	-	- 0	503
Tampa Bay	5	11	-0	.313
Chicago	5	11	11	.513
Demoit	-5	11	0	.513

### WESTERN DIVISION T W L Pct. 1 0 875 San Francisco: 14 750 \*New Orleans 12 $A^{+}$ 0 6 (0 6 10 0 375 Atlanta

11

375

\* wild Card for Playoffs

L.A. Rams

96 Houston Oilens

USI	UÀE.	STARTING LINEEP	1	Won 11,	Last	¢	_
offe	nse	C		First-Centr			
WR	84	Haywood Jeffires		Head Coach:			
WR	85		1.	Presense			
LT	78	Don Maggs	83	at San Diego			29 51
LG	63		8.9	ATLANTA			7 36
-C	74	Bruce Marthews	8 18	DALLAS			30 20
RG	66	Doug Dawson	8/22	LA. Rams (Memp	his. T	N)	16 13
	55	John Flannery		Regular Sea			
RT	73	David Williams	9.1	L.A. RAIDERS	W	12.17	61.367
WR	81	Ernest Givins	9.8	at Cincinnati	W	30-7	56, 163
WR	180	Curtis Duncan	9.16	KANSAS CITY	W	17-7	01.058
OB.	1	Warren Moon	9.22	at New England	L	20.24	50.702
RB	20	Allen Pinkett	10.6	DENVER	W	42.14	59,115
			10.13	at N.Y. Jets	W	23-20	70,758
Defe			10/20	at Miami	W	17-15	60,705
LE	195		10/27	CINCINNATI	W	35.3	58,634
LT		William Fuller	11.3	at Washington	L	13-16*	55,096
	70	Ray Childress	11.10	DALLAS	W	26-23*	63,001
RT	99	Doug Smith	11.17	CLEVELAND	W	28-24	58,155
RE	-90	Sean Jones	11.24	at Pittsburgh	1.	14-26	45,795
1.1.13	57	Lamar Lathon	12.8	PHILADELPHIA	1.	6-13	62 141
MO.B	54	At Smith	12/15	PITTSHURGH at Cleveland	11	31.6	59,225
RLB	91	Johnny Meads	12/21	at N.Y. Giants	W	17-14	55.680
1.0.13	28	Cris Dishman	Tarat		t.	20-24	63,421
RCB	23	Richard Johnson	1	AFC WHLD CA			
55.		Bubba McDowell	12/29	N.Y. JETS	11	1~10	61,485
FS	26	Bo Orlando	.41	FC DIVISIONAL 1	2.47	OFF GA	ME
			1.4	at Denver	L.	24-26	
K	3	Al Del Greco	* over				Concert 1
	6	lan Howfield	bren	inn.			- 1
-P	9	Greg Montgomery	1				

Rushing Receiving Passing Scoring Punt Ret. Funt Ret. Punting Ints. Tackles QB Sacks	Allen Pini Haywood Warren N 21 INT, 2 fam Howf Pat Colen Allen Pini Greg Mon Greg Mon Greg Mon Greg Mon William P	kert 171-7 I Jeffires D Ioon 655- 3 TD ield 64, 25 aun 22-13 kert 26-500 ugomery man 6-61, 146 (101 s uilter 15	20, 9 TD 00-1181, 7 404, 4690 5 PAT, 134 8, 0 TD 8, 0 TD 48-2105, 4 0 TD 0 TD 0 D	ýds. °G	
Total Yds. Rush Yds.	Пон. 5987 1366	Avg. 374.2 85.4	0pp. 4748 1540	Avg. 296.8 96.3	
	Receiving Passing Scoring Punt Ret. Kick Ret. Punting Ints. Tackles QB Sacks Total Yds.	Rusbing Receiving Passing Punt Ret. Scoring Punt Ret. Scoring Scoring Punt Ret. Scoring Scoring Punt Ret. Scoring Scoring Punt Ret. Scoring Scoring Punt Ret. Scoring Scoring Scoring Punt Ret. Scoring Scor	Rushing Receiving Passing Narren Moon (55, 211NT, 23 TD Scoring Punt Ret. Punt Ret. Punting Ints. QB Sacks Mick Ret. DB Sack Ret. DB Sack Ret. DB	Receiving Passing     Hawood Jeffires 100-1181, - Warren Moon 655-404, 4690 21 INT, 23 TD       Scoring Punt Ret.     Fat Coleman 22-138, 0 TD       Punt Ret.     Fat Coleman 22-138, 0 TD       Nick Ret.     Fat Coleman 22-138, 0 TD       Jints.     Greg Montgomery 88-2105, 4 Allen Pinkett 26-508, 0 TD       Dackles     Allen Pinkett 26-508, 0 TD       OB Sacks     William Fuller 15       TEAM STATISTICS       Hou.     Arg.       Opp.       Total Yds.     5987       Stat     5987	Rushing Receiving     Allen Pinkert. 171-720, 9 TD       Reserver     Hawood Jeffres 100-1181, 7 TD       Passing     Warren Moon 655-401, 4690 yds. 211NT, 23 TD       Scoring     Ian Howfield 64, 25 PAT, 13 FG       Punt Ret.     Pat Coleman 22-138, 0 TD       Kick Ret.     Allen Pinkett 26-508, 0 TD       Punting     Greg Montgomery 18-2105, 15.9       Ints.     Cris Dishman 6-61, 0 TD       QB Sacks     William fuller 15       TEAM SPLATTSTICS       Hou.     Arg.       Opf.     Arg.       Total Yds.     5987     374, 2

Points

AMERICAN FOOTBALL	
CONFERENCE	

NAT	TONA	L FO	OTB	ALL
	CONF	ERE	NCE	

24.1

Pass Yds. 4621 288.8 5208

386

251

200.5

15.7

EAST	TERN	DIVI	SION		EAN	TERN	DIVIS	SION	
	W	L	T	PCT.		W	L	T	Pct.
Buffalo	13	3	0	81.1	Washington	14	2	0	875
" N.Y. Jets	.14	8	0	:500	* Dallas	11	5	0	688
Miami	8	8	0	500	Philadelphia	10	6	10	625
New England	0	10	0	375	N.Y. Giants	8	8	0	500
Indianapolis	1	15	- 0	06.5	Phoenix	-1	12	- 0	.250
CENT	RAL	DIVE	SION		CENT	RAL	DIVIS	SION	
	W	L	T	Pct.	1	W	L	T	Pct.
Houston	11	5	0	688	Detroit	12	1	0	750
Pittsburgh	-	9	0	138	* Chicago	11	5	0.	688
Cleveland	6	10	0	575	Minnesota	8	8	D.	500
Cincinnati	- 3-	1.5	0	188	Green Bay		12	0	.250
WEST	ERN	DIVI	STON	1	Tampa Ray	3	13	0	188
	W	L	T	Pct.	WESTERN DIVISION				
Denver	12		- 0	750		W	L	T	Pct.
+ Kansas City	10	(x	0	625	New Orleans	it.	5	0	.689
LA Raiders	-10	6	0	625	-Atlanta	10	15	11	625
Scattle	12	1.1	0	.503	San Francisco	10	0		625
San Diego	.9	12	0.1	250	LA Rams	3	1.0	0.	188
Wild Card for	Payor	the			"Wild Card for	Playo	its.		

# Wild Card for Playoffs 96 Hauston Oilers

# USUAL STARTING LINEUP Offense WR 84 Haywood Jellires WR 85 Drew Hill

11.16	07	Drew mu
LT	78	Don Maggs
LG.	65	Mike Munchak
C	52	Jay Pennison
RG	74	Bruce Matthews
RT	-3	David Williams
	70	Dean Steinkuhler
WR	81	Ernest Givins
WR	80	Curris Duncan
QB.	1	Warren Moon
RIV	1.1	Lorenzo White

# Defense

11 10

95	William Fuller
- 9	Ray Childress
99	Doug Smith
96	Sean Jones
59	John Gransley
54	Al Smith
91	Johnny Meads
28	Cris Dishman
25	Richard Johnson
25	Bubba McDowell
27	Terry Kinard
8	Teddy Garcia
1	Tony Zendejas
	96 59 54 91 28 25 25

# HONORS Pro Bowl

Greg Montgomery

Ray Childress, Ernest Givins, Drew Hill, Bruce Matthews, Warren Moon, Mike Munchak All-Pro Ray Childress, Ernest Givins

(2nd team), Drew Hill, Bruce-Matthews, Warren Moon, Mike Munchak

NFL Off. Player of Year Warren Moon NFL Most Valuable Player

Warren Moon

#### Head Conch: Jack Pardee Preseason (1-3) 10 44 8.9 DETROIT 13 N.Y. GIANTS 8/18 10 21 8/26 at Minnesota ...... 9/1 at Dallas. 6 Regular Season (9-7) lanta 1. 27-0 at Atlanta 56,222 0.0 9-20 at Pittsburgh 9.16 1.1 54.811 W 24-10 50.093 9/23 INDIANAPOLIS W 17. 18.762 0/30 at San Diego 59.931 21-24 10/7 SAN FRANCISCO 11 48-17 23-10 53.501 57,908 CINCINNATI. W 10/14 NEW ORLEANS w 10/21N.Y. JETS at L.A. Rams. 1 12-17 56.337 10/28 13-17 52,628 11/4 35-23 76,726 at Cleveland W 11/18 W 60,130 BUFFALO 11/2610-13\* 57.592 12/2 11 at Seattle w 12.9 CLEVELAND 54,469 58-14 27-10 61,750 12/16 at Kansas City 15 60,044 12.23 ũ. 20-40 at Cincinnati 12/30 PITTSBURGH W 56,906 34-14 AFC WILD CARD GAME 1.6 at Cincinnati 60.012 1. 14-41 \* overtime

Won 9, Lost 7 First (Tied)—Central Division

### **OILERS LEADERS** Jorenzo White 168-702, 8 TD Rushing Receiving Jeffires 74-1048, 8 TD, 100 74-1019, 5 TD Warren Moon 584-362, 1689 yds. Passing 13 INT, 35 TD Lorenzo White 72, 12 TD Scoring Punt Ret. Gerald McNeil 30-172, 0 TD Gerald McNeil 27-551. 0 TD Kick Ret. Punting Greg Montgomery 34-1530, 45.0 avg. Richard Johnson 8-100, 1 TD Ints. Tackles Al Smith 104 (78 solo) QB Sacks Sean Jones 12.5

# TEAM STATISTICS

		Hou.	Avg.	opp.	Avg.
l	Total Yds.	6222	388.9	1635	289.7
	Rush Yds.	1417	88.6	1575	98.4
	Pass Yds.	1805	300.3	3060	191.3
	Points	105	25.3	307	19.2

# AMERICAN FOOTBALL CONFERENCE

EASTERN DIVISION							
	W	L	T	PCT.			
Buffalo:	13	3	0	.813			
Miami	12	4	0	750			
Indianapolis	~	9	0	138			
N.Y. Jets	6	10	0	575			
New England	1	15	-11	065			

CENTRAL DIVISION							
W	L	T	Pcl.				
-9		0	563				
0		11	563				
17	7.	0	565				
5	13	- 0	188				
	9 0 0	W         L           0         7           0         7           0         7           0         7	W         L         T           0         7         0           0         7         0           0         7         0           0         7         0				

TERN	DIVIS	SION	
W.	L	T	Pcl.
12	4	0	750
11	5	.0.	688
9	7	0	563
0	10	0	375
5	11	0	-514
	12 11 9 0	B/         L           12         4           11         5           9         7           0         10	$\begin{array}{cccccccccccccccccccccccccccccccccccc$

= Wild Card for Playoffs

# NATIONAL FOOTBALL CONFERENCE

EAST	ERN	DIVIS	ION	
	W	L	T	Pct.
NY. Giants	13	3	0	813
* Philadelphia	10	6	0	.625
+ Washington	10	6	0	625
Dallas		- 9	0	158
Phoenis	5	11	0	.313

CEN	TRAL	DIV15	ION	
	W	L	T	Pel.
Chicago	11	5	- 0.	.688
Tampa Bay	6	111	.0	375
Detroit	6	10	0	.375
Green Bay	6	117	W.	375
Minnesota	6	10	0	475

WESTERN DIVISION								
	W	L	T	Pct.				
San Francisco	14	2	0	875				
New Orleans	8	8	.0.	500				
L.A. Rams	5	EL.	11	51.5				
Ailanta	5	11	11	313				

96 Houston Oilers (B)

1989

offe	nse	
WR	85	
ET		Bruce Davis
LG	6.5	Mike Munchak
- C.	52	Jay Pennison
RG	74	Bruce Matthews
RT	70	Dean Steinkuhler
TR	87	Bob Mrusko
WR	81	Ernest Givins
QB	1	Warren Moon
RH	.50	Mike Rozier
1.6	32	Alonzo Highsmith
Defe	nse	
LE.	70	Ray Childress
NE	-99	Doug Smith
RE	71	Richard Hyrd
	96	
OLB.	93	Robert Lyles
11.13	59	John Geimsley
6.11	54	Al Smith
OLB	91	Johnny Meads
LC.B	24	Steve Brown
RCB	29	Patrick Allen
58	25	Bubba McDowell
18	31	Jeff Donaldson
К	9	Tony Zendejay
11	·0	Greg Montgomers

# HONORS

Pro Bowl Bruce Matthews, Warren Moon, Mike Munchak All-Pro Ray Childress (2nd team). Bruce Matthews, Warren Moon, Mike Munchak AFC Player of Year Warren Moon All-Rookie Bubba McDowell

Mead Coach: Jerry Glanville           Preseason (2-2)           at Tampa Bay.         23           8 19         Miani (Jacksonville, FL)         26           8 20         L.A. Raiders (Oakland, CA)         23           9 2         at Dallas.         28           8 20         L.A. Raiders (Oakland, CA)         23           9 2         at Dallas.         28           Regular Season (9-7)           9.10         at Minnesota         1         7-38         54,0           9.17         at San Diego         W         34-27         42,0           9.14         BUFFALO         I         41-47*         57,2'           10/14         MIAMI         W         39-7         55,3'           10.15         at Chicago         W         35-28         64,3'           10.29         at Cheveland         1         7-28         78,7'           11/15         DETROIT <t< th=""><th>5</th><th>Won 9, wond (Tied)-C</th><th></th><th></th><th>ian</th><th></th></t<>	5	Won 9, wond (Tied)-C			ian	
8 12         at Tampa Bay						
8/12       at Tampa Bay		Preseaso	n 12.	21		
8 19         Miami (Jacksonyille, PL)        26           8 26         L.A. Raiders (Oakland, CA)        23           9 2         at Dailas.        28           r Dailas.        28        28           9 2         at Dailas.        28           9 2         at Dailas.        28           9 2         at Dailas.        28           9 2         at Minnesota         1         7.38         \$4,0           9 17         at San Diego         W 34-27         42,0           9.24         BUFFALO         1         414-47         \$7,2'           10/1         MIAMI         W 39-7         \$53,3'         \$98,0'           10/15         at Chicago         W 35-28         \$64,3'         \$10.22           10/15         at Chicago         W 35-28         \$64,3'         \$10.22           10/22         PITTSBLRGH         W 27-0         \$50,0'         \$10.22'           10/23         at Chicago         W 35-31         48,0'           11/15         DETROIT         W 25-7         \$51,1'           12/10         at Ransas City         L         0.34'         \$1,5'           12/14         at Kansasa	8 12				23	11
8 26         L.A. Raiders (Oakland, CA)         23           9 2         at Dallas         28           at Dallas         28         28           9 2         at Minnesota         1         7-38           9 10         at Minnesota         1         7-38         54,0           9 17         at San Diego         W         3+27         42,0           9 17         at San Diego         W         3+27         42,0           9 14         BUFFALO         I         41-47*         57,2'           10/1         MIAMI         W         39-7         55,3'           10/2         at Chicago         W         35-28         64,3'           10/22         PUTSBURGH         L         17-28         78,7'           10/22         PUTSBURGH         L         17-28         78,7'           10/20         at Cleveland         L         17-28         78,7'           11/15         DETROIT         W         25-7         59,1'           11/26         at Kansas City         L         0-34         51,3'           12/10         TAMPA BAY         W         20-17         54,5'           12/10         TAMPA B	8.19					16
9.2         at Dallas         28           Regular Season (9-7)           9.10         at Minnesota         1         7-38         54,0           9.10         at Minnesota         1         7-38         54,0           9.11         at San Diego         W         34-27         42,0           9.24         BUFFALO         I.         41-47*         57,2'           10/1         MIAMI         W         39-7         55,3'           10/15         at New England         I.         13-25         59,8'           10/15         at Chicago         W         35-28         64,3'           10/22         PITSBLRGH         W         27-0         59,0'           10/29         at Chicago         W         35-24         64,6'           11/15         DETROIT         W         26-24         60,6'           11/15         DA RAIDERS         W         25-7         59,1'I           <	8.26					21
9.10         at Minnesota         L         7.38         54.0           9.17         at San Diego         W         34-27         42.0           9.17         at San Diego         W         34-27         42.0           9.24         BUFFALO         I.         41-47*         57.2'           10/1         MIAMI         W         39-7         55.3'           10/18         at New England         I.         15-23         59.8'           10/15         at Chicago         W         35-28         64.3'           10/29         at Cheveland         L         17-28         78.7'           10/20         at Cheveland         L         17-28         78.7'           10/20         at Cheveland         L         17-28         78.7'           10/20         at Cheveland         L         17-28         78.7'           11/25         DETROIT         W         25-7         59.1'           11/26         at Kansas City         L         0-34         51.3'           12/26         at Ensburgh         W         23-16         40.5'           12/210         TAMPA BAY         W         20-17         54.5'	9.2					30
9 17         at San Diego         W         34-27         42,0           9 24         BUFFALO         I.         41-47*         57,2'           10/1         MIAMI         W         39-7         55,2'           10/1         MIAMI         W         39-7         55,2'           10/1         MIAMI         W         39-7         55,3'           10/1         MIAMI         W         39-7         55,3'           10/2         PITSBLRGH         W         27-0         59,0'           10/22         PITSBLRGH         W         27-0         59,0'           10/22         at Cleveland         L         17-28         78,7'           11/3         CIRCINNATI         W         26-24         60,6'           11/13         LARCINNATI         W         26-24         60,6'           11/13         LARCINNATI         W         26-24         60,6'           11/14         LARAIDERS         W         23-7         59,1'           11/26         at Kansas City         L         0-34         51,5'           12/10         TAMPA BAY         W         20-17         54,5'           12/10         TAMPA BAY		Regular Sec	ison	(9-7)		
9.17         at San Diego         W         34-27         92,0           9.24         BUFFALO         I.         41-47         57,2''           10/1         MIAMI         W         39-7         53,3'           10/8         at New England         I.         13-23         59,8'           10/15         at New England         I.         13-23         59,8'           10/15         at New England         I.         13-23         59,8'           10/2         PITTSBLRGH         W         27-0         59,0'           10/29         at Cleveland         I.         17-28         78,7'           11/5         DETROIT         W         35-31         48,0''           11/15         DETROIT         W         26-24         60,6'           11/15         DETROIT         W         26-24         60,6'           11/15         CINCINNATI         W         26-24         60,6'           12/10         LA RAIDERS         W         23-16         40,5'           12/23         LIPITSBURGH         W         20-17         54,5'           12/10         TAMPA BAY         W         20-17         54,8'           1	9/10	at Minnesota	L	7-38	54.	015
10.1         MIAMI         W         39.7         55.3;           10.8         at New England         1.         13-25         59.8;           10.15         at Chicago         W         35-28         64.3;           10.22         PTTSBLRGH         W         27-0         59.0;           10.229         at Cleveland         L         17-28         78,7;           11.45         DETROIT         W         25-31         48,0;           11.15         DETROIT         W         25-37         59,1;           11.15         CINCINNATI         W         26-24         60,6;           11.13         CINCINNATI         W         26-24         60,6;           11.13         CINCINNATI         W         26-24         60,6;           11.25         at Ransas City         I         0.34         51,3;           12.3         at Rinsburgh         W         23-16         40,5;           12.47         at Clincinnau         L         7-61         47,5;           12.1210         TAMPA BAY         W         20-24         58,85;           .4FC WILD CARD         L         20-24         58,85;           .4251	9/17	at San Diego	W	34-27		
10/4         MIAMI         W         39-7         55.3;           10.8         at New England         L         15-23         59.8;           10.15         at Chicago         W         35-28         64.3;           10.15         at Chicago         W         35-28         64.3;           10.22         ptTTSBLRGH         W         27-0         59.0;           10.22         ptTSBLRGH         W         27-0         59.0;           10.22         ptTSBLRGH         W         27-0         59.0;           10.29         at Cleveland         L         17-28         78.7;           11/15         DETROIT         W         35-31         48.0;           11/15         CINCINATI         W         26-24         60.6;           11/16         A. RAIDERS         W         23-16         40.5;           12/2         at Ransas City         L         0-34         51.3;           12/10         TAMPA BAY         W         20-17         54.5;           12/23         CLEVELAND         L         20-24         58.8;           12/25         LEVELAND         L         20-24         58.36;           12/251 <td>9 24</td> <td>BUFFALO</td> <td>Ł</td> <td>41-47*</td> <td>57.</td> <td>278</td>	9 24	BUFFALO	Ł	41-47*	57.	278
10:15         at Chicago         W         35:28         64:38           10:22         PTTSBLRGH         W         27:0         59:00           10:29         at Cleveland         L         17:28         78:77           11/5         DETROIT         W         35:31         48:00           11/15         DETROIT         W         35:31         48:00           11/15         CINCINNATI         W         26:24         60:00           11/16         LA RAIDERS         W         23:16         40:57           12/25         at Ransas City         L         0:34         51:51           12/10         TAMPA BAY         W         23:16         40:57           12/10         TAMPA BAY         W         20:17         54:52           12/17         at Clincinnau         L         7:61         47:51           12/23         CLEVELAND         L         20:24         58:85           .4FC WILD CARD GAME         L         23:26*         58:36           12/51         PUTTSBURGH         L         23:26*         58:36		MIAMI	W	39-7		
10/22         PITTSBURGH         W         27.0         59.00           10/29         ar Cleveland         L         17.28         78.77           11/5         DETROIT         W         35.31         48.09           11/15         CINCINNATI         W         26.24         60.66           11/15         CINCINNATI         W         26.24         60.66           11/16         LA RAIDERS         W         23.7         59.16           11/26         at Ransas City         L         0.34         51.3           123         at Pittsburgh         W         23.16         40.5           12417         at Clincinnau         L         7.45         12.17           1223         CLEVELAND         L         20.24         58.85           AFC WILD CARD GAME         1         20.24         58.36           12/51         PITTSBURGH         L         23.26*         58.30	10/8	at New England	1.	13-23	59,	828
10/29         at Cleveland         L         17-28         78,70           11/5         DETROIT         W         55-31         48,00           11/15         DETROIT         W         55-31         48,00           11/15         DETROIT         W         26-24         60,66           11/19         LA RAIDERS         W         23-7         59,15           11/26         at Kansas City         L         0-34         51,45           12/23         at Pittsburgh         W         23-16         40,57           12/10         TAMPA BAY         W         20-17         54,52           12/17         at Clincinnau         L         7-61         47,51           12/23         CLEVELAND         L         20-24         58,86           AFC WILD CARD GAME         L         20-24         58,36           12/51         PITTSBURGH         L         23-26*         58,36	10/15	at Chicago	W	33-28	64.	383
II /5         DETROIT         W         55-31         48,05           II /1 3         CINCINNATI         W         26-24         60,66           II /1 3         CINCINNATI         W         26-24         60,66           II /1 3         CA         RAIDERS         W         23-7         59,16           II /2 6         at Ransas City         L         0.34         51,3-           I2 3         at Pittsburgh         W         23-16         40,5-           I2 10         TAMPA BAY         W         20-17         54,5-           I2 12 7         at Clincinnau         L         7-61         47,51           I2 /23         CLEVELAND         1         20-24         58,85           AFG WILD CARD         Q4045         1         23-26*         58,36           I2 /31 <pittsburgh< td="">         1         23-26*         58,36</pittsburgh<>	10/22	PITTSBURGH	W	27.0	59	091
II.15         DETROIT         W         55-31         48.05           II.13         CINCINNATI         W         26-24         60.65           II.14         L.A. RAIDERS         W         25-7         59.15           II.26         at Kansas City         L         0.34         51.3-           I2.3         at Pittsburgh         W         23-16         40.5-           I2.10         TAMPA BAY         W         20-17         54.52           I2.10         TAMPA BAY         W         20-24         58.85           I2.123         CLEVELAND         I         20-24         58.85           AFC WILD CARD GAME         L         23-26*         58.36	10.29	at Cleveland	1.	17-28	78.	65
11/19         LA RAIDERS         W         25-7         59,15           11/26         at Kansas City         L         0-34         51,3           12/3         at Pittsburgh         W         23-16         40,5           12/10         TAMPA BAY         W         20-17         54,52           12/10         TAMPA BAY         W         20-17         54,52           12/12         at Clincinnau         L         7-61         47,51           12/23         CLEVELAND         L         20-24         58,85           AFC WILD CARD GAME         L         23-26*         58,36           12/51         PITTSBURGH         L         23-26*         58,30	11/5	DETROIT	W	35-31		
11/26         at Kansas City         1         0.34         51.3.           12/3         at Pittsburgh         W         23.16         40.5.           12/10         TAMPA BAY         W         20.17         54.5.           12/10         TAMPA BAY         W         20.17         54.5.           12/17         at Clincinnau         1         7-61         47.5.           12/23         CLEVELAND         1         20-24         58.86           AFC WILD CARD GAME         1         23-26*         58.30           12/51         PITTSBURGH         1         23-26*         58.30	11/13	CINCINNATI	W	26-24	60.0	594
11/26         at Kansas City         L         0.34         51,3-           12/3         at Pittsburgh         W         23-16         40,5-           12/10         TAMPA BAY         W         20-17         54,52           12/17         at Clincinnau         L         7-61         47,51           12/23         CLEVELAND         L         20-24         58,85           AFG WILD CARD         20-24         58,85           12/51         PUTTSBURGH         L         23-26*         58,36	11/19	LA RAIDERS	w	23-7	59.	198
12/3         at Pittsburgh         W         23-16         40.57           12/10         TAMPA BAY         W         20-17         54,52           12/17         at Clincinnau         L         7-61         47,51           12/23         CLEVELAND         1         20-24         58,85           AFC WILD CARD GAME           12/51         PITTSBURGH         1         23-26*         58,30	11/26	at Kansas City	1	0.34		
12/10 TAMPA BAY W 20:17 54,52 12/17 at Cincinnau L 7-61 47,51 12/23 CLEVELAND 1 20:24 58,85 <i>AFC WILD CARD GAME</i> 12/51 PITTSBURGH 1, 23:26* 58,30	123	at Pittsburgh		23-16		
12:17         at Clincinnati         L         7-61         47,51           12:23         CLEVELAND         1         20-24         58,85           AFG WILD CARD GAME           12:51         PITTSBURGH         L         23-26*         58,30	12/10	TAMPA BAY	W	20-17		
12/23 CLEVELAND 1 20-24 58,85 <i>AFC WILD CARD GAME</i> 12/51 PITTSBURGH I, 23-26* 58,30	12 17	at Cincinnati	L.	7-61		
12/51 PITTSBURGH 1. 23-26* 58.30	12/23	CLEVELAND	1	20-24		
		AFC WILD CA	RD .	GAME		
* overtime	12/51	PITTSBURGH	1,	23-26*	58.	506
	overi	time				

	OILERS LEADERS
Rushing	Alonzo Highsmith 128-531, 1 TD
Receiving	Drew Hill 66-938, 8 TD
Passing	Warren Moon 164-280, 3631 yds.
	14 INT. 23 TD
Scoring	Tony Zendejas 115, 40 PAT, 25 FG
Punt Ret.	Kenny Johnson 19-122, 0 TD
Kick Rel.	Kenny Johnson 21-372, 0 TD
Punting	Greg Montgomery 56-2422, 43-3 ava
Ints.	Steve Brown 5-51, 0 TD
Tackles	John Grimsley 103 (73 solo)
QB Sacks	Ray Childress 8.5

# TEAM STATISTICS

	Hou.	Avg.	Opp.	Avg.
Total Yds.	5127	339.2	5211	325.7
Rush Yds.	1928	120.5	1669	104.3
Pass Yds.	3499	218.7	3542	221.4
Points	365	22.8	412	25.8

AMERICAN FOOTBALL CONFERENCE

# NATIONAL FOOTBALL CONFERENCE

EAST	TRN	DIVI	sion		EAST	ERN	DIVIS	sio.v	
	W.	L	T	PCT.		W	L	T	Pct.
Bultalo	- 52	1.7	.0	-565	N.Y. Giants	12	đ.:	0	7511
Indianapolis	8	8	0	.500	* Philadelphia	11	5	0	.688
Miami	8	8	0	500	Washington	10	ō	0	625
New England	5	11	- 10	-515	Phoenix	5	11	0.	515
N.Y. Jets	4	12	- 0	.250	Dallas	1	15	-0	Offe
CENT	RAL	DIVI	SION		CENT	RAL	DIVE	SION	
	W.	L	T	Pct.		W	L	T	Pct.
Cleveland	9	Ô	1	594	Minnesofa	10	6	0	.625
Houston	- 9	7	11	563	Green Bay	-10	- Ór	0	.625
* Pittsburgh	9	-	0	563	Detroit		9	0.	438
Cincinnati	8	8	0	500	Chicago	ti.	10	10	475
WEST	ERN	DIVI	STON		Tampa Bay	5	11	0	315
	W	L	T	Pct.	WES7	ERN	DIVE	SION	
Denver	11	5.	- 0	NRO.		W	L	T	Pcl.
Kansas City	8		1	551	San Francisco	11	2	0	.875
L.A. Baiders	8	8	11	500	#LA Rams	11	5	0	.688
Seattle		- 9	0	438	New Orleans	w.		0	565
San Diego	n	10	0.1	375	Atlanta		1.5	0	188

" Wild Card for Playoffs

96 Houston Oilers

San Diego n 10 \* Wild Eard for Playotta

USL	Á.	STARTING LINEUP
Offe	nse	
WR	85	Drew Hill
L.F.	77	Bruce Davis
1.G	63	Mike Munchak
- C	52	Jay Pennison
RG	74	Bruce Matthews
RT	70	Dean Steinkühler
TE	87	Jamie Williams
WR	81	Ernest Givins
QB	1	Warren Moon
RB	30	Mike Rozier
FB	32	Alonzo Highsmith
Defe	nse	
1.1	79	Ray Childress
NT	-99	Doug South
	71	Richard Byrd
RE	95	William Fuller
OLB-	93	Robert Lyles
ILB.	59	John Grunsley
1LB	54	Al Smith
OLB:	-91	Johnny Meads
LCB	24	Steve Brown
RCB	29	Patrick Allen
55	25	Keith Bostic
FS	31	Jeff Donaldson
К.	$\overline{\sigma}$	Tony Zendejas
1	9	Greg Montgomery

# HONORS

Pro Bowl

Keith Bostic, Ray Childress, John Grimsley, Drew Hill, Bruce Matthews, Warren Moon, Mike Munchak, Mike Rozier All-Pro Ray Childress, Bruce

Matthews, Mike Munchak (2nd team), Eugene Seale

5	Won 10, econd (Tied)—Ce Head Coach: Je	ntra	I Divis	
	Preseuso	n ra-	2)	
8/4	BU FFALO			13 0
8/13	New England (Me	mphi	s. TN)	27 14
8/20	at L.A. Rams			20 17
8/27	at Dallas.			
	Regular Sea	son (	10-6)	
9/4	at Indianapolis	W	17-14*	57,251
9/11	L.A. RAIDERS	W	38-35	16,050
9.18	at N.Y. Jets	L	3-45	64.683
9725	NEW ENGLAND	W	31-6	38,646
10/2	at Philadelphia	1.	23-32	64.692
10.9	KANSAS CITY	W	7-6	39,134
10/16	at Pittsburgh	W	34-14	52,229
10.25	at Cincinnati	1.	21-44	54,659
10/30	WASHINGTON	W	41-17	18,781
11/7	CLEVELAND	W	24-17	51.46"
11/15	at Seattle	1.	24.27	60,446
11/20	PHOENIX	W	38-20	13,813
11/24	at Dallas	W	25-17	50,845
12.4	PITTSBURGH	1.	34-37	-17.791
12/11	CINCINNATI	W	41.6	50,269
12/18	at Cleveland	L.	23-28	74,610
	AFC WILD CA	RD	GAME	
12/24	at Cleveland	W	24-23	74.977
41	C DIVISIONAL I	2.43	OFF GA	ME.
1/1	at Buffalo	F.	10-17	79.532
· over	linie			

	ULLEKS LEADERS
Rushing	Mike Rozier 251-1002, 10 TD
Receiving	Drew Hill 72-1141, 10 TD
Passing	Warren Moon 294-160, 2327 yds. 8 INT, 17 TD
distantion .	
Scoring	Tony Zendejas 114, 48 PAT, 22 FG
Puni Rel.	Kenny Johnson 30-170, 0 TD
Kick Ret.	Leonard Harris 34-678, 0 TD
Punting	Greg Montgomery 65-2523, 38.8 avg.
Ints.	Jeff Donaldson 4-29, 0 TD
Tackles	John Grimsley 115 (70 solo)
QB Sacks	Ray Childress 8.5; William Fuller 8.5

# TEAM STATISTICS

	Hou.	Avg.	Opp.	Avg.
Total Yds.	5205	325.3	1858	303.6
Rush Yds.	2249	140.6	1592	99.5
Pass Yds.	2956	1847	3266	204.1
Points	424	26.5	365	22.8

# AMERICAN FOOTBALL CONFERENCE

NATIONAL FOOTBALL CONFERENCE

-50

688

315

250 250

0

0

0

0

0

EASTERN DIVISION				EAST	ERN DIVISION				
	W	L	T	PCT.		₩′	L	T	Pct.
Buffalo	12	- 4	- 0.	750	Philadelphia	10	6	.()	.625
Indianapolis	- 9	7	0	563	NY Giants	10.	6	0	625
New England	9	7	11	563	Washington	7	9	0	438
N.Y. JCD	8	-	1.	531	Phoenix	7	.9	0	-438
Miami	6	40	- 0	375	Dallas	3	13	0	188
CENT	RAL	DIVI	SION	1.1.1	CENT	RAL	DIVIS	SION	10.1
	W	L	T	Pct.		W	L	T	Pct.

W	L	T	Pct.
12	-4	()	.750
10	Ó.	0	625
1.61	Ö.	11	625
5	11	.0	.313
	12 10	12 4 10 0	$\begin{array}{cccccccccccccccccccccccccccccccccccc$

WEST	ESTERN DIVISION							
	W	L	T	Pct.				
Scattle	- 9	- 7	0	503				
Denver	R	8	0	-500				
LA Raiders	1.2	-0	()	138				
San Diego	6	111	Ξ.F	375				
Kansas City	. 9	11	4	281				

Chicago 12 · Minnesota 11 5 Tampa Bay 5 11 Detroit ¥ 12 Green Bay 4 12 WESTERN DIVISION

	W/	L	T	Pct.
San Francisco	10	6	0	.625
* L.A. Rams	10.	6	10	.625
New Orleans	111	0	12	.025
Atlanta	-5	11	- 0	313

\* Wild Card for Playoffs

\* Wild Card for Playoffs 96 Houston Oilers

2			19	87				
USL	AL.	STARTING LINEUP	-	Won 9, 1	Lost	6		
Offe WR		Drew fiilf	Second—Central Division Nead Coach: Jerry Glanville					
LT	17.7	Bruce Davis	1.10	Preseaso	n (2.	2)		
1.G	63	Mike Munchak	8/13	KANSAS CITY				
C.	52	Jay Pennison	8/Z2	at New Orleans				
RG	74	Bruce Matthews	8/29	at Indianapolis				
RT	70	Dean Steinkuhler	9/5	at Dallas			18 13	
TE	87	Jamie Williams	1	Regular Sec	ison	(9-6)		
WR	81	Ernest Givins	9/13	L.A. RAMS	W	20-16	33,186	
OB	1	Warren Moon	9.20	at Buffalo	1.	30-34	56,534	
RB	30	Mike Rozier	10/4	at Denver	W		38,494	
FB	35	Ray Wallace	10/11	at Cleveland	W.	15-10+	38.927	
		and the second second	10.18		- 12	7-21+		
10.0	20.1		10/25	ATLANTA	W	37-33	29.062	
Defe			11/1	at Cincinnati	W	31-29	52,700	
LE		Ray Childress	11.8	at San Francisco	. L.	20-2~	59,740	
NT	99	Doug Smith	11/15	at Putsburgh	W	23-3	56,177	
RI	71	Richard Byrd	11/22	CLEVELAND	1.	7=40	51,161	
OLB		Robert Lyles	11/29	at Indianapolis	- 10	27-51	54,999	
1LB	-59	John Grimsley	12/6	SAN DIEGO	W	33-18	31,714	
1LB	54	Al Smith	12/13		L	10-24	68,257	
OLB	-91	Johnny Meads	12/20	PITTSBURGH CINCINNATI	W	24-16 21-17	38,683	
LCB	24	Steve Brown	12/2	CINCINNALL	W	21.1	49. 3	
RCB	29	Patrick Allen		AFC WILD C.				
55	25	Keith Bostic	1/3	SEATTLE	W	23-20*	49.622	
FS	31	Jeff Donaldson		FC DIVISIONAL				
*	-	Tame 2nd dains	1/10		T.	10-54	75,968	
к Р	8	Tony Zendejas Jelf Gossett	* orer + repl	time accment games				

HONORS Pro Soul Keith Bostic, Mike Munchak. Mike Rozier All-Pro Keith Bostic (2nd team); Mike Munchak

	TARANE RECARDANCE AND
Rushing	Mike Rozier 229-957, 3 TD
Receiving	Ernest Givins 53-933, 6 11)
Passing	Warren Moon 368-184, 2806 yds 1848 181, 21 TD
Scoring	Tony Zendejas 92, 32 PAT, 20 FG
Punt Ret.	Kenny Johnson 24-196, 0 TD
Kick Rel.	Curus Duncan 28-546, 0 TD
Punting	Jeff Gossett 44-1777, 40.4 avg.
Ints.	Keith Bostic 6-(-14), 0 TD
Tackles	Al Smith 102 (46 solo)
QB Sacks	Ray Childress 6

OUTERS IFADERS

# TEAM STATISTICS

	Hou.	Avg.	Opp.	Avg.
Total Yds,	5223	348.2	1993	332.9
Rush Yds.	1923	128.2	1848	123.2
Pass Yds.	3300	220.0	3145	209.7
Points	315	23.0	349	23.3

# AMERICAN FOOTBALL CONFERENCE

# NATIONAL FOOTBALL CONFERENCE

EAST	EASTERN DIVISION				EASTERN DIVISION					
	W	L	T	PCT.		10'	L	T	Pct.	
Indianapolis	- 9	6	0	.600	Washington	11	-1	0	733	
New England	8	7	0	535	Dallas	7	8	0	167	
Miami	8	7	0	533	St. Louis:	~	8	U.	-167	
Buffalo	-	S	.0	-167	Philadelphia	1	24	0	167	
N.Y. Jets	6	9	0	100	N.Y. Gumts	à	- 9	-0	.400	
CENT	RAL	DIVIS	SION		CENT	RAL	DIVIS	SION		
	W	L	T	Pct.		W	L	T	Pcl.	
Cleveland	10	5	0	.667	Chicago	-11	- a	0	733	
* Houston	9	ă.	11	600	* Minnesota	8		0	533	
Pittsburgh	8	-	- 0	555	Green Bay	5	- 9	1	.367	
Cincinnati		3.1	0	.267	Tampa Bay	0	11	0	.267	
WEST	TRN	one	sion		Detroit	4	11	11	.267	
W L T Pct.					WESTERN DIVISION					
Denver	10	1	1	700		W	L	T	Pct.	
Seattle	- 0	6	0	600	San Francisco	13		0	867	

11 L.A. Raiders 5 10 ú. 545 LA Barns Kansas City ٠ 11 0 267 Arlanta

San Diego

8

#Wild Card for Playoffs Note: The regular season was reduced from 16 to 15 games due to players: strike

534

96 Houston Oilers,

New Orleans

32

ñ.

3 12

3. 0. 300

8)

1083

200

9 0

# USUAL STARTING LINEEP Offense

WR	85	Drew Hill
LT		Bruce Matthews
LG	64	Mike Munchak
C	55	lim Romano
	52	Jay Pennison
RG	72	Kent Hill
RT	70	Dean Steinkuhler
TE	87	Jamie Williams
W.R.	81	Ernest Givins
QB	1	Warren Moon
RB	33	Mike Rozier
FB	30	Larry Moriarty
	90	Butch Woolfolk

# Defense

LE	79	Ray Childress
NT	-99	Doug Smith
	68	Mike Golic
RE	71	Richard Byrd
B.IO.	93	Robert Lyles
ILB.	55	Avon Riley
	59	John Grimsley
U.B	56	Robert Abraham
OLB	-91	Johnny Meads
I.C.B	24	Steve Brown
RCB	29	Patrick Allen
55	25	Keith Bostic
PS.	21	Bo Eason
	34	Jeff Donaldson
ĸ	7	Tony Zendejas

Tony Zendejas P 11 Lee Johnson

> HONORS Pro Bowl None All-Pro Ray Childress All-Rookie Ernest Givins

	Mend Conch: Je			e
	Preseaso			
85	at L.A. Rams			17 14
8/16	BUFFALO			23 20
8/23	NEW ORLEANS			
8:30	at Dallas			17 14
	Regular Sea	son (	5-11)	
9.7	at Green Bay	W	31.3	54,065
9/14	CLEVELAND	1.	20-23	46.049
9/21	at Kansas City	1.	13-27	43.699
9.28	PITTSBURGH	1.	16-22*	42.001
10/5	at Detroit	1.	13-24	11,960
10.12	CHICAGO	.1.	7-20	46,026
10/19	ar Cincinnati	I.,	28-31	53,844
10/26	L.A. RAIDERS	Τ.	17-28	41.641
11/2	at Miami	1.	7.28	43,804
11.9	CINCINNATI	W	52-28	32,130
11.16	at Pittsburgh	1.	10-21	49.724
11/23	INDIANAPOLIS	w	51-17	31.792
11/30	at Cleveland	1.	10-13=	62,309
127	at San Diego	1.	0-27	40,103
12.14	MINNESOTA	w	25-10	32,738
12/21	BI/FFALO	W	16-7	31,409

OILERS LEADERS Rushing Mike Rozier 199-662, 4 TD Receiving Drew Hill 65-1112, 5 TD Passing Warren Moon 488-256, 3489 yds-26 INT, 13 TD Scoring Tony Zendejas 91, 28 PAT, 22 FG Willie Drewrey 25-262, 0 TD Pinkett 26-519, Drewrey 25-500 Punt Ret. Kick Ret. Lee Johnson 88-3623, 41.2 avg Punting Ints. Lyday 3-24, 0 TD, Allen 3-20, 0 TD. Tackles John Grimsley 199 (112 solo)-QB Sacks Ray Childress 5

# TEAM STATISTICS

	HOH.	Arg.	opp.	Avg.
Total Yds.	5119	321.8	5034	314.6
Rush Yds.	1700	106.2	2035	127.2
Pass Yds.	3119	215.6	2999	187.4
Points	274	17.1	329	20.6

# AMERICAN FOOTBALL CONFERENCE

# NATIONAL FOOTBALL CONFERENCE

EAST	ERN	DIVE	SION		E457	ERN	DIVIS	SION	
	W	L	T	PCT.		9F	L	T	Pct.
New England	11	5	0	688	N.Y. Giants	14	2	- ()	.875
* N.Y. Jets	10	6	-0	625	Washington	12		0	750
Miami	8	8	0	.500	Dallas	-	.2	0	438
Buttalo		12	11	250	Philadelphia	5	10	Ŧ	344
Indianapolis	3	13	0	188	St. Louis	4	11	-1.	281
CENT	RAL	DIVIS	SION		CENT	RAL	DIVIS	TON	
	W	L	T	Pct.		W	L	T	Pcl.
Cleveland	12	1.1	0	.750	Chicago	1.1	2	0	.875
Cincinnati	10	6	0	.625	Minnesota	-9		0	.503
Pittsburgh	6	10	.0.	.375	Detroit	5	11	0	315

Cincinnati	10	6	- 0	.625		
Pittsburgh	6	10	0.	.375		
Houston	5	11	0	313		
WEST	TERN	DIVI	SION		-	
	W	L	T	Pct.		
Denver	11	5	0	688	1	
Kansas City	10	6	0.	.625		
Seattle	131	6	11	.625	1.1	
L.A. Raiders	8	R	0.	.500		

0 250

4 12

		W.	L	T	Pct.
	WES'	TERN	DIVI	SION	
Tampa	Bay	2	14	0	125
Green	Bay	1	12	0	250

		1	1	PCI.
San Francisco.	10	5	1	.656
"LA Rams	10	0	0	.625
Atlanta	1	B	1	-369
New Orleans	11	9	0	-138

\* Wild Card for Playoffs

San Diego

\* Wild Card for Playoffs

96 Houston Oilers

-		
USI	AL.	STARTING LINEUP
offe	nse	
		Tim Smith
LT		Harvey Salem
	65	Mike Munchak
0	55	lim Romano
RG	62	John Schuhmacher
RT	24	Bruce Matthews
		Jamie Williams
WR	85	Drew Hill
OB	1	Warren Moon
RB.		Burch Wondfolk
FB	30	Larry Moriarty
Defe	ense	
LE	79	Ray Childress
NT	67	Mike Stensrud
RE	75	Jesse Baker
OLB	03	Robert Lyles
11.13		
ILB.	56	Robert Abraham
OLB	94	Frank Bush
LCB	24	Steve Brown
RCH	29	Patrick Allen-
55	25	Keith Bostic
15	21	Bo Eason
v	-	Tom Jandame

K 7 Tony Zendejas P. 11 Lee Johnson Tony Zendejas

> HONORS Pro Bowl Mike Munchak All-Pro Mike Munchak All-Rookie Ray Childress

	Won 5, 1 Fourth-Centr	al D	ivision		
Head	Coach: Hugh Co Jerry G				
	Preseaso	n (1-	1)		
8/3	N.Y. Giants (Cant	on, O	H)	.20	21
8:10	at L.A. Rams				.7
8/17	at New Orleans			.23	20
8/29	KANSAS CITY			.19	24
8/31	at Dallas			10	20
	Regular Sea	son (	5-11)		
9.0	MIAMI	W	26-25	47,6	56
9/15	at Washington	L.	13-16	53.5	53
9/22	at Pittsburgh	L.	0-20	58,5	72
9/29	DALLAS	1.	10-17	-19.6	86
10/6	at Denver	I.	20-51	74.6	99
10/15	CLEVELAND	1.	6-21	38.3	86
10/20	CINCINNATI	W	44-27	35,5	90
10/27	at St. Louis	W	20-10	43.1	90
11/3	KANSAS CITY	W	23-20	11.2	38
11/10	at Buffalo	1.	0-20	21,8	51
11/17	PITTSBURGH	1.	7-30	-15,9	77
11/24	SAN DIEGO	W	37-35	34.3	36
12/1	at Cincinnati	1.	27-15	46.1	-10
12/8	N.Y. GIANTS	L.	14-35	56.5	76
12/15	at Cleveland	1.	21-28	50,7	93
12/22	at Indianapolis	T.	16-34	55,8	18

	OILERS LEADERS
Rushing	Mike Rozier 133-462, 8 TD
Receiving	Butch Woolfolk 80-814, 4 TD
Passing	Warren Moon 377-200, 2709 yds.
	19 INT. 15 TD
Scoring	Tony Zendejas 92, 29 PAT, 21 FG
Punt Ret.	Willie Drewrey 24-215, 0 TD
Kick Ret.	Willie Drewrey 26-642, 0 TD
Punting	Lee Johnson 83-3463, 41.7
Ints.	Steve Brown 5-41, 0 TD
Tackles	Avon Riley 147 (80 solo)
QB Sacks	Jesse Baker 5 5

# TEAM STATISTICS

	Hou.	Avg.	opp.	Arg.
Total Yds.	4652	290.8	6155	3847
Rush Yds.	1570	98.1	2814	175.9
Pass Yds.	3082	192.6	3341	208.8
Points	284	17.8	412	25.8

AMERICAN FOOTBALL CONFERENCE

NATIONAL FOOTBALL CONFERENCE

EASTERN DIVISION					EASTERN DIVISION				
Miami	12	1	0	.750	Dallas	10	6	0	.625
"NY Jets	11	5	- 0	688	* N.Y. Giants	10	0	0	625
* New England	11	5	0	688	Washington	1.11	6	0	.625
Indianapolis	5	11	0	315	Philadelphia	7	9	0	.438
Buffalo	2	1-1	- 10	125	St. Louis	5	11	0	.313
CENTRAL DIVISION				CENTRAL DIVISION					
	W	L	T	Pct.		W	L	T	Pct.
Cleveland	-8	8	0	500	Chicago	15	1	0	.938
Cincinnati	- 7	- 12	0	138	Green Bay	15	8	-0	5(11)
Pirtsburgh		10	11	138	Minnesota	-1	-9	0	.4.58
Houston	5	1.1	0	.313	Detroit	-	52	0	138
DEST	EDA	DIVI	ston	_	Tampa Bay	1	La	11	125
H 2.37	W	L	T	Pct.	WEST	TERN	DIVI	SION	
LA Raulers	12		0	75()		W	L	T	Pct.
13			100	100	1.1.0			in.	12000

	W	L	1	Pct.	14.6.5.1	1310N			
LA Rauters	12		0	75()	1	W	L	T	Pct.
Denver	11	5	0	688	L.A. Rams	11	5	- 0	.688
Scattle	8	8	0	500	San Francisco	TO.	- 0	-0	.625
San Diego	-8	.8	0	500	New Orleans	5	11	13	31.5
Kansas City	6	10	0	375	Atlanta	9	12	.0.	250

\* Wild Card for Playoffs

96 Houston Oilers

1151	AL.	STARTING LIVEI
offe	1150	
WB	84	Tim Smith
LT.	-73	Harvey Salem
1.6	64	Mike Munchak
- K.	74	Bruce Matthews
	55	Jim Romano
RG	66	Pat Howell
	62	John Schuhmacher
RT	-0	Dean Steinkuhler
	74	Bruce Matthews
11:	87	Jamie Williams
1115	88	Chris Dressel
WR	82	Herkie Walls
QB	1	Warren Moon
RB	34	Earl Campbell
	.50	Larry Moriarty
Defe	nse	
LE	90	Both Hamini
NT	0	Mike Stensrud
RE	- 5	Jesse Baker
OLB	53	Avon Riley

11.B	50	Robert Abraham
OLB.	52	Robert Brazile
LCB	24	Steve Brown
RCB	20	Willie Tullis
55	25	Keith Bostic
FS	36	Carter Hartwig

ILB 54 Greek Bingham

κ.	1	Florian Kempf
11	6	John James

HONORS Pro Bowl Mike Munchak All-Pro None All-Rookie Warren Moon, Dean Steinkuhler

	Won 3, L Fourib-Centr Head Coach: Hu	al D	ivision		
	Preseason	111.	\$)		
84	at Tampa Bay			1.7	30
8/11	N.Y. JETS			36	17
8 18	NEW ORLEANS			19	31
8/25	at Dallas			24	31
	Regular Seas	on (	3-13)		
9/2	LA RAIDERS	1.	14-24	19.	092
9.9	INDIANAPOLIS	1.	21.35	13.	820
9/16	at San Diego	E.	14-31	52.	266
9/23		1	10-12	45.	248
9/30	NEW ORLEANS	1.	10-27	-13.	108
10/7	at Cincinnati	1.	3-13	13.	637
10/14	at Miami	1.	10-28	54.	435
10/21	SAN FRANCISCO	1.	21-34	39	900
10/28	CINCINNATI	1.	13-51	34.	010
11/4	at Pittsburgh	1.	7.35	-18.	892
11/11	at Kansas City	W	17-16		464
11 18	N.Y. JETS	W	31-20	10.	141
11/25	at Cleveland	L	10.27		077
12.2	PTTTSBURGH	W	23-20*	39.	786
12.9	ar L.A. Rams	1.	16.27		092
12/16		-L.	20-27	.53.	676
* over	time				

	OILERS LEADERS
Rusbing	Larry Mortarty 189-785, 6 TD
Receiving	Tan Smith 69-1141, 4 TD
Passing	Warren Moon 150-259, 3358 yds-
	14 INT, 12 TD
Scoring	Joe Cooper 46, 15 PAT, 11 FG
Punt Ret.	Carl Roaches 26-152, 0 TD
Kick Ret.	Carl Roaches 30-679, 0 TD.
Punting	John James 88-3482, 39.6 avg.
Ints.	Willie Tullis 4-48, 0 TD
Tackles	Robert Abraham 198 (106 solo)
QB Sacks	Jesse Baker 11

# TEAM STATISTICS

	Hou.	Avg.	opp.	Arg.
Total Yds.	1884	305.3	5968	373.0
Rush Yds.	1656	103.5	2789	174.5
Pass Yds.	3228	201.8	3179	198.7
Points	240	15:0	437	27.3

# AMERICAN FOOTBALL CONFERENCE

# NATIONAL FOOTBALL CONFERENCE

EASTERN DIVISION					EASTERN DIVISION				
	W	L	T	PCT.		W	L	T	Pct.
Miami	14	2	D	.875	Washington	11	5	0	.688
New England	9		0	563	NY Giants	- 9.	~	0	565
N.Y. Jets	~	-0	0	.4,38	St. Louis	9	17	0	563
Indiampolis	4	12	0.	250	Dallas	- 0	7	- 11	.563
Buffalo	2.	14	0	125	Philadelphia	6	39	1	106

	W.	L	T	Pct.
Pittsburgh	9	7	-0	563
Cincinnati	15	N	17	500
Cleveland	5	11	0	313
Houston	3	13	33	188

WESTERN DIVISION					
W	L	T	Pct.		
13	3	0	815		
12		.0	750		
EL.	5	0	688		
8	8	0	.500		
-	9	0	138		
	W 13 12 11 8	W         L           13         3           12         1           11         5           8         8	W         L         T           13         3         0           12         4         0           11         5         0           8         8         0		

Pct. 14 L 7 Chicago 10 6 0 625 500 8 54 6 Green Bay 375 10 n Tampa Bay 6 281 Detmit ï 11 1

#### Minnesota 3 13 0 188 WESTERN DIVISION L Pct. W T San Francisco, 15 1 .() 958 L.A. Rams-10 .6 .0 625

138

250

New Orleans 7 9 0 Atlanta 1 12 0

\* Wild Card for Playoffs

96 Houston Ollers

USI	4L	STARTING LINEUI
Offe	nse	
WR	82	Mike Rentro
	81	Steve Bryant
1.3		Doug France
LG.	63	Mike Munchak
C.	58	David Carter
RG	74	Bruce Matthews
RT	73	Harvey Salem
11:	88	Chris Dressel
WR	83	Tim Smith
QB	1.4	Gifford Nielsen (7)
	111	Oliver Luck (6)
RB	34	Earl Campbell
113	30	Larry Moriarry
orTE	89	Mike McCloskey
Defe	nse	
LE		Bob Hamm
NI	72	Brian Sochia
		Mike Stensrud
RE	75	Jesse Baker
OLB	53	Avon Riley
11.15	54	Gregg Bingham
H.B		Robert Alicaham
OLB	52	Robert Brazile
LCB.	24	Steve Brown
	22	Bill Kay
RCB	20	Willie Tullis
1000		And the second sec

SS 25 Keith Bostic FS 36 Carter Hartwig

Horian Kempf John James HONORS Pro Bowl Eart Campbell All-Pro None All-Rookie Steve Brown, Bruce Matthews, Harvey Salem, Brian Sochia

K 4 P 6

	Won 2, L	081 1	1.00		
	Fourth-Centr	al D	irision		
h	lead Coach: Ed I	Siles	16 Gam	es)	
			ley (10)		
	Preseaso		10.0		
8/4	BALTIMORE	1 (to.		0	15
8/13	TAMPA BAY			17	23
8.20	at New Orleans			15	20
8 27	at Dallas			31	
	Regular Sea	son (	2.1.1)		
9/4	GREEN BAY	1.	38-11*	44.	073
9/11	at L.A. Raiders	£	6-20		521
9/18	PITTSBURGH	1.1	28-40	4.4	150
9/25	at Buffalo	1.1	13-30	60.	070
10/2	at Pittsburgh	1.	10.17	56	901
10.9	DENVER	1.	14-26	94.	209
10/16	at Minnesota	1.	14-34	58.	910
10/23	KANSAS CITY	L	10-15*	39	462
10/30	at Cleveland	- 0	19-251	66,	955
11.6	CINCINNATI	L	1-1-55	49	706
11/13	DETROIT	W	27.17	40.	660
11/20	at Cincinnati	1.	10-38	16	375
11/27	at Tampa Bay	1	24-35	-584	625
	MIAMI	L.	17.24	39	434
12/11	CLEVEIAND	w	31-27	29	716
	at Baltimore	1.	10-20		118
over	time				

	OILERS LEADERS
Rushing	Earl Campbell 322-1301, 12 TD
Receiving	Tim Smith 83-1176, 6 TD
Passing	Oliver Luck 217(12), 1375 yds.
	13 INT, 8 TD
Scoring	Florian Kempf 84, 35 PAT, 17 FG
Punt Ret.	Carl Roaches 20-159, 0 TD
Kick Ret.	Steve Brown 31-795, 1 TD
Punting	John James 79-5136, 39.7 avg.
Ints.	Willie Tullis 5:65, 0 TD
Tackles	Gregg Bingham 135 (87 solo)
QB Sacks	Jesse Baker 5.5

# TEAM STATISTICS

	Hou.	Avg.	Opp,	Avg.
Total Yds.	4900	306.2	5632	352.0
Rush Yds.	1998	124.9	2787	171.2
Pass Yds.	2902	181.4	2845	177.8
Points	288	18.0	460	28.8

# AMERICAN FOOTBALL CONFERENCE

NATIONAL FOOTBALL CONFERENCE

EASTERN DIVISION					EASTERN DIVISION				
	W	L	T	PCT.		W	L	T	Pct.
Miami	12	1	0	.750	Washington	11	2	0	875
New England	8	18	0	500	* Dallas	12		0	-51
Buffalo	8	8	0	500	St. Louis	8	-	1	11.55
Baltimore	-	. 9	0	458	Philadelphia	S.	11	0	313
N.Y. Jets	7	33	0	4.58	N.Y Giants	4	12	E	.215

CENTRAL DIVISION					CEN	TRAL	DIVIS	SION	
	W	L	T	Pct.		W	L	T	Pct.
Pinsburgh	10	6	0	625	Detroit	0		II	.563
Cleveland	9	7	0	.563	Green Bay	н	8	0	.500
Cincinnati	7	9	Ð	.138	Chicago	15	H	0	500
Houston	2	14	0	125	Minnesota	8	.8	11	500
		-		_	Tampa Bay	2	1.4	α	125
84/8/6	TEDA	3372/81	CIGAL						

WESI	I E R/V	DIVI	SIUN		the second se			
	W	L	T	Pct.	WESTERA	DIVIS	STON	
L.A. Raiders	12	4	0	750	W	L	T	Pct.
* Scarile	.0	~	0	56.5	San Francisco 10	6	0	625
4 Denver	38	1.1	- 0	563	=1 A Rams 9	-	0	563
San Diego	ō.	131	11	375	New Orleans 8	8	0	5(11)
Kansas City	(ir	10	0	575	Atlanta -	- 9	31	1.58

\* Wild Card for Playoffs

96 Houston Oilers

# USUAL STARTING LINEUP Offense

15-		
WR	80	Harold Bailey
1.2	62	John Schubmacher
LG	68	Ralph Williams
	6.5	Mike Munchak
- C.	58	David Carter
RG	60	Ed Fisher
RT	70	Morris Towns
TE	87	Dave Casper
WR	82	Mike Renfro
	84	Mike Holston
QB.	s	Archie Manning (5)
	1.4	Gifford Nielsen (4)
RB	34	Earl Campbell
1.11	35	Stan Edwards

# Defense

1.15	71	Ken Kennard
NT	67	Mike Stensrud
RE	75	Jesse Baker
OLB.	53	Avon Riley
H.B	54	Gregg Bingham
ILB.	50	Daryl Hunt
OLB.	52	Robert Brazile
LCB	33	J.C. Wilson
RCB	27	Greg Stemrick
55	36	Carter Hartwig
	32	Vernon Perry
18	37	Mike Remfeldi
ĸ	4	Florian Kempt
		and the second se

P 6 John James (5) 18 Chill Parsley (4)

> HONORS Pro Bowl Robert Brazile All-Pro None

7	Won 1, 1 Thirteenth—Ame Conj Head Coach	rica. feren	n Footb ice	ali
	Preseaso			
8/12	NEW ORLEANS			
8/22	N.Y. JETS			16 3
8/28	TAMPA BAY			.21 (
9/1	at Dallas	÷+++		1) 20
	Regular Sec	ison	(1-8)	
9.12	at Cincinnati	- L.	6-27	53.268
9/19	SEATTLE	18	23-21	45.117
11/21	PITTSBURGH	τ.	10-24	42.338
11/28	at New England	11.1	21-29	33,60,
12/5	at N.Y. Giants	.L.	14-17	71.18
12/13	DALLAS	1.	7-37	51.808
12/19	at Philadelphia	1.	14-35	14.119
12/26	CLEVELAND	1.	14-20	\$6.55
1/2	CINCINNATI	1.	27-35	

note: strike-sbortened season

1982

	OILERS LEADERS
Rushing	Earl Campbell 157-538. 2 TD
Receiving	Dave Casper 36-573, 6 TD
Passing	Archie Manning 125-66, 877 yds- 6 INT, 6 TD
Scoring	Dave Casper 36, 6 TD
Punt Ret.	Carl Roaches 19-104, 0 TD
Kick Ret.	Carl Roaches 21-441, 0 TD
Punting	John James 31-1260, 40.6 avg
Ints.	Brazile 1-31; Bingham 1-8; Perry 1-8
Tackles	Daryl Hunt 85 (61 solo)
QB Sacks	Jesse Baker 7.5

# TEAM STATISTICS

	Hon.	Arg.	opp.	Avg.
Total Yds.	2373	263 7	3438	382.0
Rush Yds.	799	88.8	1225	136.1
Pass Yds.	1574	174.9	2213	245.9
Points	136	15.1	245	27.2

# AMERICAN FOOTBALL CONFERENCE

# NATIONAL FOOTBALL CONFERENCE

	W	L	r	PCT.		W	L	T	Pcl.
LA Raiders	в	1	0	.889	Washington	8	1	- ()	889
Miami	171	2	0.	-7H	Dallas	6	× 1	- 0	.007
Cincinnati	100	2	0.	.778	Green Bay	.5		-41	611
Pittsburgh	0	3	-0	667	Minnesota	5		0	550
San Diego	6	3	- 0	.007	Atlanta	5	1	0	550
N.Y. Jets	6	5	- 15	.007	St. Louis	5	-	0.	550
New England	5		11	550	Tampa Bay	5		0	550
Cleveland	11	-5.1	0	.004	Detroit	-¥	5	0	9.64
Buffalo	- 6	5	-0	.104	New Orleans		5	- 10	.4.44
Seattle	1.	÷.	11	-144	N.Y. Giants	-i	5	0	
Kansas City	3	6	0	.333.	San Francisco	3	6	0.	353
Denver	2		0	.222	Chicago	3	14	10	355
Houston	1	8	0.	.111	Philadelphia	3	a.	- 0	4.5
Baltimore	0	8	1	056	L.A. Rams	2	7	0	222

Note: The regular season was reduced from 16 to 9 games due to a 57-day players' strike At the conclusion of the regular season, the NFL conducted a 16-team postseason Super Bowl Tournament. The top eight teams from each conference made the playoffs and were seeded 1.8 based on their records.

96 Houston Ollers

1981

USUAL STARTING LINEUP Offense

offe	nse	
WR	.00	Ken Burrough
1.1	74	Leon Gray
1.G	68	John Schuhmacher
C.	58	David Carter
RG	60	Ed Fisher
RE	76	Morris Towns-
TE	86	Mike Barber
	87	Dave Casper
WR	82	Mike Renfro
	84	Mike Holston
QB	12	Ken Stabler
RB	34	Earl Campbell
FB	45	Tim Wilson
Defe	nse	
1.E	69	Andy Dorns
A	10.0	Adverse Adverse second

	Won 7, 1 Third—Centr Head Coach	ul Di	vision		
	Preseaso	11 (1-	3)		
	PHILADELPHIA			.15	10
	at New Orleans			670	-27
	at Tampa Bay			171	27
8.29	at Dallas			.20	28
	Regular Sec	ison	7.91		
9.6	at LA Rams	11	27.20	03.	198
9.13	at Cleveland	W	9.3	79.	183
9.20	MIAMI	1.	9.20	17	372
9.27	at N.Y. Jets	1.	17-33	50,	309
10.4	CINCINNATI	W	17-10	44.	350
10.11	SEATTLE	-92	35-17	42.	671
10/18	at New England	1.	10-38	60,	474
10/26	at Pittsburgh	1.	13-26	52.	732
11/1	at Cincinnati	L	21-34	54.	736
118	OAKLAND	W	17-16	15.	519
11/15	at Kansas City	1.	10.23	73.	984
11/22	NEW ORLEANS	1.	24-27	19.	581
11.29	ATLANTA	3_	27-51	40,	201
123	CLEVELAND	W	17-13	-14	502
12 13	at San Francisco	1	6-28	55	707
12/20	PITTSBURGH	W	21-20	41.	056

FB	45	Tim Wilson
Defe	nse	
LE	69	Andy Dorns
NT	71	Ken Kennard
RE	65	Elvin Bethea
OLB.	59	Ted Washington
11.15	54	Gregg Bingham
H.B.	50	Daryl Hunt
OLB:	52	Robert Brazile
LCB	53	J.C. Wilson
RCB	27	Greg Stemrick
55	32	Vernon Perry
FS	37	Mike Reinfeldt
v	15	Tool Engle

K 16 Toni Fritsch P 18 Cliff Parsley

HONORS	
Pro Bowl	
Robert Brazile, Earl Campbe	11.
Leon Gray, Carl Roaches	
All-Pro	
Robert Brazile (2nd team)	

	OILERS LEADERS
Rushing	Earl Campbell 361-1376, 10 TD
Receiving	Ken Burrough 40-668. 7 TD
Passing	Ken Stabler 285-165, 1988 yds
	18 INT: 14 TD
Scoring	Toni Fritsch 77, 32 PAT, 15 FG
Punt Ret.	Carl Roaches 39-296, 0 TD
Kick Ret.	Carl Roaches 28-769, 1 TD
Punting	Chiff Parsley 79-3136, 39.7
Ints.	Stemmek 3-94, 0 TD; Hartwig 5-78, 0 TD
Tachles	Gregg Bingham 172 (112 solo)
QB Sacks	Jesse Baker 10

# TEAM STATISTICS

	Hou.	Arg.	opp.	Avg.
Total Yds.	1511	281.9	5726	357.9
Rush Yds.	1734	108.4	2411	150.7
Pass Yds.	2777	175.6	3315	207.2
Points	281	17.6	355	22.2

# AMERICAN FOOTBALL CONFERENCE

# NATIONAL FOOTBALL CONFERENCE

EAST	ERN	DIVIS	SION		E487	ERN	DIVIS	ION	
	W	L	T	PCT.		W	L	T	Pcl.
Miami	11	4	I.	.710	Dallas	12	= 4	0	.750
" N.Y. Jets	10	5	1	656	· Philadelphia	10	6	0	.625
* Buffalo	10	6	0	.625	*NY Giams	9	1.5	0	.563
Baltimore	2	14	0	.125	Washington	8	8	0	.500
New England	.2	14	0	125	Sr. Louis		9	0	.458
CENT	RAL	DIVI	SION		GENT	RAL	DIVIS	ION	
	W	L	T	Pct.		W	L	T	Pel.
Cincinnati	12	4	n.	~51)	Tampa Bay	0	7	0	565
Pittsburgh	8	8	- 0	5(11)	Detroit	8	8	0	500
Houston	1.7	9	0.	.158	Green Bay	8	-8	0	500
Cleveland	5	11	- 15	313	Minnesota	~	0	0	1638
TEET		DIVI	STON		Chicago	It	10	- 0	375
WEST	W	L	T	Pct.	WEST	ERN	DIVE	SION	
San Diego	10	6	0	625		W	L	T	Pct.
Denver	10	Ó.	0	.025	San Francisco	10	- 6	.0	025
Kansas City	9	-	0	563	Atlanta	100	9	1.5	118
Oakland		0	0	158	Los Angeles	ti.	10	0	475
Seattle	ö	10	0	.175	New Orleans		12	11	1.51

\* Wild Card for Playoffs

96 Houston Oilers

-CSL	AL	STARTING LINEUP
offe	nse	
WR	15-1	Billy Johnson
TRANK!	10.00	The second distance of the second sec

or TE	87	Dave Casper
1.1	74	León Gray
LG	64	Bob Young
0	55	Carl Mauck
RG	60	Ed Fisher
RT	76	Morris Towny
TE	86	Mike Barber
WR	82	Mike Renfro
QB	12	Ken Stabler
RB	44	Earl Campbell
FB	15.	Tim Wilson

# Defense

0.15	69	Andy Dorris
NT	71	Ken Kennard
RE	05	Elvin Bethea
DLB.	59	Ted Washington
ILB	56	Art Stringer
	50	Daryl Hum
11.13	54	Gregg Bingham
OLB.	52	Robert Brazile
LCD.	55	J.C. Wilson
RCB	.27	Greg Stemmek
55	32	Vernon Perry
F5	37	Mike Reinfeldt

K 16 Toni Fritsch P 18 Cliff Parsley

	Preseaso	1 12-2	2)	
8.11	TAMPA BAY			.7 .21
8.17	NEW ORLEANS			20 17
8/25	at Dallas			
8/28	BUFFALO.		Link wetter	24 7
	Regular Sea.	son (	11-5)	
9.7	at Pittsburgh	1. <sup>1</sup>	17-31	54.386
9.15	at Cleveland	11	16-7	80.243
9/21	BALTIMORE	W.	21-16	46,421
9/28	at Cincinnati	W	15-10	50,413
10/5	SEATTLE	I.	7-26	46,860
10.12	at Kansas City	1	20-21	75,098
10.19	TAMPA BAY	W	20-14	48,167
10/26	CINCINNATI	W	23-3	49,189
11.2	at Denver	W.	20-16	24,717
11 10	NEW ENGLAND	W	38-34	51.524
11.16	at Chicago	W	10-6	59.390
11/23	at N.Y. Jets	L.	28-31*	52,528
11/30	CLEVELAND	1.	14-17	51.51
12.4	PITTSBURGH	W	6.0	53,960
12:14	at Green Bay	w	22-3	53,201
12/21	MINNESOTA	W	20-16	51,06
	AFC WILD CA	RD	GAME	
12/28	at Oakland	1.	7.27	52,762

HONORS Pro Bowl Robert Brazile, Earl Campbell, Dave Casper, Greg Stemrick All-Pro Robert Brazile, Earl Campbell, Leon Gray, Greg Stemrick All-Rookie Carl Roaches AFC Player of Year Eacl Comphell	Rusbing Receiving Passing Scoring Punt Ret. Kick Ret. Punting Ints. Tackles QB Sacks	Farl Camp Mike Bark Ken Stable 28 INT, 1, Tom Frits Carl Roac Carl Roac Carl Roac Chiff Parsh Jack Tama Gregg Bir Mike Sten	ner 59-7 [2 er 454-293 3 TD ch 83, 26 ] hes 47-38- hes 57-740 ey 67-2720 n 7-100, 0 ugham 212	1954, 13 T , 5 TD 3, 5202 yds 9AT, 19 FC 4, 0 TD 5, 40.7 avg TD (112 solo	
Earl Campbell NFL Off. Player of Year Earl Campbell	Total Yds.	1EAM 3 11ou. 5642	Arg. 352.6	<i>opp.</i> 4612	Av 288

	nou.	Arg.	Opp.	Avg.
Total Yds.	5642	352.6	4612	288.3
Rush Yds.	2635	164.7	1811	113.2
Pass Yds.	3007	187.9	2801	175.1
Points	295	18.4	251	15.7

# AMERICAN FOOTBALL CONFERENCE

NFL Most Valuable Player Earl Campbell

NA	TTONAL FOOTBALL	
	CONFERENCE	

1.00 4.4.5	W	L	T	PCT.
Buffalo	11	5	.0	688
New England	10	6	0	625
Miami	8	8	0	500
Balumore	~	- 17	0	158
NY Jets	4	12	0.	250

ALCONTROLL, DITATION				
	W	L	T	Pcl.
Cleveland	11	5	0	.688
= Houston	H	5	0	688
Pittsburgh	0		0	563
Cincinnati	.6	10	-0	375

# WESTERN DIVISION

	w	L	T	Pcl.	
San Diego	1.1	5	0	.688	
* Oaklarid	11	5	0	688	
Kansas City	8	8	0	500	
Denver	8	8	0	500	
Seattle	- 4.	12	0	,250	

\* Wild Card for Playoffs

EASTERN DIVISION 14 L T Pct. 750 Philadelphia 'n 750 + Dallas 12 11 4 375 Washington TO. 01 ij, St. Louis 5 11  $\mathbf{0}$ 313 NY. Gunts ú 250 ÷.

CEN	CENTRAL DIVISION						
	16/	L	T	Pct.			
Minnesota	- 9	7	0	.563			
Detroit	10	6	Tk.	:625			
Chicago	- 7	9	10	4.58			
Tampa Bay	5	10	1	3.61			
Green Bay	5	10	1	344			

#### WESTERN DIVISION L T Pct. W 750 0 Atlanta 12: 1 Los Angeles 11 4 11 688 San Francisco – 6-New Orleans – 1 10 Ū. 375 15 0 065

<ol> <li>Ken Burrough</li> <li>Leon Gray</li> <li>Conway Hayman</li> <li>Carl Mauck</li> <li>Ed Fisher</li> <li>Morris Towns-</li> </ol>
Conway Hayman Carl Mauck Ed Fisher
5 Carl Mauck ) Ed Fisher
) Ed Fisher
and a second
Morris Towns
Mike Barber
Rich Caster
Dan Pastorini
Earl Campbell
Tim Wilson

J.E	69	Andy Dorris
NT	78	Curley Culp
RE	65	Elvin Bethea
OLB	59	Ted Washington
H.B	51	Gregg Bingham
11.6	56	Art Stringer
	50	Daryl Hunt
OLB	52	Robert Brazile
LCB	33	J.C. Wilson
RCB	27	Greg Stemrick
55	32	Vernon Perry
<b>FS</b>	37	Mike Reinfeldt
К	16	Toni Friisch
P		Cliff Paralcy

H			

Pro Bowl
Elvin Bethea, Robert Brazile,
Earl Campbell, Tom Fritsch.
Leon Gray, Mike Reinfeldt
All-Pro
Elvin Bethea (2nd team), Robert
Brazile, Earl Campbell, Corly Culp
(2nd team), Toni Fritsch, Leon
Gray, Mike Reinfeldt (2nd team)
All-Rookie
Jesse Baker, Vernon Perry
Rookie of Year
Jesse Baker
AFC Player of Year
Earl Campbell
NFL Off. Player of Year
Earl Campbell

NFL Most Valuable Player Earl Campbell

# AMERICAN FOOTBALL CONFERENCE

	Presenso	n (I-	()	
8 2 8 12 8 18 8 24	NY JETS ST LOUIS at Dallas. at New Orleans		Tittotico	.9 7 13 10
	Regular Sca			de les
0/2	at Washington	W	29.27	54.582
	at Pittsburgh	L	7-38	49.729
9.16	KANSAS CITY	w	20-6	45.654
9/23	at Cincinnati	W	30-27=	45.615
9.30	CLEVELAND	W	51-10	48,915
10.7	ST LOUIS	1.	17-24	53,045
10.14	at Baltimore	W	28-16	15.021
	at Seanle	4	14-34	60,705
10/28	N.Y. JETS	W	27.24	45,825
	at Miami	W.	9.6	
LL/LL		w	31-17	18,614
	CINCINNATI	w	12.21	49,829
	at Daflas	W	50-24	64.897
	at Cleveland	1.	7.14	
12 10	PITTSBURGH	W	20-17	55.203
	PHILADELPHIA	L.	20-26	
	AFC WILD C	inn	GAME	
12/23	DENVER	W		18,776
- 30	C DIVISIONAL	PLO	OFF GA	ME
12/29	at San Diego	W	17-14	51,192
	AFC CHAMPIO.	vsni	P GAMI	E
1.6	at Pinsburgh	1.	13-27	50,475
over	inna			

Won 11. Lost 5

	OILERS LEADERS
Rushing	Earl Campbell 368-1697, 19 TD
Receiving	Ken Burrough 10-752, 6 TD
Passing	Dan Pastorini 324-163, 2090 yds 18 INT, 14 TD
Scoring	Farl Campbell 114, 19 TD
Punt Ret.	Richard Ellender 31-203, 0 TD
Kick Ret.	Richard Ellender 24-514, 0 TD
Punting	Cliff Parsley 93-3777, 40.6 avg.
Ints.	Mike Reinfeldt 12-205, 0 TD
Tackles	Gregg Bingham 203 (100 solo)
QB Sacks	Jesse Baker 15.5

# TEAM STATISTICS

	Hou.	Avg.	Opp.	Aig.
Total Yds.	4827	301.7	1990	311.9
Rush Yds.	2571	160.7	2225	139.1
Pass Yds.	2256	141.0	2765	172.8
Points	362	22.6	551	20.7

# NATIONAL FOOTBALL CONFERENCE

EAST	ERN	DIVIS	SION		EAST	CERN	DIVIS	\$10.N	
	W	L	T	PCT.	· · · · · · · · · · · · · · · · · · ·	W	L	T	Pct.
Miami	10	6	- 30	.625	Dallas	11	5	0	.688
New England	4	7	30	563	Philadelphia	11	5	0	.688
N.Y. Jets	8	н	0	.500	Washington	10	0	Ó.	.625
Buttaho	7	9.	0	158	N.Y. Gumts	0	10	0	.375
Baltimore	5	11	0	-313	St. Louis	5	01	0	.313
CENT	RAL	DIVIS	SION	.T	CEN	IRAL	DIVIS	SION	
	W	L	T	Pcl.		W.	L	T	Pcl.
Pittsburgh	12	- 6	()	.750	Tampa Bay	10	- Ó	0	625
*Houston	11	5	\$2	688	* Chicago	10	6	0	.625
Cleveland	9		- 0	563	Minnesota	-	- 9	0	138

Scorin

Cincinnati	4	12	U	.250	Green Bay	5	11	0	315
WES	TERN	DIVI	SION		Detroit	2	14	0	125
	W	L	T	Pct.	WEST	ERN	DIVE	SION	
San Diego	12		-0.	750		W	L	T	Pct.
* Denver	i.i.	6	0.	625	Los Angeles	.9		-0	564
Scattle	- 9	-	11	.503	New Orleans	-8	.8	11	57361
Oakland	9	-	- 0	563	Atlanta	6	10	0	575
Kansas City	7	9	0	.438	San Francisco	1	14	13	125

\* Wild Card for Playoffs

96 Houston Oilers

	14	STARTING LINEUP
Offe	nse	
WR	0.0	Ken Burrough
LT	-3	Greg Sampson
1.G	69	George Beihner
	-0	Conway Hayman
C.	55	Carl Mauck
RG	60	Ed Fisher
RT	70	Conway Hayman
	76	Morris Towns
TE	86	Mike Barber
19/11	10.0	Million Brancher

WR	82	Mike Renfro
	88	Rich Caster
QB	-	Dan Pastorini
RB	.54	Earl Campbell
104	15	Tim Wilson
Defe	1250	

### LE James Young 78 NT Curley Culp Elvin Bethea RE 65 OLB 59 Ted Washington H.B 57 Steve Kiner ILB 51 Gregg Bingham OLB 52 Robert Brazile LCB 19 Willie Alexander 27 Greg Stemrick RCB Bill Currier 88 -26 FS 57 Mike Reinfeldt

K 16 Toni brusch P 18 Cliff Parsley

and commission

25	n	75.7	10	R	£C -	
1.1	UP.	i W	u	£4.	3	

Pro Bowl

Elvin Bethea, Robert Brazile, Farl Campbell, Curley Culp *All-Pro* Elvin Bethea (2nd team), Robert Brazile, Earl Campbell,

Curly Culp (2nd team) All-Rookie Earl Campbell Rookie of Year Earl Campbell

AFC Player of Year Earl Campbell NFL Off. Player of Year Earl Campbell NFL Most Valuable Player Earl Campbell

# AMERICAN FOOTBALL CONFERENCE

EAST	ERN	DIVIS	SION	
	W	L	T	PCT.
New England	TL:	5	0	.688
Miami	11	5	13	688
N.Y. Jets-	8	8	0	500
Buffalo	5	11	0	313
Baltimore	ŝ.	11	0	.314

CEN	TRAL	DIVIS		
	W	L	T	Pcl.
Pinsburgh	-11	2	0	875
Houston	-10	0	0	625
Cleveland	S	.8	0	500
Cincinnati		12	0	.250

WEST	WESTERN DIVISION				
	W	L	T	Pci.	
Denver	10	6	0	.625	
Oakland	- 00		0	563	
Searche	12	7	0	.563	
San Diego	- 9	- 7	0	563	
Kansas City	1	12	0	250	

\* Wild Card for Playoffs

	Won 10, 1			
1.1	Second-Centry			
H	end Coach: 0.4.	Вил	a" Phil	lips
	Preseasor	111-	\$)	
8.5	DENVER			
8.14	PHILADELPHIA			10 28
8:19	at Dallas			27 13
8/20	NEW ORLEANS	1+1001		
	Regular Seas	on (	10-6)	
9/3	at Atlanta	1.	14-20	59,733
9/10	at Kansas City	W	20-17	41,754
9/17	SAN FRANCISCO	W	20-19	49,242
9/24	L.A. RAMS	L	6-10	49,216
10.1	at Cleveland	W.	16-13	73,481
10/8	at Oakland	1	17-21	54,468
10.15	BUFFALO	W	17-10	51,207
10.23	at Pittsburgh	W	20-17	18,021
10.29	at Cincinnati	- L -	13-28	56,346
11.5	CLEVELAND	W	14-10	51.024
11.12	at New England	W	26-23	61,297
11/20	MIAMI	W	35-30	51,874
11/26	CINCINNATI	W		51.331
12.3	PITTSBURGH	L	3-13	55,134
12/10	at New Orleans	W	17-12	65,975
12/17	SAN DIEGO	L.	24-45	52,625
	AFC WILD CA	RD	GAME	
12/23	at Miami	W	17.9	70,036
	FC DIVISIONAL F			
12:31	at New England	W	31-14	61,297
	AFC CHAMPION			
1-	at Pittsburgh	1.	5.34	49,417

	OILERS LEADERS
Rusbing	Earl Campbell 302-1450, 13 11)
Receiving	Ken Burrough 17-624, 2 TD
Passing	Dan Pastorini 368-199, 2475 yds.
	17 INT, 16 TD
Scoring	Earl Campbell 78, 13 TD
Punt Rel.	Ronnie Coleman 16-142, 0 TD
Kick Ret.	Johnnie Dirden 32-780, 0 TD
Punting	Cliff Parsley 91-3544, 38.9 avg.
Ints.	Willie Alexander 5-51, 0 TD
Tackles	Gregg Bingham 223 (109 solo)
QB Sacks	Elvin Bethea 8

# TEAM STATISTICS

		Hou.	Avg.	opp.	Avg.
	Total Yds.	4814	300.9	1911	307.1
	Rush Yds.	2476	154.8	2072	129.5
ļ	Pass Yds.	2338	146.1	2842	177.6
	Points	285	17.7	298	18.6

# NATIONAL FOOTBALL CONFERENCE

0N		E457	ERN	DIVIS	ION	
T	PCT.		W	L	T	Pct.
0	688	Dallas	12	1	0	750
0	.688	* Philadelphia	9	-	0	.563
0	500	Washington	8	×	0	500
0	315	St Lunis	G.	10	0	.375
0	314	N.Y Giants	0	111	11	.575
0N		GEN	CRAL	DIVIS	NON	
in the	100.00				1911	12.4

	W	L	T	Pct.
Minnesota	8	-	1	551
Green Bay	8	-	1	531
Detroit	-	- 5	0.	1.58
Chicago	-	-9	0	1158
Tampa Bay	5	11	11	313

# WESTERN DIVISION

	W	I.	T	Pct.	
Los Angeles	12		- 0	-50	
* Ailania	9		3.3	563	
New Orleans	-	- 9	0	1.58	
San Francisco	2	14	11	1.25	

Wild Carol for Playoffs

1977

USUAL STARTING LINEUP Offense

~,,,~		
WR	00	Ken Burrough
1.1	73	Greg Sampson
LG	64	George Reihner
C	55	Carl Mauck
RG	75	Elbert Drungo
RT	72.	Kevin Hunt
TE	86	Mike Barber
	88	Jimmie Giles
WR	89	Eddie Foster
QB		Dan Pastorini
RB	17	Rounie Coleman
FIX	-15	Tim Wilson
	26	Rob Carpenter

# Defense

1.6	77	James Young
	71	Ken Kennard
NT	78	Curley Culp
RE	65	Elvin Bethea
OLB	59	Ted Washington
U.B.	57	Steve Kiner
ILB.	54	Gregg Bingham
OLB	-52	Robert Brazile
LCB	19	Willie Alexander
RCB.	22	Zeke Moore
-85	48	Bill Currier
TS.	37	Mike Reinfeldt
- 57	100	

K 16 Tony Fritsch P 18 Cliff Parsley

	Preseas	on (2-	1)	
8.8	at Oakland			.0 40
8/14	BALTIMORE			.7 14
8 20	U.HIUAGO			10 14
8 29	SAN FRANCISCO			17 3
93	DALLAS			23 14
9/10	at New Orleans			16 20
	Regular Se	ason (	(8-6)	
9/18	N.Y. IETS	11	20-0	42,181
9/25	at Green Bay	W'	16-10	56.627
10/2	at Miami	1.	7-27	51.973
10/9	PITTSBURGH	W	27-10	51,644
10.16	CLEVELAND	1.	23-24	50,738
10.23	ar Pittsburgh	- C.	10-27	48,517
10/30	at Cincinnati	L.	10:13*	53,194
11/6	CHICAGO	W	47.0	51.177
11/13	at Oakland	L	29.34	54,598
11/20	at Scattle	W	22-10	63,817
11/27	KANSAS CITY	W	34-20	47,701
12/4	DENVER	1.	14-24	51,155
12/11	at Cleveland	W	19-15	46,788
12/18	CINCINNATI	W	21-16	50.924

Won 8, Lost 6

	OILERS LEADERS
	the second contract and second s
Rushing	Ronnie Coleman 185-660, 5 TD
Receiving	Ken Borrough (3-816, 8 TD
Passing	Dan Pastorini 319-169, 1987 yds. 18 INT, 13 TD
Scoring	Tom Fritsch 55, 19 PAT, 12 FG
Punt Ret.	Billy Johnson 35-539, 2 TD
Kick Ret.	Billy Johnson 25-630, 1 TD
Punting	Cliff Parsley 77-3030, 39.3 avg.
Ints.	Mike Reinfeldt 5-78, 0 TD
Tackles	Gregg Bingham 190 (95 solo)
QB Sacks	James Young 7.5

# TEAM STATISTICS

	Hou.	Avg.	Opp.	Arg.
Total Yds.	3864	276.0	3957	282.6
Rush Yds.	1989	142.1	1815	129.6
Pass Yds.	1875	133.9	2142	153.0
Points	299	21.4	230	16.1

AMERICAN FOOTBALL CONFERENCE

# NATIONAL FOOTBALL CONFERENCE

EASTERN DIVISION			
T	Pct.		
0	.85		
31	.643		
11	500		
0	.357		
11	.357		
SION			
T	Pct.		
0	.643		
11	.645		
- 11	129		
0.	.286		
	<b>TSTON</b> <b>T</b> 0 0 0		

WES	TERN			
	W	L	T	Pct.
Denver	12	2	0	.857
* Oakland	11	3	0	780
San Diego	-	7	0	500
Searcle	5	9	0.	357
Kansas City	2	12	0	.145
	2	· · · ·	0	

\* Wild Card for Playoffs

\* Wild Card for Playoffs

San Francisco 5 0

Los Angeles

New Orleans

Atlanta

96 Houston Oilers

WESTERN DIVISION W L T

> 10 1

--0 Pct. 711

500

357

211

0

11

5 11 0

# USUAL STARTING LINEUP Offense

WR	00	Ken Burrough
LT.	- 3	Greg Sampson
	72	Kevin Hunt
LG	711	Conway Hayman
	55	Carl Mauck
RG	ò0	Ed Fisher
RT	75	Elbert Drungo
TE.	82	Mack Alston
WR	84	Billy Johnson
OB	7	Dan Pastorini (12)
	21	John Hadl (4)
2131	47	Ronnie Coleman
FB	11	Fred Willis

# Defense

LE	85	Tody Smith
	68	Al Burton
1.1	78	Curley Culp
RT	65	Elvin Bethea
RE	59	Ted Washington
LLB	57	Steve Kiner
MLB.	54	Gregg Bingham
RI.B	52	Robert Brazile
LCB	19	Willie Alexander
RCH	22	Zeke Moore
-85	37	Milee Reinfeldt
18	38	C.I. Whittington
K	2	Skip Butler

# 7 Dan Pastorini

HONORS Pro Bowl Robert Brazile, Curley Culp All-Pro Robert Brazile

vs	1.001		
vs		1.3	
vs			- 9
		10	1.5
			30
			27
		6	10
)		20	26
Season	(5-9)		
W		45.	911
W	13-3	63,	667
1.	13-14	45,	426
0.6 W		56.	561
W	17-5	51.	041
- L	27-50	33.	327
L	7-27	50,	968
1.	14-38	60.	020
1.	7:21	47.	073
- 6	27-31	59.	574
1.	16-32	17.	947
	20-14	- 11.	039
L	10-13	60,	226
1 L	0-21	52.	437
	W	W 20-14 L 10-13	W 20-14 41, L 10-13 60,

	OILERS LEADERS
Rushing	Ronnie Coleman 171-684, 2 TD
Receiving	Ken Burrough 51-932, 7 TD
Passing	Dan Pastorini 309-167, 1785 yds. 10 INT, 10 TD
Scoring	Skip Butler 72, 24 PAT, 16 FG
Punt Ret.	Billy Johnson 39-397, 0 TD
Kick Ret.	Billy Johnson 26-579, 0 TD
Punting	Dan Pastorini 70-2571, 36.7 avg.
Ints.	C. L. Whittington 5-103, 0 TD
Tackles	Gregg Bingham 191 (100 sole)
QB Sacks	Elvin Bethea 14.5

# TEAM STATISTICS

	Нон.	Avg.	opp.	Avg.
Total Yds.	3570	255.0	3987	284.8
Rush Yds.	1498	107.0	2072	148.0
Pass Yds.	2072	148.0	1915	136.8
Points	222	15.8	273	19.5

# AMERICAN FOOTBALL CONFERENCE

# NATIONAL FOOTBALL CONFERENCE

Pct.

821

500

129

357

L T

2 1

8 0

9. 0

EASTERN DIVISION					EAST	ERN	DIVIS	ION	
	W	L	T	PCT.		W	L	T	Pcl.
Baltimore	11	3	0	.786	Dallas	11	3	0	.786
* New England	11	3	0	.786	* Washington	10	-1	U.	714
Miami	6	8	0	429	St. Louis	10	-4	0	714
N.Y Jets	4	11	11	211	Philadelphia	-	10	()	.286
Buffalo	2	12	- 0	143	N.Y. Giants	÷	11	9	.214
CENT	RAL	DIVIS	SION		CENT	RAL	DIVIS	SION	

CEN	TRAL	CEN	TRAL			
	W	L	T	Pct.		W.
Pittsburgh	10	14	u	710	Minnesota	1)
Cincinnati	10	14.1	0	714	Chicago	1.1
Cleveland	9	5	0	613	Detroit	6
Houston	5	9	0	357	Green Bay	5

WESTERN DIVISION					WESTERN DIVISION				
W	L	T	Pct.		W	L	T	Pct.	
13	1	0	.929	Los Angeles	10	3	1	750	
9	5	6.7	645	San Francisco	8	6	- 10	571	
6	8	0	929	Atlanta	4.1	10	0	.186	
5	9	()	357	New Orleans	a.	40	0	286	
10	14	11	000	Seattle	-2	12	Ð,	145	
	W 13 9 6 5	W         L           13         1           9         5           6         8           5         9	W         L         T           13         1         0           9         5         0           6         8         0           5         9         0	W         L         T         Pct.           13         1         0         929           9         5         0         645           6         8         0         429           5         9         0         357	W         L         T         Pet.           13         1         0         929         Los Angeles           9         5         0         643         San Francisco           6         8         0         429         Atlanta           5         9         10         557         New Orleans	W         L         T         Pet.         W           13         1         0         929         tos Angeles         10           9         5         0         645         San Francesco         8           6         8         0         429         Atlanca         4           5         9         0         357         New Orleans         4	W         L         T         Pct.         W         L           13         1         0         929         Los Angeles         10         5           9         5         0         645         San Francisco         8         6           6         8         0         429         Atlanta         10         10           5         9         0         357         New Orleans         4         10	W         L         T         Pet.         W         L         T           13         1         0         929         tos Angeles         10         5         1           9         5         0         645         San Francisco         8         6         0         0         0         0         5         1         0         0         0         5         1         0         0         0         5         9         0         357         New Orleans         4         10         0 </td	

\* Wild Card for Playoffs

96 Houston Oilers

ffe	nse	
WR	00	Ken Burrough
LT	75	Greg Sampson
1.6	61	Ron Saul
C	55	Carl Mauck
RG	60	Ed Fisher
RT	75	Elbert Drungo
TE	82	Mack Alston
WR		Billy Johnson
QB	7	Dan Pastorini
RB	17	Romie Coleman
FB	.30	Don Hardeman
Defe	nse	
LE	85	Tody Smith
LT	78	Curley Culo
RT	65	Elvin Bethca
RE	50	Ted Washington
LLB	57	Steve Kiner
MLB	51	Gregg Bingham
RLB	52	Robert Brazile
LCB.	19	Willie Alexander
RCB	22	Zeke Moore
-88	29	Willie Germany
1/5	48	Bob Atkins
	38	C.I. Whittington
ĸ	2	Skip Butler
p.	-	Dan Pastorini

	Won 10,			
	Third-Centr			
н	cad Coach: 0.A.	"Bui	n" Phil	lips
	Preseaso	n 63-	3)	
89	at New Orleans			13 7
8 16	WASHINGTON			24 12
8.23	at Denver			21 .27
8.30	DALLAS			11 1
9.8	BALTIMORE			21 20
9:13	at Chicago			
	Regular Sea	son (	10-4)	
9.21	at New England	W	7-0	51,212
9.28	SAN DIEGO	11	53-17	37.602
10.5	CINCINNATI	1.	19-21	15.321
	at Cleveland	W	+0-10	49,984
10/19	WASHINGTON	W	13-10	51,911
10.26	DETROIT	W	24-8	50,084
11/2	at Kansas City	W	17-13	65,149
11.9	at Pittsburgh	1.	17.24	49,460
11.16		W	20-19	51.755
11/24	PITTSBURGH	1.	9-32	51,851
11.30	at Cincinnati	L.	19.23	59.57
12.7	at San Francisco	W	27-13	
12/14	at Oakland	W	27-26	
12:21	CLEVELAND	W	21-10	17.031

Rookie of Year Robert Brazile ZEAM STATISTICS	14	Rushing Receiving Passing Scoring Punt Ret. Kick Ret. Punting Ints. Tackles QB Sacks		
---	----	---	--	--

	Hou.	Avg.	Opp.	Arg.
Total Yds.	3937	281.2	9137	295.5
Rush Yds.	2068	147.7	1680	120.0
Pass Yds.	1869	133.5	2457	175.5
Points	293	20.9	226	16.1

AMERICAN FOOTBALL CONFERENCE

NATIONAL FOOTBALL CONFERENCE

EAST	ERN	DIVI	SION		E457	ERA	DIVIS	NON	
	W.	L	T	PCT.		W	L	T	T Pct.
Baltimore	10	4	0	.714	St. Louis	11	3	0	780
Miami	10	4	0	.714	= Dallas	10	4	0	714
Buffalo	ж	6	0	571	Washington	8	6	0	571
New England	4	1.1	0	.214:	NY Giants	5	13	11	357
N.Y. Jets	4	-11	10	211	Philadelphia		10	.0	.286
CENT	RAL	DIVL	SION		CENT	RAL	DIVIS	SION	_
	W	L	T	Pct.		W	L	T	Pcl.
Pittsburgh	12	2	.0	857	Minnesota	12	2	1)	857
" Cincinnati	11	- ð -	11	780	Detrent	-	-	0.	.5(0)
Houston	10	- 14	- 61	-14	Chicago		10	0	286
Cleveland	3	-11	0	211	Green Bay		. ru	15	.286
WEST	ERN	DIVL	STON		WEST	ERN	DIVIS	SION	
	W	L	T	Pct.		W	L	T	Pct.
Oakland	11	3	0	786	Los Angeles	12	g	()	857
Denver	0	. 8	0	129	San Francisco	5	17	11	45-
Kansas City	5	9	0	357	Atlanta	16.1	10	0	286
San Diego	2	1.2	0	145	New Orleans	2.1	1.2	0	143

\* Wild Card for Playoffs

96 Houston Oilers

ł

USUAL STARTING LINEUP Offense Ken Burrough WR 100 T.F 73 Greg Sampson LG 01 Harris Jones Ron Saul did C Sid Smith 53 Fred Hoaglin RG. **óB** Brian Goodman 75 Elbert Drungo-RT Mack Alston 82 TE WR 20 Billy Parks Dan Pastorim (10) QB IO. Lynn Dickey (4) Vic Washington RB 14 Fred Willis 44 FB 34 Willie Rodgers Defense 85 Tody Smith LE LT. 78 Curley Culp RT 65 Elvin Bethea 76 Al Cowlings RE 51 Duane Benson 54 Gregg Bingham 11.8 MI.B 57 Steve Kiner R

1.15	59	Ted Washington
.11	19	Willie Alexander
B	22	Zeke Moore
55	25	Al Johnson
f/S	115	Bob Atkins
ĸ	2	Skip Builer
$\mathbf{p}$	1	David Beverly

10 111

> HONORS Pro Bowl Elvin Bethea Coach of Year Sid Gillman

	Preseaso	n (3-)	0	
13	N.Y. GIANTS			16 7
3/9	at Washington			48 3
8/17	at Dallas		01110110	13 19
\$/26	ATLANTA			6 10
4/31	CHICAGO	mitoral	posticotti à	37 20
)	NEW ORLEANS		เกมเหล่	16 24
	Regular Sei	ison (	7-7)	
0/15	SAN DIEGO	W	21-14	25,317
22	at Cleveland	1	7-20	58.988
0/29	KANSAS CITY	t.	7.17	28,538
10/6	PITTSBURGH	L.	7-15	30,045
10.13	at Minnesota	1.	10-51	18,000
10.20	ST. LOUIS	t-	27-31	26.371
10/27	at Cincinnati	W.	31-21	55,43
11/3	at N.Y. Jets	W	27,22	17,248
11/10	at Buffalo	W	21-9	79.225
11/17	CINCINNATI	W	20-3	14,05
11/24	DALLAS	1.	0-10	
12/1	at Pittsburgh	W	13-10	91,195
12/8	at Denver	L	14-38	
12/15	CLEVELAND	W	28-24	33,299

Won 7, Lost 7

	OILERS LEADERS
Rushing	Willie Rodgers 122-113, 5 TD
Receiving	Ken Burrough 36-192, 2 TD
Passing	Dan Pastorini 247-140, 1571 yds
	10 INT, 10 TD
Scoring	Skip Butler 56, 29 PAT, 9 FG
Punt Ret.	Billy Johnson 30-309, 0 TD
Kick Rel.	Billy Johnson 29-785, 0 TD
Punting	David Beverly 79-3100, 39-2 avg
Ints.	Bob Atkins 6-85, 0 TD
Tackles	Gregg Bingham 206 (128 solo)
QB Sacks	Ted Washington 11

# TEAM STATISTICS

	Hou.	Avg.	opp.	Arg.
Total Yds.	3338	238.1	1425	316.1
Rush Yds.	1361	97.2	2050	146.4
Pass Yds.	1977	141.2	2376	169.6
Points	236	16.9	282	20.1

# AMERICAN FOOTBALL CONFERENCE

# NATIONAL FOOTBALL CONFERENCE

W L

10 1

- 6 14 11

4 WESTERN DIVISION W L T Pct.

> 10 -A 0

10 0

Minnesota

Detroit

Green Bay

Chicago

Lus Angeles

T Pct.

Đ.

11

714

500

129

286

714

.129

357

214

EASTERN DIVISION				EAST	ERN	DIVIS	TON		
	W	L	T	PCT.		W	L	T	Pct.
Miami	11	4	0	786	St. Louis	10	1	0	714
= Bullalo	9	5	0	0.13	= Washington	10	- A	11	.714
New England	9.	-	0	500	Dallas	8	6	- 0	.571
NY Jers	14	-	.0	5(14)	Philadelphia		-	30	.500
Baltumere	2	12	.0	.115	* N.Y. Giants	<u>, 1</u>	12	30	.143
		nna			CENI		nivis	NON	

€EN.	LATE TO			
	W	L	T	Pct.
Pittsburgh	10	3	1	750
Cincinnati			.0	500
Houston -		-	0	.500
Cleveland		10	D.	.286

1.1.11.14	APR 8 45	222510	
W	L	T	Pct.
12	2	.0	857
-	- Ô	- 1	536
5	.48	()	357
5	-0	0	357
	12 5	W         L           12         2           5         0	$\begin{array}{cccccccccccccccccccccccccccccccccccc$

San Francisco D. 8 0 11 New Orleans 9 11 0 4 Atlanta \* Wild Card for Playoffs

\*Wild Card for Playoffs

1973

USUAL STARTING LINEUP Offense

WR	0.0	Ken Burrough
1.T	66	Tom Funchess
LG	69	Solomon Freeton
C	57	Sam Gruncisco
RG	60	Al Jenkins
RT	75	Elbert Drungo
	6,5	Levert Carr
TE	82	Mack Alston
WR	20	Billy Parks
QB	~	Dan Pastorini (10)
	10	Lynn Dickey (4)
RB	36	Bob Gresham
FB	4.4	Fred Willis

# Defense

LE	70	Tody Smith
1.T	76	Al Cowlings
RT	78	John Matuszak
RE	65	Elvin Bethea
LLB	85	Floyd Rice
	55	Ralph Gindrich
MLB	54	Gregg Bingham
RI.B	56	Guy Roberts
LCB.	22	Zeke Moore
RCB	19	Willie Alexander
SS	37	Jeff Severson
FS	48	Bob Atkins
	27	Jóc Blahak

### K 2 Skip Butler 2 Skip Buller Dan Pastorini $\mathbf{p}$

HONORS Pro Bowl Elvin Bethea All-Rookie Gregg Bingham, John Matuszak

	Won 1, 1 Fourth-Cent	al D	ivision		
Her	nd Coach: Bill Pa Sid Gi		on (5 G n (9 G		
	Preseaso	11 (2-	1)		
8/3	N.Y. JETS			15	-16
8/11	CHICAGO				- 34
8/18	at Green Bay			1.4	- 53
8/23	DALLAS			.27	-24
9/1	BALTIMORE			20	- 9
9.9	at New Orleans			10	16
	Regular Sea	son (	1-13)		
9.16	at N.Y. Giants	1.	14-54	57	979
9/23	at Cincinnati	1.	10-24		824
9/30	PITTSBURGH	L	7.36	39	331
10/7	L.A. RAMS	L	26-31	34	874
10/14	DENVER	1.	20-48	32	801
10/21	at Cleveland	1.1	13-42	61	146
10/28	at Chicago	U.	11-35	43	755
11/4	at Baltimore	W	31-27	52	707
11/11	CLEVELAND	L.	13-23	37	280
11/18	at Kansas City	1.1	14-39	68.	444
11.25	NEW ENGLAND	D	11-32	27	344
12.2	OAKLAND	L.	0-17		801
12.9	at Pittsburgh	1	7.33		004
12:16	CINCINNATI	1	21-27		955

	OILERS LEADERS
Rushing	Fred Willis 171:579, 4 FD
Receiving	Fred Willis 57-571, 1 TD
Passing	Dan Pastorini 290-154, 1482 yds. 17 INT, 5 TD
Scoring	Skip Buffer 66, 15 PAT, 21 FG
Punt Ret.	Jeff Severson 16-126, 0 TD
Kick Ret.	Bob Gresham 27-723, 1 TD
Punting	Skip Butler 36-1344, 37.3 avg
Ints.	G. Roberts 4-55, 0 TD, Severson 4-24, 0 TD
QB Sacks	Elvin Bethea 17

# TEAM STATISTICS

	Hou.	Arg.	Opp.	Avg.
Total Yds.	3307	236.2	4647	331.9
Rush Yds.	1388	99.1	2410	172.1
Pass Yds.	1919	137.1	2237	159.8
Points	199	14.2	447	31.9

# AMERICAN FOOTBALL CONFERENCE

NATIONAL FOOTBALL CONFERENCE

EAST	ERN	DIVI	SION		E457	ERN	DIVI	SION	
	W	L	T	PCT.		W	L	T	Pcl.
Miami	12	2	0	.857	Dallas	100	- 4	(1	.714
Buffalo	.0	5	.0	643	"Washington	10	18	10	214
New England	5	9	0	357	Philadelphia	5	*	4	393
Baltimore	÷.,	10	- 0.	286	St Luuis		9	T	321
N.Y. Jets	4	10	300	.286	"NY Gamts	2	11	t	179
CENT	RAL	DIVI	SION		CENT	RAL	DIVIS	SION	
	W	L	T	Pct.		W	L	r	Pct.
Cincinnati	10	1.0	0	-11	Minnesora	12	2	11	857
* Pittsburgh	110		11	714	Detroit	6	-	1	161
Cleveland	-	5	2	571	Green Bay	÷ 4		4	429
Houston	1	1.5	0	1*0.	Chicago	5	11	3)	211
WEST	ERN	DIVI	SION	1 m m	WEST	ERN	DIVIS	SION	
	W	L	T	Pct.		W	L	T	Pct.
Oakland	-9	1	1	.679	Los Angeles	12	2	Ű.	857
Denver	1	5	2	571	Atlanta	- 9	5	0	043
Kansas City	7.	5	0	571	New Orleans	5	.0	0	457
San Diego	2	11	1	179	San Francisco	5	- 12	0	557

\* Wild Card for Playous

'96 Houston Oilers

# USUAL STARTING LINEUP Offense 18

WR	18	Charlie Joiner
	87	Dave Smith
LT	66	Tom Funchess
LG	60	Tom Regner
С.	51	Calvin Huni
RG	64	Bon Saul
RT	63	Levert Carr
TE	89	Alvin Reed
WK	00	Ken Burrough
QB	-	Dan Pastorini
RH	18	Paul Robinson
FB	11.1	Fred Willis
	50	Hoyle Granger

# Defense

1

LF.	79	Par Holmes
LT	78	Mike Tilleman
RT	73	Leo Brooks
RE	65	Elvin Bethea
LLB	85	Floyd Rice
MLB	5.1	Ron Pritchard
	52	Garland Boyette
RI.B.	59	Phil Croyle
	90	George Webster
LCB	19	Willie Alexander
RCB	33	Bermy Johnson
\$5	29	Ken Houston
FS	25	John Charles

K.,	- 4	Skip bunce
P.	-	Dan Pastorim

# HONORS. Pro Boul Elvin Bethea, Ken Houston All-Pro Elvin Bethea All-Rookie Guy Murdock

	Won 1, 1 Fourth—Centr Mend Coach: B	al D	ivision	
	Preseason	12-3-	1)	
8/5	at Dallas			24 25
9/10	at Chicago			17 20
8/19	GREEN BAY			20 3
8/24	ST. LOUIS			43 24
2/4	at Minnesota			14 20
9.10	NEW ORLEANS			14 1
	Regular Sea	son (	1-13)	
71.9	at Denver	L	17-50	51,650
0.24	at Miami	L	15-54	77,82
10.1	N.Y. JETS	w	26-20	51.32
10.9	OAKLAND	1	0.34	51.378
10.15	at Pittsburgh	1.	7-24	12,929
10/22	CLEVELAND	T.	17-23	
10:29	at Cincinnati	1.	7.30	59,409
11.5	ar Cleveland	3.	0-20	61,98
11/12	PHILADELPHIA	- T	17-18	
11.19	GREEN BAY	.1.	10-23	11,75
11/26	at San Diego	1.	20-34	46,28
12.3	at Atlanta	L	10-20	58,850
12 10	PITTSBURGH	1.	3-9	
12/17	CINCINNATI	1.	17.61	32, 18

	OILERS LEADERS	
Rushing	Fred Willis 134-461, 0 TD	
Receiving	Fred Willis 45-297, 2 TD	
Passing	Dan Pastorini 299-144, 1"11 yds	
	11 INT, 7 TD	
Scoring	Skip Buder 51, 12 PA1, 16 FG	
Punt Rel.	Ken Houston 25-148, 0 TD	
Kick Ret.	Willie Rodgers 17-335, 0 TD	
Punting	Dan Pastorini 82-3381, 11.2 avg.	
Ints.	Atkins 2-37, 0 TD: Charles 2-6, 0 (1)	
<b>OB</b> Sacks	Mike Tilleman 12	

# TEAM STATISTICS

	Hou.	Avg.	opp.	Arg.
Total Yds.	3191	227.9	4734	338.1
Rush Yds.	1518	108.4	2591	185.1
Pass Yds.	1673	119.5	21-13	153.1
Points	164	11.7	380	27.1

# AMERICAN FOOTBALL CONFERENCE

# NATIONAL FOOTBALL CONFERENCE

EASTERN DIVISION				EASTERN DIVISION					
	W/	L	T	PCT.		H'	L	T	Pct.
Miami	11	Ď	0	1.000.	Washington	11	3	0	786
N.Y. Jets	1	-	0	500	= Dallas	10	-40	0	714
Baltimore	5	0	0	357	N.Y GEIIIIS	8	6	0	571
Buffaio		- 9		324	St. Louis	4	- 9	1	.321
New England	3	11	0	.214	Philadelphia	2	11	1 -	179
CENT	72.47	DIVI	SION	-	CEN	TRAL	DIVIS	SION	
6. A. A. A. A.	W	T	T	Pcl.		W	L	T	Pct.

CENTRAL DIVISION					
	W	L	T	Pcl.	
Pittsburgh	11	3	0	786	
* Cleveland	10	4	0	-11	
Cincinnali	8	6	0	571	
Houston	1	13	0	071	

WESTERN DIVISION					
		W	L	T	Pct.
	Oakland	101	3	1	~50
	Kansas City	8	- Ó	- 0	571
	Denver	5	9	TT.	357
	San Diego	1	.0		.321

71.410 4 fireen flay 607 1 Detroit 15 Minnesota -0 500 Chicago 1 51 ł 321 WESTERN DIVISION W L T Pct.

San Francisco	8	5	1	.607
Allanta	-	~	0	.500
Los Angeles	Ó.	-	1	101
New Orleans	2	11	1	179

\* Wild Card for Playoffs

96 Houston Ollers

1071

それをやちち

5

j 1 ì ) ) 1111

1/51	14.6	STARTING LINEUP
offe	mse	
		Jun Beirne
UT	74	Gene Ferguson
LG		Bob Young
.C	76	Walt Suggs
	62	Jerry Sturm
RG	75	Elbert Drungo
RT		Sam Walton
TE		Alvin Reed
	83	Willie Frazier
WR	18	Charlie Joiner
QB		Dan Pastorini (T)
	12	Charley Johnson (5)
R15	35	Wondy Campbell
TB.	39	Robert Holmes
	34	Joe Dawkins
Defe	nse	
LE	79	Pat Holmes
LT	-18	Mike Tilleman
RT	82	Ron Billingsley
RE	65	Elvin Bethea
LLB	.90	George Webster
MLB	52	Garland Boyette
RLD	58	Ron Pritchard
LCB	22	Zeke Moore
0.00	1.75	WEILING ALL THE TOTAL

Willie Alexander

Berroy Johnson

Ken Houston

John Charles

Mark Moseley

Dan Pastorini HONORS Pro Bowl Elvin Bethea, Ken Houston All-Pro Ken Houston

RCB. 19

> 85 29

PS 25

> K 11

p

35

	Won 4, Lost Third—Centr Head Coach:	al D	ivision	
	Preseaso	m (4-	3)	
131	L.A. Rams (Canto	n. OE	1)	6 17
3/9	N.Y. GIANTS			.35 6
514	at St. Louis			14 16
3/21	PHILADELPHIA			.21 17
3.26	DALLAS			20 28
2/-1	CHICAGO			.37 17
12	at New Orleans			.24 17
	Regular Sea	son (	4.9.1)	
19	at Cleveland	1	0-31	75.387
26	KANSAS CITY	E.	16-20	
0/3	NEW ORLEANS	T	13-15	
01.0	at Washington	1.	13.22	54.011
0.17	DETROIT	E.	7-31	15,885
0/24	at Pittsburgh	L.	16-23	
0.31	CINCINNATT	W	10-6	37,947
1/7	at New England	L	20-28	
1/14	at Oakland	L	21-+1	54,705
1/21	at Cincinnati	1.	13-28	59,300
1.28	CLEVELAND	1.	24-57	37,921
	PITTSBURGH	18	29.3	37.778
2/5			20-14	
2/5 2/12	at Buffalo	W	20-14	28,107

	OHLERS LEADERS	
Rushing	Robert Holmes 112-325, a TD	
Receiving	Jim Berne 38-550, 1 TD	
Passing	Dan Pastorini 270-127, 1702 yds 21 INT, 7 TD	
Scoring	Mark Moseley 73, 25 PAT, 16 FG	
Punt Ret.	Linzy Cole 14-107, 0 TD	
Kick Ret.	Linzy Cole 32-834, 0 TD	
Punting	Dan Pastorini 75-3014, 40.6 avg	
Ints.	Ken Houston 9-220, 4 TD	
QB Sacks	Elvin Bethea 13	

# TEAM STATISTICS

	Hou.	Avg.	Opp.	Avg.
Total Yds.	3515	251.1	3795	271.1
Rush Yds.	1106	79.0	1723	123.1
Pass Yds.	2409	172.1	2072	148.0
Points	251	17.9	330	23.6

# AMERICAN FOOTBALL CONFERENCE

# NATIONAL FOOTBALL CONFERENCE

EAST	ERN	DIVI	SION		EAST	ERN	DIVIS	SION	
	W	L	T	PCT.		W	L	T	Pct.
Miami	10	3	1.	769	Dallas	11	5	()	.786
* Baltimore	10	-4	0	714	* Washington	0	1	T	.692
New England	Ġ	8	0	429	Philadelphia	6	-	1	962
N.Y. Jets	.6	8	0	129	St. Louis	1	37	T	508
Buffalo	1	13	0	.071	N/Y Giants	- E	10	0	286
CENT	RAL	DIVI	SION		CENT	RAL	DIVIS	SION	
	W.	L	T	Pct.		W.	L	T	Pct.
Cleveland	9	5	0	613	Minnesota	11	3	11	786
Pittsburgh	0	16	0	429	Detroit	-	6		538
Houston	4	- 9	)	.308	Chicago	6	8	0	+29
Cincinnati	1	10	0	.286	Green Bay	1	N	2	.333
WEST	ERN	DIVE	SION		WEST	ERN	DIVIS	SION	
	ŧV.	L	T	Pct.		W.	L	T	Pct.
Kansas City	10	3	1	.769	San Francisco	- 6	5	0	643
Oakland	8	4	2	.667	Los Angeles	.8	5	1	615
San Diego	- Ø.	8	0	.129	Atlanta	1.5	6	1	538
Denver	э.	0	1	.308	New Orleans	4	8	2	333

\* Wild Card for Playoffs

96 Houston Oilers

88889

9

ò 9 ì ï ī

### USUAL STARTING LINEUP Offense WR 18 Charlie Joiner 81 Dm Beirne Ω1 70 Walt Suggs LG 62 Ken Gray Ċ 50 Bobby Maples -5 Elbert Drungo RG 78 Glen Ray Hines RT Alvin Reed TE 89

WR

a

QB	12	Charley Johnson (10)
	17	Jerry Rhome (4)
RI	24	Mike Richardson
	35	Woody Campbell
1:13	34	Joe Dawkins
	32	Hoyle Granger
Defe	nse	
LE	$\neg \eta$	Par Holmes
LT	74	Willie Parker
RT	71	Tom Domres
RE	65	Elvin Bethca
LLB	56	Olen Underwood
	90.	George Webster

23 Jerry LeVias

M1.14	51	Garland Boyette
RLB	58	Ron Pritchard
LCB.	-13	Leroy Mitchell
RCB	2.2	Zeke Moore
35	29	Ken Houston
1.S	11	Johnny Peacock

### Ŕ. 2 Roy Gerela Spike Jones p H

HONORS Pro Bowl Ken Houston, Zeke Moore All-Pro

None

	Won 3, Lost 1 Fourth-Centre				
	Head Coach: W	ally	Lemm		
	Presensor	10-	1)		
8	CHICAGO		· ·	13	23
	NEW ORLEANS			10	19
22	MINNESOTA			1.0	14
	DALLAS			37	21
5	at L.A. Rams			4	20
	at Philadelphia (M	iami,	FL:	27	7
	Regular Sease	m G	-10-1)		
20	at Pittsburgh	W	19-7	- 15	5,48
27	MIAMI	L.	10.20	- 39	840
0/4	at Cincinnati	W	20-13	-55	094
0/11	BALTIMORE	1	20-24	-48	050
0.18	PITTSBURGH	1.	3.7	42	799
0/25	at San Diego	1	31-31	- 11	127
1/1	at St. Louis	1.	0-14	-47	911
1/8	at Kansas City	1.	9.24	49	810
1/15	SAN FRANCISCO	1.	20.30	-13	0.40
11/22	at Cleveland	L.	14-28	74	723
11.29	DENVER	W	31-21	35	733
127	CLEVELAND	- K -	10-21	50	528
12/13	CINCINNATI	1.	20-30	34	435
12/20	at Dallas	L	10-52	50	504

	OILERS LEADERS
Rushing	Joe Dawkins 124-517, 2 TD
Receiving	Alvin Reed (7-604, 2 TD
Passing	Charles Johnson 281-144, 1652 yds 12 INT, 7 TD
Scoring	Roy Gerela 77, 25 PAT, 18 FG
Punt Ret.	Jerry LeVias 25-213, 0 TD
Kick Ret.	Jerry LeVias 26-598, 0 TD
Punting	Spike Jones 84-3559, 12-1 avg.
Ints.	Zeke Moore 6-85, 0 TD
QB Sacks	Elvin Bethea 9.5

# TEAM STATISTICS

	Hou.	Avg.	opp.	Arg.
Total Yds.	1062	296.1	-1398	314.1
Rush Yds.	1556	111.1	1793	128.1
Pass Yds.	2506	197.7	2605	186.1
Points	217	15.5	352	25.1

# AMERICAN FOOTBALL CONFERENCE

# NATIONAL FOOTBALL CONFERENCE

						-			
EAS	TERN	DIVIS	SION		EASTERN DIVISION				
	₩	L	T	PCT.		W	L	T	Pct.
Baltimure	11	2	1	.846	Dallas	10	4	0	711
Miami	10	4	- 65	.714	N.Y. Giants	43	5	- 13	643
NY lets	4	10	0	286	Sr. Louis	8	5	1	615
Buffalo	5	10	1	231	Washington	6	*	53	.129
Boston Patri	015 2	12	- 0	103	Philadelphia	3	10	1	.231
CEN	TRAL	DIVE	SION		CEN	RAL	DIVIS	SION	
	W	L	T	Pct.		W	L	T	Pct.
Cincionati	8	6	0	571	Minnesota	12	.2	0	:85
Charland	-	-	0	500	* Detroit	10	1	11	.714

Cleveland			· O.	-100	
Pittsburgh	5	-9	-0.	.157	
Houston	3	10	1	.231	
WES	TERN	DIVE	SION		
	W	L	T	Pct.	
Oakland	8	1	2	.667	
Kansas City	- <b>T</b>	5	2	583	
San Diego	5	Ġ.		.455	

8 r

San Francisco	10	3	- 11
Los Angeles	- 41		1
Atlanta	4	S	- 2
New Orleans	<u>a</u>	11	1

10 1 U. 714

6 8 0 .129

ò. 34 Đ. +129

WESTERN DIVISION W L T Pct. 769 692 335

151

Wild Card for Playoffs

Denver

5

\* Wild Card for Playoffs

Detroit

Chicago

Green Bay

96 Houston Ollers

385

d.			10	60				
1/51	AL	STARTING LINEUP	19	Won 6, Los	16 7	lad 2	_	_
offe			5	econd-Eastern	Divi	sion (A		
WR	.81	Jim Beime		Head Coach;	wally	Lemm		
LT	76	Walt Suggs	Q	Preseas				
	-60	a constant a sur Marrier	8/2	BUFFALO				7
C	50	Bobby Maples	8/15	BALTIMORE			.29	33
RG	66	Sonny Bishop	8/22	CHICAGO			19	0.7
RT	78	Glen Ray Hines	8/28	DALLAS				1.4
TE	89	Alvin Reed	2/6	at New Orleans			-30	11
WR	-86	Mac Haik		Regular See	ison (	5-6-2)		
	-23	Jerry LeVias	9/14	at Oakland	L	17-21	-19,	301
QB	11	Pete Beathard	9/24	at Buffalo	W.	17-3	40.	146
RB	36	Roy Hopkins	9/28	MIAMI	W	22-10	11.	086
153	32	Hoyle Granger	10/5	BUFFALO	W	28-14		485
			10/12	at Kansas City	1.	0-24		805
Defe			10/19	at New York		17-26		841
LE		Par Holmes	10/26	DENVER	W	24.21		398
LT	70	Carel Stith	11/2	at Boston	1.	0-24		006
	71		11/9	CINCINNATI		51-31		298
RT		Tom Domres	11/23	at Denver at Miami		20.20		002
RE		Elvin Bethea	11/27			32-7		281
LLB	90	George Webster	12/6	NEW YORK	L	26-34		065 923
MLB	52	Garland Boyerte	12/14	BOSTON	W	27.23		
RLB	50	Olen Underwood	1				22.	215
LCB	20	Miller Farr	1.000	AFL PLAY				
RCB	22	Zeke Moore	12/21	at Oakland	4.	7-56	5,5,	539
-58	-29	Ken Houston						
FS.	35	W.K. Hicks						
	4.8	Johnny Peacock						
ĸ	4	Roy Gerela						
P	5	Roy Gerela						

HONORS AFL All-Star Game Jim Bierne, Elvin Bethea, Garland Boyette, Miller Farr, Glen Ray Hines, Ken Houston, Jerry LeVias, Zeke Moore, Alvin Reed, George Webster All-AFL Miller Farr, Alvin Reed, George Webster

Cincionati

25 Ode Burrell

	OILERS LEADERS
Rushing	Hoyle Granger 186-730, 3 111
Receiving	Alvin Reed 51-664, 2 TD
Passing	Pete Beathard 370-180, 2455 vds
	21 INT, 10 TD
Scoring	Roy Gerela 86, 29 PAT, 19 FG
Punt Ret.	Jerry LeVias 35-292, 0 TD
Kick Ret.	Jerry LeVias 38-940, 0 TD
Punting	Roy Gerela 41-1656, 40.4
Ints.	Miller Farr 6-48. 0 TD

# TEAM STATISTICS

	Hou.	Arg.	Opp,	Arg.
Total Yds.	4531	323.6	3773	269.5
Rush Yds.	1706	121.9	1556	111.1
Pass Yds.	2825	201.8	2217	158.4
Points	278	19.9	279	19.9

1

408

# AMERICAN FOOTBALL LEAGUE

	EAST	ERN DIVISION		
	W	L	T	Pct.
N.Y. Jets	10	4	0	714
Houston	6	6	2	500
Boston Patriots	4	10.	0	.286
Buffalo	4	10	n	280
Miami	3	10	r	-251
	WEST	ERN DIVISION		
	W	L	T	Pct.
Oakland	12	1	T.	923
Kansas City	11	3	0	786
San Diego	8	0	0	571

# DIVISIONAL PLAYOFFS

Kansas City 13, N.Y JETS 6; OAKLAND 56, Houston

9

AFL CHAMPIONSHIP

Kansas City 17, OAKLAND 7

96 Houston Oilers

# USUAL STARTING LINEUP Offense

)ffe	nse	
WR	81	Jim Beirne
LT	76	Walt Suggs
LG	-60	Tom Regner
$C_{-}$	50	Bobby Maples
RG	66	Sonny Bishop
RT	78	Glen Ray Hines
TE	89	Alvin Reed
WR	86	Mac Halk
QB	11	Pete Beathard (7)
	10	Don Trull (1)
RB	42	Std Blanks
	35	Woody Campbell
FB-	32	Hoyle Granger

# Defense

LE	79	Pat Holmes
LT	74	Willie Parker
RT	72	George Rice
RE	65	Elvin Bethea
LLB	90	George Webster
MLB	52	Garland Boyette
RI.B	56	Olen Underwood
LCB	20	Miller Parr
RCB	41	Larry Carwell
SS	29	Ken Houston
FS.	35	W.K. Hicks
ĸ	15	Wayne Walker

ĸ	15	Wayne Walker
	67	John Wittenborn
P	63	Jun Norton

# HONORS

AFL All-Star Game Sonny Bishop, Garland Boyette, Miller Farr, Hoyle Granger, Glen Ray Hines, Pat Holmes, Ken Houston, Bobby Maples, Alvin Reed, Walt Suggs, George Webster All-Pro

Miller Farr, Alvin Reed. Walt Suggs, George Webster

	Preseaso	11 (1-1	0	
8/1	WASHINGTON _	1	A CLOSER DOM	.9 3
8/12	N.Y. JETS			28 14
8/18	NEW ORLEANS			24 .23
8/23	Buffalo (Tulsa, O.	K)	11001100	37 7
8/31				
	Regular Sea	ison (	(7-7)	
9.2	KANSAS CITY	1.	21-26	15,083
9.14	at Miami	W	24-10	40,067
9/21	at San Diego	1.	14-30	46,217
9/29	OAKLAND	E.	15-24	46,098
10.6	MIAMI	1.	7-24	36,109
10/15	at Boston	W	16-0	32,502
10.20	NEW YORK	1.	14-20	
10.27	at Buffalo	W	30-7	34.339
11/5	at Cincinnati	W	2747	24.012
11/10	at New York	I.	T-26	00, 242
11/17	DENVER	W	38-17	36,075
11.28	at Kansas City	1.	10.24	48,493
12/7	BUTTALO	W	35-6	34,110
12.15	BOSTON	W	15-17	34,198

Won 7, Lost 7

		OILERS LEADERS
	Rushing	Hoyle Granger 202-848, TD
	Receiving	Alvin Reed 10-7-17, 5 TD
	Passing	Pete Beathard 223-105, 1559 vds. 16 INT, 7 TD
	Scoring	Wayne Walker 50, 26 PAT, 8 FG
	Punt Ret.	Sid Blanks 22-179, 0 TD
	Kick Ret.	Zeke Moore 52-787, 0 TD
8	Punting	JimNorton 73-3008, 41.2 avg.
	Ints.	Ken Houston 5-160, 2 TD

# TEAM STATISTICS

	Hon.	Avg.	opp.	Arg.
Total Yds.	4352	310.9	3375	241.1
Rush Yds.	1804	128.9	1704	121.7
Pass Yds.	2548	182.0	1671	119.4
Points	303	21.6	248	17.7

# AMERICAN FOOTBALL LEAGUE

	EASTERN DIVISION						
	W.	L	T	Pct.			
N.Y. Jets	11	4	0	786			
Houston	7	7	0	.500			
Miami	5	-14	1	385			
Hoston Patriots		131	0	286			
Buffalo	1.	12	k	-077			

	WESTERN DIVISION			
	W	L	T	Pct.
Oakland	12	2	- 10	851
Kansas City	12	2	.0	857
San Diego	0	5	41	.043
Denver	5	2	0	357
Cincinnati	.5	11	0	-211

# WESTERN DIVISION PLAYOFF

OAKLAND 41, Kansas City 6

AFL CHAMPIONSHIP N.Y. JETS 27, Oakland 23

96 Houston Oilers

-		
USI	AL	STARTING LINEUP
offe	nse	
WR	28	Charles Frazier
LT	76	
LG	61	Bob Talamini
C	50	Bobby Maples
RG		Sonny Bishop
RT		
TE	89	Alvin Reed.
WR	25	Ode Burrell
QB	11	Pete Beathard
RB	35	Woody Campbell
FB	32	Hoyle Granger
Defe	nse	
LE	70	PatHolmes
LT	74	Willie Parker
RT	72	George Rice
RE	75	Don Floyd
1.1.13	90	George Webster
MLB	52	Garland Boyette
RIB	-56	Olen Underwood
LCB.	20	Miller Face
RCB	33	W.K. Hicks
- 88	29	Ken Houston
TS.	43	Jim Norton

κ.	0.1	John Wittenborn	
in	1.4	March 1.	

Jim Norton

Rookie of Year George Webster

	Won 9, Los First–Eastern Head Coach:	Divis	ion (Al	
	Preseas	on 10-	43	
8.5	KANSAS CITY			9 34
8/12	at Oakland			7 24
8.26	N.Y. Jets (Charle	otic. NO	3	7 13
9/2	DALLAS			17 30
	Regular See	ison (	9-1-1)	
9.9	KANSAS CITY	L	20-25	28,003
9/17	at Buffalo	31	20.3	11.334
9/24	at San Diego	- 1C	3-13	36.032
10.1	DENVER	W	10-6	21,798
10.15	at New York	T	28-28	62,729
10/22	at Kansas City	w		16,365
10.29	BUFFALO	W		
11.5	at Boston	1.		19,422
11/12	at Denver	W	20-18	30.392
11.26	BOSTON	w	27-6	28,014
12/3	MIAMI	W	17-14	20,979
12:10	OAKLAND	1.	7-19	36.375
12.16	SAN DIEGO	W	24-17	19.870
12/23	at Miami	W	#1-10	25,981
	AFL CHAMPIO	NSHI.	PGAM	£1
12.51	at Oakland	1.	-10	53,350

	-		
HONORS AFL All-Star Game Woody Campbell, Miller Farr, Uoyle Granger, Pat Holmes, Jim Norton, Walt Suggs, Bob Talamini, George Webster All-AFL Miller Farr, Hoyle Granger, Pat Holmes, Walt Suggs, Bob Talamini, George Webster	Rushing Receiving Passing Scoring Punt Ret. Yunting Ints.	OILERS LEADERS Hoyle Granger 256-1194, 6 TD Hoyle Granger 31-400, 3 TD Petc Beathard 231-94, 1114 yds 14 INI, 9 TD John Whitenborn 72, 30 PAL, 14 FG Larry Carwell 9:154, 0 TD Zelex Moore 14-405, 1 TD Jint Norton 71-3025, 42.6 Miller Farr 10-264, 3 TD	

# TEAM STATISTICS

	Hou.	Avg.	Opp.	Avg.
Total Yds.	3503	250.2	1055	289.6
Rush Yds.	2122	151.6	1637	116.9
Pass Yds.	1381	98.6	2118	172.7
Points	258	18.1	100	La h

# AMERICAN FOOTBALL LEAGUE

	EAST	RN DIVISION		
	W/	L	T	Pct.
Houston	9	4	1	.692
N.Y. Jets	8	5	1	.015
Buffalo	1	10	0	.286
Miami	4	10	0	286
Boston Patriois	E	.10	i.	231
	WEST	RN DIVISION		
	14'	L	T	Pct.
Oakland	1.5	1	0	929
Kansas City	42	5.	0	613
San Diego	8	\$		615
Denver	1	11		214

AFL CHAMPIONSHIP OAKLAND III. Houston

96 Houston Oilers

#### USUAL STARTING LINEUP Offense WR 28 Charles Frazier

1.7	70	Walt Suggs
1.6	61	Bob Talamini
£.,	50	Bobby Maples
RG	66	Sonny Bishop
RT	78	Glen Ray Hines
TE	81	Bob McLeod
	<b>HN</b>	Bob Poole
W/R	87	Charlie Hennigan
QB	10	George Blanda
RB	25	Ode Burrel
	112	Sid Illanks
TB:	16.8	Charles Tolar

#### Defense

LE.	80	Gary Cutsurger
1.7	79	Par Holmes
RT	-99	Ernie Ladd
RE	~5	Don Floyd
LLB	84	Johnny Baker
MLB	31	Doug Cline
	51	Ron Caveness
RLB	54	John Meyer
LCB	34	Theo Viltz
RCB	33	W K Hicks
58	27	Fred Glick
FS	43	Jim Norton
ĸ	16	George Blanda
- J×	43	1m Norton

Four	Won 3, 1 th (Tied)—East Head Coach:	ern D	ivision		FL)
	Presense				
8/12	OAKLAND	currenter in		-20	17
8 13	N.Y. Jets (Birmin				16
8/20	Buffalo (Little Ro				28
8.27	at Kansas City			.20	-51
	Regular Sec	ison (	3-11)		
9.3	DENVER	W	45-7	30	156
9/10	OAKLAND	W	31-0	51	763
9/18	at New York	1.	13-52	51	681
9/25	at Buffalo	- L.	20-27	42	526
10/2	at Denver	L.	58-40	27	203
10/16		W	2.1.0	30	823
10/25		L	13-20	23	175
10/30	at Kansas City	L.	23-18	31	676
11.6	at Oakland	L.	25-38	34	102
11.15		1.	21-27	23	426
11/20		L.	20-42	27	312
12.4	SAN DIEGO	1	22-28		569
12:11	BOSTON	L.	14-38	17	100
12:18	at Miami	1.	28-29	20	0.15

HONORS AFL All-Star Game Charlie Frazier, W.K. Hicks, Bob Talamini All-AFL Bob Talamini	Rusbing Receiving Passing Scoring Punt Ret. Kick Ret. Punting	OILERS LEADERS Ode Burrell 122-406.0 TD Charles Frazier 57-1129, 12 TD George Blanda 271-122, 1764 yils 21 INT, 17 TD George Blanda 87, 39 PAT, 16 FG Ode Burrell 8-76, 0 TD Bobby Jancik 34-875, 0 TD Bobby Jancik 34-875, 0 TD Jim Norton 69-2908, 42,2 avg.
BOD Talamini	Ints.	Norton 4-125, 0 TD: Glick 4-47, 0 TD

#### TEAM STATISTICS

	Hou.	Avg.	Opp.	Arg.
Total Yds.	1112	315.1	4995	356.8
Rush Yds.	1515	108.2	1833	130.9
Pass Yds.	2897	206.9	3162	225.9
Points	3.35	25.9	396	28.3

#### AMERICAN FOOTBALL LEAGUE

	E4577	RN DIVISION		
	W.	L	T	Pct.
Buffalo	.0	4	1	092
Boston Patriots	8	-1	2	677
N.Y. Jefs	0	Ğ	.2	\$06
Houston	à	11	3.1	21)
Miami	3	(1)	0	
	WEST	ERN DIVISION		
	W	L	T	Pcl
Kauisas City	11	2	1	8.40
Oakland	8	5.	1	(14
San Diego	-	6	1	5.50
Denver	4	TO	0	.280

AFL CHAMPIONSHIP Kansas City 31, BUFFALO 7

96 Houston Oilers

1965

-		
1/51	44.	STARTING LINEUP
offe	mse	
WR		Charles Frazier
1.1		Walt Suggs
1.G	:61	Bob Talamini
C.	-55	John Frongillo
	56	Wayne Frazier
RG	66	Sonny Bishop
81	73	Norm Evans
TE	83	Willie Frazier
WR.	87	Charlie Hennigan
QB	10	George Blanda
RB	25	Ode Burrel
FB	4.4	Charles Tolar
Defe	nse	
LE	80	Gary Cursinger
1.7	64	Bud McFadin
	70	Scott Appleton
RT	82	Ed Husmann
RI	75	Don Floyd
LLB	.84	Johnny Baker
	50	Bobby Maples

	Won 4, Fourth—Eastern ad Coach: Hug	1 Divi	sion (A		
	Preseas	011 15-	())		
87	N.Y. Jets (Alexan			21 1	ò.
814	at Buffalo			29	+
8/21	BOSTON			27	6
8 28	Denver (San Ant	onio. 3	CX3	25	3
24	San Diego (Little				0
	Regular See	ason (	1-10)		
9.12	NEW YORK	W	27.21	52.68	0
9.19	BOSTON	W	31-10	32.44	
9/26	at Oakland	L	17-21		
10/3	at San Diego	1.	14-51	28,19	
10/17	at Denver	1.	17-28	32,49	
10/24	KANSAS CITY	W	38-36	34.67	
10/31		W	19-17		
11/7	OAKLAND	£.	21-33	45,72	9
11/14	DENVER	1.	21-31		
11/21	at New York	1.	14-11		
11/28	at Kansas City	L.	21-52	16.45	7
12/5	BUFFALO	ť.	18-29		
12/12	SAN DIEGO	L	26.37	34.12	
12.18	at Boston.	d.	14-12	11,50	

K	16	George Blanda
6	13	Jun Norton
		HONORS
1	4FL	All-Star Game
	Ode	Burrell, Charlie
H	enni	gan, Bob Talamini

Doug Chine

Jim Norton

Fred Glick

Bobby Jancik

Danny Brabham

Tony Banfield W.K. Hicks

MLB 31

RLB 85

LCB 40

RCB 33

55 93 FS 27

23

All-AFL Willie Frazier, Bob Talamini

### Rushing Passing

Scoring Punt Ret. Kick Ret. Punting Ints.

OILERS LEADERS Ode Burrell 130-528, 3 TD Receiving Ode Burrell 55-650, 4 TD George Blanda 942-186, 2542 yds. 30 INT: 20 TD George Blanda 61, 28 PAT, 11 FG Bobby Jancik 12-85, 0 TD Bobby Jancik 18-450, 0 TD Jim Norton 84-5"11 44.2 avg. & K Hicks 9-150, 0 TD

#### TEAM STATISTICS

	Hou.	Avg.	Opp.	Avg.
Total Yds.	3988	281.9	5153	368.1
Rush Yds.	1175	83.9	2683	191.6
Pass Yds.	2813	200.9	2470	176.1
Points	298	21.3	429	30.6

#### AMERICAN FOOTBALL LEAGUE

	E4ST	ERN DIVISION		
	W	L	T	Pct
Buffalo	10	3	1	769
N.Y. Jets	5	8	1	.584
Boston Patriots	4	8	2	344
Houston	-1	113	0	286
	WEST	ERN DIVISION		
	W.	L	T	Pct.
San Diego	-9	2	4	.818
Oakland	8	÷.	1	615
Kansas City	-7	5		581
Denver		10		286

AFL CHAMPIONSHIP Huffalo 23, SAN DIEGO 0

96 Houston Oilers

2000 8 5

#### USUAL STARTING LINEUP Offense

1.1 *	48.00.00	
WR.	28	Charles Frazier
1.3	76	Walt Suggs
LG	61	Bob Talammi
0	68	Tom Goode
RG	67	John Wittenborn
RT	66	Sonny Bishop
TE	88	Willard Dewyeall
	83	Willie Frazier
WR	87	Charlie Hennigan
QB	16	George Blanda
RB	12	Sid Blanks
FB	49	Charles Tolar

#### Defense

LE	70	Scott Appleton
	142	Ed Husmann
1.1	64	Bud McFadin
RT	82	Ed Husmann
	70	Scort Appleton
RE	75	Don Floyd
13.8	85	Danny Brabham
	51	Doug Cline
MLB	51	Doug Cline
	9.5	Larry Onesti
RLB	84	Johnny Baker
LCB.	10.00	Pete Jaquess
RCB	23	Bobby Jancik
55	35	W.K. Hicks
FS	27	Fred Glick

K 16 George Blanda
 P 43 Jim Norton

HONORS AFL AIL-Star Game Sid Blanks, Fred Glick. Charlie Hennigan, Pete-Jacquess, Bob Talamini All-AFL Fred Glick, Charlie Hennigan, Bob Talamini

Rookie of Year

	Presense	m (1	11		
0.5	at Boston			38	- 7
8.15	San Diego (Little	Rock.	AR)	36	44
8/20	DENVER				32
8/29	Oakland (Las Ve)	sas. NV	0	.20	34
9.3	KANSAS CITY				27
	Regular Sec	ison (	i-10)		
9/12	at San Diego		21-27	22.	632
9.19	OAKLAND	W	42-28	26.	482
9/27	at Denver	W	38-17	22	651
10/4	at Kansas City	1	7-28	22	729
10/11	BUFFALO	1.	17-18	-26	218
10/17	at New York	1.	21-24	- 32	840
10/25	SAN DIEGO	-L.	17.20	21	671
11/1	at Buffalo	1.	10-2-1	40	119
11/6	at Boston	1.	24.25	- 28	161
11/15	at Oakland	- L	10.20	16	375
11/22	KANSAS CITY	1.	19.28	17	782
11/29	BOSTON	L	17:34	- 17	,560
12/13	NEW YORK	11	33-17	16	225
12.20	DENVER	11	34.15	15	839

Won 4, Lost 10

Rushing Receiving	OILERS LEADERS Sid Blanks 145-756, 6 TD Charles Hennigan 101-1561, 8 TD	
Passing	George Blanda 505-262, 3282 yds 27 INT, 17 TD	
Scoring Punt Ret. Kick Ret.	George Blanda 76, 58 PAT, 13 FG Bobby Jancik, 14-220, 1 TD Ode Burrell 17-949, 1 TD	
Punting Ints.	Jim Norton 54-2273, 42.1 avg. Pete Jaquess 8-141, 1 TD.	

#### TEAM STATISTICS

	Hou	Arg.	Opp.	Avg.
Total Yds.	4874	348.1	5241	374.4
Rush Yds.	1347	96.2	1961	140.1
Pass Yds.	3527	251.9	3280	234.3
Points	310	22.1	355	25.4

#### AMERICAN FOOTBALL LEAGUE

	EASTI	RN DIVISION		
	W	L	T	Pcl.
Buffato	12	2	0	857
Boston Patriots	10	3	1	.769
NY Jets	5	.8	1	.385
Houston	4	10	0	.286
	WEST	ERN DIVISION		
	W	L	T	Pct.
San Diego	35	5	1	615
Kansas City		7	0	5(4)
Oakland	5		2	417
Denver		11	1	154

AFL CHAMPIONSHIP BL/FFALO 20, San Diego 7

96 Houston Oilers

1963

1/51	/4.E	STARTING LINEUP		Won 6.	Lost	8	
Offe	nse		1 3	Third-Eastern	Divis	sion (A)	FL)
WR	88	Willard Dewycall	1.01	Head Coach: Fi	rank '	"Pop" 1	ry
1.T	76	Walt Suggs	1000	Preseas	on B-	21	
1.6	-61	Boh Talamini	8/3	at Denver			10 27
C.	52	Bob Schmidt	8.9	N.Y. Jets (Shreve	port. L	Ai	17 0
RG	65	Hogan Wharton	8/14	Boston (Lowell,	MA)		.21 20
RT	.77	Rich Michael	8/22	SAN DIEGO			
TE	81	Bob McLeod	8.31	Kansas City (Wic	hita, K	S)	23 17
WR	87	Charlie Hennigan	1.2	Regular Se	ason	(6-8)	
QB.	16	George Blanda	97	OAKLAND	L	13-24	24.749
RB	20	Billy Cannon	9.14	DENVER	W	20-14	23,147
FB	44	Charles Totar	9/22	at New York	L	17-24	9,336
			9.28	at Buffalo	W	51-20	32,340
Defe	ner		10.6	at Kansas City	4.	7-28	27,801
LE	80	Gary Cotsinger	10 13	at Denver	W	33-24	24,087
LT		Dudly Meredith	10.20	BUFFALO	W	28-14	23,948
RT	82	Ed Husmann	10/27	KANSAS CITY	W	28-7	26.331
RE	25	Don Floyd	11/10	at Boston NEW YORK	W	3-15	31.185
LLB	31	Doug Cline	12/1	at San Diego	I.	51-27 0-27	23,615
MLB	33	Gene Babb	12/8	BOSTON	E.	28-16	23.042
RLB	30	Mike Dukes	12/15	SAN DIEGO	L	14-20	18,540
LCB	40		12/22	at Oakland	i.	19.52	17,401
RCB		Tony Banfield	1.000				V.C.M.
	23	Bobby Jancik					
.55 F5	-15	Jim Norton					
1.5	21	Fred Glick					
ĸ	16	George Blanda					
P	0.3	Jim Norton					

HONORS AFL All-Star Game Tony Banfield, George Blanda, Fred Glick, Charlie Hennigan, Ed Husmann, Rich Michael, Jim Norton, Bob Schmidt, Bob Talamini All-AFL	Rushing Receiving Passing Scoring Punt Ret. Kick Ret. Punting Ints.	OILERS LEADERS Charles Tolar 194-659, 3 TD Charles Henrigan 61-1051, 10 TD George Blanda 423-224, 3005 yds 25 INT, 24 TD George Blanda 64, 37 PAT, 9 FG Bobby Jancik 13-145, 0 TD Bobby Jancik 13-145, 0 TD Bobby Jancik 45-1515, 0 TD Jim Norton 65-2792, 43 0 avg. Fred Glick 12-180, 1 TD	
Tony Banfield, Fred Glick			

Fony Banfield, Fred Glick, Bob Talamini

#### TEAM STATISTICS

	Hou.	Arg.	Opp.	Avg.
Total Yds.	+432	316.6	4316	308.3
Rush Yds.	1210	86.4	1710	122.1
Pass Yds.	3222	230.1	2606	186.1
Points	302	215.6	372	26.6

#### AMERICAN FOOTBALL LEAGLE

	EASTI	ERN DIVISION		
	W	1.	T	Pct.
Boston Patriots	7	0	T	538
Buffalo	-	6	1	5.38
Houston	0	8	0	.429
N.Y. Jets	5	8	1	-385
	WEST	ERN DIVISION		
	W	L	T	Pct.
San Diego	11	4	11	786
Dakland	10		Ú.	714
Kansas City	5	17	2	417
Denver	2	11	1.	151

EASTERN DIVISION PLAYOFF Boston Patriots 26, BUFFALO 8 AFL CHAMPIONSHIP SAN DIEGO 51, Boston Patriots 10

96 Houston Oilers

84

8:10

8/18

8/23 8.31

0.0

0/24 10/2

0/16

10/14

10/21 10/28

11.04

11/11

11/18

11/25

12.2

12/15

129

Won 11, Lost 3 First-Eastern Division (AFL)

Head Coach: Frank "Pop" Ivy

Preseason (4-1)

Ū,

W 12-17

W 17-14

L.

-6

W

W

W

w 34-17

W

W 44-10

11

AFL CHAMPIONSHIP GAME

**OILERS LEADERS** 

W 56-17

Regular Season (11-3) at Buffalo W 28-.

.33 17

> 34 31

28-23

21-54

10-20

7.51

14-6

28-20

21-17 33-27 W

52-17

17-20\* 37,981

10

21

31,236

\$2,276

26,350

20.650

34,496 31,750

29,017

11,000

35.250

28.235

50,650

27,400

8.167

28,061

N.Y. TITANS

at Boston

BUFFALO

DALLAS

at Dallas

BOSTON

DENVER

12/25 DALLAS

+ overtime

NEW YORK

at Denver

at Oakland

SAN DIEGO

OAKLAND

at New York

at San Diego

Denver (Atlanta, GA) ...

Dallas (Miami, FL) ...

#### USUAL STARTING LINEUP Offense WR 88 Willard Dewycall

W IS	100	whiard bewyean
LT	70	Al Jamison
LG.	-61	Bob Talamini
- C	52	Bob Schmidt
RG	63	Hogan Wharton
RT	77	Rich Michael
TE	81	Bob McLeod
W'R	87	Charlie Hennigan
QB.	16	George Blanda
RB	20	Billy Cannon
FB	-44	Charles Tolar

#### Defense

LE	80	Gary Cutsinger	
LT	78	Ed Culpepper	
KT	82	Ed Husmann	
RE	75	Don Floyd	
LLB	31	Doug Cline	
MLB	55	Gene Babb	
REB	30	Mike Dukes	
LCB	40	Tony Banfield	
RCB	11	Mark Johnston	
	23	Bobby Jancik	
SS.	43.	Jim Norton	
FS-	27	Fred Glick	
ĸ	16	George Illanda	

P 13 lim Norton

#### HONORS

#### AFL All-Star Game

Tony Banfield, George Blanda. Scoring Willard Dewyeall, Don Floyd, Fred Glick, Charlie Hennigan. Kick Ret. Ed Husmann, Al Jamison, Rich Michael, lim Norton. Bob Schmidt, Bob Talamini, Charlie Tolar All-AFL Tony Banfield, Don Floyd, Charlie Hennigan,

Ed Husmann, Al Jamison, **Bob** Talamini

Rushing Charles Tolar 244-1012. 7 TD Receiving Charles Hennigan 54-867, 8 TD Passing George Blanda 418-197, 2810 vds. 42 INT, 27 TD George Blanda S1, 48 PAT, 11 FG Bobby Jancik 14-164, 0 TD Punt Ret. Bobby Jancik 24-726, 0 TD Punting fimNorton 55-2298, 11.7 avg. lim Norton 8-75, 0 TD Ints.

#### TEAM STATISTICS

	Hou.	Avg.	Opp.	Arg.	
Total Yds.	4971	455.1	4130	295.0	
Rush Yds.	1742	124.4	1569	112.1	
Pass Yds.	3229	230.6	2561	182.9	
Points	387	27.6	270	19.3	

#### AMERICAN FOOTBALL LEAGUE

	EASTE	RN DIVISION		
	H.	L	T	Pct.
Houston	11	3	0	786
Boston Patriots	.9.		Ŧ	.692
Buffalo	1.4	6	T	538
N Y Titans	5	-9	4.6	357
	WEST	ERN DIVISION		
	W/	L	T	Pcl.
Dallas Texans	n in	3	0	780
Denvei	7	T	0	500
San Diego		10	11	280
Oakland	1.1	13	0	.071

AFL CHAMPIONSHIP

Dallas Texans 20, HOUSTON 17 (OT)

96 Houston Oilers

USI	TAL	STARTING LINEUP
offe	mse	
WR	89	Bill Gröman
I.T.	70	Al famison
LG	61	Bob Talamini
C	52	Bob Schmidt
RG	63	Hogan Wharton
		Rich Michael
TE	86	John White
	81	Bob McLeoit
WR	87	Charlie Hennigan
QB	16	George Blanda
RB	20	Billy Cannon
FB	-11	Charles Tolar
Defe	nse	
LE	80	Dalva Allen
1.7	79	Orville Trask
RT	82	Ed Husmann
ROE	75	Don Floyd
LLB	31	Doug Cline
MLB	50	Dennii Morris
RLB	30	Mike Dukes
LCB	40	Tony Banfield
RCB	11	Mark Johnston
-55	13	Jim Norton
FS	27	Ered Glick
ĸ	16	George Blanda
P	15	Jim Norton

First-Eastern	Divis	fied 1 ion (Al	(1)
d Coach: Lou ]	Rymki	11 (5 G	ames)
at San Diego	eminine		14 27
N.Y. Titans (Gre	enville,	, SC)	30 20
Denver (Mobile,	AL)		12 20
Regular Sea	son (1	0-3-1)	
OAKLAND	W	55-0	16,231
at San Diego	L	24-54	29,210
at Dallas	1.	21-26	28,000
BUFFALO	L.	12.22	22,761
at Boston	1	31-31	15,070
DALLAS	W	38-7	21.237
at Buffalo	W	28-10	23,228
at Denver	W	55-13	11,564
BOSTON	W/	27-15	35.649
NEW YORK	W/	19-13	33,428
DENVER	W	15-14	27,864
SAN DIEGO	W	33-13	37,854
at New York	W/	18-21	9,962
at Oakland	W/	47-16	1,821
AFL CHAMPIC	INSIL	PGAM	e
			29,556
at San Diego	W		
	Wally Presents at San Diego (Hono) San Diego (Hono) N.Y. Titians (Gre Denver (Mobile, Regular Sea OAKIAND at San Diego at Dallas BUFEALO at Boston DALLAS at Boffalo at Boston DALLAS at Boffalo at Denver BOSTON NEW YORK DENVER SAN DIEGO at New York at Oakland AFL CHAMPTO	Wally Lema Presenson (5- at San Diego (Honolulu, H San Diego (Honolulu, H San Diego (Honolulu, H San Diego (Honolulu, H Regular Season (1 OAKLAND W at San Diego L at Dalias L BUFFALO L at Dalias K BUFFALO L at Boffalo W at Buffalo W at DaltAS W At Buffalo W at Cakland W at Cakland W	at San Diego I, 24-54 at Dalfas L 21-26 BUFFALO I. 12-22 at Boston T 51-31 DALLAS W 38-7 at Buffalo W 28-16 at Denver W 55-13 BOSTON W 27-15 NEW YORK W 49-15 DENVER W 45-14 SAN DIEGO W 33-13 at New York W 48-21 at Oakland W 47-16 AFL CHAMPIONSHIP GAMI

OILERS LEADERS

HONORS AFL All-Star Game Tony Banfield, George Blanda, Billy Cannon, Don Floyd, Fred Glick, Charlie Hennigan, Ed Husmann, AlJanison, Mark Johnston, Bob McLeod, Dennit Morris, Bob Schmidt, Charlie Tolat All-AFL	Rusbing Receiving Passing Scoring Punt Ret. Kick Ret. Punting Ints.	Billy Cannon 200-948, 6 TD Charles Hennigan 82-1746, 12 TD George Blanda 362-187, 3330 yds. 22 INT, 36 TD George Blanda 112, 64 PAT. 16 FG Billy Cannon 9-70, 0 TD Billy Cannon 18-439, 0 TD Jim Norton 48-1952, 40.7 Jim Norton 48-1952, 40.7
Tony Banfield, George Blanda, Billy Cannon, Don Floyd, Bill Groman, Charlie Hennigan, Al Jamison		TEAM STATISTICS
AFL Player of Year George Blanda	Total Vde	Hon. Avg. Opp. Avg.

All-AFL by Banfield, George Blanda, Billy moon, Don Floyd, Bill Groman. Charlie Hennigan, Al Jamison AFL Player of Year George Blanda AFL Coach of Year Wally Lemm		TEAM :	STATIS	TICS		
	Total Yds. Rush Yds. Pass Yds. Points	Hon. 6288 1896 4392 513	Avg. 149.1 135.4 313.7 36.6	0pp. 4025 1634 2391 242	Avg. 287.6 116.7 170.8 17.3	

1.44	ERIC	5 M/ 1	600	780.0	1. 11	1. 10 . 10	CHIE!

	EAST	ERN DIVISION		
	W	L	T	Pet
Houston	10	3	1	.765
Boston Patrious	.0	3	1	.692
N.Y. Titans	7	7	.0	500
Buffalo	6	в	0	.425
	WEST	ERN DIVISION		
	W	L	T	Pct
San Diego	12	2	0	857
Dallas Texans	6	8	()	.125
Denver	- 3	(1	0	210
Oakland	2	12	10	143

AFL CHAMPIONSHIP HOUSTON 10, SAN DIEGO 3

96 Houston Oilers

#### USUAL STARTING LINEUP Offense

WR	89	Bill Groman
LT.	70	Al Jamison
LG	61	Bob Talamini
C	57	George Beloni
	53	Hugh Puts
RG	63	Hogan Wharton
RT	77	Rich Michael
TE	82	John Carson
	86	John White
WR	87	Charlie Hennigan
OB	16	George Blanda
RB.	.20	Billy Cannon
FB	.32	Dave Smith

#### Defense

1.15	80	Dalva Allen
LT.	79	Orville Trask
RT	-1	Jerry Helluin
	74	George Shirkey
RE	75	Don Floyd
LLB	51	Doug Cline
MLB	50	Dennit Morris
RLB	-30	Mike Dukes
LCB	4.5	hm Norton
RCB	4.1	Mark Johnston
-55	47	Hobby Gordon
	34	Charles Kendall
FS.	24	Julian Spence

K.	10	George	Bianda
p -	12	Charles	Milstead

#### HONORS AFL All-Star Game

None was played All-AFL Al Jamison, Mark Johnston, Dave Smith

	Preseaso	n (2-3	()	
8/6	Dallas (Tulsa, OK	)		10 27
8/13	at L.A. Chargers			
8/20	DENVER			12 3
8/20	N.Y. Titans (Mob)	ile, AL	lastronettoi	50 14
9/12	at Dallas			3 24
	Regular Sea	son (		
9/11	at Oakland	W	37-22	12,703
9/18	LOS ANGELES	W	38-28	20,156
9725	OAKLAND	- L-	15-14	16,421
10.9	NEW YORK	W	27-21	16,156
10.16	DALLAS	W	20-10	19,026
10/23	at New York	W	42-28	
10/30	at Buffalo	4.		23,000
11/6	at Denver	W	45-25	14,489
11/13	at Los Angeles	L	21-24	
11.20	DENVER	W		20,778
11/25	at Boston	W	24.10	
12/4	at Daflas	L	0.24	20,000
12/11	BUFFALO	W	51-23	
12/18	BOSTON	W	37-21	22,352
	AFL CHAMPIO	NSHI	PGAM	E
1/4	LOS ANGELES	W	24-16	32,183

Won 10, Lost 4

#### OILERS LEADERS

Rushing	Jully Cannon 152-644, 1 TD
Receiving	Bill Groman 72-1473, 12 TD
Passing	George Blanda 363-169, 2413 yds
	22 INT, 25 TD
Scoring	George Blanda 115, 4TD, 46 PAT, 15 FG
Punt Ret.	Billy Cannon 4-96, 0 TD
Kick Ret.	Ken Hall 19-594, 1 TD
Punting	Charles Milstead 66-2365, 35.8
Inis.	Johnston 1-12, Morris 1-32, Spence 1-5

#### TEAM STATISTICS

	Hou.	Arg.	opp.	Avg.
Total Yds.	1936	352.6	-1901	350.1
Rush Yds.	1565	111.8	1027	73.4
Pass Yds.	3371	240.8	3874	276.7
Points	379	27.1	285	20.4

#### AMERICAN FOOTBALL LEAGUE

1

	EASTE	RN DIVISION		
	W	L	r	Pct.
Houston	10	4	0	- 710
N.Y. Titans	7	T	- 0	500
Buffalo.	5	8	1	385
Boston	5	.9	0 -	357
	WEST	RN DIVISION		
	W	L	T	Pct.
L.A. Chargers	10	0	0	714
Dallas Texans	8	6	0	571
Oakland	0	8	0	425
Denver		.0	1	302

#### AFL CHAMPIONSHIP

HOLSTON 24, LA Chargers 10

96 Houston Oilers

# **OILERS VS. THE NFL**

1969h

1970h

1984h

1985h

1986h

1987h

1988h

1989h

1990h

1991h

1992h

1993h

1994h

1995h

#### h denotes home games

#### ARIZONA CARDINALS

	OTTERS	OPP
1970	0	-1-1
1974h	27	31
1979h	17	24
1985	20	10
1988h	38	20
199-ih	12	30

#### Arizona 4, Houston 2 (b: 1-3, a: 1-1)

#### ATLANTA FALCONS

	OILERS	OPP
1972	10	20
1976h	20	14
1978	14	20
1981h	27	-31
1984	10	-12
1987h	37	33
1990	27	47
1993h	33	17

#### Atlanta 5, Houston 3 (b: 3-1, a: 0-4)

E	UFFALO BILL	s
	OILERS	OPP.
1960	24	25
1960h	31	23
1961h	12	22
1961	28	16
1962	28	23
1962h	17	1.4
1963	31	20
1963h	28	14
196-ih	17	48
1964	-10	24
1965	19	17
1965h	18	29
1966	20	27
1966h	20	42
1967	20	3
1967h	10	3
1968	50	
1968h	50 35	6
1969	17	3
1969h	28	19
1971	20	1.4
1974	21 13 17	- 9
1976	13	3
1978h	17	10
1983	15	30
1985	0	20
1986h	16	7
1987	30	34
1988	10	Later.
1989h	41	-17.4
1990h	.27	24
1992h	27	3
1992	41 27 27 38	-41 A.M.M.
1993	7	35
1994h	7	15
1995	28	17

#### Houston 21, Buffalo 15 (h: 10-6, a: 11-9)

\*Overtime

\*\*\*AFC Playoff \*\*\*\*AFC Wild Card Game (overtime)

#### CAROLINA PANTHERS

#### OILERS OPP

#### None

Houston 27, Cincinnati 27 (1 tie) (b: 17-9-1, a: 10-18) \*Overtime

##AFC Wild Card Game

#### **CLEVELAND BROWNS**

#### Houston 0, Carolina 0 (h: 0-0, a: 0-0)

#### OILERS OPP Ŀř

96	Houston	Oilers
		222

17.2	
1972h	17
1973	10
1973h	2.3
1974	54
1974h	34 20
1975h	19
1975	19
1976h	
1976	27
1977	10
1977h	21
1978	13
1978h	17
1979	511
1979h	50 42
1980	1.5
1980h	23
1981h	17
1981	21
1982	.6
1982 1982h	27
1983h	1.9
1983	10
1984	3

#### CINCINNAT'I BENGALS OILERS

OPP

-517

 $\overline{28}$ 

1.1

-10

-11-

	OILERS	OPP
1973	14	35
1977h	17	0
1980	10	6
1986h	7	20
1989	33	-28
1992h	24	17
1995	32	35

CHICAGO BEARS

#### Houston 4, Chicago 3 (b: 2-1, a: 2-2)

10701	10	21
1970h	0	31
1971	24	37
1971h 1972h	17	23
	0	20
1972		
1973	13	-12
1973h	13	23
1974		.20
1974h	28	24
1975	40	10
1975h	21	10
1976h	7	21
1976	10	13
19 <sup></sup> h	25	24
197	19	15
1878	16	1.5
1978h	1.4	10
1979h	31	10
1979	7	1-4
1980	16	7.
1980h	14	17
1981	9	3
1981h	17	13
1982h	1.4	20
1983	19	25*
1983h	34	27 27 27
1984	10	27
198-ih	20	27
1985h	6	21
1985	21	28
1986h	20	23
1986	10	13=
1987	15	10
1987h	17	-10
1988h	24	17
1988	23	28
1988	24	23.44
1989	17	28
1989h	20	24
1990	35	23
1990h	58	14
199Th	28	24
1991	17	
		11 29
1992h	14	
1992	17	14
1993	27	20
1993h	19	17
1994h	8	11
1994	10	33
1995h	7	1.4
1995	37	10

# Cleveland 30, Houston 22 (h: 10-16, a: 12-14)

\*Overtime \*\*AFC Wild Card Game

#### DALLAS COWBOYS

	OILERS	OPP
1970	10	52
1974h	0	0.
1979	30	24
1982h	7	57
1985h	10	17
1988	25	17
1991h	-26-	23 *
1994	17	20

# Dallas 5, Houston 3 (b: 1-3, a: 2-2) "Overtime

#### DENVER BRONCOS

	OILERS	OPP.
1960	15	25
1960h	20	10
1961	55	13
1961h	15	1.6
1962	10	20
1962h	34	17
1963h	20	14
1963	33	24
1964	38	17
1964h	31	15

17	28 31
24	31
-15	-
38	0.0
10	0
20	18
38	17
24	21
20	20 21 30
31	21
17	30
20	18
14	58
17	5
14	24
13	74
20	16
1.4	26
20	51
-10	10
10	54 =
42	14
24	26 *
21	27
42	33
	$\begin{array}{c} 24\\ 45\\ 38\\ 10\\ 20\\ 38\\ 29\\ 20\\ 31\\ 17\\ 20\\ 14\\ 17\\ 14\\ 13\\ 20\\ 14\\ 20\\ 10\\ 10\\ 42\\ \end{array}$

# Houston 21, Denver 13 (1 tie) (b: 144, a: 7-9-1) \*AFC Playoff



#### DETROIT LIONS

	OILERS	OPP
1971h	7	31
1975h	24	8
1983h	27	17
1986	13	24
1989h	35	31
1992	24	21
1995h	17	24

#### Houston 4, Detroit 3 (h: 3-2, a: 1-1)

#### GREEN BAY PACKERS

	OILERS	OPP.
1972h	10	23
1977	16	10
1980	22	3
1983h	38	
1986	31	3
1992h	1.9	16

# Houston 3, Green Bay 3 (b: 0-3, a: 3-0) \*Overtime

96 Houston Oilers

#### INDIANAPOLIS COLTS

	OILERS	OPP
1970h	20	24
1973	31	27
1976	14	58
1979	28	16
1980h	21	16
1983	10	20
198-ih	21	35
1985	16	54
1986h	51	17
1987	27	51
1988	1~	14*
1990h	24	10
1992	211	10
1991	21	15

#### Houston 7, Indianapolis 7 (b: 3-2, a: 4-5)

Overtime

#### JACKSONVILLE JAGUARS OILERS OPP.

1995	10	. 3
1995h	10	34

## Houston 1, Jacksonville 1 (b: 0-1, a: 1-0)

#### KANSAS CITY CHIEFS

and the second s	OILERS	OPP
1960h	20	10
107.0	20	24
1960	21	26
1961h	38	
1961h	38	7
		31
1962	14	6
1962h	17	20 **
1963	Sec.	28
1963h	28	7
1964	2.5	28
1964h	19	28
1965h	38	36
1965	21	52
1966	23	-18
1967h	20	25
1967	24	19
1968h	21	26
1968	10	24
1969	0	24
1970	9	24
1971h	16	20
1973	14	39
1974h	.7	17
1975	17	15
1977h	3.1	20
1978	20	17
1979h	20	6
1980	20	21
1981	10	25
1983h	10	13
1984	17	10
1985h	23	20
1986	13	27
1988h		6
1989	27	34
1990		10
1991h 1992h	17	7
	.25	20*
1995h	30	0
1993h 1994	20	28***
	.9	31
1995	13	20

## Kansas City 25, Houston 17 (h: 11-9, a: 6-16)

\*Overtime

\*\*AFL Championship Game \*\*\*AFC Playoff

#### MIAMI DOLPHINS

	TANKA MOLA FAR	1413
	OILERS	OPP
1966h	13	20

28	.29
17	1.0
41	10
24	10
	2.1
22	10
32	
10	20
15	44
20	19
. 7	27
35	30.
17	
	15
10	1.0
17	- 24
D2	28
25	20
	28
-414	7
17	13
16	DX.
	$\begin{array}{c} 28\\17\\41\\24\\7\\22\\32\\10\\15\\30\\35\\17\\9\\10\\47\\90\\17\\00\\47\\90\\17\\00\\47\\16\end{array}$

#### Houston 12, Miami 11 (h: 6-5, a: 6-6) AFC Playoff

#### MINNESOTA VIKINGS

	OILERS	OPP
1974	10	51
1980h	20	16
1983	1.4	31
1986h	23	10
1989	- 7	38
1992	17	13
1995	17	23+

## (h: 2-0, a: 1-4) "(wertime Minnesota 4, Houston 3

#### NEW ENGLAND PATRIOTS

	OILERS	OPP
1960	24	10
1960h	37	21
1961	31	31
1961h	27	15
1962	21	3.1
1962h	21	17
1963	3	15
1963h	28	-16
1964	24	25
1964h	17	34
1965h	31	10
1965	14	-12
1966	21	27
1966h	14	-38
1967		18
1967h	27	6
1968	16	-0
1968h	45	17
1969	0	24
1969h	27	23
1971	20	28
1973h	0	32
1975		0
1978	26	23
1978	31	14.*
1980h	- 58	34
1981	10	38
1982	21	38 29
1987h	7.	21-
1988h	31	6
1989	13	23
1991	20	24
1993	28	14

### New England 17, Houston 15 (1 tie) (h: 9-5, a: 6-12-1)

=AFC Playoff

96 Houston Oilers 224

#### NEW ORLEANS SAINTS

	OILERS	OFF
1971h	13	13
1976	31	26
1978	17	1.2
1981h	24	27
198-ih	10	27
1987	10	24
1990h	23	10
1993	21	55

#### New Orleans 4, Houston 3 (1 tie) (b: 1-2-1, a: 2-2)

#### NEW YORK GLANTS

	OILERS	OPP
1973	1.1	34
1982	1.1	17
1985h	14	35
1991	20	24
1994h	10	13

#### N.Y. Giants 5, Houston 0 (b: 0-2, a: 0-3)



#### NEW YORK JETS

	OILERS	OPP
1960h	27	21
1960	12	28
1961h	19	13
1961	48	21
1962h	56	17
1962	4.4	13 21 17 10 24 27 24 17 21
1963	17	.24
1963h	31	27
1964	17 31 21 33 27 14 15 24	24
1964h	33	17
1965h	27	21
1965	18-	11
1966	13	52
1966h	24	0 28
1967	28	28
1968h	14	20 26
1968 1969	7	26
1969	17	26 34
1969h	26	34
1972h	26 27	20
1974	27	20 22
1977h	20 27 28	-0
1979h 1980	27	24
1980	28	31 = 31
1981	17 51	31
1984h	51	20
1988	3.	45
1990h	12	17
1991 1991h	23	20
1991h	77	10=-

#### 1993h 24 0 1994h 24 10 1995h 25 0

#### Houston 20, N.Y. Jets 12 (1 tie) (h: 15-3, a: 5-9-1)

Overtime

\*\*AFC Wild Card Game

#### OAKLAND RAIDERS

$\begin{array}{cccccccccccccccccccccccccccccccccccc$		OILERS	OPE
$\begin{array}{cccccccccccccccccccccccccccccccccccc$	1960	37	22
$\begin{array}{cccccccccccccccccccccccccccccccccccc$	1960h	13	1-4
$\begin{array}{cccccccccccccccccccccccccccccccccccc$	1961h	55	0
$\begin{array}{c ccccccccccccccccccccccccccccccccccc$	1961	47	16
$\begin{array}{c ccccccccccccccccccccccccccccccccccc$	1962	28	20
$\begin{array}{c ccccccccccccccccccccccccccccccccccc$	1962h	32	17
$\begin{array}{cccccccccccccccccccccccccccccccccccc$	1963h	13	24
$\begin{array}{cccccccccccccccccccccccccccccccccccc$	1963	19	52
$\begin{array}{cccccccccccccccccccccccccccccccccccc$	196-ih	12	28
$\begin{array}{cccccccccccccccccccccccccccccccccccc$	1964		20
$\begin{array}{cccccccccccccccccccccccccccccccccccc$	1965	17	21
$\begin{array}{cccccccccccccccccccccccccccccccccccc$	1965h	21	33
$\begin{array}{cccccccccccccccccccccccccccccccccccc$	1966h	31	0
$\begin{array}{cccccccccccccccccccccccccccccccccccc$	1966	23	38
$\begin{array}{cccccccccccccccccccccccccccccccccccc$	1967h	7	19
$\begin{array}{cccccccccccccccccccccccccccccccccccc$	1967	7	10 *
$\begin{array}{cccccccccccccccccccccccccccccccccccc$	1968h	15	24
$\begin{array}{cccccccccccccccccccccccccccccccccccc$	1969	17	21
$\begin{array}{cccccccccccccccccccccccccccccccccccc$	1969h	7	56**
$\begin{array}{rrrrrrrrrrrrrrrrrrrrrrrrrrrrrrrrrrrr$	1971		-11
$\begin{array}{rrrrrrrrrrrrrrrrrrrrrrrrrrrrrrrrrrrr$		0	\$4
1976h         13         14           1977         29         54           1978         17         21           1979h         31         17           1980         7         27*           1981h         17         16           1983         6         20           1984h         14         24           1986h         17         28           1988h         38         35           1989b         25         7			17
1979h         31         17           1980         7         27*           1981h         17         16           1983         6         20           1984h         14         24           1986h         17         28           1988h         38         35           1989h         25         7	1975h	27	26
1979h         31         17           1980         7         27*           1981h         17         16           1983         6         20           1984h         14         24           1986h         17         28           1988h         38         35           1989h         25         7		13	1.9
1979h         31         17           1980         7         27*           1981h         17         16           1983         6         20           1984h         14         24           1986h         17         28           1988h         38         35           1989h         25         7		29	54
1979h         31         17           1980         7         27*           1981h         17         16           1983         6         20           1984h         14         24           1986h         17         28           1988h         38         35           1989h         25         7		17	21
1981h         17         16           1983         6         20           1984h         14         24           1986h         17         28           1988h         38         35           1989b         25         7		31	17
1983         6         20           1984h         14         24           1986h         17         28           1988h         38         35           1989h         25         7			
1984h         14         24           1986h         17         28           1988h         38         35           1989h         25         7			
1986h         17         28           1988h         38         35           1989h         25         7			
1988h 38 35 1989h 23 7		14	
1989h 23 7		17	
1989h 23 7 1991h 17 17			
1001h 37 17			7
	1991h	-17	17
1994 14 17	1994	14	17

#### Oakland 23, Houston 13 (h: 10-11, a: 3-12)

\*AFL Championship Game \*\*AFL Playoff \*\*\*AFC Wild Card Game

#### PHILADELPHIA EAGLES

	OILERS	OPP
1972h	17	18
1979h	20	26
1982	11	55
1988	23	32
1991h	6	13
1994	6	21

#### Philadelphia 6, Houston 0 (b: 0-3, a: 0-3)

#### PITTSBURGH STEELERS

	OILERS	OPP
1970	19	7
1970h	3	7
1971	16	23
1971h	29	3
1972	7	24
1972h	- 3	9
1973h	7	36
1973	7	- 33
197-ih	1.2	13
1974	15	10
1975	17	24
1975h	9	32
1976	10	- 32
1976h	0	21

96 Houston Oilers

1977h	27	18	1969h	17	21
1977	10	27	1970	31	31
1978	24	17	1971h	49	33
1978h	3	13	1972	20	34
1978	5	34++	1974h	21	14
1979	7	38	1975h	33	17
1979h	20	17	1976	27	30
1979	13	27.**	1978h	24	45
1980	17	31	1970	17	14
1980h	6	Ö	1984	14	33
1981	15	26	1985h	37	35
1981h	21	26	1986	0	27
1982h	10	24	1987b	33	18
1983h	28	- 90	1989	34	27
1983	10	17	1990	17	7
1984	7	35	1992h	27	D
1984h	23	20 =	1993	17	18
1985	0	20	1111		
1985h	7	30	San D	iego 18, Hous	ston 16
1986h	10	22 *		(1 tic)	
1986	10	21	Ch	: 11-6, a: 5-12	-7)
1987	23	3		npionship Gam	
1987h	24	16	= #AFC Play		-
1988	34	14		Contra Co	
1988h	34	37	\$4N	FRANCISCO	49ers
1989h	27	0		OILERS	OPP
1989	23	16	1970h		
1989h	23	26***	1975	20 27	30
1990	9	20	1978h	20	13
1990h	34	1.4	19/80		
1991	14	26	1984h	21	28
1991h	31	0	1987	20	
1992h	24	29	1990h	21	27 24
1992	20	21	1993	10	-24
1993h	23	3	1993	10	- C -
1993	26	17	Cas En	ancisco 5. Ho	meton 2
1994	1.0	30		(b: 1.3, a: 2-2	
1994h	9	12*		(0: 1.3, 4: 2.2)	,
1995h	17	3.1	CF A	TTLE SEAHA	WEE
1995	7	21	3EA	OILERS	OPP
Dittelan	gb 36, Hous	100 18	1977	22	10
			1979	19	34
"Overtime	11-16, a: 7-20		1980h	14	26
overtime	manual second		Louit	10	20

1981h

1982h

1987h

1993h

1994h

1988

1990

AFC Championship Game AFC Wild Card game (overtime)

#### ST. LOUIS RAMS

OILERS	OPP-
26	31
6	10
.27	20
16	27
20	10
13	17
4.3	28
	26 6 27 16

#### St. Louis 5, Houston 2 (h: 1.3, a: 1.2)

#### SAN DIEGO CHARGERS

	OILERS	OPP
1960h	38	28
1960	21	24
1960h	2.1	16*
1961	24	34
1961h	3.5	13
1961	10	3.4
1962	12	17
1962h	33	$\frac{17}{27}$
1963	0	27
1963h	3.4	20
1964	21	27
196-th	17	20
1965	1.1	31
1965h	26	37
1966h	2.2	28
1967	3	13
1967h	24	17
1968	14	50

### Houston 5, Seattle 5 (b: 4-2, a: 1-3) \*Overtime

35

23

24

24

10

24

14

17 21

20

27

14

16

\*\*\*AFC Wild Card Game (overtime)

#### TAMPA BAY BUCCANEERS

	OILERS	OPP
1976h	20	- 0
1980h	20	14
1983	24	- 33
1989h	20	17
10051	10	-

## Houston 4, Tampa Bay 1 (h: 4-0, a: 0-1)

#### WASHINGTON REDSKINS

	OILERS	OPE
1971	13	22
1975h	13	10
1979	29	27
1985	13	10
1988h	43	17
1991	13-	16=

Houston 3, Washington 3 (h: 2-0, a: 1-3)

\*Overtime

96 Houston Oilers


# **COMPOSITE RECORDS**

(1960-1995)

AFC						
Opponent	Reg. Season	Playoffs	Preseason	Total		
Buffalo	21-13-0	0-2-0	5-3-0	26-18-0		
Cincinnati	27-26-1	0-1-0	-	27-27-1		
Cleveland	21-30-0	1-()-()		22-30-0		
Denver	20-11-1	1-2-0	3-4-0	24-17-1		
Indianapolis	7.7.0	_	1-5-0	8-12-0		
Jacksonville	1-1-0	-	-	1-1-0		
Kansas City	17-23-0	0-2-0	2-9-0	19-34-0		
Miami	11-11-0	1-0-0	1-1-0	13-12-0		
New England	14-17-1	1-0-0	1-0-0	16-17-1		
New York Jets	19-12-1	1-0-0	4-6-0	24-18-1		
Oakland	13-20-0	0-3-0	3-5-0	16-28-0		
Pittsburgh	18-55-0	0-3-0		18-36-0		
San Diego	13-18-1	3-0-0	2-5-0	18-23-1		
Seattle	4-5-()	1-0-0	0-1-0	5-6-0		
Totals	206-227-5	9-13-0	22-39-0	237-279-5		

#### NEV

	14.0			
Opponent	Reg. Season	Playoffs	Preseason	Total
Arizona	2-4-0	-	2-2-0	4-6-0
Atlanta	3-5-()		0-2-0	3-7-0
Carolina	_		-	_
Chicago	4-3-0		4-4-0	8-7-0
Dallas	3-5-0		13-17-0	16-22-0
Detroit	4-3-0	-	1-2-0	5-5-0
Green Bay	3-3-()	-	1-1-0	4-4-0
Minnesota	3-4-0	-	0-3-0	3-7-0
New Orleans	3-4-1	-	10-11-1	13-15-2
New York Giants	0-5-0	-	2-3-0	2-8-0
Philadelphia	0-6-0	-	3-1-0	3-7-0
St. Louis	2-5-()	-	3-3-0	5-8-0
San Francisco	3-5-()		1-0-0	4-5-0
Tampa Bay	4-1-0	-	1-5-0	5-6-0
Washington	3-3-0	_	3-1-0	6-4-0
Totals	37-56-1	-	44-55-1	81-111-2



PLAYOFF SUMMARIES

	DATE	OPPONENT	W/L	SCORE	ATT.
+	January 1, 1961	L.A. CHARGERS	W	24-16	32.183
+	December 24, 1961	at San Diego	W	10-3	29.556
+	December 23, 1962	DALLAS	1.	17-20 (OT)	37.981
+	December 31, 1967	at Oakland	1.	7-40	53.330
2.6	December 21, 1969	at Oakland	1.	7-56	53.539
**	December 24, 1978	at Miami	W	17-9	70,030
10.00	December 31, 1978	at New England	W	31-14	61.29
	January 7, 1979	at Pittsburgh	L.	5-34	49.41
	December 23, 1979	DENVER	W	13-7	08,770
**	December 29, 1979	at San Diego	W	17-14	51,192
	January 6, 1980	at Pittsburgh	1.	13-27	50.475
4.4	December 28, 1980	at Oakland	. I.	7-27	52,70.
6.6	January 3, 1988	SEATTLE	W	23-20 (OT)	49.62
**	January 10, 1988	at Denver	L	10-34	75,968
6.6	December 24, 1988	at Cleveland	W	24-23	74,97
$^{+0.5}$	January I, 1989	at Buffalo	I.	10-17	79.53
	December 31, 1989	PITTSBURGH	L.	23-26 (OT)	58.300
19.41	January 6, 1991	at Cincinnati	L.	14-41	60.01.
10.0	December 29, 1991	N.Y. JETS	W	17-10	61.48
**	January 4, 1992	at Denver	4.	24-26	75.30
0.0	January 3, 1993	at Buffalo	1,	38-91 (OT)	75,14
	January 16, 1994	KANSAS CITY	L	20-28	64.01

AFC Championship Game

\*\*\* AFC Wild Card Playoff Game

#### AFL CHAMPIONSHIP GAME - 1960 HOUSTON 24, LOS ANGELES CHARGERS 16

Jeppesen Stadium, Houston - January 1, 1961

Los Angeles	10	- A.	-	0	16		L.A.	Hou.
Houston	0	10	31	1.4	24	First Downs	21	17
		0				Rushes-Yards	53-162	40-100
Los Angeles-	Acala	nian	N fiel	ld ar	fac	Passing Yards	171	301
Los Angeles-						Total Yards	333	401
Houston-Sm						Had QB Sacked	5-28	0-0
(Blanda kick)		pass		Canno		Passes	41-21-2	32-16-0
Houston-Bla		Shel	innal			Ponts	0-11.0	5-34.0
Los Angeles-					Sel.	Fumbles/Lost	2.0	0.0
	1.000					Penalties Yards	3-15	1-5-1
(Blanda kick)		pase	stron	r Ișta	nga	10.107		
Los Angeles-	-Lowe	2 тш	1 (Ag:	ijani.	an kick)	A-52,185		
Houston-Car (Blanda kick)		88 pa	s fro	m Bl	anda			

#### INDIVIDUAL LEADERS

RUSHING-tos Angeles: Lowe 21-165, Ferguson 4-11, Kemp 6 (-9), Ford 2-(-5) Houston: Cannon 18-50, Smith 19-45, Hall 3-5

PASSING-Los Angeles: Kemp 41-21-2, 171 yards, 0 TD

Houston: Blanda 31-16-0, 501 yards, 3 TDs; Cannon 1-0-0, 0 yards, 0 TD RECEIVING-Los Angeles: Norton 6-55, Womble 6-29, Kocourek 3-57, Lowe 3-5 Houston: Smith 5-52, Hennigan 4-71, Cannon 3-128, Groman 3-37

#### AFL CHAMPIONSHIP GAME - 1961 HOUSTON 10, SAN DIEGO CHARGERS 3

Balboa Stadium, San Diego - December 24, 1961

Houston	0	4	1	0	10		Hou.	S.D.
San Diego	0	10	0	3	4	First Downs	18	15
Sun Diego			~			Rushes-Yards	33-00	19-92
Houston-Bl	indu de	h nate	Lourd			Passing Yards	160	177
					and a	Total Yards	256	269
Houston-Ca		a bu	ss froi	m Bu	anda	Had OB Sacked	75-01	6-19
(Blanda kick		2.0				Passes	11-18-0	42-17-1
San Diego-Blair 12 field goal						Punts	10115	0.33.5

Penalities Yards A-29.550

Fumbles Losi

2.2

10-106

5.1

5.68

96 Houston Ollers

#### INDIVIDUAL LEADERS

RUSHING-Houston Tolar 16-52, Cannon 15-48, Blanda 2-(=))

San Diego: Roberson 8-37, Lowe 5-30, Kemp 3-18, Lincoln 3-7

PASSING-Houston Blanda 40-18-5, 160 yards, 1 TD, Groman 1-0-1, 0 yards, 0 TD San Diego: Kemp 32-17-1, 226 yards, 0 TD

RECEIVING-Houston: Cannon 5-53, Hennigan 5-43, Groman 5-32, Dewveall 2-10 San Diego: Kocourek 7-123, Norton 3-48, Flowers 2-17, Roberson 1-11

#### AFL CHAMPIONSHIP GAME - 1962 DALLAS 20, HOUSTON 17 (Overtime)

Jeppesen Stadium, Houston - December 23, 1962

Dallas	3	14	0	Ō.	0	5	20		Dal.	Hou.		
Houston	6	0	-	10	0	0	17	First Downs	19	21		
								Rushes-Yards	51-199	30-98		
Dallas-	Sec.	ker	to h	dil a	lác			Passing Yards	38	261		
Dallas-Haynes 28 pass from Dawson						inus	Total Yards	237	.459			
Brooke			o. 1-34					Had QB Sacked	0-50	0.0		
Dallas-			am	Garri	alier	hiel	in the	Passes	14-9-0	46-23-5		
Houston-								Punts	Punts 8-51.2 5-			
(Blanda				- Fores		in v	series.	Fumbles/Lost	2-1	11.11		
Houston-			311	ield s	trop			Penalties Yards	0-12	6-50		
Houston- Dallas-						kick	)	A-37,981				

#### INDIVIDUAL LEADERS

RUSHING-Dallas: Spikes 11.777, McClinton 24-70, Haynes 14-26, Dawson 5-26 Houston: Tolar 17-58, Cannon 11-37, Smith 2-3

PASSING-Dallas: Dawson 14-9-0, 88 yards, 1 TD

Houston: Blanda 46-23-5, 261 yards, 1 TD

RECEIVING-Dallas: Haynes 3-15, Spikes 2-24, Arbanas 2-21, McClinton 1-4

Houston: Dewyeall 6-95, Cannon 6-54, McLeod 5-70, Hennigan 3-59

#### AFL CHAMPIONSHIP GAME -- 1967 **OAKLAND 40, HOUSTON 7**

Alameda County Coliseum, Oakland - December 31, 1967

Houston	0	0	0	-	2		Hou.	Oak.
Oakland	4	14	10	15	-10	First Downs	11	18
Automos.						Rushes-Yards	22-38	18-263
Oakland-B	landa 5	7 liel	d nos	d.		Passing Yards	108	103
Oakland-D					chi l	Total Yards	100	364
Oakland-Kocourek 17 pass from						Had QB Sacked	Had QB Sackod 5-54	
	Lamonica (Blanda kick)						35-15-1	26-10-0
Oakland-L			in /B	anida	bucks	Punts	Punts 11-38.6 4- Fumbles/Lost 4-2	
Oakland-B					ntsin)	Fumbles/Low		
Oakland-B			0.00			Penaltics/Yards	7.45	1-62
Houston-Fr (Wittenborr		pass	from	fleat	hard	4-53.330		
Oakland-II	landa 3	6 fiel	d gua	di la				

Oakland-Miller 12 pass from Lamonica

(Blanda kick)

#### 8-263 101 364 1.10 -10-0 -11.3 0.01-62

#### INDIVIDUAL LEADERS

RUSHING-Houston: Granger 14-19, Campbell 6-15, Blanks 1-6, Beathard 1-(-2) Oakland: Dixon 21-144, Banaszak 15-116, Lamonica 5-22, Hagberg 2-(-1) PASSING-Houston Beathard 35-15-1, 142 yards, 1 TD.

Oakland Tamonica 24-1040, 111 yards, 2 TDs: Blanda 2-040, 0 yards, 0 TD RECEIVING-Houston: Frazier 7-81, Reed 4-60, Campbell 2-5, Taylor 1-6 Oakland: Miller 5:32, Cannon 2-31, Biletnikolf 2-19, Kocourek 1-17

#### AFL PLAYOFF GAME - 1969 **OAKLAND 56, HOUSTON 7**

Alameda County Coliseum, Oakland - December 21, 1969

Houston	.0	0.	0	-	-
Oakland	28	-	14	7	56

Oakland-Biletnikoff 15 pass from Lamonica (Illanda kick) Oakland-Atkinson 57 interception return (Blanda kick) Oakland-Sherman 24 pass from Lamonica (Blanda kick)

Oakland-Bilemikoff 31 pass from

96 Houston Oilers

Lamonica (Blanda kick)		Hou.	Oak.
Oakland-Smith 60 pass from	First Downs	1.9	17
Lamonica (Blanda kick)	Rushes-Yards	19428	37.110
Oakland-Sherman 25 pass from	Passing Yards	169	-{02
Lamonica (Blanda kick)	Total Yards	197	112
Oakland-Cannon 3 pass from Lamonica	Had QB Sacked	6-90	1-
(Blanda kick)	Passes	10-18-3	22-14-3
Houston-Reed 8 pass from Beathard	Punts	11-11.4	5-12.0
(Gerela kick)	Fumbles Lost	5.2	3-1
Oakland-Hubbard 1 ron (Blanda kick)	Penalties Yards	3-18	5.05
	4-53.539		

#### INDIVIDUAL LEADERS

RUSHING—Houston Granger 14-29, LeVias 1-4, Campbell 1-0, Beathard 3-(-5) Oakland: Dixon 15-48, Todd 8-51, Hubbard 6-19, Hagberg 2-9 PASSING—Houston: Beathard 46-18-5, 209 yards, 1 TD

Oakland: Lamonica 17-13-1, 276 yards, 6 TDs. Blanda 5-1-2, 33 yards, 0 TD RECEIVING-Houston: Reed 7-81, Bierne 5-08, Granger 3-51, Italk 2-12

Oakland: Smith 4-103, Sherman 4-60, Biletnikoff 3-70, Todd 1-40

#### AFC WILD CARD PLAYOFF GAME - 1978 HOUSTON 17, MIAMI 9

#### Orange Bowl, Miami - December 24, 1978

Houston	5	Ð	17	111	12		Hou.	Mia.	
	-				6	First Downs	23	14	
Miami		0	U	-	ý.	Rushes-Yards	15-165	25-01	
Miami-Till		ane l	-			Passing Yards	290	118	
		pass	nom	Cities	ic.	Total Yards	155	209	
(Yepremian kick) Houston—T. Wilson 13 pass from Pastorini						Had OB Sacked	2.16	2.19	
		130	ass n	iom i	-astoram)	Passes	30-20-0	30-12-3	
(Fritsch kic	- A					Punts 5-44.0 5-			
Houston-F						Fumbles Lost	3.1	2.2	
Houston-C						Penalties/Yards	5-57	1-5	
Miami-Tea	m safety	(Pas	torin	i nin	s.out	111111111111111111111111111111111111111	1000		
of end zone	c)					4-70.036			

#### INDIVIDUAL LEADERS

RUSHING-Houston Campbell 20-84, T. Wilson 14-70, Poole 1-12, Coleman 1-2

Miami, I. Harris 9-43, Williams 15-41, N. Moore 1-7, Bulaich 2-0 PASSING—Houston: Pastorini 29-20-0, 506 yards, 1 TD; Barber 1 0-0, 0 yards, 0 TD Miami: Griese 28-11-2, 114 yards, 1 TD; Strock 2-1-1, 23 yards, 0 TD

RECEIVING—Houston: Burrough 6-103, T. Wilson 5-40, Barber 4-112, Woods 2-22 Miami: D. Harris 4-42, N. Moore 2-28, Tillman 2-24, Bulaich 2-14

#### AFC DIVISIONAL PLAYOFF GAME - 1978 HOUSTON 31, NEW ENGLAND 14

#### Schaefer Stadium, Foxboro, Mass. - December 31, 1978

Houston	D.	21	i.	-	31		Hou.
	in.	-0-	1.4	14	14	First Downs.	21
New England	m	11			14	Rushes-Yards	51-174
Houston-Bur			in the		beine and the second	Passing Yards	170
Houston-Bur	noug	0.01	tass II	OUL	astoriur	Warred Warrier	1.66

(Fritsch kick) Houston-Barber 19 pass from Pastorini

(Fritsch kick) Houston – Barbe) 15 pass 0000 Pastorini (Fritsch kick)

Houston-Fritsch 30 field goal

New England—Jackson 24 pass from Johnson (Poscy kick)

New England—Francis 24 pass from Owen (Posey kick)

Houston-Campbell 2 run (Prusch kick)

First Downs	21	15
Rushes-Yards	51-174	20-85
Passing Yards	170	180
Total Yards	344	263
Had QB Sacked	5-30	4.26
Passes	15-12-1	35-10-3
Pants	5-5-1.05	3-13.3
Fumbles Lost	1-01	2.0
Penaltics Yards	2-25	8992

N.E.

A-01.297

#### INDIVIDUAL LEADERS

RUSHING—Houston: Campbell 27-118, 7. Wilson 14-26, Coleman 7-19, Poole 3-7 New England: Cunningham 10-12, Grogan 1-16, Johnson 6-14, Ivory 3-11

PASSING-Houston Pastorini 15-12-1, 200 yards, 3 TDs

New England: Owen 22-12-1, 111 yards, 1 TD, Grogan 12-3-2, 58 yards, 6 TD, Johnson 1-1-0, 24 yards, 1 TD

RECEIVING—Houston Barber 5-83. Burrough 3-91, Caster 2-12, Campbell 1-10 New England. Francis 8-101, Conningham 3-28, Morgan 2-37, Johnson 2-16

'96 Houston Oilers.

#### AFC CHAMPIONSHIP GAME – 1978 PITTSBURGH 34, HOUSTON 5

#### Three Rivers Stadium, Pittsburgh - January 7, 1979

Houston	0.	3	2	0	5
Pittsburgh	11	1	3	0	54

Pittsburgb-Harris 7 run (Gerela kick) Pittsburgb-Bleier 17 run (Gerela kick) Honston-Friisch 19 field goal Pittsburgb-Swann 29 pass from

Bradshaw (Gerela kick) Pittsburgb—Stallworth 17 pass from

Bradshaw (Gerela kick)

Pittsburgb—Gerela 37 field goal Pittsburgb—Gerela 22 field goal

Houston-Washington safety (tackled Bleier)

First Downs	10	21
Rushes-Yards	26-72	47-179
Passing Yards	76	200
Total Yards	142	379
Had QB Sacked	9-26	0-0
Passes	26-12-5	19.11-2
Punts	11-39.5	1.55.0
Fumbles Lost	6-1	0-3
Penalties Yards	5-48	1-32

How

Pitt

4-49,417

#### INDIVIDUAL LEADERS

RUSHING—Houston, Campbell 22-62, Woods 1-9, T. Wilson 2-6, Coleman 1-(-5) Fittsburgh: Harris 20-51, Bleier 10-45, Bradshaw 7-29, Delopame 3-28 PASSING—Houston, Pastorini 26-12-5, 90 yards, 0 TD.

Pittsburgh, Bradshaw 19-11-2, 200 yards, 2 TDs

RECEIVING—Houston: Caster 5-(1, T. Wilson 5-35, Coleman 1-15, Campbell 1-( Pittsburgh: Swann 4-98, Bleier 1-42, Grossman 2-13, Stallworth 1-17

#### AFC WILD CARD PLAYOFF GAME - 1979 HOUSTON 13, DENVER 7

#### Astrodome, Houston - December 23, 1979

Denver	-		0	0			Den.	Hon.
		4				First Downs	17	15.
Houston	3		0	3	15	Rushes-Yards	32-112	42-135
	Sec. 6	ent.				Passing Yards	104	147
Houston-F						Total Yards	216	282
Denver-Pro		sass h	om N	4orte	in	Had QB Sacked	6-10	
(Turner ku				. 2		Passes	27-14-1	22-10-2
Houston-C.					kick)	Punts	5-15.2	5-45.2
Houston-F	ntsch 20	fick	goal			Fumbles Lost	1-0	0-0
						Penalties Yards	7.70	-2-19
Houston—Fritsch 20 field goal								

4-18.70

#### INDIVIDUAL LEADERS

RUSHING—Denver Armstrong 12-51, Canada 4-29, Preston 9-24, Jensen 4-5 Houston: Carpenter 16-59, Campbell 16-50, T. Wilson 8-21, Coleman 2-5 PASSING—Denver: Morton 27:14-1, 144 yards, 1 TD

Houston: Pastorini 18-8-1, 149 yards. 0 TD: Nielsen 4-2-1, 9 yards, 0 TD RECEIVING—Deriver: Preston 4-40, Moses 5-47, Armstrong 2-22, Odom 2-5 Houston: T. Wilson 4-55, Carpenter 5-26, Coleman 1-11, Barber 1-5)

#### AFC DIVISIONAL PLAYOFF GAME – 1979 HOUSTON 17, SAN DIEGO 14

#### San Diego Stadium, San Diego - December 29, 1979

Houston	0	10	-	18	17	
San Diego	~	0	2	11	14	

San Diego—C. Williams I run (Wood kick) Houston—Fritsch 26 field goal Houston—Clark I run (Fritsch kick) San Diego—Mitchell 8 run (Wood kick) Houston—Renfro 17 pass from Niclsen (Fritsch kick)

	Hou.	3.D.
First Downs	15	25
Rushes-Yards	10-148	19.65
Passing Yards	1.01	517
Total Yards	259	380
Had QB Sacked	0.0	2.16
Passes	19-10-1	17-25-5
Punts	6-10.7	2-32.0
Fumbles Lost	0.0	0.0
Perialties Yards	5-15	6-50

A-51.102

#### INDIVIDUAL LEADERS

RUSHING-Houston: Carpenter 18-67, T. Wilson 11-39, Clark 9-30, Nielsen 2-12

San Diego: Mitchell 8-33, C. Williams 11-30

PASSING-Houston Nielsen 19-10-1, 111 yards, J TD

San Diego: Fouts 47-25-5, 355 yards, 0 TD

RECEIVING—Houston: Carpenter 4-23, T. Wilson 3-16, Rentino 1-17, Coleman 1-14 San Diego: Klein 5-41, Joinet 4-81, Jefferson 4-70, C. Williams 4-30

96 Houston Oilers

#### AFC CHAMPIONSHIP GAME - 1979 PITTSBURGH 27, HOUSTON 13

#### Three Rivers Stadium, Pittsburgh - January 6, 1980

Houston	-	3	0		13		Hou.	Pill.	
Pittsburgh	3	14	0	10	27	First Downs	11	22	
a company and						Rushes-Yards	22-24	30-101	
Houston-Peri	y 75	intere	eptie	on ret	TITLE	Passing Yards	20.5	197	
(Fritsch luck)						Total Yards	227	558	
Pittsburgh-I	ahr .	I fiel	d gos	il		Had QB Sacked	1-9	3-22	
Houston-Frit			~			Passes	29-20-1	30-18-1	
Pittsburgh-(					truori	Puots	1-30.0	3-51.0	
Bradshaw (Ba				1		Fumbles Lost	4.2	1+1	
Pittsburgh-S			to na	ss fen		Penalnes Yards	2-10	5.34	
Bradshaw (Ba									
Houston-Frit				ú		4-50,475			
Pittsburgh-I									
Pittsburgh-					13				

#### INDIVIDUAL LEADERS

RUSHING-Houston: Campbell 17-15, Wilson 4-9, Caster 1-0

Pittsburgh, Harris 21-85, Bleier 13-52, Bradshaw 1-25, Thornton 1-(-1)

PASSING-Houston: Pastorini 28-19-1, 203 yards, 0 TD: Nielsen 1-1-0, 9 yards, 0 TD Pittsburgh: Bradshaw 30-18-1, 219 yards, 2 TDs

RECEIVING-Houston: Wilson 7-60, Carpenter 5-23, Renfro 3-52, Coleman 2-16

Pittsburgh: Harris 6-50, Swann 4-64, Stallworth 3-52, Bleier 3-39

#### AFC WILD CARD PLAYOFF GAME - 1980 **OAKLAND 27, HOUSTON 7**

Alameda County Coliseum, Oakland - December 28, 1980

Houston		0	0	0	- 1		Hou.	Oak.
Oakland	1.1	-		17	371	First Downs	18	12
Oakland	5		0	1.	-	Rushes-Yards	33-97	35-111
Oakland-B	die 17	note y	ind			Passing Yards	178	1.59
				and.	1.1.1.1.	Total Yards	175	250
Houston-C						Had Off Sacked	7-65	3.20
(Bahr kick)	hristen	sen 2	pass	from	Plunkett	Passes	27-15-2	23-8-1
				1.11	Sec. 10	Pums-	9-14.0	9-51.1
Oakland-W	hitting	tou 4	i pas	s froi	n Plunkett	Fumbles Lost	1-1	2-0
(Bahr kick)						Penalities Yards	-8-0-1	14-01
Oakland-B	ahr 571	field g	0.01					
Oakland-1		inter	cept	ion re	mum	4-52,762		

(Bahr kick)

#### INDIVIDUAL LEADERS

RUSHING-Houston: Campbell 27-91, Carpenter 5-9, T. Wilson 1-1-51. Oakland: King 15-55, Van Eeghen 14-46, Whittington 5-11, Jensen 2-0

PASSING-Houston: Stabler 26-15-2, 243 yards, 0 TD: Campbell 1-0-0, 0 yards, 0 TD Oakland: Plunkett 23-8-1, 168 yards, 2 TDs

RECEIVING-Houston: Barber 4-83, Renfro 3-69, Casper 3-34, Carpenter 5-26 Oakland: Whittington 2-64, Chester 2-12, King 1-3\*, Branch 1-33

#### AFC WILD CARD PLAYOFF GAME - 1987 **HOUSTON 23, SEATTLE 20 (Overtime)**

#### Astrodome, Houston - January 3, 1988

Seattle		2	3		11	20		Sec.	Hou.
	1.5	1.5	2	1.00			First Downs	11	27
Houston	5	10	T	0	3	25	Rushes-Yards	11.29	50-17%
Consela 1			and a second		· · · · · ·		Passing Yards	.221	259
Seattle-L (Johnson			11.153	rom	KING		Total Yards	250	137
				44.7			Had QB Sacked	2.16	2-19
Houston-							Passes	59-16-0	32-21-1
Houston-						ick)	Punts	544.5	3.55.0
Houston-	-Zen	dejas	49 h	eld go	at.		Fumbles Lost	1-1	2-1
Seattle-]	ohns	on 33	field	goal			Penalties Yards	3-20	1-25
Seattle-1	ohas	00.41	field	goal			renames varies	3-40	194 A
Houston-			29 pa	iss Ire	in M	(9(31)	A		

Seattle-Largent 12 pass from Krieg (Johnson kick)

Houston-Zendejas 32 field goal

#### INDIVIDUAL LEADERS

RUSHING-Seattle Williams 7-27 Morris 4-2 Houston: Highsmith 12-74, Rozier 21-66, Pinkett 11-29, Wallace 2-11

96 Houston Oilers

PASSENG—Seattle: Krieg 38-16-0, 237 yards, 2 TDs; Williams 1-0-0, 0 yards, 0 TD Houston, Moon 32-21-1, 273 yards, 1 TD

RECEIVING—Seattle: Largent 7-132, Butler 3-73, Skansi 2-13, Williams 2-5 Houston: Givins 7-89, Bill 6-84, Drewrey 3-62, Highsmith 2-17

#### AFC DIVISIONAL PLAYOFF GAME – 1987 DENVER 34, HOUSTON 10

Mile High Stadium, Denver - January 10, 1988

Houston	0	4	0	-	10		Hou.	Den.
Denver	11	10			54	First Downs	20	19
Denrer			. *		- C.	Rushes Yards	26-73	29-01
Denver-Lang	1 200		0.00	in the		Passing Yards	264	255
					ante Lant	Total Yards	.437	316
Denver-Kay.				ay (K	arns kiel	Had QB Sacked	0.0	1-1
Denver-Karli				10		Passes	13-21-2	25-11-1
Houston-Zei					1.2.3	Dunte	3-11.7	2-46.0
Denver-Kay				8 (Ka	elis kick	Fumbles Lost	2.1	0-0
Denver-Karli	5.25 1	ield gr	3,41			Penaltics Yards	10-73	1.35
Houston-Giv	ins 19	7 pass	from	Mos	HT	remannes rarris	tur- a	4.5.4
(Zendejas kie			de la	the		4-75,968		

#### INDIVIDUAL LEADERS

RUSHING—Houston: Rovier 9:25, Pinkett 6-20, Moon 5-15, Highsmith 5:13 Denver: Winder 13-46, Sewell 5-9, Elway 4-8, Bell 2-7

PASSING-Houston: Moon 43-24-2, 264 yards, 1 TD

Denver, Elway 25-14-1, 259 yards, 2 TDs

RECEIVING—Houston: Givins 6-84, Hill 5-93, Duman 4-32, Highsmith 4-20 Deriver: Johnson 4-105, Kay 3-57, Sewell 3-11, Lang 1-25

#### AFC WILD CARD PLAYOFF GAME - 1988 HOUSTON 24, CLEVELAND 23

#### Cleveland Stadium, Cleveland - December 24, 1988

Houston	-		0	10	24
Cleveland	÷.	-ù		1	23
Cleveland-1	Jahr 33	field	goal		
Houston—Pir (Zendejas ki		) pass	s fron	n Mo	001
Houston-Pir	iken D	5 min	(Zen	dejas	(kick)

Houston—White 1 run (Zendejas kick) Houston—Zendejas 49 field goal Cleveland—Slaughter 2 pass from Pagel

Cleveland—Bahr 26 field goal Cleveland—Bahr 28 field goal Cleveland—Slaughter 14 pass from Pagel

(Bahr kick)

(Bahr kick)

First DOWIIS	19	19
Rushes-Yards	35-129	26-68
Passing Yards	205	192
Total Yards	334	260
Had QB Sacked	1-8	0-0
Passes	26-10-5	28-19-1
Pants	4.4	3-35.3
Fumbles fast	2-0	1-1
Penalties Yards	13-118	.0.**

Hou.

Clev.

4-74.9

## INDIVIDUAL LEADERS

RUSHING—Houston: Pinkett 14-82, White 12-50, Moon 6-10, Highsmith 2-5 Cleveland: Byner 9-57, Mack 12-14, Strock 1-0, Pagel 1-(-1) PASSING—Houston: Moon 26-16-3, 213 yards, 1 TD

Cleveland: Pagel 25-17-1, 179 vards. 2 TDs. Strock 3-2-0, 13 yards. 0 TD. RECEIVING—Houston, Hill 5-73, Jeffires 3-52, Duncan 2-55, Pinkett 2-24 Cleveland: Langhorne 6-57, Slaughter 5-58, Byner 3-10, Brennan 2-34

#### AFC DIVISIONAL PLAYOFF GAME - 1988 BUFFALO 17, HOUSTON 10

#### Rich Stadium, Buffalo - January 1, 1989

Houston	0	3.	0		10
Buffalo	0	-	1	4	17

Buffalo—Riddick 1 run (Norwood kick) Houston—Zendejas 35 field goal Buffalo—Thomas 11 run (Norwood kick) Buffalo—Norwood 27 field goal, Houston—Rozier 1 run (Zendejas kick)

	Hou.	Buff.
First Downs	20	18
Roshes-Yards	26-125	29.135
Passing Yards	226	237
Total Yards	.451	372
Had QB Sacked	2-19	1.7
Passes	33-17-1	33-19-1
Punts	6.37.2	4-39.3
Fumbles Lost	5-2	1-0
Penalties Yards	8-(4)	8-57

4-70.532

96 Houston Oilers

#### INDIVIDUAL LEADERS

RUSHING—Houston: Highsmith 5:57, Rozier 13:44, Pinkett 5:15, Moon 5:11 Buffalo: Thomas 7:75, Mueller 7:24, Kelly 3:18, Riddick 9:12 PASSING—Houston: Moon 35:17:1, 2:01 yards, 0 TD

Buffalo: Kelly 35-19-1, 244 yards, 0 TD

RECEIVING—Houston: Jeffres 5-78, Hill-1-62, Harris 2-14, Pinkett 2-21 Buffalo: Reed 6-91, Harmon 5-58, Burkett 3-55, T. Johnson 3-34

#### AFC WILD CARD PLAYOFF GAME - 1989 PITTSBURGH 26, HOUSTON 23 (Overtime)

Astrodome, Houston - December 31, 1989

Pittsburgb	7	- A -	3	-10	3-	26
Houston	0	- Ó	3	14	- 0	25

Pittsburgb—Worley 9 mm (Anderson kick) Houston—Zendejas 26 field goal Houston—Zendejas 35 field goal Pittsburgb—Anderson 25 field goal Houston—Zendejas 26 field goal Pittsburgb—Anderson 30 field goal Pittsburgb—Anderson 48 field goal Houston—Givins 18 pass from Moon (Zendejas kick)

Houston—Givins 9 pass from Moon (Zendejas kick)

Pittsburgb-Hoge 2 run (Anderson kick) Pittsburgb-Anderson 50 field goal

	Pitt.	Hou.
First Downs	17	22
Rushes-Yards	30-177	25-65
Passing Yards	112	315
Total Yards	289	380
Had QB Sacked	1-15	11-0
Passes	35-15-0	18-29.0
Punts	6-25.3	1.33.0
Fumbles/Lost	1-1	3-2
Penalties Yards	5-40	8-15

4-58,300

#### INDIVIDUAL LEADERS

RUSHING—Physburgh: Hoge 17-100, Worley T1-54, Stone 1-22 Houston: Prinkert 8-26, White 7-15, Moon 5-12, Rozier 5-12 PASSING—Pittsburgh: Brister 35-15-0, 127 yards, 0 TD Houston: Moon 48-29-0, 515 yards, 2 TDs

RECEIVING-Pittsburgh: Worley 4-23. Mularkey 3-40, Hoge 3-26, Lipps 3-24

Houston: Givins 11-136, Hill 6-98, Pinkett 3-24, Highsmith 3-21, Jeffires 3-16

#### AFC WILD CARD PLAYOFF GAME - 1990 CINCINNATI 41, HOUSTON 14

Riverfront Stadium, Cincinnati - January 6, 1991

Houston	0	0	7	7	10
Cincinnati	10	10	14	-	-41

Cincinnati—Woods 1 run (Breech kick] Cincinnati—Breech 27 field goal Cincinnati—Green 2 pass from Esiason

(Breech kick) **Cincinnati**—Breech 30 field goal **Cincinnati**—Ball 3 run (Breech kick) **Cincinnati**—Estason 10 run (Breech kick) **Houston**—Givins 16 pass from Carlson

(Garcia kick)

Cincinnati—Kattus 9 pass from Eslason (Breech kick)

Houston—Givins 5 pass from Carlson (Garcia kick)

First Downs	13	24
Rushes-Vands	15-67	11-187
Passing Yards	159	1.62
Total Yards	226	3.19
Had QB Sacked	1:0	0-0
Passes	33-16-1	25-15-0
Pums.	6-12.6	3-4511
Fumbles Lost	2-1	1-12
Penalties Yards.	5-33	1-10

Hau

rin

4-60,012

#### INDIVIDUAL LEADERS

 RUSHING—Houston: Pinkett 5-15, Carlson 4-22 Cincinnati: Esiason 5-57, Green 11-55, Brooks 6-17
 PASSING—Houston: Carlson 33-16-1, 165 yards, 2 TDs Cincinnati: Esiason 20-14-0, 150 yards, 2 TDs; Wilhelm 5-1-0, 12 yards, 0 TDs RECEIVING—Houston: Givins 0-60, Harris 4-57, Jeffres 2-33 Cincinnati: Holman 2-51, McGree 2-25, Katus 2-19

96 Houston Oilers

#### AFC WILD CARD PLAYOFF GAME - 1991 HOUSTON 17, NEW YORK JETS 10

#### Astrodome, Houston - December 29, 1991

New York	17	10	10	11	10		N. Y.	Hou.
Houston	-	14	0	1	17	First Downs	18	-21
nousion						Rushes-Yards.	.23-71	20-71
Houston-Giv			Sec. 1	Acres		Passing Yards	214	232
		10222	inun e	NILA A		Total Yards	285	303
(Del Greco k		N ALLO	Territoria de	i even	alway.	Had QB Sacked	1-7	1-39
New York-To		o pass	trom	10 6	rien	Passes	31-21-3	40-28-1
(Aflegre kick)			1			Punts	2-36.0	2-11.5
Houston-Gi		) pass	from	5104	dD.	Fumbles/Lost	0-0	3-1
(Del Greco k			1.1	1.		Penaltics Yards	5.95	8.55
New York-A								
Houston-De	Gree	0.241	field g	toral		4-61.485		

#### INDIVIDUAL LEADERS

RUSHING—New York: Hector 12-46, Baxter 5-14, O'Brien 2-10 Houston: White 17-65, Moon 3-6 PASSING—New York: O'Brien 31-21-3, 221 yards, 1 TD

Houston: Moon 40-28-1, 271 yards, 2 TDs

RECEIVING—New York: Toon 8-96, Moore 4-70, McNeil 4-23, Boyer 3-20 Houston: Hill 9-77, Givins 6-83, Jeffires 4-19, White 4-31, Duncan 4-24

#### AFC DIVISIONAL PLAYOFF GAME – 1991 DENVER 26, HOUSTON 24

#### Mile High Stadium, Denver - January 4, 1992

Houston	14-		Ű.	Å.	-24
Denver	6	7.	ž	10	26

Houston-Jellices 15 pass from Moon (Del Greco kick)

Houston-Hill 9 pass from Moon (Del Greco kick)

Denver-Johnson 10 pass from Elway (kick failed)

Houston—Dincan 6 pass from Moon (Del Greco kick)

Denver—Lewis 1 run (Treadwell kick) Denver—Treadwell 49 field goal Houston—Del Greco 25 field goal Denver—Lewis 1 run (Treadwell kick) Denver—Treadwell 28 field goal

FIPSE DOWDS	-3	-20
Rushes-Yards	19-97	31-151
Passing Yards	325	267
Total Yards	422	-(18
Had QB Sacked	0-0	0.0
Passes	30-27-1	34-20-1
Punts	1-14.0	2-10.5
Families Lost	0-0	5-0
Penaltics Yards	13-85	6-70

Hon.

Den.

4-75,301

#### INDIVIDUAL LEADERS

RUSHING—Houston White 17-79, Moon 2-18 Denver, Green 17-59, Sewell 4-48, Elway 6-39

PASSING-Houston: Moon 36-27-1, 525 yards, 3 TDs

Denver: Elway 33-19-1, 257 yards, 1 TD; Sewell 1-1-0, 10 yards, 0 TD

RECEIVING-Houston: Jeffires 7-99, Givins 6-111, Duncan 6-40, White 5-55, Hill 2-21 Denver, Johnson 5-78, Young 4-85, Sewell 3-28, Sharpe 3-20

#### AFC WILD CARD PLAYOFF GAME – 1992 BUFFALO 41, HOUSTON 38 (Overtime)

#### Rich Stadium, Buffalo - January 3, 1993

Buffalo-K. Davis I run (Christic kick) Buffalo-Beche 38 pass from Reich

(Christie Mck)

Houston	7	21	7	4	0.	58		Hou.	Buff.
Buffalo	1	10	28	-	4	-41	First Downs	. 27	19
Bujjato	9	100	-0		-		Rushes-Yards	22-82	26-98
-	1.11	and the		Carlos .		Passing Yards	547	268	
Houston-	S		Trass 1	tion	3100		Total Yards	-129	366
				1.1.1			Had OB Sacked	4-24	5-21
Buffalo-							Passes	50.36-2	34-21-1
Houston-			r pa	ss fro	m M	000	Punis	2-24.5	2-35.0
(Del Gre					1.44		Fumbles Lost	2.0	0.0
Houston-			26 p.	ss fro	m Mi	son	Penalties Yards	0,30	a=50-
Houston- (Del Gre			7 pass	s from	n Mo	on	A-75.111		
Houston-			11 58 )	ntere	eptit	on retur	11		

96 Houston Oilers

Buffalo—Reed 26 pass from Reich (Christic kick)

Buffalo-Reed 18 pass from Reich (Christie kick)

Buffalo—Reed 17 pass from Reich (Christie kick)

Houston-Del Greco 26 field goal

Buffalo-Christic 32 field goal

#### INDIVIDUAL LEADERS

RUSHING—Houston White 19-75, Moon 2-7, Gr. Montgomery 1-0 Buffalo: K. Davis 13-68, Thomas 11-26, Gardner 1-5, Reich 1-(-1) PASSING—Houston: Moon 50-36-2, 371 yards, 4 TDs

Buffalo: Reich 34-21-1, 289 yards, 4 TDs

RECEIVING—Houston: Givins 9-117, Jeffires 8-98, Slaughter 8-73, Duncan 8-57 Buffalo: Reed 8-136, Beebe 4-64, Metzelaars 3-43, K. Davis 2-25, Lofton 2-24

#### AFC DIVISIONAL PLAYOFF GAME – 1993 KANSAS CITY 28, HOUSTON 20

#### Astrodome, Houston - January 16, 1994

Kansas City	0	0	7	21	28		K.C.	Hou.
Houston	10	0	0		20	First Downs	18	19
nousion	10		0	10	20	Rushes-Yards	18-71	14-39
Houston-Del	e	- 10.1				Passing Yards	285	238
						Total Yards	354	277
Houston-G. 1						Had QB Sacked	2-16	9.68
(Lowerv kick)		7 pas	is fro	m Me	ontana	Passes	38-22-2	13-32-1
					Punts	5-45.0	5-48.6	
Houston-Del						Fumbles/Lost	0-0	7-2
(Lowery kick)		en 11	pass	from	Montana	Penalties/Yards	7-51	3-63
(Lowery kick)		- 18 p	ass f	rom	Montana	<b>A</b> 64.011		
Houston-Giv (Del Greco ki		oass fi	mom	Moor	1			

Kansas City-Allen 21 run (Lowery kick)

#### INDIVIDUAL LEADERS

RUSHING—Kansas City: Allen 14-74, Anders 1-0, Montana 1-(-1), Krieg 2-(-2) Houston: Moon 3-22, G. Brown 11-17

PASSING—Kansas City: Montana 38-22-2, 299 yards, 3 TDs Houston: Moon 43-32-1, 306 yards, 1 TD

RECEIVING—Kansas City: Birden 6-60, Davis 5-96, Cash 4-80, Barnett 2-24, McNair 2-9, Allen 1-12, Hayes 1-9, Jones 1-9

Houston: Jeffires 9-88, Givins 7-63, Wellman 6-80, Duncan 6-49, G. Brown 4-26



96 Houston Oilers

HISTORICAL HIGHLIGHTS

#### 1959

August 3-K.S. "Bud" Adams, Jr., announces Houston's entry into the American Football League.

August 15-AFL formally organized with six cities: Los Angeles, New York, Denver, Dallas, Houston and Minneapolis-St Paul.

October 31-Adams names the team "Oilers" - "for sentimental and social reasons."

November 22—AFL conducts first player draft. Oilers select Heisman Trophy winner Billy Cannon of LSU.

December 8-Oilers sign first players. Don Hitt and Tony Banfield, both of Oklahoma State.

#### 1960

**January 1**—Oilers sign their first draft choice in LSU's Billy Cannon. **January 3**—Oilers name former Cleveland great Lou Rymkus as first head coach.

February 20-Oilers sign veteran pro quarterback George Blanda.

March 8—Houston School Board approves lease of Jeppesen Stadium to K.S. "Bud" Adams, Jr., and gives permission to increase seating capacity from 22,000 to 36,000.

June 21-Court rules that Billy Cannon will play with the Houston Oilers.

July 15—Houston opens first training camp at the University of Houston with daily practices to be held at Busch Field during season.

August 6-Ollers lose 27:10 to Dallas Texans in first preseason game at Tulsa.

August 20-Oilers defeat Denver 42-5 before 18,500 in home debut at Jeppesen.

September 11—Oilers win first regular season contest 37-22 over Oakland at San Francisco. Charles Hennigan scores first Oiler TD on a 13yard pass from George Blanda. Dave Smith scores first Oiler rushing TD on 8-yard run.

December 11-Oilers clinch AFI. Eastern Division title with 31-23 win over Buffalo at Houston.

December 29-Lou Rymkus named AFL's first Coach of the Year.

#### 1961

January 1—Oilers win first AFL Championship by defeating Los Angeles Chargers 24-16 before 32,000 fans at Jeppesen Stadium. Billy Cannon is named game's MVP. Blanda completes 16 of 32 passes for 301 yards and three TDs. Winning players share: \$1,016.42.

September 9—Oilers open regular season with a 55-0 rout of Oakland at Jeppesen despite threats from Hurricane Carla.

October 16-Wally Lemm replaces Lou Rymkus as head coach after Oilers open with 1-3-1 record.

**October 22**—Oilers defeat Dallas Texans 38-7 in first outing under Wally Lemm. George Blanda comes off the bench to throw three TD passes, kick 53-yard field goal and three PAT's.

**October 29**—George Blanda sets AFL passing record with 464 yards on 18 of 32 for four TDs as Oilers win 28-16 at Buffalo.

November 19—George Blanda throws seven touchdown passes against New York in 49-13 win to set AFL-record and the all-time prorecord.

**December 3**—Ollers defeat previously unbeaten San Diego 33-13 before Houston's largest crowd, 37,845. Charles Hennigan catches 10 passes for 214 yards and three TDs. George Blanda hits on 20 of 34 attempts for 351 yards and four TDs and kicks AFL-record 55-yard field goal.

**December 17**—Ollers win second straight Eastern Division erown by beating Oakland 47-16 in Oakland. Ollers become first pro team in history to score over 500 points in one season with 513 points in 14 games.

December 20-Wally Lemm is named AFL Coach of the Year

December 23—George Blanda is named AFI. Player of the Year. December 24—Oilers win second straight AFI, title, defeating Chargers

10-3 at San Diego. Billy Cannon wins MVP award for second straight year. Winning players share: \$1,724.00.

#### 1962

February 23-Wally Lemm resigns to become the head coach of St. Louis Cardinals.

March 5-Oilers name Frank "Pop" Ivy as head coach:

96 Houston Oilers

September 16-Oilers lose to Boston 34-21 in first pro game in historic Harvard Stadium.

October 14-Oilers set AFL scoring record with 56-17 win over New York as George Blanda throws six TD passes.

December 15-Oilers win third consecutive Eastern Division title with 44-10 victory over New York. Charlie Tolar gets 107 yards on 18 carries to become the first Oiler back to gain over 1,000 yards in a season. Oilers compile best regular season record in club's history with 11-3 mark. December 23-Oilers lose AFL title to Dallas Texans 20-17 in historic six-quarter game.

#### 1963

December 15-Ollers lose 52-19 at Boston in "Pop" lyy's final game as head coach.

#### 1964

March 1-Oilers announce building of a new training site at Fanntn and Braeswood.

June 2-Frank "Pop" by relieved of head coach-general manager dutics. "Bud" Adams names Sammy Baugh as head coach and Carroll Martin as general manager.

July 15-Oilers open training camp at new site-Fannin and Bracswood.

September 8-Oilers trade Billy Cannon to Oakland for Bob Jackson. Sonny Bishop and Dobie Craig.

September 13-Rookie Sid Blanks sets AFL record with 91-yard 115 run against New York at Houston

December 18-Sammy Baugh resigns as Oiler head coach.

December 20-Oilers play final game in Jeppesen Stadium, defeating Denver 34-15 to end season with 4-10 record. Charles Hennigan catches 101st pass of season to set new all-time pro record. December 22—Hugh "Bones" Taylor named Oiler head coach as Sam-

my Baugh stays on staff as assistant.

#### 1965

June 5-Oilers announce they will not play in Harris County Dome Stadium because of "unrealistic lease agreement." Sign five-year lease with Rice University for use of Rice Stadium.

#### 1966

January 13-K.S. "Bud" Adams, Jr., names Don Klosterman as Oilers' Executive Vice-President and General Manager.

January 29-Wally Lemm is named Oiler Head Coach by Dan Klosterman.

June 8-Oilers sign Ernie Ladd; Commissioner awards Willie Frazier and Pete Jaquess to San Diego in compensation.

June 9-The AFI, and NFI, announce plans to merge into one league by 1970. Common draft and championship game are scheduled immediately.

September 3-Oilers open regular season play with 45-7 home victory over the Denver Broncos. Denver was held to no first downs, an AFL record.

#### 1967

March 14-First common draft between AFL and NFL: Ollers take Michigan State All-America George Webster as their No. 1 choice.

April 2-Oilers announce they will hold 1967 training camp at Schreiner Institute in Kerrville, Texas. Only third time in history Oilers will have trained outside Houston.

December 17-Oilers clinch Eastern Division title with 24-17 win over San Diego at Rice Stadium and become first team to go from cellar to division title in one season, a feat accomplished with 15 rookies on the squad.

December 20-Four Oilers are named to All-AFL team. DE Pat Holmes. CB Miller Farr, G Bob Talamini and rookie LB George Webster named to AFL elite unit.

December 23-Oiler LB George Webster is unanimous choice as AFL's Defensive Rookie of the Year.

December 31-Oakland Raiders break open close game in second quarter and wallop Oilers 40-7 in AFL Championship Game. Only Oiler TD comes in fourth quarter on pass from Pete Beathard to Charles Frazier.

96 Houston Otlers

February 10—Oiler owner K.S. "Bud" Adams. Jr., announces that Oilers will move to the Harris County Dome Stadium for the 1968 season. Contract with Rice will be settled.

#### 1969

**January 25**—Otler LB George Webster is one of four AFL players named to Pro Football Writers Association's first combined All-Pro team. **April 15**—Jim Norton, last of the original Houston Otlers, announces his retirement after nine years and Otler owner K.S. "Bud" Adams, Jr., retires his #45 jersey.

**December 14**—Oilers need victory over Boston in Astrodome to assure playoff spot as runner-up team in Eastern Division despite 5-6-2 record Oilers come from behind to take 27-23 triumph.

December 21-Oilers lose bid for championship in 56-7 loss to Oakland in playoff game. Daryle Lamonica hurls six TD passes for Raiders.

#### 1970

January 15—Oiler LB George Webster named to Pro Football Hall of Fame's All-Time AFL defensive unit. The three-year Oiler veteran was youngest player named to the team.

June 30—Oiler veterans join NFL Players Association strike. Owners bar veterans from training camps. Dispute revolved around pension plan.

July 14—Oilers open training camp at Schreiner Institute in Kerrville, Texas with only rookies reporting.

August 3-Veterans report to training camp after settlement of NFL-NFLPA pension dispute.

August 29—Oilers defeat Dallas Cowboys 37-21 in Astrodome as Jerry LeVias scores three touchdowns in game.

November 1—Oiler Head Coach Wally Lemm, who led Oilers to AFL title in 1961 and to Eastern Division title in 1967, announces he will retire at the end of 1970 season.

#### 1971

January 21-Oller owner K.S. "Bud" Adams, Jr., names Ed Hughes to be the sixth head coach in Oller history.

January 26—Oilers trade RB Hoyle Granger, T Terry Stoepel and DE Charles Blossom to New Orleans for DT Dave Rowe and WR Ken Burrough.

January 28—The Oilers, who pick third behind Boston and New Orleans in the college draft, select QB Dan Pastorini of Santa Clara in the first round and grab QB Lynn Dickey of Kansas State in the third round.

May 5—Oilers name John W. Breen as general manager, replacing Bob Brodhead. Breen was the first employee hired by Oiler owner K.S. "Bud" Adams, Jr., in 1959 when the American Football League was formed.

**December 12**—5 Ken Houston ties all-time pro record for touchdowns on interceptions with theft against Buffalo in Oilers' 20-14 victory. Houston tied record of seven set by Erich Barnes and Herb Adderley.

**December 19**—Ollers close out season with third straight victory by blasting San Diego 49-33 for highest point production since 1963. S Ken Houston establishes all-time pro record with two touchdowns on interceptions. The five-year veteran intercepted successive John Hadl passes in the third quarter and returned them for touchdowns of 35 and 29 yards to run his career total to 9. His four returns of interceptions for TDs in one year is also an NFL record.

December 24—Offer DE Elvin Bethea and 5 Ken Houston are named to AFC Pro Bowl squad. It is second straight selection for Houston.

December 30—Oilers name former Florida State and Rice University coach Bill Peterson as their new head coach.

#### 1972

March 21-K.S. 'Bud" Adams, Jr., spearheads a drive which lands the 1974 Super Bowl game for Houston. The game will be played in Rice Stadium on January 13, 1974.

April 9-Walt Schlinkman is named by Oilers as Director of Player Personnel.

October 1-Oflers stun Joe Namath and New York Jets 26-20 in the Astrodome for only victory of 1972 season

#### 1973

March 2—Veteran coach and front office executive Sid Gillman accepts position of Executive Vice-President and General Manager of Houston Oilers, replacing John Breen who retired.

96 Houston Oilers

**October 16**—Bill Peterson is fired as head coach of Oilers after 48-20 loss to Denver, making Peterson's regular season record in 1 1/2 years 1-18. Sid Gillman assumes dual role of General Manager Head Coach for the rest of year.

November 5—Ollers win only game of 1973 season, 31-27, over Baltimore Colts as QB Lynn Dickey completes 22 of 32 passes for 340 yards and three touchdowns.

December 19-Oiler DE Elvin Bethea named to Pro Bowl team for third straight year.

#### 1974

January 18—Sid Gillman announces decision to remain as General Manager/Head Coach for at least one more season, ending speculation that a new head coach would be named.

February 8—Former New Orleans and New York Jets coach Ed Biles joins Oilers as defensive assistant.

March 7—O.A. "Bum" Phillips, a veteran Texas high school and college coach who was with Sid Gillman at San Diego, is hired by Oilers as defensive coordinator.

**August 28**—Oiler T John Matuszak tries to jump his contract and sign, with World Football League Houston Texans. Ollers obtain temporary restraining order and present it to Matuszak at Texans' game with New York Stars. Matuszak is put on inactive list until trial.

September 5—Oilers and WFI. Texans meet in court over John Matuszak dispute.

September 9—State District Judge Arthur Lesher grants temporary injunction against John Matuszak playing for any other team than Oilers until further court hearings. Matuszak remains on inactive list.

**September 15**—Oilers open regular season with 21-14 win over San Diego, Houston's first regular season home victory since October 1, 1972.

**October 22**—Oilers trade John Matuszak and No. 3 draft choice to Kansas City for Curley Culp and draft choice, ending court battle.

**December 15**—Oilers defeat Cleveland for first time in history, 28-24, and complete a 7-7 season, the best in Houston since 1968.

#### 1975

January 25-O.A. "Bum" Phillips named Oiler head coach by Sid Gillman who says he will remain in single role as general manager.

February 14—Sid Gillman leaves Oilers as general manager by mutual consent with owner "Bud" Adams. Bum Phillips adds title of general manager to head coaching duties.

September 21—Oilers open 1975 NFI, season with 7-0 win over New England Patriots, Only TD was fumble return for score by Offers' Willie Germany in first quarter.

October 12-Houston scores its first win in history at Cleveland with 40-10 triumph.

October 19—Oilers come from behind to defeat Washington 13-10 in Astrodome for first win ever over NFC team.

November 16—Oilers get 20-19 win over Miami as Billy Johnson ties all-time pro record for return TDs in one season (4).

**December 21**—Oilers close out finest season since 1962 with 21-10 win over Cleveland, giving Bum Phillips a 10-4-0 record in his first year as a head coach. Oilers set a new home attendance record, averaging 48,000 in seven home games.

#### 1976

February 10—Wade Phillips, son of Head Coach Bum Phillips, named to Oiler coaching staff as LB coach. Phillips had been an assistant at University of Kansas.

April 1—Offers lose Fred Hoaglin. Mark Cotney and Jesse O'Neal in NFL expansion draft.

April 2—Oilers trade QB Lynn Dickey to Green Bay for QB John Hadl, CB Ken Ellis, draft choices and cash.

#### 1977

January 14—Head Coach and General Manager Bum Phillips announces the appointment of Ken Shipp as offensive coordinator with King Hill becoming receiver coach and the appointment of Jue Bugel as offensive line coach.

February 2-Pat Peppler is named assistant general manager.

**October 9**—Oilers march into first place in the AFC Central Division after whipping Pittsburgh 27-10 at the Astrodome, but lose Dan Pastorini to an ankle and back injury.

96 Houston Oilers

November 13—Oakland holds off Oilers 54-29 as Houston DE Elvin Bethea suffers a broken arm after playing in 135 consecutive games, a team record.

#### 1978

January 7—Owner K.S. "Bud" Adams, Jr., announces the appointment of Ladd K. Herzeg as Senior Vice-President and Chief Administrative Officer of the Houston Oilers.

January 24-Curley Culp. Ken Burrough. Billy Johnson and Robert Brazile play for AFC on Pro Bowl team.

April 15—Offers announce a long-term contract with Texas State Network to air Offer games.

April 24—Oilers trade three draft picks and TE Jimmie Giles to Tampa Bay for rights to 1978 number one draft selection in order to choose Texas All-America and Heisman Trophy winner Earl Campbell.

**October 23**—Houston ends Pittsburgh's seven-game win streak with Monday night victory over the Steelers, 21-17. It marks Houston's first win ever on Monday Night Football.

November 12—Houston comes from 23-0 deficit to capture 26-23 win over New England Patriots.

November 20—Earl Campbell rushes for a touchdowns against Miami Dolphins in Oilers' 35-30 victory. Campbell's two Monday night appearances net him 7 of his 13 season TDs.

**November 26**—Earl Campbell gains 100 yards rushing vs. Cincinnati before home crowd to tie NFL record for most 100-yard games by a rookie – 7 (ties Franco Harris and Don Woods). Also breaks Oiler single season records for most yards rushing (Hoyle Granger, 1,194 yards in 1967) and most rushing attempts (Charlie Tolar, 224 yards in 1962).

December 10-Houston captures 17-12 decision over New Orleans Saints to clinch berth in AFC Wild Card game versus Miami

December 24—Houston wins first playoff game since 1961 by defeating Miami 17-9 in the Orange Bowl.

December 31-Ollers continue playoff march with 31-14 win against New England before 61,297 chilled fans in Foxboro, Mass.

#### 1979

January 7—Houston playoff dreams end as Pittsburgh takes 34-5 victory in AFC Championship Game. Oilers welcomed by 50,000 loyal fans in the Astrodome as radio station KILT sponsors homecoming.

January 30-Earl Campbell, Elvin Bethea, Robert Brazile and Curley Culp represent Houston in the Pro Bowl in Los Angeles.

August 3—Oiler T Greg Sampson undergoes brain surgery which signals the end to a promising career.

December 10—Before national television audience, Houston deleats division nemesis Pittsburgh 20-17, giving Oilers spot in 1979 playoffs.

**December 17**—Several Ollers lock up individual titles: Earl Campbell is NFL rushing champion for the second consecutive year; Mike Reinfeldt captures the crown for most interceptions in NFL with 12; Toni Fritsch is the most accurate field goal kicker, connecting on 21-25 attempts; and Jesse Baker leads the AFC in QB sacks with 15 1/2.

**December 23**—In first playoff game played in Houston since 1962, Oilers defeat Denver Broncos 13-7. Key offensive players Earl Campbell. Dan Pastorini and Ken Burrough are all injured, and their status for the following game versus San Dicgo is questionable.

**December 29**—Oilers defeat San Diego 17-14 without injured Earl Campbell. Dan Pastorini and Ken Burrough. Backup QB Gifford Nielsen plays conservative offense as Rob Carpenter, who was injured earlier in the week and was on crutches the night before the game, gains 67 yards rushing in his best effort of the season. The big star of the game is S Vernon Perry as he intercepts an NFL-record four passes in a playoff game.

#### 1980

January 6—In a rematch of the 1978 AFC Championship Game, the Steelers win 27-13 in a game that saw a controversial call keep Mike Renfro from scoring what would have been tying score late in third quarter.

**January** 7—In the wee hours of the morning, the Oilers return from Pittsburgh to an excited throng of 70,000 people at the Astrodome.

January 28-Six Oilers represent Houston in the Pro Bowl RB Earl Campbell, T Leon Gray, PK Toni Fritsch, LB Robert Brazile, S Mike Reinfeldt and DE Elvin Bethea

**September 15**—Before the largest stadium crowd to ever witness an Oilers' game (80,243). Houston defeats the Browns in Cleveland Stadium 16-T. The game was also televised before a national audience on Monday Night Football.

96 Houston Oilers

**October 14**—Oilers acquire All-Pro TE Dave Casper from Oakland for undisclosed draft picks.

**October 19**—Earl Campbell becomes only the second RB in the history of the Oiler franchise to rush for over 200 yards in a single game when he leads the Oilers to a 21-14 triumph over Tampa Bay with 206 yards. Club rushing record for single game is 216 yards by Billy Cannon (Dec. 10, 1961 vs. New York Titans)

**October 26**—Earl Campbell ties NFI. record for most consecutive 200yard games rushing (two) with 202 yards vs. Cincinnati in the Astrodome. Campbell now shares record with O.J. Simpson (Buffalo, 1973, 1976). Oilers defeat Bengals 23-3.

**December 4**—Houston's defense shuts out the Pittsburgh Steelers 6-0. Toni Fritsch provides all the points the Oilers need with two field goals. This marked the third evening prime time win of the season for the Oilers as the game was played in the Astrodome before a sell-out crowd and a national television audience. It marked the first shutout registered by the Oilers since a 17-0 win over the Chicago Bears. (November 6, 1977).

**December 21**—Otlers elinch third playoff spot in as many years with 20-16 victory over the Minnesota Vikings in the Astrodome. Earl Campbell sets NFL record by rushing for over 200 yards in single game four times in one season. He finishes season with 1,934 yards, second highest total in NFL history behind O.J. Simpson's 2,003 yards in 1975. The Oilers must wait until the final game of the season to see who their playoff opponent will be, as their 11-5 record equals that of division foe Cleveland, but Oilers become Wild Card participant due to tie-breaker procedures.

**December 28**—Oilers season comes to an end with disappointing AFC. Wild Card loss at the hands of the eventual Super Bowl champion Oakland Raiders. The loss marks the third consecutive year that the Oilers have been eliminated from the playoff picture by the eventual Super Bowl champions (Pittsburgh Steelers in both 1978 and 1979).

**December 31**—K.S. "Bud" Adams Jr., relieves Bum Phillips of his duties as Head Coach and General Manager. Ladd K. Herzeg is promoted from post of Senior Vice-President/Chief Administrative Officer to the position of Executive Vice-President and General Manager of the Oilers.

#### 1981

January 3-Oilers announce the selection of Ed Biles as their new head coach. Biles had been Oilers' defensive coordinator since 1975.

February 8—Dick Nolan, former Head Coach for the New Orleans Saints and the San Francisco 49ers, is named defensive coordinator.

February 15—Mike Holovak is named as Assistant General Manager by the Oilers.

September 6—Oilers defeat Rams at season opener at Los Angeles 27-20 as rookie Willie Tullis returns kickoff 95 yards for score in final minute of game. Win gives Ed Biles his first as head coach of NFL club.

#### 1982

January 19—Former All-Pro S Ken Houston returns to Oilers as defensive assistant assigned to work with the DBs. Houston had been All-Pro performer before being traded to Redskins where he retired following 1980 season.

January 31—Oilers open 2.5 million dollar training facility less than two miles from Astrodome, Owner-President K.S. "Bud" Adams, Jr., provides funds for what must be considered one of top facilities in the NFL.

**February 3**—Oilers announce new three-year contract with Mutual Broadcasting System for radio rights to Houston's games. KTRH-AM in Houston will serve as flagship station.

March 18—Oilers announce that head coach Ed Biles has been given a contract extension. Terms of the contract were not released.

April 28—Oilers select Penn State G Mike Munchak in first round of NFL draft. It is the first number one choice in the draft that Oilers have had since Earl Campbell was selected in first round in 1978.

May 3—Computer added to Oilers lineup to assist club with player personnel, college scouting, ticket and business operations as well as many other functions within the organization.

September 17—Oilers acquire QB Archie Manning from New Orleans Saints in one-for-one swap for T Leon Gray.

September 20-NFL Players Association strike announced.

November 16-Settlement of 57-day player strike announced by NFL-Management Council and NFL Players Association.

96 Houston Oilers

January 2—Oilers fall to Cincinnati Bengals 35-27 to conclude 1982 regular season play. This game was re-scheduled from November 14 (canceled due to players' strike).

January 25—Chuck Studley joins Oilers as defensive coordinator after successful stints with San Francisco 49ers (Super Bowl champs following '81 season) and Cincinnati Bengals.

**February 1**—Oilers perennial All-Pro DE Elvin Bethea decides not to retire following 1982 season and will return for his 16th year in the NFL, all with the Oilers.

**February 2**—Oilers announce promotion of Mike Holovak from Assistant General Manager to VP/Player Personnel. Holovak's contract with the club is extended through the 1986 season.

April 6—Jerry Trupiano, Wally Lemm (former Oilers Head Coach) and John O'Reilly named to Oilers radio broadcast team. KTRH in Houston will again serve as the flagship station for the Oilers/Mutual Radio Network.

April 23—The Oilers announce trade of their second pick in first round to Los Angeles Rams for the third pick overall in draft. Oilers receive Rams' fourth round choice in 1983 and fourth round choice in 1984 for moving down one notch in first round.

April 24—The Oilers announce their second trade in as many days involving Oilers' first-round draft pick. Oilers trade third choice overall in first round to Scattle for ninth choice overall in first round plus Scahawks' second and third round picks in 1983 (combining trades of April 24-25, Oilers moved from second position in first round to ninth and acquired Seahawks' second and third round choice in 1983 and Rams' fourth round choice in 1983 and 1984, a total of four additional picks).

April 26—Oilers select T Bruce Matthews from USC in round one of NFL draft with the ninth choice in the round. Also, for first time since 1969, the Oilers had each of their choices through the first nine rounds.

August 4—In preseason opener, ceremonies honoring Elvin Bethea's sixteen years with the club occur at halftime. Bethea's jersey, #65, will be retired at the conclusion of the season.

October 10-Head Coach Ed Biles resigns after 2 1/2 years as head coach.

October 11-The Oilers appoint Defensive Coordinator Chuck Studley as interim head coach.

October 20-Oilers trade QB Archie Manning and TE Dave Casper to Minnesota for second and fourth round picks in 1984 draft.

December 18—Offers close season with 20-10 loss at Baltimore (Colts' final game played in Baltimore before moving to Indianapolis).

#### 1984

January 3-The Oilers name Hugh Campbell as new head coach.

January 30—Announcement is made that Kay Dalton will remain as offensive coordinator and also that Jerry Glanville will become new detensive coordinator.

February 3—The Oilers announce that they win the "recruiting war" for free agent QB Warren Moon.

**February 10**—Entire organization loses tremendous friend with the passing of radio talk-show host John Breen. Breen was first employee hired by the Oilers in 1959 and served in numerous front office capacities, including General Manager and Director of Player Personnel.

May 1—Oilers officially select Dean Steinkuhler and also draft a total of 14 players during the one-day marathon. Of the 14 selected, 10 were defensive players.

September 6—Oilers and City of Houston celebrate 25th season of professional football at "Silver Salute," which is held on the floor of the Astrodome. The black-tie gala consists of dinner, dancing and an auction with all proceeds benefiting the Ronald McDonald House. This date is also proclaimed "Houston Oilers Day" by Mayor Kathryn J. Whitmire.

**October 9**—Oilers trade RB Earl Campbell to New Orleans Saints for first round choice in 1985 draft. The Oilers also obtain C Jim Romano from Raiders for Houston's third and sixth round picks in 1985.

**October 26**—Oilers announce that KODA-FM will be new flagship station for Oilers' radio broadcasts beginning in 1985. The Oilers and KO-DA-FM sign a multi-year contract.

**November 11**—Qilers defeat Chiefs 17-16 in Kansas City after losing opening ten games of the season as Hugh Campbell gets first win as NFL head coach.

**November 18**—Houston wins second consecutive game as Jets fall by a 51-20 margin in the Astrodome. Warren Moon again hits for over 70% of his attempts (20 of 28 for 71%) and throws for three TDs. Larry Moriarty rushes for 138 yards for second consecutive 100-plus yard game.

96 Houston Oilens

**December 2**—Houston defeats Steelers in overtime thriller 23-20 for third win in four weeks before home crowd. Joe Cooper kicks winning field goal with 5:53 elapsed in extra period. It is the first overtime loss in Steeler history.

**December 12**—G Mike Munchak is selected to play in the AFC-NFC. Pro Bowl game in Honolulu.

**December 17**—Warren Moon completes his first NFL season with 3,338 yards passing, breaking the team record set by George Blanda in 1961 (3,330). Tim Smith's 1,141 yards receiving enabled him to become third player in Oilers' history to post consecutive 1,000 yard receiving seasons after gaining 1,176 in 1983. Bill Groman (1960-61) and Charlie Hennigan (1963-64) were the others.

#### 1985

July 1—The Oilers sign 1983 Heisman Trophy winner Mike Rozier. Rozier was selected by the Oilers in the first round of the 1984 Supplemental Draft of USFL players.

July 2—WR Drew Hill is acquired by the Oilers in a trade with the Los Angeles Rams.

**August 3**—The Oilers battle the New York Giants in the annual NFL Hall of Fame Game in Canton, Ohio, with the Giants winning 21-20. The game also makes radio history as the first stereo broadcast of an NFL game on KODA-FM.

**December 9**—Hugh Campbell is relieved of his duties as head coach. The club names Defensive Coordinator Jerry Glanville as interim head coach for the season's remaining two games.

#### 1986

January 2—The Oilers release seven assistant coaches from their employment contracts. The seven coaches are John Devlin, Joe Faragalli, Gene Gaines. Ken Houston, Bruce Lemmerman, Bob Padilla and Al Roberts.

January 20—Jerry Glanville signs a five-year contract as Head Coach of the Oilers. Glanville served the final two 1985 games as interim head coach in addition to serving as defensive coordinator since 1984.

February 2—G Mike Munchak starts for the AFC in the annual Pro-Bowl in Honolulu, Hawaii.

February 6-Floyd Reese is named as the Oilers' LB coach.

April 29—The Oilers select Purdue QB Jim Everett with their first selection in the 1986 NFL Draft. The team follows by selecting Louisville WR Ernest Givins in the second round and RB Allen Pinkett of Notre Dame in the third round.

**August 30**—The Oilers defeat the Dallas Cowboys 17-11 to finish the preseason with a 4-0 record. It marks the first time since 1965 that the Oilers have completed their preseason schedule undefeated.

**September 18**—The Oilers trade QB Jim Everett, the third player selected in the 1986 draft, to the Los Angeles Rams in exchange for G Kent Hill, DE William Fuller, the Rams' number one draft choices in 1987 and '88 and L.A.'s fifth rounder in 1987.

**December 21**—Houston concludes the 1986 season on a positive note, defeating the Buffalo Bills 16-7. WR Drew Hill catches five passes for 114 yards giving him 1,112 yards for the season as he joins rookic Ernest Givins (1.062 yards) to form the 19th tandem in NFI, history to each surpass the 1.000-yard receiving mark. In addition, QB Warren Moon throws for 208 yards to finish the year with 3,489 yards and break his own single season club record. PK Tony Zendejas connects on all three of his field goal attempts and his 22 three-pointers establishes a new Oiler high.

#### 1987

July 1—The Oilers announce plans to retire the #34 jersey of former RB Earl Campbell, the leading rusher in club history. The ceremony is scheduled for August 13.

**October 4**—The Oilers win their first "replacement" game in Denver 40-10 as QB Brent Pease throws for 260 yards and a TD and LB Eugene Seale returns an interception 73 yards for a touchdown.

Seale returns an interception 73 yards for a touchdown. **October 25**—With the players' strike over, the Oiler "regulars" return to action with a 37-33 win over the Falcons as RB Mike Rozier rushes for 144 yards while rookie WR Curtis Duncan catches two TD passes including the game-winner.

**October 28**—First round draftee FB Alonzo Highsmith ends his holdout by agreeing to a multi-year contract.

November 3—The Oilers acquire veteran T Bruce Davis from the Raiders for what later becomes a 1988 second-round draft choice.

96 Houston Oilers

November 4-1/G Bruce Matthews ends his holdout by agreeing to terms with the Oilers.

**November 15**—The Oilers earn their first victory in Three Rivers Stadium since 1978, beating the Steelers 23-3 as QB Warren Moon completes 16 of 22 passes for 239 yards and two TDs.

**December 15**—Along with several prominent Houston business leaders, K.S. "Bud" Adams, Jr., holds a press conference to announce that the goal of marketing 75% of the new Columbia Suites by December 15 has been met.

**December 23**—The Oilers place three players on the AFC Pro Bowl roster, their largest contingent since 1981. Chosen to play in the Honolulu all-star game are S Keith Bostic, G Mike Munchak and RB Mike Rozier.

**December 27**—The Oilers clinch their first playoff berth since 1980 as they defeat the Bengals 21-17 before an SRO crowd at the Astrodome. Rookie FB Alonzo Highsmith scores two TDs and QB Warren Moon throws his 21st scoring pass of the season. That marks the most TD passes by an Oiler since George Blanda tossed 24 in 1963.

#### 1988

January 3-In an AFC Wild Card Playoff, the Oilers defeat the Seahawks 23-20 in overtime on Tony Zendejas' 42-yard field goal.

January 10—The Oilers' season ends as the Broncos defeat them 34-10 in an AFC Divisional Playoff before 75,968 fans in Mile High Stadium. April 21—The Oilers acquire DE Sean Jones from Raiders along with LA's second-round draft choice. Houston gives up one of its first-round draft picks, a fourth rounder and changes places with Raiders in the third round.

May 6—The Oilers announce that they will hold training camp at Southwest Texas State University in San Marcos. SWTSU thus becomes the Oilers' eighth training camp site since the team's inception in 1960.

May 17-Oilers re-assign Mike Holovak to Assistant to the General Manager.

July 11—The Oilers name Dick Corrick as Director of College Scouting. Corrick joins the Oilers after working for the Green Bay Packers since 1971.

August 29—The Oilers complete the third undefeated preseason in their history (1965, 1986) beating the Dallas Cowboys 54-10.

November 7-The Oilers appear on Monday Night Football for the first time since 1982 and defeat the Cleveland Browns 24-17.

**December 14**—The rosters for the AFC-NFC Pro Bowl are released and feature eight Oilers including DE Ray Childress, WR Drew Hill, G Bruce Matthews, QB Warren Moon, G Mike Munchak and RB Mike Rozier.

December 24—The Oilers beat the Cleveland Browns 24-23 in an AFC. Wild Card Playoff Game as RB Allen Pinkett scores two touchdowns.

#### 1989

January 1—In an AFC Divisional Playoff Game, the Oilers drop a 17-10 decision to the Bills before 79,532 fans at Rich Stadium in Buffalo. February 1—Executive Vice-President/General Manager Ladd K. Herzeg announces his resignation.

**February 2**—The Oilers announce the promotion of Mike Holovak to General Manager, replacing Ladd Herzeg. Also, under NFL's new "Plan B" free agency, 21 Oilers are left unprotected while 37 are protected.

February 22—The Otlers name Kevin Gilbride to the post of Quarterbacks Coach. He joins the club after serving as Offensive Coordinator at East Carolina.

April 1—The Ollers end up losing 15 players and signing seven under the NFL's first "Plan B" free agency system.

April 7-The Oilers sign QB Warren Moon to a new long-term con-

September 24—Despite a sellout crowd in the first game in the newlyexpanded Astrodome, the Oilers lose to the Buffalo Bills, 47-44 in OT.

**October 1**—The Oilers defeat the Miami Dolphins 39-7 as QB Warren Moon completes a career-best 82.6% of his passes (19/25). In addition, Houston's defense holds Dolphin QB Dan Marino to his worst game as a starter (11/29, 103 yds.).

**October 22**—The Oilers record the ninth shutout in club history and their first in nine years (spanning 132 games) with a 27-0 whitewash of the Pittsburgh Steelers. Pittsburgh manages just 132 total yards, the fewest yards allowed by Houston in 12 seasons.

**December 3**—The Oilers win at Pittsburgh 23-16 despite a blizzard and windchill temperatures of -20 degrees. RB Lorenzo White's one-yard run with 21 seconds remaining wins it as the Oilers claim sole possession of first place after the season's 13th game for the first time since 1967

96 Houston Oilers

**December 10**—The Oilers honor their 30th Anniversary "Dream Team" while defeating the Tampa Bay Buccaneers 20-17.

December 20-G Bruce Matthews, QB Warren Moon and G Mike Munchak are named starters for the February 4 Pro Bowl.

**December 23**—In a regular season finale battle for the AFC Central Division title, the Oilers lose to the Cleveland Browns 24-20 on RB Kevin. Mack's TD with 39 seconds left. The Oilers fall short after battling back from a 17-0 deficit as QB Warren Moon establishes personal bests for attempts (51), completions (32) and yards (414, most since George Blanda's 418 (n 1961). Oilers set all-time single season attendance record with 451,027 fans, eclipsing 411, 652 in 1978. **December 31**—In an AFC Wild Card playoff game, the Oilers lose a 26-

**December 31**—In an AFC Wild Card playoff game, the Oilers lose a 26-23 OT decision to the Pittsburgh Steelers as PK Gary Anderson kicks a 50-yard field goal, Houston WR Ernest Givins catches 11 passes for 136yards and two TDs.

#### 1990

January 6-Jerry Glanville leaves his position as Oilers' head coach by "mutual agreement,"

January 9—Jack Pardee signs a five-year contract to become the 14th head coach in Houston Oiler history. Pardee joins the Oilers after enjoying a successful three seasons as the head coach at the University of Houston.

January 12—Head Coach Jack Pardee announces the hiring of three of his University of Houston assistant coaches to Oiler posts. Named to Pardee's Oiler staff are Defensive Coordinator Jim Eddy, Offensive Line Coach Bob Young and Defensive Backs Coach Pat Thomas.

January 30—The Oilers extend the contract of Executive Vice President/General Manager Mike Holovak. In addition the team names former LBs Coach Floyd Reese to the newly-created position of Assistant General Manager and promotes Quarterbacks Coach Kevin Gilbride to Offensive Coordinator. Also, the team announces the signing of a multiyear contract that allows KTRH-AM/KLOL-FM to broadcast all Oiler football games beginning in 1990.

March 15—The Oilers announce that Raycom Sports Network has agreed to a multi-year contract to televise Oiler preseason games plus a weekly wrap-up show.

September 23—The Oilers win their 1990 home opener 24-10 over the Indianapolis Colts as QB Warren Moon becomes the all-time leading passer in club history. Moon throws for 308 yards (plus 3 TDs) to surpass George Blanda's team record of 19,149 yards. The record fell on a third quarter seven-yard pass to WR Haywood Jeffires. WR Drew Hill catches ten passes for 123 yards to help key the victory.

September 30—The Oilers capture their first road win of the season; defeating the Chargers 17-7 as QB Warren Moon throws for 355 yards, and WR Drew Hill records his 50th career touchdown. Moon's 27 completions allows him to pass Dan Pastorini's club record of 1.426.

**October 14**—QB Warren Moon passes for 369 yards and a career-best five TDs as the Oilers hammer the Cincinnati Bengals 48-17. Moon thus becomes the first player in pro football history to throw for over 20,000 yards in two different leagues (21,228 in Canadian Football League).

**December 2**—Despite losing 13-10 in overtime at Seattle, QB Warren Moon's 232 passing yards allow him to break his own single-season club passing record of 3.651 yards (set in 1989).

**December 9**—The Oilers shatter several team records while drubbing Cleveland 58-14. Included among the records set are most points in a game, in a quarter (51) and in a half (45). RB Lorenzo White ties a club mark with four rushing touchdowns, the first time that's been accomplished in the NFL in two years.

**December 16**—The Ollers win a key road game, beating Kansas City 27-10 at Arrowhead Stadium. QB Warren Moon again supplies the big news, completing 27 of 45 passes for 527 yards. That represents the second best single game passing performance in NFL history. The record belongs to the Rams' Norm Van Brocklin, who threw for 554 yards against the New York Yanks on September 28, 1951. Moon had an opportunity to break the record but declined to do so based on the Oilers' comfortable lead. Almost overshadowed by Moon's effort was WR Haywood Jeffires catching nine balls for 245 yards (including 87-yard TD) which marked the second best receiving day in Oiler history. Charles Hennigan had 272 receiving yards versus the Patriots on October 13, 1961.

**December 19**—Six Ollers are named to the AFC squad for the February 3 Pro Bowl. The six include starters G Bruce Matthews, QB Warren Moon and G Mike Munchak, plus reserves DT Ray Childress. WR Ernest Givins and WR Drew Hill.

96 Houston Oilers

**December 23**—The Offers lose an opportunity to cement their grasp on first place in the AFC Central Division by losing at Cincinnati 40-20. Additionally, QB Warren Moon is lost for the remainder of the season after suffering an open dislocation of his throwing thumb.

**December 29**—Oiler Owner/President K.S. "Bud" Adams and San Antonio Mayor Lila Cockrell jointly announce a tentative agreement for the Oilers to hold their annual summer training camp in San Antonio. Also it is announced that the Oilers will serve as the host team for preseason games in San Antonio's Alamodome when that facility is completed in 1993.

**December 30**—Led by back-up QB Cody Carlson, the Oilers earn a wild eard playoff berth by defeating the Pittsburgh Steelers 34-14 in the Astrodome. Carlson completes 22 of 29 passes for 247 yards and three TDs. With the victory, the Oilers end up in a three-way tie for first place with Cincinnati and Pittsburgh in the AFC Central.

#### 1991

**January 6**—The Oilers' 1990 season comes to a close as they are eliminated from the playoffs by the Cincinnati Bengals. Houston loses at Riverfront Stadium 41-14 in an AFC Wild Card game.

January 26—It is announced that Earl Campbell has been voted into the Pro Football Hall of Fame. The announcement is made in Tampa, Florida. Campbell is to be enshrined on July 27.

May 17—The Oflers and the City of San Antonio formally sign six-year contract which will allow the Oflers to hold training camp there. Trinity University is chosen as the host school.

September 16—In a pre-game ceremony, Earl Campbell receives his Hall of Fame ring from Hall Executive Director Pete Elliott. In the game that follows, the Oilers defeat Kansas City 17-7 to signal the first 3-0 start in franchise history.

**October 13**—In a 23-20 victory over the Jets at Giants Stadium, WR Haywood Jeffires ties Charlie Hennigan's 30-year-old team record for receptions in a game with 13 (186 yards). QB Warren Moon completes 35 of 50 passes for 423 yards, which is the fifth best total in team annals. Also, WR Drew Hill surpasses Hennigan's 410 catches to become the alltime leading receiver in Oiler history.

**November 3**—Despite a 16-13 OT loss at Washington, WR Drew Hill moves past WR Ken Burrough's 6,907 receiving yards to become the Oilers' all-time leader in that category.

**November 10**—QB Warren Moon establishes career highs for completions (41) and attempts (56) as he throws for 432 yards, which is fourth best in team history, in Oilers' 26-23 OT victory over Dallas. Moon also passes Fran Tarkenton's 47,003 yards and moves into second place behind Ron Lancaster on all-time professional passing yards chart.

**December 8**—The Oilers defeat the Steelers 31-6 in the Astrodome as Houston captures its first-ever undisputed AFC Central Division championship. QB Warren Moon throws for 254 yards and becomes just the third QB in NFL history (Miami's Dan Marino, San Diego's Dan Fouts) to have back-to-back 4.000-yard seasons.

**December 15**—QB Warren Moon surpasses Dan Marino's NFL record (378 in 1986) for completions in a season as the Oilers beat the Browns 17-11.

**December 18**—Eight Oilers (tied NFL-best), including a league-high six starters are named to the AFC team for the February 2 Pro Bowl. The six starters include CB Cris Dishman, DE William Fuller, WR Haywood Jeffires, C Bruce Matthews, G Mike Munchak and LB Al Smith. DT Ray Childress and QB Warren Moon are also named to the squad although Childress was eventually unable to play because of a back/rib injury.

**December 21**—WR Haywood Jeffires becomes just the fifth player in NFL history to record 100 receptions in a single season despite the Oilers' 24-20 road loss to the Giants. Coupled with Drew Hill's 90 catches, that pair's 190 represents the most receptions by two teanmates in one season in league annals. In addition, QB Warren Moon eclipses Dan Marino's NFL record (625 in 1986) for attempts in a season. DE William Fuller registers his 15th sack of the season and thus becomes the first Oiler ever to lead the conference in that category.

**December 29**—The Otlers defeat the New York Jets 17-10 in an AFC. Wild Card playoff game before 61,485 fans in the Astrodome. S Bubba McDowell intercepts two key passes inside the Otler five-yard line to preserve the win.

#### 1992

January 4—After leading for most of the game, the Oilers end up losing a heartbreaking 26-24 decision to the Denver Broncos in an AFC Divisional Playoff game in front of 75,301 fans at Mile High Stadium. PK '96 Houston Oilers David Treadwell's 28-yard field goal with 16 seconds left in the game proves to be the deciding points. The loss mars a great performance by Oiler QB Warren Moon who completes 75% of his passes (27 of 36) for 325 yards and three touchdowns.

March 6—The Oilers name Steve Underwood as General Counsel. Underwood joins the Oilers from the Houston firm of Caldwell and Hurst where he has handled most of the team's legal work since 1977.

**August 1**—The Oilers defeat the Dallas Cowboys 34-23 in the American Bowl in Tokyo, Japan, which marks Houston's first game outside of the United States.

August 31—The Oilers and QB Warren Moon reach agreement on a new multi-year contract that includes a settlement of a controversial escalator clause.

**September 29**—The Oilers sign free agent WR Webster Slaughter to a two-year contract. Slaughter had been one of four players who were declared free agents by a Minneapolis judge on September 24.

**October 11**—In a 38-24 win at Cincinnati, QB Warren Moon ties a personal best with five TD passes to eclipse George Blanda's team record for career touchdown passes (165, Moon now has 169). Also WR Haywood Jeffires catches three TD passes to tie the franchise record, and RB Lorenzo White rushes for a career-best 149 yards.

**October 18**—QB Warren Moon becomes the leading passer in professional football history by surpassing Ron Lancaster's 50,535 yards (in 19 years). After the Oilers' heartbreaking 27:21 loss at Denver, Moon now has 50,589 yards. Moon's total, accumulated in less than 15 seasons, includes 21,228 yards in the CFL and 29,361 yards in the NFL.

**November 15**—In Houston's 17-13 win at Minnesota, QB Warren Moon suffers a fractured upper left arm on a fourth quarter hit by Viking S Vencie Glenn and misses the next five games. Despite the injury, Moon becomes just the 14th NFL QB to surpass 30,000 passing yards as he accomplishes that faster (125 games) than any player in league history except for Miami's Dan Marino (114 games).

**November 26**—Subbing for the injured Warren Moon, QB Cody Carlson throws for a career-high 338 yards as the Oilers defeat the Lions 24-21 on Thanksgiving Day in Detroit.

**December 11**—After being diagnosed with kidney cancer, Offensive Coordinator Kevin Gilbride undergoes surgery for the removal of his cancerous kidney. He misses two games as Receivers Coach Chris Palmer and injured QB Warren Moon help to handle Gilbride's game day responsibilities.

**December 23**—An NFL-best nine Oflers carn Pro Bowl honors with four players designated as starters for the February 7 game. The starters include WR Haywood Jeffires, C Bruce Matthews, G Mike Munchak and LB Al Smith. The Houston reserves feature DT Ray Childress, WR Curtis Duncan, WR Ernest Givins, QB Warren Moon and RB Lorenzo White. The inclusion of Jeffires, Givins and Duncan represents the first time ever that three receivers from the same team have been designated as Pro Bowlers.

**December 20**—Shortly after their exciting, come-from-behind 17-14 win at Cleveland, the Oilers learn that they have clinched a playoff berth for the sixth straight season. That represents the longest current post-season streak in the NFL.

**December 27**—As Houston routs Buffalo 27-3 in the regular season finale, WR Haywood Jeffires catches six passes to finish with 90 receptions. He thus leads the AFC in that category for the third straight season, becoming only the second player since the 1970 AFL-NFL merger to accomplish that feat.

#### 1993

January 3—The Offers lose a 11-38 OT decision at Buffalo in an AFC. Wild Card playoff game. QB Warren Moon completes 36 of 50 passes for 371 yards and four first half touchdowns.

January 4—The Otlers announce that they will not offer new contracts to Defensive Coordinator Jim Eddy and Defensive Backs Coach Pat Thomas.

January 29-The Oilers name Buddy Ryan as the team's defensive coordinator.

July 2—NFL Commissioner Paul Tagliabue rules in a dispute between the Oilers and Redskins. Tagliabue completes a trade which sends Washington LB Wilber Marshall to Houston in exchange for the Oilers' third round draft choice in 1994 and their fifth rounder in 1995.

**November 1**&—WR Haywood Jeffires ties a team record with three touchdown receptions and QB Warren Moon throws four TD passes in just over two quarters of playing time as the Oilers rout the Bengals 38-3 at Riverfront Statlium. RB Gary Brown earns AFC Offensive Player of

'96 Houston Oilers

the Week honors by rushing for 166 yards in his first NFL start which marks the most yards by an Oiler back in 12 years.

**November 21**—RB Gary Brown explodes for 194 rushing yards to lead Houston to its fifth straight win, a 27-20 victory at Cleveland. Brown's rushing total is the highest by any AFC back in three years and the most by an Oiler in 13 years. His back-to-back running sum of 360 yards is also the team's best in 13 seasons. Brown becomes the first NFL back in ten years to gain over 100 yards in his first two career starts. Also, S Marcus Robertson ties a team record by becoming the first Oiler in 22 years to get three interceptions in a game.

November 28—In the Oilers' 23-3 Astrodome victory over the Steelers. WR Ernest Givins passes Drew Hill's 480 catches to become Houston's all-time leading receiver.

**December 5**—As Houston captures its seventh straight win with a 33-17 home decision over Atlanta, the Oilers' defense forces seven turnovers (including a team record-tying six interceptions) for its highest such total in 16 years.

**December 14**—Oiler DT Jeff Alm commits suicide following the death of his best friend in a traffic accident. The Oilers hold a memorial service for their teammate the following day.

**December 19**—The Oilers clinch their second outright AFC Central Division championship with a 26-17 win over the Steelers at Three Rivers Stadium. Houston thus cements a playoff berth for the seventh consecutive season, the longest current streak in the NFL. The Oilers also become just the second team since the 1970 AFL-NFL merger to go undeleated within the AFC's Central Division (also 1975 Steelers). Against Pittsburgh, PK Al Del Greco surpasses the team record of 115 points in a single season.

**December 28**—G Mike Munchak establishes an Oiler record by being named to the Pro Bowl for the ninth time (Elvin Bethea had eight appearances).

#### 1994

January 2—The Oilers close the regular season with their club record 11th consecutive win, a 24-0 shutout of the Jets in the Astrodome. The winning streak is the longest in the NFL in nine years as the Oilers become just the fifth team in league history to close a season with 11 straight victories. The Oilers also set a franchise record with 12 wins for the season and go undefeated in both November and December for just the third time ever. Amazingly, RB Gary Brown finished with 1,002 yards in just eight starts.

January 27—The Oilers promote Assistant General Manager Floyd Reese to the position of Executive Vice-President/General Manager. Reese succeeds Mike Holovak who assumes the title of Vice-President/Player Personnel and Scouting.

**February 8**—The Ollers promote Kevin Gilbride to Assistant Head Coach/Offense and name Dick Coury as the team's Offensive Coordinator.

February 9—Houston names Jeff Fisher as its new Defensive Coordinator, replacing Buddy Ryan who left the Oilers to become General Manager Head Coach of the Arizona Cardinals.

April 13—The Minnesota Vikings announce that they have reached an agreement to acquire QB Warren Moon from the Oilers in exchange for draft choices.

August 15—The Oilers defeat the Dallas Cowboys. 6-0, before 112,376 fans at Azteca Stadium in Mexico City. The in-house attendance is the largest ever for an NFL game.

September 4—WR Ernest Givins becomes Oilers' all-time receiving yardage leader, surpassing Drew Hill's mark of 7,477. Givins would end the season with 7,935 yards on 542 career receptions.

**November 6**—G Mike Munchak, who announced his retirement on July 21, 1994 to join the Oilers under the title of Assistant to Football Operations, is honored by Oiler Owner/President K.S. "Bud" Adams, Jr., by having his #63 jersey retired at halftime ceremonies of Oilers-Steelers game.

November 14—After a 1-9 start, Head Coach Jack Pardee and Assistant Head Coach/Offense Kevin Gilbride are relieved of their dutics. Jeff Fisher is elevated to title of Head Coach/Defensive Coordinator.

December 24—Houston closes out season with 24-10 victory over the New York Jets for Fisher's first win as a head coach.

#### 1995

January 5-Ollers announce that Jeff Fisher will remain as head coach, officially becoming the 15th head coach in franchise history.

96 Houston Oilers

January 17—As his first hire. Fisher brings in Jerry Rhome under the title of Offensive Coordinator.

March 3—The Oilers jump into the free agent pool and sign the NFL's all-time leading kickoff returner, Mel Gray, Gray joins the Oilers after successful stints with the Detroit Lions and New Orleans Saints.

March 7—The team announces five-year contract with KHTV/Channel 39 to broadcast Oilers' preseason games. The pact reunites the team and KHTV, which carried Oilers preseason action in '89.

March 23-Houston lures in one of the most coveted unrestricted free agents by signing C Mark Stepnoski from the Dallas Cowboys.

March 28-The Oilers sign veteran QB Chris Chandler from the Rams.

April 22—With the third overall choice in the draft, Houston selects Alcorn State QB Steve McNair.

July 25-QB Steve McNair signs contract at press conference held at Oilers' training camp.

August 11—Tennessee newspaper reports that Nashville Mayor Phil Bredesen is meeting with Oiler officials. Nashville is willing to build new stadium if it will attract a professional team. K.S. "Bud" Adams, Jr. and Bredesen execute an agreement that gives the City of Nashville a 70-day exclusive negotiating period with the Houston Oilers to build a stadium and relocate the team.

August 19—Oilers-Chargers preseason game is canceled by NFL after field is deemed unplayable for safety reasons.

September 3—The Oilers travel to Jacksonville and defeat the Jaguars 10-3 in the expansion team's inaugural game.

September 24—QB Chris Chandler connects on 25 of 26 passes for 352 yards and four TDs, leading Oilers to a 38-28 win over the Bengals at Riverfront Stadium. Chandler's 88.46 completion percentage misses the NFL record by one completion. Chandler, who hooked up with rookie WR Chris Sanders on TD passes of 58 and 46 yards, is named AFC Offensive Player of the Week.

November 2—Ollers' long-time equipment assistant Bill "Mojo" Lackey passes away after a massive stroke.

**November 5**—Oilers win 37-10 over Browns and dedicate game to "Mojo" and his family. The win marks the Oilers' largest margin of victory at Cleveland since a 40-10 decision on Oct. 12, 1975.

**November 12**—K.S. "Bud" Adams, Jr. and the Oilers announce the establishment of the Bill "Mojo" Lackey Memorial Award, which would be given to the player, coach or front office staff member that best exemplifics the qualities of the former equipment assistant. A \$10,000 check is given to the winner to be awarded to charity in his or her name.

November 16-K.S. "Bud" Adams, Jr. and Nashville Mayor Phil Bredesen sign a relocation agreement to move the Oilers the Tennessee.

**December 14**—G Bruce Matthews, S Blaine Bishop, CB Darryll Lewis and C Mark Stepnoski are selected to the Pro Bowl. Matthews sets the Oiler mark for consecutive selections with his eighth straight Pro Bowl honor.

December 17-Paul "Hoss" Noska, equipment assistant, is honored with the First Annual Bill "Mojo" Lackey Memorial Award.

#### 1996

March 26-Oilers sign veteran WR Willie Davis from the Kansas Gity Chiefs.

**April 20**—After trading down in the first round (from 9th to 17th) to acquire extra picks from Oakland. General Manager Floyd Reese and Head Coach Jeff Fisher execute a trade with the Seattle Seahawks to move back up to the 14th spot in the '96 draft to select Heisman Trophy winner Eddie George from Ohio State. Sent to the Seahawks in the trade was DT Glenn Montgomery.

April 30-The National Football League approves the team's relocation to Nashville in a special owner's meeting held in Atlanta, Georgia.

May 3-Adding more weapons to the offense, the Oilers agree to terms with RB Ronnie Harmon from the San Diego Chargers

May 7-Voters of Davidson County in Nashville. Tennessee, overwhelmingly approve a referendum held to decide on the use of public funding for a new downtown stadium.

96 Houston Oilers

# THE LAST TIME .

•

(Regular Season Only, as of 12/25/95)

INDIVIDUAL

KICKOFF RETURNED FOR TOUCHDOWN
By Oilers-Lorenzo White vs. Pittsburgh (90 yards), 12/4/88
By Opponents-Eric Metcalf, Cleveland (101 yards), 12/9/90
PUNT RETURNED FOR TOUCHDOWN
By Ollers-Ernest Givins vs. Scattle (78 yards), 12/11/94
By Opponents-Andre Hastings, Pittsburgh (72 yards), 9/10/95
INTERCEPTION RETURNED FOR TOUCHDOWN
By Oilers-Eddie Robinson vs. Cincinnati (49 yards), 11/12/95
By Opponents—Carnell Lake, Pittsburgh (32 yards), 9/10/95 FUMBLE RETURNED FOR TOUCHDOWN
By Oilers—Ray Childress vs. Atlanta (recovered in end zone), 12.5/93
By Opponents—Mark Collins, Kansas City (34 yards), 11/19/95
FIELD GOAL BLOCKED
By Oilers-Eddie Robinson at San Francisco (Mike Cofer), 12/25/93
By Opponents-Darryl Talley, Buffalo (Tony Zendejas), 9/21/89
FIELD GOAL BLOCKED AND RETURNED FOR TD
By Oilers-Ken Houston (71 yards) at N.Y. Jets (Jim Turner's FG
blocked by Pat Holmes), 10/15/67
By Opponents-Mark Kelso (76 yards), Buffalo (Tony Zendejas' FG
blocked by Darryl Talley). 9/24/89
PUNT BLOCKED By Oilers—Bubba McDowell at Cleveland (Brian Hansen), 11/21/93
By Opponents—Darryl Williams, Cincinnati (Rich Camarillo), 11/12/95
PUNT BLOCKED AND RETURN FOR TD
By Oilers-Bubba McDowell (12 yards) vs. Denver (Mike Horan's punt
blocked by Bo Orlando), 10/6/91
By Opponents-Robert Williams (18 yards), Dallas (Greg Montgomery's
punt block by Robert Williams), 11/10/91
MISSED PAT
By Oilers-Al Del Greco vs. Seattle (hit right upright), 11/7/95
By Opponents-John Kasay, Seattle (blocked by Ray Childress).
12/11/94
SAFETY SCORED By Otters—Anthony Cook at Buffalo (sacked QB Todd Collins in
end zone). 12/21/95
By Opponents-Darryl Williams, Cincinnati (blocked P Rich Camarillo's
punt out of end zone), 11/12/95
200 YARDS RUSHING
By Oilers—Earl Campbell
vs Minnesota (203 yards).
12/21/80
By Opponents—James Brooks.
Cincinnati (201 yards), 12/23/90
By Oilers-Lorenzo White
vs. N.Y. Giants (156 yards),
11/21/94
By Opponents-Chris Warren.
Seattle (185 yards), 12/11/94
100 YARDS RUSHING
By Oilers-Rodney Thomas
vs. Denver (104 yards), 11/20/95 By Opponents—Bain Morris,
Pittsburgh (102 yards), 12/3/95
400 YARDS PASSING
By Oilers-Warren Moon
vs. Dallas (432 yards), 11/10/91
By Opponents—Tom Flores.
Oakland (407 yards), 12/22/05
300 YARDS PASSING
By Oilers-Chris Chandler at Cincinnati (352 yards) RB Rodney Thomas
at Cincinnati (352 yards), RB Rodney Thomas 9/24 95
By Opponents—John Elway, Denver (332 yards), 11/20/95
200 YARDS RECEIVING
By Oilers-Haywood Jeffires vs. Kansas City (245 yards), 12/16/90
By Opponents-Don Maynard, NY Jets (212 yards), 10/20/69
'96 Houston Oilers
96 Houston Vilers
251

#### **150 YARDS RECEIVING** By Oilers-Haywood Jeffires vs. N.Y. Jets (186 yards), 10/15/91 By Opponents-Anthony Miller, Denver (152 yards), 11/26/95 **100 YARDS RECEIVING** By Oilers-Chris Sanders s. Denver (147 yards), 11/26/95 By Opponents-Brett Perriman (128 yards) & Herman Moore (105 yards), Detroit, 12/10/95 FIVE TOUCHDOWN PASSES By Oilers-Warren Moon at Cincinnati, 10/11/92 By Opponents-Jim Kelly, Buffalo, 9/24/89 FOUR TOUCHDOWN PASSES By Oilers-Chris Chandler at Cincinnati, 9/24/95 By Opponents-leff Blake, Cincinnati, 11/13/94 THREE TOUCHDOWN RECEPTIONS By Oilers-Haywood Jeffires at Cincinnati, 11/14/93 By Opponents-Carl Pickens, Cincinnati, 11/13/94 **TWO TOUCHDOWN RECEPTIONS** By Oilers-Chris Sanders vs. Denver, 11/26/95 By Opponents-Herman Moore, Detroit, 12/10/95 THREE TOUCHDOWNS RUSHING TWO TOUCHDOWNS RUSHING By Oilers-Rodney Thomas at Buffalo, 12/2/195 FOUR FIELD GOALS By Oilers-Al Del Greco vs. Cincinnati, 11/12/95 THREE FIELD GOALS By Oilers-Cris Dishman vs. Tampa Bay, 10/29/95

WR Chris Sanders

By Oilers-Lorenzo White (4) vs. Cleveland, 12/9/90 By Opponents-Marshall Faulk, Indianapolis, 9/4/94

By Opponents-Larry Centers, Arizona, 12/4/94

By Opponents-Kevin Butler, Chicago, 10/22/95

By Oilers-Al Del Greco vs. N.Y. Jets, 12/17/95 By Opponents-Kevin Butler (4), Chicago, 10/22/95 **TWO INTERCEPTIONS** 

By Opponents-Mike Johnson, Detroit, 12/10/95 THREE SACKS

By Oilers-Ray Childress vs. N.Y. Jets, 1/2/94 By Opponents-Chad Brown, Pittsburgh, 9/10/95

#### TEAM

SCORED 50 POINTS By Oilers-Houston 58, Cleveland 14, 12/9/90 By Opponents-Cincinnati 61, Houston 7, 12/17/89 SCORED 40 POINTS By Oilers-Houston 42, Denver 33, 11/26/95 By Opponents-Indianapolis 45, Ilouston 21, 9 (9) WON OVERTIME GAME By Oilers-Houston 23, Kansas City 20, 9/20/92 By Opponents-Minnesota 23, Houston 17, 10/8/95 SHUTOUT By Oilers-Houston 24, N.Y. Jets 0, 1/2/94 By Opponents-Kansas City 34, Houston 0, 11/20/89 **500 TOTAL NET YARDS** By Oilers-vs. Dallas (583 yards), 11 (10.9) By Opponents-at Cincinnati (584 yards), 12/17/89 400 TOTAL NET YARDS

By Oilers-vs. Detroit (405 yards), 12/10/95 By Opponents-vs. Denver (472 yards), 11/26/95

96 Houston Oilers

# **OILERS IN OVERTIME**

\*December 23, 1962 - Dallas 20, at Houston 17: Texans win the toss but elect to kick. Each team gets three cracks at winning the game in the first overtime before K Tommy Brooker's championship-winning 25-yard field goal at 12:06 of the second OT.

October 30, 1977 - at Cincinnati 13, Houston 10: Bengals win the toss. QB Ken Anderson's 17-yard completion to WR Billy Brooks is the long play prior to K Chris Bahe's winning 22-yard field goal at 5:51 of OT.

September 23, 1979 - Houston 30, at Cincinnati 27: Oilers win the toss. On opening series, Bengals force Cliff Parsley punt. Cincinnati drives to Oilers' 14-yard line, but K Chris Bahr misses a 32-yard field goal attempt. Houston again has to punt on its ensuing series. The Oiler defense then forces a punt by Bengals' Pat McInally. Houston takes over on the Cincinnati 42. RB Earl Campbell's 15-yard run is the long play prior to K Toni Fritsch's winning 29-yard field goal at 14:28 of OT.

October 28, 1979 - at Houston 27, N.Y. Jets 24: Oilers win the toss. QB Dan Pastorini's 22-yard completion to FB Rob Carpenter is the long play as Ollers drive 58 yards. K Toni Fritsch kicks the winning 35-yard field goal at 5:10 of OT.

November 23, 1980 - at N.Y. Jets 31, Houston 28: Jets win the toss. A personal foul on Houston's Guido Merkens on the kickoff gives New York possession at the Jets' 40-yard line. QB Richard Todd's 17-yard screen pass to RB Bobby Harper is the long play prior to K Pat Leahy's winning 38-yard field goal at 3:58 of OT.

September 4, 1983 - Green Bay 41, at Houston 38: Packers win the toss. RB Eddie Lee Ivery's 12-yard run is the long play as Packers drive 59 yards. K Jan Stenerud kicks the winning 42-yard field goal at 5:55 of OT.

October 23, 1983 - Kausas City 13, at Houston 10: Chiefs win the toss. QB Bill Kenney's 20-yard completion to WR Stephone Paige is the long play as Chiefs drive 60 yards. K Nick Lowery kicks the winning 41-yard field goal at 7:41 of OT.

October 30, 1983 - at Cleveland 25, Houston 19: Oilers win the toss. Browns' defense forces a John James punt. Houston defense does the same to Cleveland as Jeff Gossett punts on ensuing series. Oiler QB Gifford Nielsen's pass is intercepted by Cleveland S Mike Whitwell and returned 15 yards to the Houston 20-yard line. On the next play, RB Boyce Green scores a touchdown on a 20-yard run at 6:34 of OT.

December 2, 1984 - at Houston 23, Pittsburgh 20: Oilers win the toss. QB Warren Moon's 19-yard completion to WR Steve Bryant is the long play as Oilers drive 63 yards. K Joe Cooper kicks the winning 30-yard field goal at 5:53 of OT.

September 28, 1986 - Pittsburgh 22, at Houston 16: Oilers win the toss. Steelers' defense forces a Lee Johnson punt that is returned 41 yards to the Oilers' 15-yard line by Pittsburgh's Rick Woods. Two plays later, RB Walter Abercrombic runs three yards for winning touchdown at 2:35 of OT.

November 30, 1986 - at Cleveland 13, Houston 10: Oilers win the toss but elect to kickoff (18-25 MPH winds). Oilers' defense forces a Jeff Gossett punt. QB Oliver Luck, replacing an injured Warren Moon, leads the Oilers to the Cleveland 31-yard line, but then is intercepted by CB Frank Minnifield at the Browns' 21. Again Houston's defense puts the Browns in a punting situation. Once again, Minnifield picks off a Luck pass, returning it to the Oilers' 37. FB Kevin Mack's seven-yard run and QB Bernie Kosar's seven-yard pass to WR Brian Brennan are the long plays prior to K Mark Moseley's winning 29yard field goal at 14:34 of OT

\*\*January 3, 1988 - at Houston 23, Seattle 20: Seahawks win the toss. Oilers' defense forces a Ruben Bodriguez punt. QB Warren Moon's 15yard pass to WR Drew Hill is the long play as the Oilers drive 61 yards. K Tony Zendejas kicks the winning 42-yard field goal at 8:05 of OT.

September 4, 1988 - Houston 17, at Indianapolis 142 Colts win the toss. On the opening series, QB Gary Hogeboom completes a screen pass to RB Eric Dickerson, but Oiler LB John Grimsley forces a fumble which is recovered by LB Robert Lyles on the Colts' 42-yard line. QB Cody Carlson, subbing for injured Warren Moon, completes a 21-yard pass to WR Ernest Givins for the long play prior to K Tony Zendejas' 35-yard field goal at 3:51 of OT.

September 24, 1989 - Buffalo 47, at Houston 41: Oilers win the toss. Houston takes over on its own 19-yard line and advances to the Buffalo 20 thanks to QB Warren Moon's 32-yard completion to FB Alonzo Highsmith, plus a 17-yard run by Moon and an 11-yarder by Highsmith. K Tony Zendejas attempts a 37-yard field goal, but it is wide left. The Bills assume possession on their own 20 and move 80 yards in seven plays. A 21-yard QB Jim Kelly-to-TE Pete Metzehars pass precedes the game-winning 28-yard TD catch by WR Andre Revd at 8:42 of OT.

96 Houston Ollers

\*\*December 31, 1989 - Pittsburgh 26, at Houston 23: Steelers win the toss. Oilers' defense forces a Harry Newsome punt as Houston takes over on its own 45-yard line. Oiler RB Lorenzo White fumbles on the first play as CB Rod Woodson recovers for the Steelers on the Houston 46. RB Merril Hoge's 11-yard run helps Pittsburgh advance to the Oiler 33 before Gary Anderson kicks a 50-yard field goal (his 4th of the game) to win the game at 3:26 of OT.

**December 2, 1990 - at Seattle 13, Houston 10:** Seahawks win the toss. Ollers' defense forces a Rick Donnelly punt as Houston takes over on its own 23-yard line. Oller WR Bernard Ford fumbles on the first play as LB David Wyman recovers for the Seahawks on the Houston 27. Seattle 4/B John L. Williams rüshes twice for a total of three yards before Norm Johnson kicks a 42-yard field goal to win the game at 4:25 of OT.

November 3, 1991 - at Washington 16, Houston 13: Redskins win the toss. Oilers' defense forces a Kelly Goodburn punt as Houston takes over on its own 31-yard line. Oiler QB Warren Mooin is intercepted on the second play by CB Darrell Green with Washington taking over on Houston's 35. RB Earnest Byner carries three times for a total of nine yards before Chip Lohmiller kicks a 41-yard field goal to win the game at 4:01 of OT.

1

November 10, 1991 - at Houston 26, Datlas 23: Oilers win the toss. Cowboys' defense forces a Greg Montgomery punt as Dallas takes over on its own 24-yard line. The Cowboys move to the Oiler 24-yard line where they have a first down following a Houston holding penalty. Dallas RB Emmitt Smith gains seven yards but fumbles after a hit by LB Lamar Lathon with Oiler 8 Bo Orlando recovering at the Houston 15. The Oilers then embark on an 11-play, 80-yard drive in which QB Warren Moon completes all seven of his passes for 70 yards. On second down, K Al Del Greco kicks a 23-yard field goal at 14-31 of OT.

September 20, 1992 - at Houston 23, Kansas City 20: Chiefs win the toss. On the third play of OT, Kansas City WR J.J. Birden fumbles after a hit by Houston CB Cris Dishman with DT Doug Smith recovering the ball at the Chief's 23-yard line. Oiler RB Lorenzo White runs once for two yards before K Al Del Greco boots the game-winning 39-yard field goal at 1:55 of OT.

\*\*January 3, 1993 • at Buffalo \$1, Houston 38: Oilers win the toss. On third-and-three from Houston's 27-yard line, QB Warren Moon is intercepted by Buffalo CB Nate Odomes who returns the ball to the Oiler 35. On the return, Houston WR Haywood Jeffires is penalized for a face mask infraction which moves the ball to the Oilers' 20. After a pair of Kenneth Davis runs net six yards. K Steve Christie kicks a 32-yard field goal to win the game at 3:06 of OT.

November 6, 1994 - Pittsburgh 12, at Howston 9: Steelers win the toss. Both teams exchange five punts before the Oilers gain possession on their 12-yard line with 4-30 left in the extra period. On the first play from scrimmage, RB Gary Brown scoots up the middle for 8 yards before being hit by CB Rod Woodson, he fumbles and the Steelers take over at the Oilers 22yard line. Two plays later, K Gary Anderson hits from 40 yards out for the winning score at 3:36 of OT.

October 8, 1995 - at Minnesota 23, Houston 17: Vikings win the toss. The Vikings move the ball to their 38-yard line but are forced to punt. Minnesota P Mike Saxon then pins the Oilers in at their 8-yard line with a 5-t-yard boot. On his third carry of overtime, RB Rodney Thomas scampers 27 yards to give the Oilers a first down at their 35. QB Will Furrer, who replaced Chris Chandler after he injured his shoulder while being sacked on the Oilers' last offensive series in the fourth quarter, is intercepted on his second pass attempt by CB Dewayne Washington (25-yard return). RB Robert Smith takes his third consecutive carry of OT 20 yards for the winning score with 7:10 gone in the extra stanza.

> \* AFL Championship Game \*\* Wild Card Playoff Game

TOTALS—Won Loss Record: 7-15 (5-7 home, 2-8 road) Coin Toss Record: 9-13 (5-7 home, 4-6 road)

96 Houston Ollers

# YEAR-BY-YEAR OFFENSE

(Regular Season)

	Total	First	Rush	Net Pass	Total	Total	
Year	Plays	Downs	Yards	Yards	Yards	Polnts	
1960	930	262	1565	3371	4936	379	
1961	964	293	1896	4392	6288	513	
1962	943	266	1742	3229	4971	387	
1963	870	254	1210	3222	1452	302	
1964	942	284	1347	3527	1874	310	
1965	905	227	1175	2813	3988	298	
1966	926	246	1515	2897	4412	335	
1967	828	207	2122	1381	3503	258	
1968	905	240	1804	2548	4352	303	
1969	965	256	1706	2825	4531	278	
1970	922	232	1556	2506	1062	217	
1971	815	201	1106	2409	3515	251	
1972	817	183	1518	1673	3191	164	
1973	840	193	1388	1919	3307	199	
1974	817	200	1361	1977	3338	236	
1975	900	234	2068	1869	3937	293	
1976	878	199	1498	2072	3570	222	
1977	879	228	1989	1875	3864	299	
1978	993	276	2476	2338	4814	283	
1979	1034	268	2571	2256	1827	362	
1980	1063	329	2635	3007	5642	295	
1981	947	241	1734	2777	1511	281	
1982	551	138	799	1574	2373	136	
1985	1033	295	1998	2902	4900	288	
1984	969	284	1656	5228	1884	240	
1985	998	270	1570	3082	-1652	284	
1986	1089	299	1700	3449	5119	274	
1987	998	294	1923	5300	5223	345	
1988	1010	308	2249	2956	5205	424	
1989	1028	327	1928	3499	5427	365	
1990	1006	376	1417	4805	6222	-105	
1991	1022	353	1366	-1621	5987	386	
1992	958	339	1626	1029	5655	352	
1993	1066	350	1792	3860	5058	368	
1994	1036	278	1682	2799	1481	226	
1995	1040	295	1664	3241	1905	348	

# YEAR-BY-YEAR DEFENSE

(Regular Season)

Year	Total Plays	First Downs	Rush Yards	Net Pass Yards	Total Yards	Total Points
1960	995	282	1027	3874	1901	285
1961	800	235	1654	2391	4025	242
1962	880	217	1569	2561	4130	270
1963	873	256	1710	2606	4316	372
1904	896	267	1961	3280	5241	355
1965	946	271	2683	2470	5155	429
1966	881	244	1855	3162	-1995	396
1967	910	255	1637	2418	4055	199
1968	854	198	1704	1671	3375	248
1969	835	183	1556	2217	3773	279
1970	840	227	1793	2605	1398	352
1971	880	237	1723	2072	3795	330
1972	894	263	2591	2145	0730	380
1973	929	274	2410	2237	1647	447
1974	919	268	2050	2375	1425	282
1975	952	264	1680	2457	4137	226
1976	935	2.26	2072	1915	5987	273
1977	933	247	1815	2142	3957	230
1978	1021	292	2072	2842	-1914	298
1979	1038	304	2225	2765	-1990	331
1980	932	259	1811	2801	-1612	251
1981	1084	325	2411	3315	5726	355
1982	613	187	1225	2213	3438	245
1983	1031	332	2787	2845	5632	-160
1984	1075	345	2789	3179	5968	437
1985	1091	356	2814	3341	6155	(12
1986	1054	285	2035	2999	5034	329
1987	976	287	18-18	3145	1993	349
1988	985	304	1592	5200	4858	365
1989	940	314	1669	3542	5211	412
1990	890	279	1575	3000	1035	307

'96 Houston Oilers

1748	251
4211	258
1871	238
-1915	352
4651	329
	4211 4874 4915

**Bold** Face Denotes Chib Record — 1960-77—14 games, 1978-81—16 games; 1982—9 games; 1983-80—16 games; 1987—15 games; 1988-95—16 games

# HOME/AWAY RECORDS

	HOM	E REC	ORD			ROA	D REC	ORD	
Year	W	L	T	Pct.	Year	W	L	T	Pct.
1960	6	1	0	857	1960	4	3.	.0	.571
1961	6	1	0	.857	1961		2	T.	.643
1962	6	1	0	857	1962	5	2	0	714
1963	- 4	- 3	0	571	1963	2	5	0	.286
1964	3	+	0	129	1964	1	6	0	143
1965	-3		0	429	1965	1	6	0	.143
1966	3	- 4	- 0	.429	1966	0		0	000
1967	5	2	0	714	1967		2	1	613
1968	3	4	0	-429	1968	4	3	0	571
1969		2	1	.643	1969	2	4	1	.357
1970	1	6	- 0	-145	1970	2	4	1	357
1971	- 3	3	1	500	1971	1	Ó	0	143
1972	1	6	()	-143	1972	0	7	0	.000
1973	0	7	Ω	.000	1973	1	ō	0	143
1974	- 5		0	-429	1974	4	5	11	.571
1975	5	2	0	.714	1975	5	2	Ω	.714
1976	3	1.4	0	429	1976	2	5	0	.286
1977	5	2	0	.714	1977	3		0	.429
1978	5	3	0	025	1978	5	3	0	.625
1979	6	2	0	.750	1979	5	4	D.	.625
1980	.0	2	0	750	1980	5	3	(1	625
1981	5	3	0.	625	1981	2	6	0	250
1982	1	4	0	.200	1982	0		0	000
1983	2	6	0	250	1984	0	8	0	.000
1984	2	6	0	250	1984	1	1.7	0	.125
1985		. 1	0	.500	1985	1		0.	.125
1986	4	4.1	-0	500	1986	1	-	0	.125
1987	5	2	0	.714	1987	4	-4	0	.500
1988	7	1	0	.875	1988	3	5	0	375
1989	6	2	-0	.750	1989	3	5	0	575
1990	6	2	0	750	1990	3	5	0	375
1991	-	1	0	.875	1991	4	-4	0.	.500
1992	57	3	0	.625	1992	5	3	0	625
1993		1	-0.	.875	1993	5	3	0	625
1994	2	6	0	.250	1994	0	8	0	000
1995	5	5	0	.375	1995	4	4	0	500

#### 36-YEAR TOTALS

	(Regular Season Only)			
	11/	L	T	Pct.
Home Games	147	117	2	556
Road Games	96	166		.368
Totals	243	283	6	-162

# PRIME TIME OILERS

YEAR	DATE	OPPONENT	SCORE		DANCE
1970	Mon., Dec. 7	CLEVELAND (ABC)	10-21	1.	50,528
1972	Mon., Oct. 9	OAKLAND (ABC)	0-34	L	51.378
1975	Mon., Nov. 24	PITTSBURGH (ABC)	9-32	1.	51,851
1976	Mon., Nov. 1	at Baltimore (ABC)	14-38	1.	60,020
1978	Mon., Oct. 23	at Pittsburgh (ABC)	24-17	W	48,021
1978	Mon., Nov. 20	MIAMI (ABC)	35-30	W	51,874
1979	Mon., Nov. 5	at Miami (ABC)	9-6	W	70,273
1979	Mon., Dec. 10	PITTSBURGH (ABC)	20-17	W	55,293
1980	Mon., Sept. 15	at Cleveland (ABC)	16-7	W	80,243
1980	Mon., Nov. 10	NEW ENGLAND (ABC)	38-51	W	51.524
1980	Thur. Dec. 4	PITTSBURGH (ABC)	6-0	W	53.960
1981	Mon., Oct. 26	at Pittsburgh (ABC)	15-26	1.	52,372
1981	Thur, Dec 3	CLEVELAND (ABC)	17-13	W	11,502
1982	Mon., Dec. 13	DALLAS (ABC)	7-37	L	51,808
1988	Sun., Oct 30	WASHINGTON (ESPN)	41-17	W	48,781
1988	Mon., Nov. 7	CLEVELAND (ABC)	24-17	XX.	51,467
1988	Sun Dec -i	PITTSBURGH (ESPN)	34-37	A.	17,791

96 Houston Oilers

1989	Mon., Nov. 15	CINCINNATI (ABC)	26-24	W	60,694
1989	Sat., Dec. 23	CLEVELAND (ESPN)	20-24	1.	58,852
1990	Sun, Sept. 16	at Pittsburgh (TNT)	9-20	i.	54,814
		BUFFALO (ABC)	27-24	W	60,130
1990	Mon., Nov. 26				
1990	Sun., Dec. 30	PITTSBURGH (ESPN)	34-14	W	56,906
1991	Sun., Sept. 8	at Cincinnati (TNT)	30-7	W	56,463
1991	Mon., Sept. 16	KANSAS CITY (ABC)	17-7	W	61,058
1991	Sun., Nov. 17	CLEVELAND (ESPN)	28-24	W	58,155
1991	Mon., Dec. 2	PHILADELPHIA (ABC)	6-13	L.	62,141
1992	Mon., Dec. 7	CHICAGO (ABC)	24-7	W	62,193
1992	Sun., Dec 13	GREEN BAY (ESPN)	14-16	L	57,285
1992	Sun., Dec. 27	BUFFALO (ESPN)	27-3	W	61,742
1993	Sun., Sept. 5	at New Orleans (TNT)	21-33	1.	69,029
1993	Mon., Oct. 11	at Buffalo (ABC)	7-35	L	79.613
1993	Sun., Nov. 28	PITTSBURGH	23-3	W	61.238
1994	Sun., Jan. 2	N.Y JETS (ESPN)	2-1-0	W	61,040
1994	Mon., Oct. 3	at Pittsburgh (ABC)	14-30	1.	57,274
1994	Thurs., Oct. 13	CLEVELAND (TNT)	8-11	L	50,364
1994	Mon., Oct 24	at Philadelphia (ABC)	6-21	E.	65,233
1994	Mon., Nov. 21	N.Y. GIANTS (ABC)	10-13	1.	53,201
1995	Sun., Nov. 19	at Kansas City (ESPN)	13-20	L	77,570

**TOTALS:** 11-11 Monday Night (8-6 home, 3-5 road) 2-1 Thursday Night (2-1 home) 0-1 Saturday Night (0-1 home) 7-5 Sunday Night (7-2 home, 0-5 road)

# **OILERS MONTH-BY-MONTH**

(Regular Season)

YEAR	SEPT.	OCT.	NOV.	DEC.	RECORD
1960	2-1	3-1	3-1	2.1	10-i
1961	1-1	2.2.1	4-0	3-0	10-3-1
1962	2-1	2.2	-1-0	3-0	11-3
1963	2-2	3-1	1-2	0.3	6-8
1964	2-1	0-4	0.5	2.0	4-10
1965	2-1	2.2	0-1	0-3	-i-10
1966	2-2	1-3	0+3	0-3	3-11
1967	1-2	5-0-1	2-1	3-1	9-9-1
1968	1-3	2.2	2-2	2.0	7.7
1969	2-1	2-2	1-2-2	1-1	6-6-2
1970	1-1	1-2-1	1-1	0-3	3-10-1
1971	0-2	1-3-1	0-4	3.0	4-9-1
1972	0-2	1-4	0-1	0-3	1-13
1973	0-3	0-4	Ť-3	0-3	1-13
1974	1-2	1-3	3-1	2-1	7-7
1975	2-0	3-1	2-3	3-0	10-1
1976	2.1	2.2	1-9	0-2	5.9
1977	2-0	1-4	3-1	2-1	8-6
1978	2-2	3.2	i-0	1-2	10-6
1979	4-1	2.2	9-0	1-2	11-5
1980	3-1	2-2	4-2	3-0	11-5
1981	2-2	2.2	1-0	2-1	7.9
1982	1-1	0-0	0-2	0-4	1-8 <sup>a</sup>
1983	0-1	0.5	1-3	1-2	2-11
1984	0.5	0-4	2-2	1-2	3-13
1985	1-3	2.2	2.2	0+1	5-11
1986	1-3	0-4	2-3	2-1	5.11
1987	1-1	3-1	2-3	3-1	9-6
1988	3-1	3-2	3-1	1-2	10-6
1989	1-2	3-2	3-1	2-2	9-7
1990	2-2	2-2	2.1	3-2	9.7
1991	3-1	1-11	2-2	2-2	11-5
1992	3-1	2-1	2.3	3-1	10-6
1993	1-3	2-1	9-0	3-0	12-4**
1994	1-3	0-3	0-4	1-3	2-14
1995	2-2	1-3	2-2	2-2	7-9
TOTALS	56-64	61-81-4	67-79-2	58-58	243-283-

96 Houston Oilers

#Includes January 2, 1983, 35-27 loss vs. Cincinnati #Includes January 2, 1994, 24-0 win vs. New York Jets

	HOT	'N'	COLD	<b>OILERS</b>
--	-----	-----	------	---------------

FIVE W	ARMEST GAI OPPONENT	MES SCORE	WEATHER
9/11/83	at L.A. Raiders	6-20 1.	96°, clear
9/9/90	ar Atlanta	27-07 1.	94", partly cloudy
10/7/62	BUFFALO	17-14 W	93", showers
9/14/65	N.Y. JETS	27-21 W	93°, sunny
10/6/63	at Kansas City	7-28 L	92°, sunny
FIVE C	OLDEST GAM	ES	
DATE	OPPONENT	SCORE	WEATHER
12/11/77	at Chainland	10 15 18	72

1.271.177-0	at Cieveland	19-15	W	, clear
12/17/89	at Cincinnati	7-61	1.	7", overcast
12/14/80	at Green Bay	22-3	W	20°, clear
*1/6/80	at Pittsburgh	13-27	1.	22°, partly cloudy
12/15/85	at Cleveland	21-28	1.	22°, overcast
12/18/88	at Cleveland	23-28	1.	22°, overcast

\*Playoff game

# TEN LARGEST MARGINS...

#### ... OF VICTORY

MARGIN	SCORE	DATE	OPPONENT
1. 55 points	55-0	9/9/61	OAKLAND
2 47 points	47.0	11/0/77	CHICAGO
3 44 points	58-14	12/9/90	CLEVELAND
1 12 points	55-13	11/5/61	at Denver
5 39 points	56-17	10/14/62	N.Y. TITANS
6. 38 points	15-7	9/5/66	DENVER
7. 36 points	49-13	11/19/61	N.Y. TITANS
8 35 points	+1-6	12/11/88	CINCINNATI
35 points	38-3	11/11/93	at Cincinnati
10. 34 points	44-10	12/15/62	at N.Y. Titans
OF DEFEAT			

MA	RGIN	SCORE	DATE	OPPONENT
1	54 points	61-7	12/17/89	at Cincinnati
2	44 points	44-0	11/1/70	at St. Louis
	44 points	61-17	12/17/72	CINCINNATI
- E	-12 points	45-3	11.1.63	at Boston
	12 points	52-10	12/20/70	at Dallas
	12 points	-15-3	9/18/88	at N.Y. Jers
17.	41 points	51-10	10/13/74	at Minnesota
8	39 points	52-13	9/18/66	at N.Y. Jets
9	34 points	34-0	10/9/72	OAKLAND
	54 points	34-0	11/26/89	at Kansas City

# CONSECUTIVE VICTORIES AND LOSSES

#### **CONSECUTIVE VICTORIES**

	MOST OVERALL	ON ROAD
11	10/17/93-1/2/94	5 10/17/93-12/25/93
10	10/22/61-9/9/62	5 10/29/61-9/9/62
7	11/4/62-12/15/62	0 10/27/74-12/1/74
5	10/28/79-11/22/79	4 12/7/75-10/3/76
5	10/29/80-11 16/80	3 11/4/62-12/15/62
	10/12/75-11/2/75	3 11/12/67-9/14/68
- 41	10/6/91-10/27/91	3 11/23/68-10/4/69
4	9/13/92-10/11/92	3 11/12/78-9/2/79
	AT HOME	START OF SEASON
9	12/6/87-11/20/88	3 9/1/91-9/16/91
9	11/18/90-11/17/91	2 9/11/60-9/19/65
1.7	10/22/61-10/14/62	2 9/12/65-9/19/65
6	10/9/60-9/9/61	2 9/3/66-9/10/66
6	11/17/68-10/26/69	2 9/21/75-9/28/75
Ġ.	10/24/93-1/2/94	2 9/12/76-9/19/76
5	11/9/86-9/13/87	2 9/18/77-9/25/77

96 Houston Oilers

9 6/81-9/13/81

9/4/88-9/11/88

20

#### **CONSECUTIVE LOSSES**

#### MOST OVERALL

- 18 (0.972-1028/73 (\* 11/21/82-11/6/83
- 11 10/3/94-12/18/94 10 9/2/84-11/4/84
- 10 9/2/84-11/4/84 9 9/14/64-11/2/64
- 8 9/19/86-11/2/86

## AT HOME

- 13 10/9/72-12/16/73 9 11/21/82-11/6/83
- 5 9/2/84-10/28/84
- 5 12/8/85-10/26/86
- 5 10/13/94-12/11/94 4 9/9/68-10/20/68
- \*NFL record

#### ON ROAD

"23 9/27/81-11/4/80 11 9/17/72-10/28/73 10 11/21/65-12/18/86 10 11/47/0-11/21/71 8 9/494-12/18/94 8 9/21/86-9/20/87 START OF SEASON

### 10 9/4/83-11/6/83

- TOP TEN ATTENDANCE

_	DATE	OPPONENT	NT SCORE		CROWD	
Hom	e Games - Tick	ets Distributed				
1.	9.6.92	Pittsburgh	24-29	i.	64,934	
2.	1/16/94*	Kansas City	20-28	L	64,184	
3.	1/2/94	N.Y. Jets	24-0	W	64,174	
4.	12/27/92	Buffalo	27-3	W	64.105	
5.	11/28/93	Pittsburgh	23-5	W	04.082	
6	12/8/91	Pittsburgh	31-6	W	63,971	
7.	9/20/92	San Diego	27-0	W	63,793	
8.	12/2/91	Philadelphia	0-13	L	63,760	
9	11/10/91	Dallas	26-23	W	63,721	
10.	12/7/92	Chicago	21-7	W	63,630	
ltom	e Games - Ann	ounced				
T.	1/16/94=	Kansas City	20-28	L	64.011	
2	9/6/92	Pittsburgh	24-29	1.	63,713	
3.	11/10/91	Dallas	26-23	W	63.001	
-1.	12/7/92	Chicago	24-7	W	62,193	
5.	12/2/91	Philadelphia	6-13	1.	62,141	
6.	12/27/92	Buffalo	27-3	W	61,742	
-	12/29/91*	N.Y. Jets	17-10	W	61,485	
8.	9/1/91	L.A. Raiders	47-17	W	61,367	
9.	11/28/93	Pittsburgh	23-3	W	61,238	
10.	9/17/91	Kansas City	17-7	W	61,058	
Road	Games - Tick	ets Distributed				
1.	9/15/80	Cleveland	16-7	w	81.047	
2	9/15/81	Cleveland	9-3	W	80,142	
3.	1/1/89*	Buffalo	10-17	L	80.023	
4.	11/10/74	Buffalo	21-9	W	80,020	
5.	10/29/89	Cleveland	17-28	1.	79,939	
6.	10/11/93	Buffalo	7-35	1.	79,928	
1	12/18/88	Cleveland	23-28	1.	79,873	
8.	12/24/88*	Cleveland	24-23	W	79,508	
9,	11/19/95	Kansas City	13-20	I.	79,325	
10.	12/18/94	Kansas City	9-31	1.	79,319	
Rose	l Games - Ann	ounced				
1.	9/15/80	Cleveland	16-7	W	80,243	
2.	10/11/93	Buffalo	7-35	1	79,613	
3	1.1/89*	Buffalo	10-17	1.	79,532	
18.	9/13/81	Cleveland	9.3	W	79,483	
5.	11.10/24	Buffalo	21-9	W	79,223	
6.	10/29/89	Cleveland	17-28	L	78,765	
7	9/24/72	Miami	13-34	J.,	17,821	
.8.	11/19/95	Kansas City	13-20	L	77,576	
9	1118.90	Cleveland	35-23	W	76,726	
10.	1/10/88*	Denver	10-34	L	75,968	

Playoff game

96 Houston Oilers

# ALL-TIME ATTENDANCE

(Regular Season Games Only)


## HOME ATTENDANCE

Year	Home Games	Attendance	Average	Stadium
1960	7	140,136	20,019	Jeppesen
1961	7	195.024	27,861	Jeppesen
1962	7	200,285	28,612	Jeppesen
1963	7	163,372	23.339	Jeppesen
1964	7	141.777	20,254	Jeppesen
1905	7	240.857	34,408	Rice
1966	7	177,896	25,414	Rice
1967	7	185.129	26.447	Rice
1968	7	283,385	40,483	Astrodome
1969	7	309,420	44,203	Astrodome
1970	7	294.425	42.061	Astrodome
1971	7/	289.954	41.422	Astrodome
1972	7	285,851	40,836	Astrodome
1973	7	219,386	31.341	Astrodome
1974	7.	237,403	33,915	Astrodome
1975	7	336,458	48.065	Astrodome
1976	7	331,895	47,414	Astrodome
1977	7	345,820	49,403	Astrodome
1978	8	411,652	51,457	Astrodome
1979	8	396,580	49,573	Astrodome
1980	8	398,699	49,837	Astrodome
1981	8	355.259	44,407	Astrodome
1982	5	200,340	40,068	Astrodome
1983	8	321,440	40,180	Astrodome
1984	8	323,533	40.442	Astrodome
1985	8	529,445	41,181	Astrodome
1986	8	303,786	57.973	Astrodome
1987	7	259,875	37,125	Astrodome
1988	8	365,981	45,748	Astrodome
1989	8	451,027	56,378	Astrodome
1990	8	449,275	56,159	Astrodome
1991	8	482,726	60.341	Astrodome
1992	.8	479,428	59,928	Astrodome
1993	8	452,522	56,565	Astrodome
1994	8	353,514	44,189	Astrodome
1995	8	288,860	36,108	Astrodome
Totals	266	11.002.413	41,362	



Fans dodge the rain in a 1960 game held in Jeppesen Stadium.

96 Houston Oilers



ROAD ATTENDANCE

Year	Road Games	Attendance	Average
1960	7	132,804	18,972
1961	7	121,355	17.336
1962	.7	94,823	13,546
1963	7	173,863	24,838
1964	7	185,507	26,501
1965	7.	209.392	29,913
1966	7	233,659	33,380
1967	7	262,256	37,465
1968	7	285,872	40.839
1969	7	290,442	41,492
1970	7	365,007	52,144
1971	7	368,657	52,665
1972	7	398,939	56,991
1973	-7	373,858	53,408
1974	7	377,206	53,887
1975	7	382.317	54,617
1976	7	381,322	54,475
1977	7	375.514	53.645
1978	8	461,075	57.634
1979	8	458,934	57,367
1980	8	499.926	62,491
1981	8	489,853	61,232
1982	4	202,173	50,543
1983	8	385,775	48,222
1984	8	384,111	48,014
1985	8	404,596	50,575
1986	8	389,508	48,689
1987	8	425,828	53,229
1988	8	479,415	59,927
1989	8	438.397	54,800
1990	8	468,544	58,568
1991	8	438,620	54,828
1992	8	485,938	60,743
1993	8	491,549	61,444
1994	8	469,224	58,653
1995	8	475,393	59,424
Totals	266	12,861,652	48,352

96 Houston Oilers

YEAR-BY-YEAR LEADERS

		RUSHING					
Year	Player	A11.	Yds.	Avg.	LG	TD	
1960	Billy Cannon	152	611	4.2	39	1	
1961	Billy Cannon	- 200	948	4.7	611	6	
1962	Charles Tolar	244	1012	+.1	25	7	
1963	Charles Tolar	194	659	3.4	33	3	
1964	Sid Blanks	145	756	5.2	91t	6	
1965	Ode Burrell	130	528	4.1	63	5	
1966	Ode Burrell	122	-106	3.5	+5	0	
1967	Hoyle Granger	236	1194	5.1	67t	(P	
1968	Hoyle Granger	292	848	1.2	47	7	
1969	Hoyle Granger	186	740	4.0	23	3	
1970	Joe Dawkins	124	517	4.2	49t	2	
1971	Robert Holmes	112	323	2.9	31	1	
1972	Fred Willis	134	461	3.1	-13	0	
1973	Fred Willis	171	579	3.4	25		
1974	Willie Rodgers	122	413	3.4	20	5	
1975	Ronnie Coleman	175	790	15	Tốt	5	
1976	Ronnie Coleman	171	684	0.6	39	2	
1977	Ronnie Coleman	185	660	3.6	22	5	
1978	Earl Campbell	302	1450	1.8	811	13	
1979	Earl Campbell	368	1697	4.6	61r	19	
1980	Earl Campbell	373	1934	5.2	551	13	
1981	Earl Campbell	361	1376	3.9	43	10	
1982	Earl Campbell	157	538	3.4	22	2	
1983	Earl Campbell	322	1301	0.0	92	12	
1984	Larry Moriarty	189	785	4.2	51	6	
1985	Mike Rozier	133	-462	3,5	30	8	
1986	Mike Rozier	199	662	3.3	19t	24	
1987	Mike Rozier	229	957	9.2	41	4	
1988	Mike Rozier	251	1002	9.0	28	10	
1989	Alonzo Highsmith	128	531	9.1	25		
1990	Lorenzo White	168	702	4.2	22	8	
1991	Allen Pinkett	171	720	3.2	32	9	
1992	Lorenzo White	265	1226	1.6	4.4	7	
1993	Gary Brown	195	1002	5.1	26	6	
1994	Lorenzo White	191	757	1.0	33	5	
1995	Rodney Thomas	251	947	3.8	7-ir	5	

PASSING

Avg.

								Avg.	
Year	Player	Att.	Comp.	Yds.	Pct.	Int.	TD	Att.	
1960	George Blanda	363	169	2113	46.6	22	25	6.7	
1961	George Blanda	362	187	3330	51.7	22	36	9.2	
1962	George Blanda	118	197	2810	47.1	12	27	6.7	
1963	George Blanda	423	224	3003	52.9	25	24	7.0	
1964	George Blanda	505	262	3282	51.9	27	17	6.4	
1965	George Blanda	442	186	2542	42.1	30	20	5.8	
1966	George Blanda	271	122	1764	15.0	21	17	6.4	
1967	Pete Beathard	231	94	IIIi	90.7	1.1	9.	4.8	
1968	Pete Beathard	223	105	1559	97.1	16		6.9	
1969	Pete Beathard	370	180	2455	48.6	21	10	6.4	
1970	Charles Johnson	281	144	1652	51.2	12	-	5.9	
1971	Dan Pastorini	270	127	1702	17.0	21	7	6.3	
1972	Dan Pastorini	299	144	1711	48.2	11	7	5.7	
1973	Dan Pastorini	290	154	1482	53.1	17	5	5.1	
1974	Dan Pastorini	247	140	1571	56.7	10	10	6.4	
1975	Dan Pastorini	342	165	2053	47.7	16	14	6.0	
1976	Dan Pastorini	309	167	1785	53.5	10	10	5/7	
1977	Dan Pastorini	319	169	1987	53.0	18	13	6.2	
1978	Dan Pastorini	368	199	2473	54.1	17	16	6.7	
1979	Dan Pastorini	324	163	2090	50.5	18	14	6.5	
1980	Ken Stabler	151	293	3202	64.5	28	1.5	7.0	
1981	Ken Stabler	285	165	1988	57.9	18	14	6.9	
1982	Archie Manning	125	66	877	52.8	0	6	7.0	
1985	Oliver Luck	217	124	1375	57.1	13	8	6.5	
1984	Warren Moon	450	259	3338	57.6	14	12	7.4	
1985	Warren Moon	377	200	2709	55.1	19.	15	7.2	
1986	Warren Moon	488	256	3489	52.5	26	13	7.2	
1987	Warren Moon	368	184	2806	50.0	18	21	7.6	
1988	Warren Moon	294	160	2327	59.4	8	17	7.9	
1989	Warren Moon	464	280	3631	60.3	14	25	7.8	

96 Houston Oilers

1990	Warren Moon	584	362	1689	62.0	13	33	8.0
1991	Warren Moon	655	404	4690	61.7	21	23	7.2
1992	Warren Moon	346	224	2521	64.7	12	18	7.3
1993	Warren Moon	520	303	3185	58.3	21	21	6.7
1994	Billy Joe Tolliver	240	1.21	1287	50.4	7	6	5.4
1995	Chris Chandler	356	225	2460	63.2	10	17	6.9
		RE	CEIVING	÷				
Year	Player		Rec.	Yds	Avg.		LG	TD
960	Bill Groman		72	1473	20.5		30t	12
961	Charles Hennig		82	1746	21.3		3Ot	12
1962	Charles Hennig		54	867	16.1		751	٢
1963	Charles Hennig		61	1051	17.2		131	10
1964	Charles Hennig	an	101	1561	15.5		530	-8
1965	Ode Burrell		55	650	11.8		521	1.1
1966	Charles Frazier		57	1129	19.8		191	12
1967	Hoyle Granger		31	300	.9.6		43	-
1968	Alvin Reed		46	747	16.2		60	5
1969	Alvin Reed		51	664	13.0		13	2
1970	Alvin Reed		97	604	12.9		34	2
1971	Jim Beirne		58	550	14.5		10	13
1972	Fred Willis		45	297	6.6		27	2
1973	Fred Willis		57	371	6.5		50	1
1974	Ken Burrough		30	492	13.7	1.5	51	2
1975	Ken Burrough		53		20.1			2
1976	Ken Burrough		51	932	18.2		69	
1977	Ken Burrough		13	816	19.0	1	351	8
1978	Ken Burrough		10	624 752	13.3		14 55t	2
1979	Ken Burrough Mike Barber		59	712	18.8		79t	
1980	Ken Burrough		40	668	12.1		711	-
1982	Dave Casper		36	573	15.9		38	(
1983	Tim Smith		83	1176	14.2		170	i
1984	Tim Smith		69	1141	16.5		751	
1981	Butch Woolfolk		80	811	10.5		300	
1986	Drew Hill		65	1112	17.1		310	4
1987	Ernest Givins		53	933	17.6		331	0
1988	Drew Hill		72	1141	15.8		571	10
1980	Drew Hill		66	938	14.2		50	
1990	Haywood Jeffire		7.	1048	14.2		871	
1990	Drew Hill		74	1019	13.8		57	1.4
1991	Haywood Jeffire	20	100	1181	11.8		14	
1992	Haywood Jeffir		90	913	10.1		17	4
1993	Webster Slaugh			904	11.7		+1	
1994	Webster Slaugh		68	846	12.4		57	1.12
	Haywood Jeffin		68	783	11.5		50	(
1995	Haywood Jeffir		61	684	11.2	1	351	2
		s	CORING					
Year	Player		TD	PA	T	FG		TI
1960	George Blanda				ŏ.	15		115
1961	George Blanda		0	6	4	10		11.
1962	George Blanda		0	9	8	11		8
1963	George Blanda		0	3	7	9		6
1964	George Blanda		0	3	8	13		70
1965	George Blanda				8			6
1966	George Blanda		0		9	16		8
1967	John Wittenbor	n			0	1-1		7.
1968	Wayne Walker				6	- 8		5(
1969	Roy Gerela				9	19		80
1970	Roy Gerela				3	18		7
1971	Mark Moseley				5	16		7,
1972	Skip Butler		.0		2	16		5
1973	Skip Butler		0		5	21		6
1974	Skip Butler		0		9	. 9		50
1975	Skip Butler		0		8	18		8
1976	Skip Butler		0		4	16		1
19	Toni Fritsch		0		9	12		5
1978	Earl Campbell		13		0	0		71
1979	Earl Campbell		19		0	0		11
1980	Toni Fritsch		0		6	19		8
1981	Toni Fritsch		0		2	15		1
1982	Dave Casper		0.		0	0		30
1983	Florian Kempf		-0 -		3	17		В
100.1	Joe Cooper		0 ouston l	)	3	11		1
1984								

1985	Tony Zendejas	ö	29		21	92
1985	Tony Zendejas	0			22	94
1987	Tony Zendejas	0.			20	92
1988	Tony Zendejas	0			22	114
1989	Tony Zendejas	0	-10		25	115
1990	Lorenzo White	12	0		0	72
1991	lan Howfield	0			13	64
1992	Al Del Greco	U.			21	104
1993	Al Del Greco	18			29	126
1994	Al Del Greco	0	18		16	66
1995	Al Del Greco	0.	33		27	114
	KICK	OFF RETU	RNS			
Year	Player	No.	Yds	Avg.	LG	TD
1960	Ken Hall	19	594	31.3	104t	1
1961	Billy Cannon	18	139	24.4	97	0
1962	Bobby Jancik	24	-26	30.3	61	.0
1963	Bobby Jancik	15	1315	29.3	53	.0
1964	Ode Burrell	17	449	26.4	931	1
1965	Bobby Jancik	18	430	23.9	43	0
1966	Bobby Jancik	51	875	25.7	53	0
1967	Zeke Moore	14	405	28.9	92	1
1968	Zeke Moore	32	787	24.6	15	Ω
1969	Jerry LeVias	38	940	24.7	87	U
1970	Jerry LeVias	26	598	23.0	37	0
1971	Linzy Cole	32	834	26.1	15	0
1972	Willie Rodgers	17	335	19.7	31	0
1973	Bob Gresham	27	723	26.8	1031	1
1974	Billy Johnson	29	785	27.1	67	0
1975	Billy Johnson	-33	798	24.2	811	1
1976	Billy Johnson	26	579	22.2	53	0
1977	Billy Johnson	25	630	25.2	761	1
1978	Johnnie Dirden	32	780	24.4	60	0
1979	Richard Ellender	24	514	21.4	35	0
1980	Carl Roaches	37	746	20.2	46	0
1981	Carl Roaches	28	769	27.5	96t	1
1982 1983	Carl Roaches Steve Brown	31	441 795	25.6	-45 93t	0
1985	Carl Roaches	30	679	22.6	19	0
1984	Willie Drewrey	26	642	24.7	52	0
1986	Willie Drewrey	25	500	20.0	32	0
1.100	Allen Pinkett	26	519	20.0	18	0
1987	Curtis Duncan	28	546	19.5	62	
1988	Leonard Harris	54	678	19.9	56	0
1989	Kenny Johnson	21	372	17.7	39	0
1990	Gerald McNeil	27	551	20.4		0
1991	Allen Pinkett	26	508	19.5	- +1	Ü
1992	Pat Coleman	10	290	20.7	28	ŏ
1993	Willie Drewrey	15	293	19.5	34	0
1994	Todd McNair	23	181	20.9	44	1)
1995	Mel Gray	53	1183	22.3	54	0
	PU	VT RETUR	NS			
Year	Player	No.	Yds	Avg.	LG	TD
1960	Billy Cannon	41	96	24.0	51	0
1961	Billy Cannon	9	70	7.8	20	0
1962	Bobby Jancik	Di	16)	11.7	21	0
1963	Bobby Jancik	13		11.2	56	0
1964	Bobby Jancik	14	220	15.7	821	1
1965	Bobby Jancik	12	85	7.1	25	0
1966	Ode Burrell	8	76	9.5	29	0
1967	Larry Carwell	2	154	17.1	54	0
1968	Sid Blanks	22	179	8.1		0
1969	Jerry LeVias	35	292	8,3	46	0
1970	Jerry LeVias	.25	213	8.5	33	0
1971	Linzy Cole Kan Houston	14	107		31	0
1972	Ken Houston	25	148	5.9		0
1973	Jeff Severson	16.	126	7.9	74	0
1974 1975	Billy Johnson Billy Johnson	30	309	10.5	-19 831	0
1976	Billy Johnson	39	612 397	15.3 10.2		3
1976	Billy Johnson	35	539	10.2	-16 87t	0
	Ronnie Coleman	16	142	8.9		0
10.28		111	1114	0.7	34	
1978 1979	<b>Richard Ellender</b>	51	203	6.5	36	0

96 Houston Oilers

	a desta de la companya de la company					P
1981	Carl Roaches	39	296	7.6	40	0
1982	Carl Roaches	19	104	5.5	25	0
1983	Carl Roaches	20	159	8.0	23	- 0
984	Carl Roaches	26	152	5.8	18	- 0
1985	Willie Drewrey	24	215	9.0	23	11
1986	Willie Drewrey	25	262	77	25	6
1987	Kenny Johnson	2.1	196	8.2	26	0
1988	Kenny Johnson	30	170	5.7	16	0
1989	Kenny Johnson	19	122	6.1	19	0
1990	Gerald McNeil	30	172	5.7	26	0.
1991	Pat Coleman	22	138	6.3	24	TI.
1992	Webster Slaughter	20	192	7.1	20	0
1993	Willie Drewrey	41	275	6.7	18	Ő
994	Ernest Givins	37	210	5.7	78t	1
		30	303	10.1	20	
1995	Mel Gray	20	202	10.1	20	
	INTE	RCEPTIO	NS			
Year	Player	No.	Yds	Arg.	LG	TD
1960	Mark Johnston	4	12	10.5	33	0
	Dennit Morris		3.2	8.0	26	1)
	Julian Spence	4	5	1.3	5	10
961	lim Norton	9	150	16.7	36	ö
962	lim Norton	8	75	9.4	36	0
1963	Fred Glick	12	180	15.0	-10	ï
964	Pete Jaquess	8	141	17.6	981	1
1965	W.K. Hicks	9	156	17.3	31	0
960	Jim Norton	-	125	31.3	50	0
	Fred Glick		47	11.8	91	0
967	Miller Farr	10	264	26.4	67	3
968	Ken Houston	5	160	32.0	001	2
969	Miller Farr	6	48	8.0	35	0
970	Zeke Moore	6	85	19,2	32	0
1971	Ken Houston	9	220	24.4	98t	
1972	Bob Atkins	2	57	18.5	34	0
	John Charles	2	6	3.0	6	0
973	Guy Roberts		55	13.8	27	.0
	Jeff Severson		24	6.0	19	0
974	Bob Atkins	6	85	14.2	36	0
975	Zeke Moore	5	157	27.4	74	0
1976	C.L. Whittington	5	103	20.6	50	õ
977	Mike Reinfeldt	5	78	15.6	50	ŏ
078	Willie Alexander	5	51	10.2	29	0
979	Mike Reinfeldt	12	205	17 1	39	o.
1980		7	100		35	0
	Jack Tatum			14.3		
198 F	Greg Stemrick	3	94	31.3	38	0
	Carter Hartwig	3	78	26.0	36	0
1982	Robert Brazile	1	31	31.0	31	0
	Gregg Bingham	1	-8	8.0	8	.0
	Vernon Perry	1	-8	8.0	8	0
1983	Willie Tullis	5	65	13.0	44	- 0
1984	Willie Tullis	4	18	12.0	22	0
985	Steve Brown	5	+1	8.2	22	0
1986	Allen Lyday	3	24	8.0	24	0
	Patrick Allen	5	20	6.7	18	0
1987	Keith Bostic	6	:10	-2.3		0
1988	Jeff Donaldson	1	29	7.3	25	0
1989	Sieve Brown	5	54	10.8	41	0
1990	Richard Johnson	8	100	12.5	35	1
1991	Cris Dishman	6	01	10.2	15	0
1992	Jerry Gray	6	24	4.0	22	0
1993	Marcus Robertson	7	137	19.6	69	0
1995	Darryll Lewis	5	57	11.4	20	0
1224	LAILIYII LOWIS		2.0	44.7	140	
1995	Darryll Lewis	6	115	24.2	980	1

96 Houston Ollers

# TACKLE/SACK LEADERS

#### (Sacks since 1970, Tackles since 1974)

1970 Sacks DE Elvin Bethea 9.5

1971 Sacks DE Elvin Bethea 13

1972 Sacks DT Mike Tilleman 12

1973 Sacks DE Elvin Bethea 17

1974 **Tackles** LB Gregg Bingham 206 (128, 78) LB Ted Washington 142 (89, 55) LB Steve Kiner 141 (92, 49) **Sacks** LB Ted Washington 14

1975 Tackles LB Gregg Bingham 185 (110, 75) LB Steve Kiner 138 (93, 45) LB Robert Brazile 138 (75, 63) Sacks DT Curly Culp 11.5

1976 Tackles LB Gregg Bingham 191 (100, 91) LB Steve Kiner 157 (87, 70) LB Robert Brazile 157 (82, 75) Sacks DE Elvin Bethea 14, 5

1977 Tackles LB Gregg Bingham 190 (95, 95) LB Robert Brazile 169 (92, 77) LB Steve Kiner 143 (68, 75) Sacks DE James Young 7,5

**1978 Tackles** LB Gregg Bingham 223 (109, 114) LR Robert Brazile 185 (94, 91) LB Steve Kiner 159 (90, 69) **Sacks** DE Elvin Bethea 8

1979 Tackles I.B. Gregg Bingham 205 (100, 103) I.B. Robert Brazile 1+4 (86, 58) S. Vernon Perry 111 (55, 56) Sacks DE Jesse Baker 15,5

1980 Tackles LB Gregg Bingham 212 (112, 100) LB Robert Brazile 141 (75, 68) 8 Vernon Perry 111 (55, 56) 1980 (ConL) Sacks DE Mike Stensrud 7

1981 Tackles LB Gregg Bingham 172 (112, 60) LB Daryl Hunt 127 (81, 46) LB Robert Brazile 112 (72, 40) Sacks DE Jesse Baker 10

1982 Tackles LB Daryl Hunt 85 (61, 24) LB Gregg Bingham 84 (63, 21) LB Robert Brazile 66 (46, 20) Sacks DE Jesse Baker 7.5

1983 Tackles LB Gregg Bingham 135 (87, 78) LB Robert Abraham 117 (83, 34) S Keith Bostic 91 (70, 21) Sacks DE Jesse Baker 5 5

1984

**Tackles** LB Robert Abraham 198 (106, 92) LB Gregg Bingham 169 (89, 80) S Keith Bostic 152 (101, 51) **Sachs** DE Jesse Baker 11

1985 Tackles LB Avon Riley 147 (80, 67) DE Ray Childress 135 (71, 64) S Bo Eason 131 (87, 44) Sacks DE Jesse Baker 5.5

1986 Tackles LB John Grimsley 199 (112, 87) DE Ray Childress 172 (67, 105) LB Robert Abraham 136 (77, 59) Sacks DE Ray Childress 5

1987 Tackles LB Al Smith 102 (46, 56) LB John Grimsley 100 (59, 41) S Jeff Donaldson 95 (52, 43) Sacks DE Ray Childress 6

1988 Tackles LB John Grimsley 115 (70, 45) LB Al Smith 98 (59, 39) LB Robert Lyles 92 (58, 34) Sacks DE Ray Childress 8.5 DE William Fuller 8.5

96 Houston Oilers

#### 1989

**Tackles** LB John Grimsley 103 (73, 30) S Bubba McDowell 97 (72, 25) LB Al Smith 76 (51, 25) **Sacks** DE Ray Childress 8.5

#### 1990

 Tackles

 LB Al Smith 104 (78, 26)

 LB Johnny Meads 95 (65, 30)

 DT Ray Childress 85 (65, 20)

 Sacks

 DE Sean Jones 12.5

#### 1991

**Tackles** LB Al Smith 146 (101, 45) LB Lamar Lathon 116 (86, 30) S Bubba McDowell 95 (68, 27) **Sacks** DE William Fuller 15

#### 1992

6

# Tackles LB Al Smith 122 (70, 52) DT Ray Childress 90 (64, 26) S Marcus Robertson 79 (44, 35) Sacks DT Ray Childress 13

#### 1993

**Tackles** LB Al Smith 95 (67, 28) S Marcus Robertson 83 (63, 20) CB Cris Dishman 78 (68, 10) **Sacks** DE Sean Jones 13


#### 199<del>4</del>

**Tackles** LB Al Smith 142 (97, 45) S Blaine Bishop 112 (75, 37) S Marcus Robertson 111 (80, 31) **Sacks** DE Lamar Lathon 8.5

#### 1995

Tackles S Blaine Bishop 97 (75, 22) LB Micheal Barrow 86 (54, 32) LB Eddie Robinson 72 (48, 24) Sacks DE Anthony Cook 4.5 DE Henry Ford 4.5

Note: Tackles listed after 1993 do not include special teams stops.



LB Al Smith has led the team in tackles six of his first nine seasons with the Oilers

# **PRO BOWL OILERS**

(AFL All-Star Game 1962-70, AFC-NFC Pro Bowl 1971-96)

	1961		1060
NoA	FL All-Star Game Played	G	1969 Sonny Bishop
	die Aussial Game Flayed	LB	
	1962	CB	Garland Boyette (1)
CB	Tony Banfield (1)	FB	Miller Farr (2)
QB	George Blanda (1)	T	Hoyle Granger (2)
RB		DE	Glen Ray Hines (1)
DE	Billy Cannon		Pat Holmes (2)
	Don Floyd (1)	5	Ken Houston (1)
WR	Charlie Hennigan (1)	C	Bobby Maples
DT	Ed Husmann (1)	TE	Alvin Reed (1)
T	Al Jamison (1)	T	Walt Suggs (2)
S	Mark Johnston	LB	George Webster (2)
WR	Bob McLeod		
LB	Dennit Morris		1970
C	Bob Schmidt (1)	WR	Jim Bierne
FB	Charlie Tolar (1)	DE	Elvin Bethea (1)
		LB	Garland Boyette (2)
	1963	CB	Miller Farr (3)
CB	Tony Banfield (2)	T	Glen Ray Hines (2)
QB	George Blanda (2)	S	Ken Houston (2)
WR	Willard Dewyeall	WR	Jerry LeVias
DE	Don Floyd (2)	CII	Zeke Moore (1)
DB	Fred Glick (1)	TE	Alvin Reed (2)
WR	Charlie Hennigan (2)	LB	George Webster* (3)
DT	Ed Husmann (2)		
T	Al Jamison (2)		1971
т	Rich Michael (1)	s	Ken Houston (3)
S	Jim Norton (1)	CB	Zeke Moore (2)
C	Bob Schmidt (2)		Contraction of the second
G	Bob Talamini (1)		1972
FB	Charlie Tolar (2)	DE	Elvin Bethea (2)
	formation where (a)	S	Ken Houston (4)
	1964		nen Houston (4)
CB	Tony Banfield (3)		1973
QB	George Blanda (3)	DE	Elvin Bethea (3)
DB	Fred Glick (2)	S	Ken Houston (5)
WR	Charlie Hennigan (3)	14	Ken Houston (5)
DT	Ed Husmann (3)		1075
T	Rich Michael (2)	THE	1974
ŝ	Jim Norton (2)	DE	Elvin Bethea (4)
C			1000
	Bob Schmidt (3)	1517	1975
G	Bob Talamini (2)	DE	Elvin Bethea (5)
	1965		1976
RB	Sid Blanks	DE	Elvin Bethca (6)
DB		WR	the second se
WR	Fred Glick (3)		Ken Burrough (1)
DB	Charlie Hennigan (4)	DT	Curley Culp (1)
	Pete Jaquess	KR	Billy Johnson (1)
G	Bob Talamini (3)	QB	Dan Pastorini
	1966		1977
RB	Ode Burrell	LB	
WR			Robert Brazile (1)
G	Charlie Hennigan (5) Bob Talamini (4)	DT	Curley Culp (2)
	bob fatamini (4)		1978
	1967	LB	
TE	Charlie Frazier		Robert Brazile (2)
CB		WR	Ken Burrough (2)
G	W.K. Hicks		Curley Culp (3)
A.	Bob Talamini (5)	KR	Billy Johnson (2)
	1968		1979
RB	Woodie Campbell*	DE	Elvin Bethea (7)
CB	Miller Farr (1)	LB	Robert Brazile (3)
FB	Hoyle Granger (1)	RB	
DE			Earl Campbell (1)
	Pat Holmes (1) fim Norton (3)	DT	Curley Culp (4)
S T	Jim Norton (3)		
G	Walt Suggs (1) Rob Tolomini (6)		
	Bob Talamini (6)		
LB	George Webster <sup>*</sup> (1)		

'96 Houston Oilers

	1980		1991
DE	Elvin Bethea (8)	DT	Ray Childress (2)
1.B	Robert Brazile (4)	WR	Ernest Givins (1)
RB	Earl Campbell (2)	WR	Drew Hill (2)
PK	Toni Fritsch	G	Bruce Matthews (3)
т	Leon Gray (1)	QB	Warren Moon (3)
5	Mike Reinfeldt	G	Mike Munchak (6)
	1981		1992
LB	Robert Brazile (5)	DT	Ray Childress* (3)
RB	Earl Campbell (3)	CB	Cris Dishman
112	Dave Casper	DE	William Fuller
CB	Greg Stemrick	WR	Haywood Jeffires (1)
	1.198 F 1.11	C	Bruce Matthews (1)
	1982	OB	Warren Moon (4)
LB	Robert Brazile (6)	G	Mike Munchak (7)
KB	Earl Campbell (1)	LB	Al Smith (1)
T	Leon Gray (2)		
KR	Carl Roaches		1993
		DT	Ray Childress (4)
	1983	WR	Curtis Duncan
LB	Robert Brazile (7)	WR	Ernest Givins (2)
		WR	Haywood Jeffires (2)
	1984	G	Bruce Matthews (5)
RB	Earl Campbell (5)	QB	Warren Moon (5)
		G	Mike Munchak (8)
	1985	1.B	Al Smith (2)
G	Mike Munchak (1)	RB	Lorenzo White
	1986		1994
G	Mike Munchak (2)	DT	Ray Childress (5)
	dine stationa (2)	WR	Haywood Jeffires (3)
	1987	DE	Sean Jones
Non	Selected	C	Bruce Matthews (6)
		P	Greg Montgomery
	1988	OB	Warren Moon (6)
s	Keith Bostic (1)	G	Mike Munchak# (9)
G	Mike Munchak (3)	WR	Webster Slaughter® (2#)
RB	Mike Rozier (1)	11.41	and the second sec
1965			1995
	1989	C	Bruce Matthews (7)
S	Keith Bostic (2)		
DE	Ray Childress (1)		1996
LB.	John Grimsley	S	Blaine Bishop
WR	Drew Hill* (1)	GB	Darryll Lewis
G	Bruce Matthews (1)	G	Bruce Matthews* (8)
QB	Warren Moon (1)	C.	Mark Stepnoski (1#)
G	Mike Munchak (4)		
RB	Mike Rozier (2)		lected but did not play aughter also selected in 1989
	1990		s member of Browns
G	Bruce Matthews (2)	# Sto	epnoski also selected 1993-9
QB.	Warren Moon (2)	9	s member of Cowboys

## **PRO BOWL NOTES**

#### MOST SELECTIONS

- Mike Munchak (1985-86, 1988-94) Elvin Bethea (1970, 1972-76, 1979-80) 9 8
  - Bruce Matthews (1989-96)

#### MOST CONSECUTIVE SELECTIONS

- Bruce Matthews (1989-96) Robert Brazile (1977-83) 8 -
  - Mike Munchak (1988-94)

# MOST SELECTIONS, OFFENSIVE PLAYER 9 Mike Munchak, G (1985-94)

- Bruce Matthews, G/C (1989-96) Bob Talamini, G (1963-68) 8
- 6 Warren Moon, QB (1989-94)

MOST SELECTIONS, DEFENSIVE PLAYER 8 Elvin Beihea, DE (1970, 1972-76, 1979-80) 7 Robert Brazile, LB (1977-83) 96 Houston Ollers

# **OILER HONORS**

## ALL-AFL

Tony Banfield (cornerback)-AP 1961-63; SN 1961-62 George Blanda (quarterback)-AP 1961; SN 1961 Billy Cannon (halfback)-AP 1961; SN 1961 Miller Farr (cornerback)- AP 1967-68; SN 1967-69; PFW 1967-69 Don Floyd (defensive end)-AP 1961-62; SN 1962 Willie Frazier (tight end)-AP 1965; SN 1965 Fred Glick (defensive back)-AP 1963, SN 1963-64 Hoyle Granger (running back)-PFW 1967 Bill Groman (wide receiver)-SN 1961 Charlie Hennigan (wide receiver)-AP 1961-62; 1964; SN 1961-62, 1964 Pat Holmes (defensive end)-AP 1967: PFW 1967 Ed Husmann (defensive tackle)-AP 1962 Al Jamison (tackle)-AP 1960-62; SN 1961 Mark Johnston (safety)-AP 1960 Alvin Reed (tight end)-SN 1968-69 Dave Smith (fullback)-AP 1960 Walter Suggs (tackle)-SN 1967-68; PFW 1967 Bob Talamini (tackle)-AP 1963, 1965, 1967; SN 1962-67 George Webster (linebacker)-AP 1967-69; SN 1967-69; PFW 1967-69

#### **OTHER AFL HONORS**

George Blanda (quarterback)—SN 1961 American Football League Player of Year

George Blanda (placekicker)—SN American Football League All-Time All-Star Team

George Webster (linebacker)—SN American Football League All-Time All-Star Team

#### ALL-PRO AFL/NFL

Miller Farr (cornerback)—PFW 1968 George Webster (linebacker)—PFW 1968

#### ALL-NFL FIRST TEAM

Elvin Bethca (defensive end)—SN 1972; PFWA 1975
Robert Brazile (linebacker)—SN 1976, 1978-80; PFW 1976, 1978-80; AP 1978-79; PFWA 1980
Earl Campbell (running back)—AP 1978-80; SN 1978-80; PFW 1978-80; PFW 1978-80; PFWA 1978-80
Ray Childress (defensive lineman)—FN 1986, 1988, 1990; PFWA 1990, 1992; SN 1990; NEA 1991-92; AP 1992; PFW 1992
Curly Culp (defensive tackle)—AP 1975; SN 1975; PFW 1975
Cris Dishman (cornerback)—AP 1979; SN 1979
Leon Gray (tackle)—AP 1979; SN 1979-80; PFW 1979-80; PFWA 1979-80
Drew Hill (wide receiver)—FN 1990)
Ken Houston (safety)—SN 1971; PFW 1971
Haywood Jeffires (wide receiver)—AP 1991; PFW 1991; FD 1991

Billy Johnson (kick returner)-PFW 1975, 1977; AP 1977

Darryll Lewis (cornerback)-FD 1995

Bruce Matthews (guard/center)—AP 1988-90, 1992; FN 1988-89;
 SN 1988-90, 1992-93; PFW 1988-93; PFWA 1988, 1990, 1992-93;
 NEA 1991-92; FD 1991-92

Greg Montgomery (punter)—AP 1993; PFW 1993; PFWA 1993; SN 1993; FD 1993

Warren Moon (quarterback)-FN 1989-90; SN 1990

96 Houston Oilers

Mike Munchak (guard)-FN 1985, 1987, 1990; AP 1987, 1991;

SN 1987; PFW 1987, 1989, 1991; PFWA 1987, 1989, 1991; FD 1991, 1993

Mike Reinfeldt (safety)—AP 1979; SN 1979; PFW 1979; PFWA 1979 Marcus Robertson (safety)—AP 1993; SN 1993 Eugene Scale (special teams)—PFW 1988 Al Smith (linebacker)—PFW 1991; PFWA 1991, AP 1992; FD 1992

#### ALL-NFL SECOND TEAM

Elvin Bethea (defensive end)—AP 1975, 1978-79 Blaine Bishop (safety)—FD 1995 Keith Bostic (safety)—AP 1987 Robert Brazile (linebacker)—AP 1976-77, 1980-81 Ken Burrough (wide receiver)—AP 1977 Ray Childress (defensive lineman)—AP 1988-90, 1993; FD 1993 Curly Culp (defensive tackle)—AP 1978-79 Al Del Greco (placekicker)—FD 1993 Ernest Givins (wide receiver)—AP 1990 Haywood Jeffires (wide receiver)—NEA 1991 Billy Johnson (kick returner)—PFWA 1975 Bruce Matthews (guard/center)—PFWA 1989; AP 1991, 1993 Warren Moon (quarterback)—AP 1990 Mike Munchak (guard)—AP 1985, 1988-90, 1992-93; NEA 1991 Al Smith (linebacker)—NEA 1992

## ALL-AFC

Elvin Bethea (defensive end)-PFW 1971, 1974, 1978 Blaine Bishop (safety)-UPI 1995; FN 1995 Keith Bostic (salety)-PFW 1987; UPI 1987 Robert Brazile (linebacker)-PFW 1976, 1978-80; UPI 1980, 1981 (second team) Gary Brown (running back)-FN 1993 Earl Campbell (running back)-PFW 1978-80; UPI 1978-80, 1981 (second team) Ray Childress (defensive lineman)-PFW 1988, 1991-92; UPI 1988-89, 1990 (second team), 1991, 1993; FN 1990, 1993 Curly Culp (defensive end)-AP 1975; PFW 1975-77 Cris Dishman (cornerback)-UPI 1991; PFW 1991; FN 1991 Toni Fritsch (placekicker)-PFW 1979 William Fuller (defensive end)-UPI 1991-92; PFW 1991; FN 1991 Ernest Givins (wide receiver)-UPI 1990 Leon Gray (tackle)-PFW 1979-80; UPI 1979-80 John Grimsley (linebacker)-UPI 1989 (second team) Drew Hill (wide receiver)-UPI 1988, 1990 (second team): PFW 1990; FN 1990 Ken Houston (safety)-PFW 1970-71 Haywood Jeffires (wide receiver)-UPI 1991-92; PFW 1991-92; FN 1991-92 Billy Johnson (kick returner)-PFW 1975, 1977 Darryll Lewis (cornerback)-UPI 1995 (second team); FN 1995 Bruce Matthews (guard/center)-PFW 1988-92; UPI 1989-90. 1992-93, 1995; FN 1992-93, 1995 Greg Montgomery (punter)-PFW 1989; UPI 1989, 1992-93; FN 1993 Warren Moon (quarterback)-UPI 1988 (second team), 1989-90: PFW 1990; FN 1990 Mike Munchak (guard)-UPI 1984, 1985 (second team), 1987. 1988 (second team), 1989, 1990 (second team), 1991-93; PFW 1984, 1987-89, 1991-92; FN 1985, 1990, 1991-93 Alvin Reed (tight end)-PFW 1970 Mike Reinfeldt (safety)-PFW 1979; UPI 1979 Carl Roaches (kick returner) - PFW 1981 Marcus Robertson (safety)-UPI 1993 Mike Rozier (running back)-UPI 1987 (second team) Eugene Seale (special teams)-PFW 1988 Al Smith (linebacker)-UPI 1991; PFW 1991; FN 1991-92

96 Houston Oilers 27

Tim Smith (wide receiver)—PFW 1983 Tony Zendejas (placekicker)—UPI 1989 (second team)

#### ALL-ROOKIE

Jesse Baker (defensive end)-PFW 1979; PFWA 1979; UPI 1979 Gregg Bingham (linebacker)—PFW 1973 Steve Brown (kick returner)—PFW 1983 Earl Campbell (running back)-PFW 1978; PFWA 1978; UPI 1978 Rob Carpenter (running back)-PFW 1977 Ray Childress (defensive end)-PFWA 1985 Bill Currier (safety)-PFW 1977 John Flannery (guard)-PFWA 1991; FN 1991; FD 1991 Ernest Givins (wide receiver)-PFW 1986; PFWA 1986; UPI 1986 Brad Hopkins (tackle)-PFW 1993; PFWA 1993; FD 1993 Bruce Matthews (guard)-PFW 1983; PFWA 1983 John Matuszak (defensive tackle)-PFW 1973 Bubba McDowell (safety)-PFW 1989 Warren Moon (quarterback)-PFW 1984 Guy Murdock (center)-PFW 1972 Vernon Perry (safety)-PFW 1979 George Reihner (guard)-PFW 1977 Carl Roaches (kick returner)-PFW 1980; UPI 1980 Eddie Robinson (linebacker)-C&PFW 1992 Harvey Salem (tackle)-PFW 1983; PFWA 1983 Chris Sanders (wide receiver)-PFW 1995; PFWA 1995 Brian Sochia (nose tackle)-PFW 1983 Dean Steinkuhler (tackle)-PFWA 1984 Gary Walker (defensive tackle)-PFW 1995; PFWA 1995; EN 1995

#### **ROOKIE OF THE YEAR**

Jesse Baker (defensive end)—PFW 1979 (AFC Def.), PFW 1979 (NFL Def.)

Robert Brazile (linebacker)-SN 1975 (AFC Def.)

Earl Campbell (running back)—AP 1978 (NFL), SN 1978 (AFC), PFW 1978 (NFL Off.)

George Webster (linebacker)-SN 1967 (AFL)

#### AFC PLAYER OF THE YEAR

Earl Campbell (running back)—FN 1978; SN 1978-80 Warren Moon (quarterback)—FN 1989

# NFL OFFENSIVE PLAYER OF THE YEAR

Earl Campbell (running back)—PFWA 1978; AP 1978-80; PFW 1979 Warren Moon (quarterback)—AP 1990; UPI 1990

#### NFL MOST VALUABLE PLAYER

Earl Campbell (running back)—NEA 1978; AP 1979; PFWA 1978-80 Warren Moon (quarterback)—NEA 1990

#### **COACH OF THE YEAR**

Sid Gillman—PFW 1974 Wally Lemm—SN 1961 (AFL)

#### Legend:

AP—Associated Press UPI—United Press International SN—The Sporting News PFW—Pro Football Weekly FN—Football News PFWA—Pro Football Writers Association NEA—Newspaper Enterprise Association (Jim Thorpe MVP Award only) FD—Football Digest (since 1991 only)

96 Houston Oilers 272

# **TOP PERFORMANCES**

100-YARD RUSHERS

Player	Att.	Yards	Opponent	Date
Dave Smith	19	104	Oakland	9/11/60
Dave Smith	12	107	New York	10/30/60
Billy Cannon	16	105	Denver	11/6/60
Charlie Tolar	18	101	Oakland	9/9/61
Billy Cannon	11	118	Denver	11/5/61
Billy Cannon	25		New York	12/10/61
Billy Cannon	21	145	Oakland	12/17/61
Charlie Tolar	17	109	Buffalo	9/9/62
Charlie Tolar	18	142	San Diego	9/23/62
Dave Smith	20	114	New York	10/14/62
Charlie Tolar	24	110	Dallas	11/4/62
Charlie Tolar	28	105	Oakland	
Billy Cannon	9	103	New York New York	12/15/62 12/15/62
Charlie Tolar	29	107	Oakland	9/19/64
Sid Blanks	6	127		12/13/64
Sid Blanks	21	179	New York	12/28/65
Ode Burrell	14		Kansas City	12/4/66
Hoyle Granger	19	183	San Diego	9/9/67
Hoyle Granger	13	101	Kansas City	10/1/67
Hoyle Granger	20	138	Denver	11/12/67
Woody Campbell	16			11/12/67
Hoyle Granger	22 22	142	Denver Boston	11/26/67
Hoyle Granger	18	141	Miami	12/2/67
Woody Campbell	25	111	Miami	12/2/67
Hoyle Granger	27	107	San Diego	12/16/67
Hoyle Granger Hoyle Granger	21	160	Miami	12/23/67
Hoyle Granger	18	104	Boston	12/15/68
Roy Hopkins	14	107	Denver	10/26/69
Hoyle Granger	15	104	Eincinnati	11/9/69
Hoyle Granger	25	139	Boston	12/14/69
Toe Dawkins	22	143	Cleveland	11/22/70
Fred Willis	21		Philadelphia	11/12/72
Paul Robinson	20	100	Cincinnati	12/16/73
Ronnie Coleman	21	123	San Diego	9/15/74
Ronnie Coleman	16	112	San Diego	9/21/75
Don Hardeman	27	107	San Diego	9/21/75
Ronnie Coleman	14	110	Cleveland	10/12/75
Ronnic Coleman	25	142	Tampa Bay	9/12/76
Ronnic Coleman	26	114	Pittsburgh	10/23/77
Rob Carpenter	19	120	Oakland	11/13/77
Rob Carpenter	14	149	Kansas City	11/27 77
Ronnie Coleman	15	101	Kansas City	11/27 77
Earl Campbell	15	137	Atlanta	9/3/78
Earl Campbell	22	107	Kansas City	9/10/78
Earl Campbell	26	103	Oakland	10/8/78
Earl Campbell	19	105	Buffalo	10/15/78
Earl Campbell	18	102	Cincinnati	10/29/78
Earl Campbell	28	199	Miami	11/20/78
Earl Campbell	27	122	Cincinnati	11/25/78
Earl Campbell	27	118	New England	12/31/78*
Earl Campbell	32	166	Washington	9/2/79
Earl Campbell	52	131	Kansas City	9/16/79
Earl Campbell	34	158	Cincinnati	9/23/79
Earl Campbell	22	149	Baltimore	10/14/79
Earl Campbell	32	120	Miami	11/5/79
Earl Campbell	32	107	Oakland	11/11/79
Earl Campbell	19		Cincinnati	11/18/79
Earl Campbell	33	195	Dallas	11/22/79
Earl Campbell	22	108	Cleveland	12/2/75
Earl Campbell	33	109	Pittsburgh	12/10/79
Earl Campbell	16	134	Philadelphia	12/16/79
Earl Campbell	15	106	Cleveland	9/15/80 9/21/80
Rob Carpenter	24	114	Baltimore Kansas Cin	10/12/80
Earl Campbell	38	178	Kansas City Tanna Bay	10/12/80
Earl Campbell	33	203	Tampa Bay Cincinnati	10/19/80
Earl Campbell	27	202	Denver	11/2/80
Earl Campbell	36	131	Denner	11/2/00

96 Houston Ollers

Earl Campbell	30	130	New England	11/10/80
Earl Campbell	31	206	Chicago	11/16/80
Earl Campbell	27	109	Cleveland	11/30/80
Earl Campbell	36	181	Green Bay	12/14/80
Earl Campbell	29	203	Minnesota	12/21/80
Earl Campbell	27	122	Los Angeles	9/6/81
Earl Campbell	37	182	Cincinnati	10/4/81
Earl Campbell	39	186	Seattle	10/11/81
Earl Campbell	30	142	Scatile	9/17/82
Earl Campbell	27	123	Green Bay	9.4/83
Earl Campbell	30	142	Buffalo	9/25/83
Earl Campbell	19	101	Denver	10/9/83
Earl Campbell	29	130	Minnesota	10/16/83
Earl Campbell	28	107	Detroit	11/13/83
Earl Campbell	28	138	Miami	12 4 83
Earl Campbell	32	130	Cleveland	12/11/83
Larry Moriarty	29	117	Kansas City	11/11/84
Larry Moriarty	23	138	N.Y. Jets	11/18/84
Larry Moriarty	24	102	L.A. Rams	12/9/84
Butch Woolfolk	14	101	Kansas City	11/3/85
Mike Rozier	29	150	Buffalo	9/20/87
Mike Rozier	-29	144	Atlanta	10/25/87
Mike Rozier	29	.112	Pittsburgh	11 15/87
Mike Rozier	26	122	Indianapolis	11/29/87
Mike Rozier	20	103	Cincinnati	12/27/87
Mike Rozier	25	100	Indianapolis	9/4/88
Mike Rozier	27	1.11	Kansas City	10/9/88
Mike Rozier	22	120	Cincinnati	12/11/88
Lorenzo White	23	115	Pittsburgh	12/3/89
Lorenzo White	18	125	Buffalo	11/26/90
Lorenzo White	18	116	Cleveland	12/9/90
Allen Pinkett	26	144	L.A. Raiders	9/1/91
Allen Pinkett	21	101	Cincinnati	9/8/91
Lorenzo White	1.3	100	Pittsburgh	9/6/92
Lorenzo White	25	149	Cincinnati	10/11/92
Lorenzo White	21	116	Chicago	12/7/92
Gary Brown	26	166	Cincinnati	11/14/93
Gary Brown	51	194	Cleveland	11/21/93
Gary Brown	23	109	Cleveland	12/12/93
Gary Brown	20	100	Pittsburgh	12/12/95
Gary Brown	19	114	San Francisco	12/19/95
Lorenzo White	27	156	N.Y. Giants	
Gary Brown	29	101	Jacksonville	11 21 94
Rodney Thomas	17	108	Cleveland	9/3/95
Rodney Thomas	13	104		
Rodney Thomas	13	104	Denver	11/26/95

\*Denotes playoff game

## 100-YARD RUSHERS SUMMARY

Earl Campbell (40\*), Hoyle Granger (11), Mike Rozier (8), Lorenzo White (7), Charlie Tolar (6), Ronnie Coleman (6), Gary Brown (6), Billy Cannon (5), Davé Smith (3), Rob Carpenter (3), Larry Moriarty (3), Sid Blanks (2), Woody Campbell (2), Allen Pinkett (2), Rodney Thomas (2), Ode Burrell (1), Roy Hopkins (1), Joe Dawkins (1), Fred Willis (1), Paul Robinson (1), Don Hardeman (1), Butch Woolfolk (1)

\*Includes one playoff game

#### 300-YARD PASSERS

Att.	Comp.	Yards	TD	Opponent	Date
55	31	366	4	and the second se	11/13/60
38	21	331	1	Boston	11/25/60
32	16	301	3	Los Angeles	1/1/61*
-41	27	157	2	Boston	10/13/61
.32	18	-16-1	1	Buffalo	10/29/61
32	20	-118	7	New York	11/19/61
33	201	551			12/3/61
31	18	350			12/17/61
36	20	380	3		9/16/62
37	25	508	T		9/22/63
32	20	342	5		12/22/63
37	22	\$12	1		10/25/64
68	37		Ť.		111/64
11	20	328	2	Boston	11.6/64
	55 38 32 41 32 33 31 36 37 32 37 68	$\begin{array}{cccccccccccccccccccccccccccccccccccc$	$\begin{array}{cccccccccccccccccccccccccccccccccccc$	$\begin{array}{cccccccccccccccccccccccccccccccccccc$	55         31         366         3         Los Angeles           38         21         331         1         Boston           32         16         301         3         Los Angeles           41         27         457         2         Boston           52         18         464         4         Buffalo           32         20         418         7         New York           33         20         551         4         San Diego           51         18         350         4         Oakland           56         20         386         5         Boston           37         25         308         1         New York           33         20         551         4         San Diego           51         18         350         4         Oakland           56         20         386         5         Boston           37         25         342         5         Oakland           37         22         342         5         Oakland           37         22         342         5         Oakland           37         22

96 Houston Oilers 274

				-		
George Blanda	33	19	304	5	Kansas City	10.24.65
George Blanda	60	27	308	2	Oakland	117/65
George Blanda	54	23	303	2	Buffalo	9/25/66
George Blanda	37	15	300	5	Denver	10/2/66
Don Trull	-15	23	329	3	Boston	11.13/66
Pete Beathard	-11	20	338	2	Denver	11/16/69
Lynn Dickey	32	22	340	3	Baltimore	11/4/73
Dan Pastorini	30	22	343	0	Oakland	12/2/73
Dan Pastorini	-10	26	354	1	St. Louis	10/20/74
Dan Pastorini	39	25	329	3	San Diego	10/17/76
Ken Stabler	51	44	338	4	New York	11/23/80
Gifford Nielsen	37	24	376	3	Pittsburgh	12/20/81
Archie Manning	30	22	348	1	Green Bay	9/4/83
Archie Manning	35	16	300	1	Pittsburgh	9 18/83
Warren Moon	43	23	365	0	Indianapolis	9/9/84
Warren Moon	53	25	356	2	San Francisco	
Warren Moon	15	27	303	1	Pittsburgh	12/2/84
Warren Moon	31	19	306	0		12/16/84
Warren Moon	17	26	330	2	N.Y. Giants	12/8/85
Warren Moon	18	22	339	2		12/15/85
Warren Moon	-10	22	364	2	Indianapolis	12/22/85
Warren Moon	38	21	598	1	Detroit	10/5/80
Warren Moon	10	18	304	0	L.A. Raiders	10/20/80
Warren Moon	14	25	310	1	Cincinnati	11.9/80
Warren Moon	43	21	310	2	L.A. Rams	9 13/87
	44	24	327	3	Indianapolis	11/29/87
Warren Moon	42	28	338	1	Buffalo	9/24/89
Warren Moon	26	16	317	2	Chicago	10/15/89
Warren Moon	38	30	345	2	Detroit	11/5/89
Warren Moon	51	50	414	2	Cleveland	12/23/89
Warren Moon	18	29	315	2	Pittsburgh	12 31 89
Warren Moon	18	31	397	-	Atlanta	0/0/90
Warren Moon	39	29	308	3	Indianapolis	9/23/96
Warren Moon		27	355	2	San Diego	9/30/90
Warren Moon	46	21	369	5	Cincinnati	10.14.90
Warren Moon	13	30	381	L.		10/28/90
Warren Moon	43	20	545	i.	L.A. Rams	11-1-90
Warren Moon	32	24	322	5	Cleveland	11/18/90
Warren Moon	22	10	300	2	Buffalo	11/26/90
Warren Moon	15	27	527	3	Kansas City	12/16/90
Warren Moon	57	22	315	1	Cincinnati	9/8.9
Warren Moon	31	19	351	2	Denver	10/6/9
Warren Moon	50	35	123	2	N.Y. Jets	10/13/9
Warren Moon			125	0	Dallas	11/10/9
Warren Moon	56	41	399	3	Cleveland	11/17/9
Warren Moon	-1-1		324	2	Pittsburgh	11/24/9
Warren Moon	18	24		3	Denver	1/1/92
Warren Moon	.36	27	325	2	Pittsburgh	9/6.9
Warren Moon	-15	29	3.50	2	Indianapolis	9/13/9
Warren Moon	39		361	2	Denver	10/18/9
Warren Moon	39	23	321	2	Cincinnati	10/25/9
Warren Moon	40	27	342	1	Detroit	11/26/9
Cody Carlson	33		330	0	Green Bay	12/13/9
Cody Carlson	36	25				13/93
Warren Moon	50	50	371	1	Buffalo	9/26/9
Warren Moon	12	19	310	1	L.A. Rams	9/20/9
Warren Moon	55	36	369	2	Seattle	12/5/9
Warren Moon	42	2.1	342		Atlanta	1 16/94
Warren Moun	43	32	306	1	Kansas City	9/24/9
Chris Chandler	26	23	352	-4	Cincinnati	3/24/9

\*Denotes playoff game

300-YARD PASSERS SUMMARY

Warren Moon (42°), George Blanda (16°), Dan Pastorini (3), Jacky Lee (2), Archie Manning (2), Cody Carlson (2), Don Trull (1), Pete Beathard (1), Lynn Dickey (1), Ken Stabler (1), Gifford Nielsen (1), Chris Chandler (1)

96 Houston Ollers

\*Includes four playoff games for Moon and one for Blanda

100-YARD RECEIVERS

<b>Player</b> Bill Groman	Rec.	Yards 115	Opponent	Date
Bill Groman	10	115	Oakland Dallas	9/11/60 10/16/60
Charlie Hennigan	8	110	L.A. Chargers	11/13/60
Bill Groman	9	171	Boston	11/25/60
Charlie Hennigan	7	113	Boston	11/25/60
Bill Groman	4	101	Buffalo	12/11/60
Bill Groman	4	150	Boston	12/18/60
Billy Cannon	3	128	L.A. Chargers	1/1/61=
John White	6	112	San Diego	9/24/61
Charlie Hennigan	0	109	San Diego	9/24/61
Charlie Hennigan	3	101	Dallas	10/1/61
Charlie Hennigan	4	109	Buffalo	10/8/61
Charlie Hennigan	13	272	Boston	10/13/61
Bill Groman	8	1-18	Boston	10/13/61
Bill Groman	4	123	Dallas	10/22/61
Charlie Hennigan	-4	108	Dallas	10/22/61
Charlie Hennigan	9	232	Buffalo	10/29/61
Bill Groman	6	117	Boston	11/12/61
Charlie Hennigan Charlie Hennigan	10	214	San Diego	12/3/61
Charlie Hennigan	10	145	Buffalo	9/9/62
Willard Dewycall	8	202	Boston	9/16/62
Charlie Hennigan	2	139	San Diego Oakland	11/25/62
Charlie Hennigan	4	133	Oakland	9/7/63
Charlie Hennigan	9	186	Denver N.V. hete	9.14.63
Charlie Hennigan	8	124	N.Y. Jets	9/22/05
Charles Frazier	3	106	Buffalin	9.28.63
Charlie Hennigan		122	Buffalo	10/20/05
Willard Dewycall	-	137	Boston Oukland	12.8.65
Sid Banks	12	131		12/22/63
Charlie Hennigan	14	104	San Diego	9/12/64
Charlie Hennigan	-	13-1	San Diego Oakland	9/12/04
Charlie Hennigan	11	188	Denver	9 19/61
Charlie Hennigan	.8	138	N.Y. Jets	9 27 64 10/17/64
Charlie Hennigan	8		San Diego	10.25.64
Charlie Hennigan	12		Buffalo	11/1/64
Charles Frazier	9	145	Boston	11/6/64
Willie Frazier	2		Boston	11/6/64
Charlie Hennigan	6	104	Oakland	11/15/64
Charlie Hennigan	8	111	Kansas City	11/22/64
Charlie Hennigan	12	181	Boston	11/29/64
Charles Frazier	6	182	Boston	9/19/65
Charlie Hennigan	7.	130	Denver	10/17/65
Charles Frazier	6	128	Buffalo	9125/66
Charles Frazier	6	158	Boston	11/13/66
Alvin Reed		107	Kansas City	9/9/68
Alvin Reed	8	122	Oakland	9/29/68
Alvin Reed	1.4	132	Buffalo	10/27/68
Jim Bierne	4	103	Kansas Ciry	11/28/68
Mac Haik	1)	129	Buffalo	12/7/68
Alvin Reed	7	119	New York	10/19/69
Jerry LeVias	4	122	Denver	10/26/69
Jim Bierne	0	114	Cincinnati	11/9/69
Jerry LeVias		150	Denver	11/16/69
Jerry LeVias	4	101	Miami	11/23/69
Jerry LeVias Charlie Joiner	5	110	N.Y. Jets	12/6/69
		100	San Diego	10/25/70
Roy Hopkins Jerry LeVias	6	101	Kansas City	11/8/70
Charlie Joiner	3	R - 2 R	Denver	11/29/70
Ken Burrough	-0 T		Cincinnati	12/13/70
Ken Burrough	4	122	San Diego	12/19/71
Dave Parks	5	127	Atlanta	12/3/72
Ken Burrough	-	117	Baltimore Baltimore	11/4/73
Mike Montgomery	9	179	St. Louis	11/4/73
Ken Burrough		145	N.Y. Jets	10/20/74
Ken Burrough	3	iii	Detroit	11/3/74 10/26/75
Ken Burrough	7	177	Kansas City	
Ken Burrough		112	Oakland	11/2/75
Ken Burrough	5	129	Cleveland	12/14/75 12/21/75
Ken Burrough	5	107	Denver	10/10/76
Ken Burrough	5	136	San Diego	10/17/76
				ite to di
	96	Houston	Oilers	

				þ
Billy Johnson	5	104	Atlanta	11/28/76
Ken Burrough	.0	180	Chicago	11/6/77
Billy Johnson	6	138	Cincinnati	12/18/77 11/20/78
Ken Burrough	6	103	Miami Miami	11/20/78
Mike Barber	1	112	Oakland	11/11/79
Ken Burrough	3	123	Cincinnati	11/18/79
Ken Burrough	5	105	New England	11/10/80
Mike Barber	6	130	Cleveland	11/30/80
Dave Casper	7	120	Minnesota	12/21/80
Dave Casper Mike Holston	8	102	Atlanta	11/29/81
Dave Casper	Ú.	139	Pittsburgh	12/20/81
Dave Casper	.0	100	New England	11/28/82
Dave Casper	5	102	Philadelphia	12/19/82
Tim Smith	8	197	Green Bay	9/4/83
fim Smith	11	147	Buffalo	9/25/83
Tim Smith	-	150	Cleveland	12/11/83
Tim Smith	0	102	Indianapolis	9/9/84
Tim Smith	5	159	San Diego	9/16/84
Tim Smith	6	101	San Francisco	10/21/84
Tim Smith	8	107	Kansas City	11/11/84
Tim Smith	7	108	Pittsburgh	12/2/84
Tim Smith	7	167	Cleveland	12/16/84
Butch Woolfolk	3	120	Miami	9/8/85
Butch Woolfolk	8	124	Denver	10/6/85
Drew Hill	6	132	St. Louis	10/27/85
Drew Hill	7	129	Cincinnati	12/1/85
Drew Hill	6	10,3	N.Y. Giants	12/8/85
Tim Smith	7	125	Cleveland	12/15/85
Drew Hill	9	210	Indianapolis	12/22/85
Ernest Givins	5	155	Detroit	10/5/86
Drew Hill	7	138	L.A. Raiders	10/26/86
Drew Hill	10	185	Cincinnati	11/9/86
Ernest Givins	8	156	Pittsburgh	11/16/86
Ernest Givins	7	102	Indianapolis	11/23/86
Ernest Givins	6	108	Minnesota	12/14/86
Drew Hill	5	114	Buffalo	12/21/86
Ernest Givins	0	117	L.A. Rams	9/13/87
Leonard Harris	6	104	Cleveland	10/4/87
Oliver Williams	9	124	New England	10/18/87 11/8/87
Drew Hill	-1	101	San Francisco	
Drew Hill	4	107	Pittsburgh	11/15/87 11/22/87
Ernest Givins	3		Cleveland	11/29/87
Drew Hill	4	134 102	Indianapolis New Orleans	12/13/87
Drew Hill	14	102	Pittsburgh	12/20/87
Drew Hill	6	109	Cincinnati	12/27/87
Drew Hill	-0	109	LA Raiders	9/11/88
Ernest Givins	5	104	Pittsburgh	10/16/88
Ernest Givins Drew Hill	9	1-18	Washington	10/30/88
Drew Hill	8	159	Seattle	11/13/88
Ernest Givins	5	118	Phoenix	11/20/88
Drew Hill	5	100	Phoenix	11/20/88
Drew Hill	9	113	Dallas	11/24/88
Ernest Givins	6	119	Cleveland	12/18/88
Ernest Givins	5	128	New England	10/8/89
Drew Hill	5	128	Chicago	10/15/89
Drew Hill	9	101	Detroit	11/5/89
Drew Hill	.10	141	Cleveland	12/23/89
Ernest Givins	11	136	Pittsburgh	12/31/89*
Ernest Givins		109	Atlanta	9/9/90
Drew Hill	10	123	Indianapolis	9/23/90
Ernest Givins	0	101	Cincinnati	10/14/90
Curtis Duncan		130	Cleveland	11/18/90
Drew Hill	6	102	Buffalo	11/26/90
Haywood Jeffires	9	215	Kansas City	12/16/90
Ernest Givins	5	151	Denver	10/6/91
Haywood Jeffires	13	186	N.Y. Jets	10/13/91
Drew Hill	6	129	Cincinnati	10/27/91
Drew Hill	11	144	Cleveland	11/17/91
Haywood Jeffires	s	122	Pittsburgh	11/24/91
Ernest Givins	6	111	Denver	1/1/92*
Haywood Jeffires	7	117	Pittsburgh	9/6/92
Lorenzo White	-1	106	Indianapolis	9/13/92
Curtis Duncan	5	133	Denver	10/18/92

96 Houston Oilers

			and the second sec	
Ernest Givins	8	100	Cincinnati	10/25/92
Ernest Givins	4	100	Detroit	11/26/92
Curtis Duncan	6	100	Green Bay	12/13/92
Lorenzo White	6	105	Cleveland	12/20/92
Ernest Givins	9	117	Buffalo	1/3/93*
Ernest Givins	3	107	L.A. Rams	9/26/93
Webster Slaughter	9	135	Seattle	11/7/93
Haywood Jeffires	7	139	Pittsburgh	11/28/95
Webster Slaughter	8	108	Atlanta	12/5/93
Gary Wellman	8	106	N.Y. Jets	1/2/94
Haywood Jeffires	6	103	Dallas	9/11/94
Webster Slaughter	-4	110	Buffalo	9/18/94
Pat Coleman	-4	112	Cincinnati	9/25/94
Webster Slaughter	.8	123	N.Y. Jets	12/24/94
Chris Sanders	2	104	Gincinnati	9.21/95
Chris Sanders	5	147	Denver	11/20/95

#### \*Denotes playoff game

#### 100-YARD RECEIVERS SUMMARY

Charlie Hennigan (26), Drew Hill (24), Ernest Givins (20\*), Ken Burrough (14), Tim Smith (10), Bill Groman (8), Haywood Jeffires (6), Charles Frazier (5), Jerry LeVias (5), Dave Casper (5), Alvin Reed (4), Webster Slaughter (4), Curtis Duncan (3), Willard Dewveall (2), Jim Beirne (2), Charlie Joiner (2), Billy Johnson (2), Mike Barber (2), Butch Woolfolk (2), Lorenzo White (2), Chris Sanders (2), Billy Cannon (1), John White (1), Sid Blanks (1), Willie Frazier (1), Mac Haik (1), Roy Hopkins (1), Dave Parks (1), Mike Montgomery (1), Mike Holston (1), Leonard Harris (1), Oliver Williams (1), Gary Wellman (1), Par Coleman (1)

"Includes two playoff games

#### LONGEST PLAYS

Rushes		Distance	Punt	Returns	Distance
1960	Dave Smith	65	1960	Billy Cannon	51
1961	Billy Cannon	61	1961	Mark Johnson	62
1962	Billy Cannon	64	1962	Tony Banfield	50
1963	Charles Tolar	55	1963	Bobby Jancik	56
1964	Sid Blanks	91	1964	Bobby Jancik	821
1965	Ode Burrell	65	1965	Ode Burrell	33
1966	Hoyle Granger	69	1966	Ode Burrell	29
1967	Hoyle Granger	67	1967	Larry Carwell	54
1968	Hoyle Granger	.47	1968	Sid Blanks	39
1969	Roy Hopkins	15	1969	Jerry LeVias	46
1970	Joe Dawkins	49.	1970	Jerry LeVias	33
1971	Robert Holmes	31	1971	Linzy Cole	31
1972	Fred Willis	43	1972	Ken Houston	55
1975	Bob Gresham	52	1973	Jeff Severson	74
1974	Ronnie Coleman	37	1974	Billy Johnson	19
1975	Ronnie Coleman		1975	Billy Johnson	831
1976	Fred Willis	44	1976	Ronnie Coleman	691
1977	Rob Carpenter	77	1977	Billy Johnson	871
1978	Earl Campbell	81	1978	Guido Merkens	42
1979	Earl Campbell	61	1979	Rich Ellender	36
1980	Earl Campbell	55	1980	Carl Roaches	68
1981	Earl Campbell	43.	1981	Carl Roaches	40
1982	Archie Manning	24	1982	Carl Roaches	25
1983	Larry Moriarty	.80	1983	Carl Roaches	23
1984	Larry Moriarty	51	1984	Carl Roaches	18
1985	Butch Woolfolk	43	1985	Willie Drewrey	23
1986	Ernest Givins	43	1986	Willie Drewrey	25
1987	Mike Rozier	-11	1987	Kenny Johnson	26
1988	Alonzo Highsmith	42	1988	Kenny Johnson	16
1989	Allen Pinkett	60	1989	Kenny Johnson	19
1990	Ernest Givins	-31	1990	Gerald McNeil	26
1991	Gary Brown	39	1991	Ernest Givins	29
1992	Lorenzo White	44	1992	Webster Slaughter	20
1993	Warren Moon	35	1993	Willie Drewrey	18
1994	Lorenzo White	33	1994	Ernest Givins	-81
1995	Rodney Thomas	- 11	1995	Mel Gray	20
Punts	and the second sec	Distance	Field	Conta	

Punts		Distance	Field	Goals	Distance
1960	Charlie Milstead	59		George Blanda	53
1961	Jim Norton	61	1961	George Blanda	55
		96 Hou	ston C	ilers.	

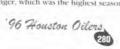
962	lim Norton	64	1962	George Blanda	54
963	lim Norton	68	1963	George Blanda	18
964	Jim Norton	79	1964	George Blanda	-19
965	Jim Norton	65	1965	George Blanda	15
966	Jim Norton	65	1966	George Blanda	50
967	Jim Norton	58	1967	John Wittenborn	-47
968	Jim Norton	64	1968	John Wittenborn	11
969	Roy Gerela	70	1969	Roy Gerela	50
970	Spike Jones	73	1970	Roy Gerela	18
971	Dan Pastorini	62	1971	Mark Moseley	-9-4
972	Dan Pastorini	63	1972	Skip Butler	97
973	Dave Green	61	1973	Skip Butler	+9
974	David Beverly	69	1974	Skip Butler	96
975	Dan Pastorini	68	1975	Skip Butler	48
976	Dan Pastorini	74	1976	Skip Butler	54
977	Chift Parsley	55	1977	Toni Fritsch	46
978	Cliff Parsley	59	1978	Toni Fritsch	49
979	Cliff Parsley	57	1979	Tont Fritsch	52
980	Cliff Parsley	57	1980	Toni Fritsch	-16
981	Cliff Parsley	62	1981	Toni Fritsch	50
982	John James	56	1982	Florian Kempf	37
983	John James	53	1983	Florian Kempf	51
984	John James	55	1984	Florian Kempf	15
985	Lee Johnson	65	1985	Tony Zendejas	52
986	Lee Johnson	66	1986	Tony Zendejas	51
987	Lee Johnson	59	1987	Tony Zendejas	52
988	Greg Montgomery	61	1988	Tony Zendejas	52
989	Greg Montgomery	03	1989	Tony Zendejas	52
990	Greg Montgomery	60	1990	Teddy Garcia	19
991	Greg Montgomery	61	1991	Al Del Greco	5.
992	Greg Montgomery	66	1992	Al Del Greco	5
993	Greg Montgomery	7.7	1993	Al Del Greco	5.
994	Rich Camarillo	58	1994	Al Del Greco	50
1995	Rich Camarillo	60	1995	Al Del Greco	53
Kicke	off Returns Di	stance	Inter	ception Returns	Dislance
1960	Ken Hall	1040	1960	Mark Johnston	33
961	Billy Cannon	-47	1961	Tony Banfield	58
962	Bobby Jancik	61	1962	Jim Norton	34
963	Bobby Jancik	53	1963	Mark Johnston	90
964	Ode Burrell	931	1964	Pete Jaquess	98
965	Pete Jaquess	69	1965	Gary Cutsinger	7.
1966	Bobby Jancik	53	1966	Jim Norton	5
967	Zeke Moore	92t	1967	Miller Farr	6
1968	Zeke Moore	45	1968	Ken Houston	00
969	Jerry LeVias	87	1969	Ken Houston	51
1970	Zeke Moore	15		Zeke Moore	
1971	Linzy Cole	45	1970	Leroy Mitchell	3
972	Lewis Jolley	43	1971	John Charles	5
1973	Bob Gresham	1031	1972	Bob Atkins	3
1974	Billy Johnson	67		Benny Johnson	
1975	Billy Johnson	81t	1973	Joe Blahak	8
1976	Billy Johnson	53	1974	Bob Atkins	3
1977	Billy Johnson	76t	1975	Zeke Moore	7
1978	Johnnie Dirden	60	1976	C.L. Whittington	5
1979	Carter Hartwig	36	1977	Willie Alexander	93
1980	Carl Roaches	16	1978	Greg Stemrick	3
1981	Carl Roaches	961	1979		6
1982	Carl Roaches	45	1980	Vernon Perry	1
1983	Carl Roaches	97t	1981	Greg Stemrick	3
1984	Carl Roaches	49	1982	Robert Brazile	3
1985	Steve Tasker	52	1983	Willie Tullis	4
1986	Allen Pinkett	-18	1984		2
1987		62	1985		-
1988		90t	1986	Steve Brown	3
1989		63	1987		
1990	Gerald McNeil	64	1988		-
1991		-41	1989		
1992		42	1990		1
1993		37	1991	Lamar Lathon	5
1994	Todd McNair	44	1992		
1995	Mel Gray	54	1993		(
			1994		
			1995	Darryll Lewis	9

96 Houston Oilers

1	Deces	Plays			
	1960	Jacky Lee to Bill Groman	Dist. 92t	Opponent	Date
	1961	Jacky Lee to Bill Groman	92t 80t	Denver	11/20/60
	1961	Jacky Lee to Buil Groman Jacky Lee to Willard Dewyeall		Denver	11/5/61
	1963		98t	San Diego	11/25/62
	1965	George Blanda to Charles Frazier	80t	Buffalo	10/20/63
	1965	George Blanda to Willie Frazier	801	Boston	11/6/64
	1965	George Blanda to Dick Compton	95t	Buffalo	12/5/65
	1966	George Blanda to Willie Frazier	79t	Denver	10/2/66
		Don Trull to Willie Frazier	53	Kansas City	9/9/67
	1968	Pete Beathard to Jim Bierne	661	Kansas City	11/28/68
	1969	Pete Beathard to Jerry LeVias	86t	Denver	11/16/69
	1970	Jerry Rhome to Charley Joiner	87t	Cincinnati	12/13/70
	1971	Charley Johnson to Charley Joiner		Cincinnati	10/3/71
	1972	Dan Pastorini to Charley Joiner	82t	Miami	9/24/72
	1973	Lynn Dickey to Billy Parks	66t	Baltimore	11/4/73
	1974	Dan Pastorini to Mike Montgomer		St. Louis	10/20/74
	1975	Dan Pastorini to Ken Burrough	77t	Kansas City	11/2/75
	1976	John Hadl to Ken Burrough	69t	Pittsburgh	11/21/76
	1977	Dan Pastorini to Ken Burrough	85t	Chicago	11/6/77
	1978	Dan Pastorini to Robert Woods	801	New Orleans	12/10/78
	1979	Dan Pastorini to Ken Burrough	551	Oakland	11/11/79
	1980	Ken Stabler to Mike Barber	79t	New England	11/10/80
	1981	Ken Stabler to Ken Burrough	711	Miami	9/20/81
	1982	Archie Manning to Mike Renfro	541	Dallas	12/13/82
	1983	Oliver Luck to Earl Campbell	66	Miami	12/4/83
	1984	Warren Moon to Herkie Walls	76	Cincinnati	10/28/84
	1985	Warren Moon to Butch Woolfolk	80t	Miami	9/8/85
	1986	Warren Moon to Drew Hill	81t	Detroit	10/5/86
	1987	Warren Moon to Ernest Givins	83t	Cleveland	11/22/87
	1988	Warren Moon to Drew Hill	57t	Seattle	11/13/88
	1989	Warren Moon to Curtis Duncan	55	Cleveland	10/29/89
	1990	Warren Moon to Haywood Jeffires	87t	Kansas City	12/16/90
	1991	Cody Carlson to Tony Jones	68t	Cincinnati	10/27/91
	1992	Warren Moon to Curtis Duncan	72	Denver	10/18/92
	1993	Warren Moon to Ernest Givins	801	L.A. Rams	9/26.93
	1994	Cody Carlson to Pat Coleman	81	Cincinnati	9/25/94
	1995	Chris Chandler to Chris Sanders	761	Pittsburgh	12/3/95



WR Chris Sanders' 58-yard touchdown reception against the Cincinnati Bengals was one of 12 catches of 35 yards or longer, which was the highest season total in Oiler history.





**OILER CAREER TOP TENS** 

# RUSHING

PLAYER	YEARS	ATT.	YDS.	AVG.	LG	TD
1. Earl Campbell	1978-84	1979	8574	4.3	811	73
2. Lorenzo White	1988-94	1000	1079	4.1	44	29
3. Hoyle Granger	1966-70, 72	773	3514	1.5	691	18
4. Mike Rozier	1985-90	910	3426	3.8	41	27
5. Charles Tolar	1960-66	908	3288	3.6	40	20
6. Ronnie Coleman	1974-81	695	2738	3.9	HOL	16
7. Allen Pinkett	1986-91	561	2324	4.1	60	21
8. Fred Willis	1972-77	645	2241	3.5	44	11
9. Gary Brown	1991-95	477	2115	4.4	391	12
10. Billy Cannon	1960-63	512	2111	6.1	64	14

# PASSING

_	PLAYER	YEARS	ATT.	COMP.	YDS.	PCT.	AVG.	TD	INT
1.	Warren Moon	1984-93	4546	2632	33,685	57.9	7.4	196	166
2.	George Blanda	1960-66	2784	1347	19,149	48.4	6.9	165	189
3.	Dan Pastorini	1971-79	2767	1426	16,846	51.5	6.1	96	159
4.	Ken Stabler	1980-81	739	458	5190	62.0	7.0	27	46
5.	Pete Beathard	1967-69	824	379	5128	46.0	6.2	26	51
6.	Cody Carlson	1987-94	659	370	4469	56.1	6.8	21	28
7.	Don Trull	1964-69	555	249	3538	14.9	6.4	29	21
8.	Jacky Lee	1960-63. 1966-67	109	210	3291	51.3	8.0	25	30
9.	Gifford Nielsen	1978-83	198	273	3252	54.8	6.5	20	22
10.	Oliver Luck	1982-86	+13	233	2544	56.4	6.2	13	21

## RECEPTIONS

PLAYER	YEARS	REC.	YDS.	AVG.	LG	TD
1. Ernest Givins	1986-94	5.12	7935	14.6	83t	40
2 Haywood Jeffires	1987-95	515	6119	11.9	871	47
3. Drew Hill	1985-9T	-180	7477	15.6	811	47
4. Charlie Hennigan	1960-66	110	6823	16.6	SOr	51
5. Ken Burrough	1971-81	(08	6907	16.9	851	47
6. Curtis Duncan	1987-93	322	3935	12.2	72	20
7. Tim Smith	1980-86	206	3107	15.1	751	12
8. Alvin Reed	1967-72	199	2818	19.2	60	11
9. Lorenzo White	1988-94	184	1674	9.1	69r	Ŭ.
10. Fred Willis	1972-77	179	1157	0.5	50	5
10. Fred Willis	1972-77	179	1157	0.5	50	

## SCORING

PLAYER	YEARS	TD	RU.	REC.	RT.	FG	PAT	TP
1. George Blanda	1960-66	4	4	Ū.	0	91	299	596
2. Tony Zendejas	1985-90	0	0	- 0	0	117	197	548
3. Al Del Greco	1991-95	0	0	0	0	103	147	456
4. Earl Campbell	1978-84	-3	75	0	0	0	0	138
5. Toni Fritsch	1977-81	0	0.	0	0	81	149	392
6. Skip Butler	1972-77	O.	0	0	0	70	120	330
7. Charlie Hennigan	1960-66	51	0	51	0	0	.0	306
8. Ken Burrough	1971-81	18	1	47	0	0	0	288
Ernest Givins	1986-94	48	1	-16	1	0	0	288
10. Drew Hill	1985-91	-17	0	17	0	Ū	Ū.	282
Haywood Jeffires	1987-95	17	0	47	0	- O	0	282

# KICKOFF RETURNS

PLAYER	YEARS	NO.	YDS.	AVG.	LG	TD
I. Bobby Jancik	1962-67	158	1185	26.5	61	Ō.
2. Carl Roaches	1980-84	150	3276	21.8	971	-2
3. Billy Johnson	1974-80	121	2902	24.0	811	2
4. Zeke Moore	1967-**	64	1618	25.3	920	1
5. Willie Drewrey	1985-88, 93	75	1581	21.1	50	0
6. Allen Pinkett	1986-91	80	1577	19.7	-18	0
7. Jerry LeVias	1969-70	64	1538	24.0	87	0
8. Billy Cannon	1960-63	46	1186	25.8	SSt	E.
9. Mel Gray	1995	53	1183	22.3	54	0.
10. Willie Tullis	1981-84	38	885	25.3	951	Ť

96 Houston Oilers

# PUNT RETURNS

PLAYER	YEARS	NO.	YDS.	AVG.	LG	TD
1. Billy Johnson	1974-80	155	2040	13.2	87t	5
2. Carl Roaches	1980-84	151	1095	7.3	68	0
3. Willie Drewrey	1985-88, 93	104	771	7.4	25	.0
4. Bobby Jancik	1962-67	67	695	10.4	82t	1
5. Jerry LeVias	1969-70	60	505	8.4	38	0
6. Kenny Johnson	1986-89	73	488	6.7	26	0
7 Ernest Givins	1986-94	56	397	7.1	781	1
8. Larry Carwell	1967-68	56	381	10.6	54	0
9. Freddy Glick	1961-66	44	326	7.4	13	0
10. Mel Grav	1995	30	303	10.1	20	0

# INTERCEPTIONS

PLAYER	YEARS	NO.	YDS.	AVG.	LG	TD
1. Jim Norton	1960-68	-15	592	13.2	56	1
2. Freddy Glick	1961-66	30	379	12.6	41	1
Cris Dishman	1988-95	30	341	11.4	13	1
4. W.K. Hicks	1964-69	27	457	16.9	62	0
Tony Banfield	1960-65	27	224	8.3	58	0
6. Mike Reinfeldt	1976-83	26	375	14.4	39	0
7. Ken Houston	1967-72	25	650	26.0	78	- 9
8. Zeke Moore	1967-77	24	444	18.5	74	2
9. Willie Alexander	1971-79	21	352	16.8	951	1
Gregg Bingham	1973-84	21	279	13.3	54	0

# QB SACKS (Since 1970)

PLAYER	YEARS	NO.
1. Elvin Bethea	1968-83	92.5
2. Ray Childress	1985-95	75.5
3. Jesse Baker	1979-87	66.0
4. William Fuller	1986-93	59.0
5. Sean Jones	1988-93	57.5
6. Robert Brazile	1975-84	48.0
7. Ted Washington	1973-82	45.0
8. Curley Culp	1974-80	31.0
9. Mike Stensrud	1979-85	26.0
10. Andy Dorris	1977-81	25.0



KR/WR Billy "White Shocs" Johnson

'96 Houston Oilers

# **OILER SEASON TOP TENS**

# RUSHING

PLAYER	YEAR	ATT.	YDS.	AVG.	LG	TD
1. Earl Campbell	1980	373	1934	5.2	551	13
2 Earl Campbell	1979	368	1697	4.6	611	19
3. Earl Campbell	1978	302	1450	0.8	811	13
<ol> <li>Earl Campbell</li> </ol>	1981	361	1376	3:9	43	10
5 Earl Campbell	1985	322	1301	9.0	42	12
6. Lorenzo White	1992	265	1226	1.6	11	-
7. Hoyle Granger	1967	236	1194	5.1	671	6
8. Charles Tolar	1962	244	1012	-1.1	25	
<ol><li>Mike Rozier</li></ol>	1988	251	1002	4.0	28	10
10. Gary Brown	1993	195	1002	5.1	26	6

# PASSING

PLAYER	YEAR	YDS.	ATT.	COMP.	TD	INT
1. Warren Moon	1991	1690	655	404	23	21
2. Warren Moon	1990	1689	584	362	33	13
3. Warren Moon	1989	3631	464	280	23	14
4. Warren Moon	1986	3489	488	256	13	20
5. Warren Moon	1995	3-185	520	303	21	21
6. Warren Moon	1984	3338	450	259	12	14
7. George Blanda	1961	\$330	362	187	36	22
8. George Blanda	1964	3282	505	262	17	27
9. Ken Stabler	1980	3202	154	293	13	28
10. George Blanda	1963	3003	423	224	24	25

# RECEPTIONS

PLAYER	YEAR	NO.	
1. Charles Hennigan	1964	101	
2. Haywood Jeffires	1991	100	
3. Drew Hill	1991	90	
Haywood Jeffires	1992	90	
5. Tim Smith	1983	83	
6 Charles Hennigan	1961	82	
Curtis Duncan	1992	82	
8. Butch Woolfolk	1985	80	
9. Webster Slaughter	1993	77	
10. Haywood Jeffires	1990	70	
Drew Hill	1990	74	

## RECEIVING YARDS

PLAYER	YEAR	YDS.	
1. Charles Hennigan	1961	1746	
2. Charles Hennigan	1964	1561	
3. Bill Groman	1960	1.173	
4. Haywood Jeffires	1991	1181	
5. Tim Smith	1983	1176	
6. Tim Smith	1984	1141	
Drew Hill	1988	1141	
8. Charles Frazier	1966	1129	
9. Drew Hill	1986	1112	
10. Drew Hill	1991	F109	

## SCORING

PLAYER	YEAR	TD	PAT	FG	TP
1. Al Del Greco	1993	0	39	29	126
2. George Blanda	1960	4	16	15	115
Tony Zendejas	1989	0	10	25	115
4. Earl Campbell	1979	19	-0	0	119
Tony Zendejas	1988	Ø	48	22	114
Al Del Greco	1995	0	33	27	114
7. George Blanda	1961	Ø	6.1	16	112
8. Al Del Greco	1992	o	11	21	104
9 Tony Zendejas	1986	0	28	22	94
10 Tony Zendejas	1985	0	29	21	92
Tony Zendejas	1987	.0	32	20	92

96 Houston Oiler

KICKOFF RI						
PLAYER	YEAR	N0.	YDS.	AVG.	LG	TD
1. Ken Hall	1960	19	594	31.3	104t	1
2. Bobby Jancik	1962	24	726	30.3	61	
3. Bobby Jancik	1965	05	1315	29.3	53	0
4 Zeke Moore	1967	19	-105	28.9	921	1
5. Carl Roaches	1981	28	769	27.5	96t	1
6. Billy Johnson	1974	29	785	27.1	67	0
7 Bob Gresham	1973	27	723	26.8	1031	1
8. Ode Burrell	1964	17	149	26.4	93t	1
9. Linzy Cole	1971	32	834	26.1	45	0
0. Bobby Jancik	1966	34	875	25.7	53	0
PUNT RETU	RNS	(Avg.)	YDS.	AVG.	LG	TD
	1977	35	539	15.4	870	2
1 Billy Johnson						
2. Billy Johnson	1975	-90	612	15.3	831	3
3. Billy Johnson	1974	30	109	13.6	49	0
4. Billy Johnson	1976	38	-403	10.6	46	0
5. Mel Gray	1995	30	303	10.1	20	0
6. Fred Glick	1963	19	171	9.0	22	0
Willie Drewrey	1985	24	215	9.0	23	0
8. Jerry LeVias	1970	25	213	8.5	33	0
9. Jerry LeVias	1969	35	292	8.3	36	- 0
10. Carl Roaches	1980	17	384	8.2	68	- 9
Kenny Johnson	1987	24	196	8.2	26	0
NTERCEPT			100	1.1		
PLAYER	YEAR	NO.	YDS.	AVG.	LG	TD
1. Mike Reinfeldt	1979	12	205	17.1	39	- 0
Fred Glick	1963	12	180	15.0	45	1
3. Miller Farr	1967	10	264	26.4	67	.3
4. Ken Houston	1971	-9	220	24.4	481	1.1.1
W.K. Hicks	1965	9	156	17.3	31	0
Jim Norton	1961	9	150	16.7	36	0
7. Pete Jacquess	1964	8	141	17.6	980	1
Richard Johnson	1990	8	100	12.5	35	1
him Norton	1962	8	75	9.4	36	0
10. Marcus Robertson		7	137	19.6	69	0
Jack Tatum	1980	7	100	14.3	35	ö
QB SACKS (S	Since					
PLAYER		YEAR		NO.	_	
1. Elvin Bethea		1973		17.0		
2. Jesse Baker		1979		15.5		
3. William Fuller		1991		15.0		
4. Elvin Bethea		1976		14.5		
5: Elvin Bethea		1971		13.0		
Ray Childress		1992		15.0		
Sean Jones		1993		13.0		
8. Sean Jones		1990		12.5		
9 Mike Tilleman		1972		12.0		
10 Curly Culp		1975		11.5		
PUNTING (A PLAYER	VEAR	NO.	YDS.	AVG.	LG	BLK
		53	2487	16.9	66	2
1. Greg Montgomer	·	54	2462	45.6		(
2 Greg Montgomer			1530	45.0	60	i
		34		44.2	65	i
3. Greg Montgomer	1965	84	3711	43.9	60	
<ol> <li>Greg Montgomer</li> <li>Jim Norton</li> </ol>			2105			
<ol> <li>Greg Montgomer</li> <li>Jim Norton</li> <li>Greg Montgomer</li> </ol>	y 1991	48		52.2		
<ol> <li>Greg Montgomer</li> <li>Jim Norton</li> <li>Greg Montgomer</li> <li>Greg Montgomer</li> </ol>	y 1991 y 1989	50	2422	43.3	63	
<ol> <li>Greg Montgomer</li> <li>Jim Norton</li> <li>Greg Montgomer</li> <li>Greg Montgomer</li> <li>Jim Norton</li> </ol>	y 1991 y 1989 1963	50 65	2422 2792	43.0	68	1
<ol> <li>Greg Montgomer</li> <li>Jim Norton</li> <li>Greg Montgomer</li> <li>Greg Montgomer</li> </ol>	y 1991 y 1989 1963 1994	50 65 96	2422 2792 4115	43.0 42.9	68 58	1
<ol> <li>Greg Montgomer</li> <li>Jim Norton</li> <li>Greg Montgomer</li> <li>Greg Montgomer</li> <li>Jim Norton</li> </ol>	y 1991 y 1989 1963	50 65	2422 2792	43.0	68	1

96 Houston Oilers

ļ



G/C Bruce Matthews and G Mike Munchak

# LENGTH OF SERVICE

TOTAL YEARS	NAME AND YEARS PLAYED
16	Elvin Bethea 1968-83
13	Bruce Matthews 1983-95
12	Gregg Bingham 1973-84; Mike Munchak 1982-95
11	Ken Burrough 1971-81: Ray Childress 1985-95: Zeke Moore 1967-77
10	Robert Brazile 1975-84; Warren Moon 1984-95; Walt Suggs 1962-71; Ted Thompson 1975-84; Ted Washington 1973-82
9	Jesse Baker 1979-87; Elbert Drungo 1969-77; Ed Fisher 1974-82; Don Floyd 1960-68; Ernest Givins 1986-94; Haywood Jeffires 1987-95; Johnny Meads 1984-92; Jim Norton 1960-1968; Dan Pastorini 1971-79; Al Smith 1987-95
8	<ul> <li>Willie Alexander 1971-79; Jim Bierne 1968-1975, 1975-76;</li> <li>Steve Brown 1983-90; Cody Carlson 1987-94;</li> <li>David Carter 1977-84; Ronnie Coleman 1974-81;</li> <li>Cris Dishman 1988-95; Willium Fuller 1986-93;</li> <li>Richard Johnson 1985-92; Mike Reinfeldt 1976-83;</li> <li>John Schuhmacher 1978-85; Doug Smith 1985-92;</li> <li>Dean Steinkuhler 1984-91; Greg Stemrick 1975-82;</li> <li>Bob Talamini 1960-67</li> </ul>
7	George Blanda 1960-66; Garland Boyette 1966-72; Earl Campbell 1978-84; Doug Cline 1960-66; Curley Culp 1974-80; Gary Cutsinger 1962-68; Joe Dawkins 1970-76; Curtis Duncan 1987-93; Charles Frazier 1962-68; Willie Frazier 1964-65, 1971-75; John Grimsley 1984-90; Charles Hennigan 1960-66; Drew Hill 1985-91; Pat Holmes 1966-72; Al Johnson 1972-78; Billy Johnson 1974-80; Ken Kennard 1977-83; Robert Lyles 1984-90; Carl Mauck 1975-81; Rich Michael 1960-66; Glenn Montgomery 1989-95; Erik Norgard 1989-95; Greg Sampson 1972-78; Tim Smith 1980-86; Mike Stensrud 1979-85; Charles Tolar 1960-66; Morris Towns 1977-83; Lorenzo White 1988-94

96 Houston Oilers

**INDIVIDUAL RECORDS** 

AND		
SERVI		
Most Se	16	Photo Borbary (1069-93)
Career	13	Elvin Bethea (1968-83)
	12	Bruce Matthews (1983-95)
	12	Gregg Bingham (1973-8-i) Mike Munchak (1982-93)
	11	Zeke Moore (1967-77)
	11	
		Ken Burrough (1971-81)
1.00		Ray Childress (1985-95)
Active	13	Bruce Matthews (1983-95)
		Regular Season Only)
Career	210	Elvin Bethea (1968-83)
	200	Bruce Matthews (1983-95)
	173	Gregg Bingham (1973-84)
	160	Ray Childress (1985-95)
	159	Mike Munchak (1982-93)
	147	Robert Brazile (1975-84)
Active	200	Bruce Matthews (1983-95)
Most Co		ive Games Played (Regular Season Only)
	147	Robert Brazile (1975-84)
	136	Bruce Matthews (1987-95)
	135	Elvin Bethea (1968-77)
	154	Gregg Bingham (1973-81)
Active	136	Bruce Matthews (1987-95)
Most Co	onsecut	ive Starts (Regular Season Only)
	147	Robert Brazile (1975-84)
	135	Elvin Bethea (1968-77)
	134	Gregg Bingham (1973-81)
	155	Bruce Matthews (1987-95)
Active	133	Bruce Matthews (1987-95)
	1 stat	winder publishe and taxes (2.51
SCORI	NG	
Most Te	otal Po	ints
Career	596	George Blanda (1960-66) 1 TD, 299 PAT, 91 FG
	548	Tony Zendejas (1985-90) 197 PAT, 117 FG
	156	Al Del Greco (1991-95) 147 PAT, 105 FG
	138	Earl Campbell (1978-84) 73 TD
	392	Toni Fritsch (1977-81) 1-19 PAT, 81 FG
Season	126	Al Del Greco (1993) 39 PAT, 29 FG
ocasin	115	George Blanda (1960) 4 TD, 46 PAT, 15 FG
	112	Tony Zendejas (1989) 40 PAT, 25 FG
	114	Earl Campbell (1979) 19 TD
	113	
		Tony Zendejas (1988) 18 PAT, 22 FG
1	20	Al Del Greco (1995) 33 PAT, 27 FG
Game	30	Billy Cannon (12/10/61 vs. N.Y. Titans) 5 TD
	26	George Blanda (9/18/60 vs. L.A. Chargers) 3 TD, 5
ie	1.4 0	PAT, 1 FG
Most Te		ints-Rookie
	92	Tony Zendejas (1985) 29 PAT, 21 FG
	86	Roy Gerela (1969) 29 PAT, 19 FG
	72	Bill Groman (1960) 12 TD
A1051 50		100 or More Points
	3	Al Del Greco (1992, 1993, 1995)
	2	George Blanda (1960, 1961)
	10000	- Tony Zendejas (1988, 1989)
Most Co		ive Games Scoring Points
		Al Del Greco (1991-94)
Sec. 1.	90	George Blanda (1960-63)
Most T		
Career	75	Earl Campbell (1978-84)
	51	Charles Hennigan (1960-66)
	18	Kenny Burrough (1971-81)
	100	Ernest Givins (1986-94)
	47	Drew Hill (1985-91)
		Haywood Jeffires (1987-95)
Season	19	Earl Campbell (1979)
	18	Bill Groman (1961)
Game	5	Billy Cannon (12/10/61 vs. N.Y. Titans)
Most C	onsecul	tive Games Scoring TD
	8	Bill Groman (1961)
	5	Hoyle Granger (1967)
		10.0

96 Houston Oilers

		Earl Campbell (1979)
		Chris Sanders (1995)
Most F	ield Go	als
Career	117	Tony Zendejas (1985-90)
	103	Al Del Greco (1991-95)
	91	George Blanda (1960-66)
	81	Toni Fritsch (1977-81)
	70	Skip Butler (1972-77)
Season	29	Al Del Greco (1993)
	27	Al Del Greco (1995)
	25	Tony Zendejas (1989)
	22	Tony Zendejas (1986, 1988)
Game	6	Skip Butler (10/12/75 vs. Cleveland)
Longes	t Field	Goal
	55	George Blanda (12/3/61 vs. San Diego)
	54	George Blanda (11/12/62 vs. Oakland)
		Skip Butler (9/19/76 vs. Buffalo)
		Al Del Greco (9/20/92 vs. Kansas City)
Most Fi	ield God	al Attempts
Career	189	George Blanda (1960-66)
	163	Tony Zendejas (1985-90)
	125	Al Del Greco (1991-95)
	121	Skip Butler (1972-77)
	105	Toni Fritsch (1977-81)
Season	40	Roy Gerela (1969)
	37	Tony Zendejas (1989)
	34	George Blanda (1960)
		Tony Zendejas (1988)
		Al Del Greco (1993)
Game	6	George Blanda (9/14/63 vs. Denver)
		Skip Butler (10/12/75 vs. Cleveland)
		Al Del Greco (12/5/93 vs. Atlanta)
Most Ce	onsecut	ive Field Goals
	14	Al Del Greco (1995)
	13	Al Del Greco (1994-95)
	11	Florian Kempf (1983)
Most Co	nsecul	ive Games With Field Goal
	10	George Blanda (1964-65)
		Causan Planda (1066)

George Blanda (1966)



K Tony Zendejas

#### Highest Field Goal Pct.

Career	82.4	Al Del Greco (1991-95) 103 of 125
(Min.	77.1	Toni Fritsch (1977-81) 81 of 105
50 att.)	71.8	Tony Zendejas (1985-90) 117 of 163
	57.9	Skip Butler (1972-77) 70 of 121
	51.4	Roy Gerela (1969-70) 37 of 72
Season	87.1	Al Del Greco (1995) 27 of 31
(Min.	85.3	Al Del Greco (1993) 29 of 34
20 att.)	85.0	Florian Kempf (1983) 17 of 20
	84.0	Toni Fritsch (1979) 21 of 25

### Most Extra Points

C	arcer	299
		197

George Blanda (1960-66) Tony Zendejas (1985-90)

96 Houston Oilers

-		
	139	Toni Fritsch (1977-81)
	147.	Al Del Greco (1991-95)
	120	Skip Butler (1972-77) George Blanda (1961)
Scason	18	George Blanda (1961) George Blanda (1962)
	10	Tony Zendejas (1988)
Game	8	George Blanda (10/14/62 vs. N.Y. Titans)
	7	George Blanda (11/5/61 vs. Denver)
		George Blanda (11/19/61 vs. N.Y. Titans)
		George Blanda (12/22/63 vs. Oakland)
		Teddy Garcia (12/9/90 vs. Cleveland)
Most C		tive PATs
	76	Al Del Greco (1991-93)
	75	Skip Butler (1972-76)
	71	Al Del Greco (1993-95)
	09	George Blanda (1961-62)
	63	George Blanda (1960-61)
MISC	ELLAN	EOUS SCORING
Most F	umbles	Recovered for TD
Career	3	Doug Cline (1960-66)
	2	Johnny Peacock (1969-70)
		Robert Lyles (1984-90)
		Ray Childress (1985-93)
		Cris Dishman (1988-93)
Scason	2	Doug Cline (1961)
Game		33 times, last by Ray Childress (12/5/93 vs. Atlanta)
Game	96	le Return for TD
Game	93	C.L. Whittington (10/3/76 vs. New Orleans) Robert Lyles (10/19/86 vs. Cincinnati)
Blocke		s Returned for TD
Career	2	Cris Dishman (1988-93)
Game	1	10 times, last by Bubba McDowell (10/6/91
		vs. Denver)
Blocke	d Fields	s Goal Returned for TD
Game	4	Mark Johnston, 62 yards (11/26/61 vs. Denver) Tony Banfield, 50 yards (12/9/62 vs. Oakland) Ken Houston, 71 yards (10/15/67 vs. N.Y. Jets)
Most S	afeties	
Career	2	Elvin Bethea (1968-83)
		James Young (1977-79)
Game	ţ	25 times, last by Anthony Cook (12/24/95 at Buffald sacked QB Todd Collins in end zone)
RUSH	ING	
	ards R	ushing
Career		Earl Campbell (1978-84)
	1079	Lorenzo White (1988-94)
	3514	Hoyle Granger (1966-70, 72)
	3426	Mike Rozier (1985-90)
	3288	Charles Tolar (1960-66)
Season	1934	Earl Campbell (1980)
	1697	Earl Campbell (1979)
( married	1450	Earl Campbell (1978)
Game	210 206	Billy Cannon (12/10/61 vs. N.Y. Titans) Fact Company (11) 1/16/20 and Chicange)
Most n		Earl Campbell (11/16/80 vs. Chicago) Attempts
Career	1979	Earl Campbell (1978-84)
career	1000	Lorenzo White (1988-94)
	910	Mike Rozier (1985-90)
	908	Charles Tolar (1960-66)
	773	Hoyle Granger (1966-70, 72)
Scason	373	Earl Campbell (1980)
	368	Earl Campbell (1979)
	361	Earl Campbell (1981)
Game	39	Farl Campbell (10/11/81 vs. Seattle)
	38	Earl Campbell (10/12/80 vs. Denver)
	37	Earl Campbell (10/4/81 vs. Cincinnati)
		wns Rushing
Carcer	73	Earl Campbell (1978-84)
	29	Lorenzo White (1988-94) Mike Rozier (1985-90)
	21	Allen Pinkett (1985-90)
	20	Charles Tolar (1960-66)
Season		Earl Campbell (1979)
		96 Houston Oilers,

6 Houston Oilers

	13	Earl Campbell (1978, 1980)	
Game	15	Earl Campbell (11/20/78 vs. Miami)	
		Lorenzo White (12/9/90 vs. Cleveland)	
Most C	onsecul	tive Games Touchdowns Rushing	
	5	Earl Campbell (1979)	
		Earl Campbell (1981)	
		Alonzo Highsmith (1989)	
	4	Gary Brown (1993) Robert Holmes (1971)	
	3	Willie Rodgers (1974)	
		Earl Campbell (1980, 1981)	
		Allen Pinkett (1991)	
		Lorenzo White (1992)	
Best R:	ushing	Average	
Carcer	4.56	Hoyle Granger (1966-70, 1972)	
(Min.	4.43	Gary Brown (1991-95)	
1500 yd		Earl Campbell (1978-84)	
	4.14	Allen Pinkett (1986-91)	
	4.08	Billy Cannon (1960-63) Lorenzo White (1988-94)	
Season	5.21	Sid Blanks (1964)	
- Alexandre	5.18	Earl Campbell (1980)	
	5,14	Gary Brown (1993)	
	5.05	Hoyle Granger (1967)	
Longes		ing Plays	
	911	Sid Blanks (12/13/64 vs. N.Y. Jets)	
	811	Earl Campbell (11/20/78 vs. Miami)	
	80	Larry Moriarty (9/11/83 vs. Raiders) Rob Carpenter (11/27/77 vs. Kansas City)	
Most V		Rob Carpenter (11/27/77 vs. Kansas City) ushing (Rookie Season)	
arvar x	1450	Earl Campbell (1978)	
	947	Rodney Thomas (1995)	
	756	Sid Blanks (1964)	
	652	Rob Carpenter (1977)	
	648	Don Hardeman (1975)	
Most S	easons,	1000 Yards	
		Earl Campbell (1978-81, 1983) Fine clauses last by Gare Brown (1993)	
Most 1	C	Five players, last by Gary Brown (1993) d Games	
Career	39	Earl Campbell (1978-84)	
Currie Con	11	Hoyle Granger (1966-70, 1972)	
	8	Mike Rozier (1985-90)	
Season	11	Earl Campbell (1979)	
	10	Earl Campbell (1980)	
	7	Hoyle Granger (1967)	
		Earl Campbell (1978, 1983)	
	00-Yar	d Games	
Season		Earl Campbell (1980) tive 100-Yard Games	
and the second second	7	Earl Campbell (1979)	
	Ó	Earl Campbell (1980)	
	1.1		
PASS	ING		
	assing		
Career		Warren Moon (1984-95)	
	19149	George Blanda (1960-66) Dan Pastorioi (1971-79)	
	16846 5190	Dan Pastorini (1971-79) Ken Stabler (1980-81)	
	5128	Pete Beathard (1967-69)	
Season	1690	Warren Moon (1991)	
	1689	Warren Moon (1990)	
	3631	Warren Moon (1989)	
	3489	Warren Moon (1986)	
6.0	3-185	Warren Moon (1993)	
Game	527	Warren Moon (12/16/90 vs. Kansas City)	
Mast	-16-1 Paretan	George Blanda (10/29/61 vs. Buffalo)	
Career	4546	Warren Moon (1984-93)	
Saucer	2784	George Blanda (1960-66)	
	2767	Dan Pastorini (1971-79)	
	824	Pete Beathard (1967-69)	
	739	Ken Stabler (1980-81)	
Season	655	Warren Moon (1991)	
	584	Warren Moon (1990)	
	520	Warren Moon (1993)	
		'96 Houston Oilers	
		290	
		-	

			_
	505	George Blanda (1964)	
	488	Warren Moon (1986)	
Game	68	George Blanda (11/1/64 vs. Buffalo)	
	60	George Blanda (11/7/65 vs. N.Y. Jets)	
Most P	asses	Completed	
Carcer	2632	Warren Moon (1984-93)	
	1426	Dan Pastorini (1971-79)	
	1347	George Blanda (1960-66)	
	-158	Ken Stabler (1980-81)	
	379	Pete Beathard (1967-69)	
Season	404	Warren Moon (1991)	
	362	Warren Moon (1990)	
	303	Warren Moon (1993)	
	293	Ken Stabler (1980)	
	280	Warren Moon (1989)	
Game	41	Warren Moon (11/10/91 vs. Dallas)	
	37	George Blanda (11/1/64 vs. Buffalo)	
	36	Warren Moon (11/7/93 vs. Seattle)	
Most T	ouchd	own Passes	
Career	196	Warren Moon (1984-93)	
	165	George Blanda (1960-66)	
	96	Dan Pastorini (1971-79)	
Season	36	George Blanda (1961)	
	33	Warren Moon (1990)	
	27	George Blanda (1962)	
	24	George Blanda (1960, 1963)	
Game	7	George Blanda (11/19/61 vs. N.Y. Titans)	
	6	George Blanda (10/14/62 vs. N.Y. Titans)	
Most C	onsecu	utive Games With TD Pass	
	21	Warren Moon (1990-91)	
	17	Warren Moon (1992-93)	
	14	George Blanda (1964-65)	
Most P	asses	Had Intercepted	
Career	189	George Blanda (1960-66)	
	166	Warren Moon (1984-93)	
	139	Dan Pastorini (1971-79)	
Season	42	George Blanda (1962)	
	28	Ken Stabler (1980)	
	26	Warren Moon (1986)	
Game	6	George Blanda (9.9/62 vs. Buffalo)	
		George Blanda (11/14/65 vs. Denver)	



QB Dan Pastorini

		ive Attempts Without Interception Billy Joe Tolliver (1994)
	154	
	130	Warren Moon (1984)
Long	est Passi	ng Plays
	98t	Jacky Lee to Willard Dewyeall
		(1/25/62 vs. San Diego)
	951	George Blanda to Dick Compton
		(12/5/65 vs. Buffalo)
	921	Jacky Lee to Bill Groman
		(11/20/60 vs. Denver)

96 Houston Oilers

64.7         Warren Moon (1992)           64.5         Ken Stabler (1980)           63.2         Chris Chandler (1995)           62.0         Warren Moon (1990)           Game         88.5         Chris Chandler (9/24/95 at Cincinnati) 26 att., 25 co.           (Mn. 20 att.)         Most 300-Yard Games           Career         38         Warren Moon (1984-93)           15         George Blanda (1960-66)           Season         9         Warren Moon (1990)           6         Warren Moon (1991)           Most 400-Yard Games         Career           6         Warren Moon (1991)           Most 400-Yard Games         Career           Career         4         Warren Moon (1991)           Most Consecutive 300-Yard Games         Season         2           Season         2         Warren Moon (1991)           Most Consecutive 300-Yard Games         Season         4           Season         4         Warren Moon (1990)           RECETVING         Most Receptions         Career           Career         542         Ernest Givins (1986-94)           515         Haywood Jeffires (1987-95)         480           480         Drew Hill (1985-91)         410 </th <th>sugnes</th> <th>4 72</th> <th>Discourses</th>	sugnes	4 72	Discourses
$\begin{array}{llllllllllllllllllllllllllllllllllll$	11		0
$\begin{array}{cccccccccccccccccccccccccccccccccccc$			
56.1         Cody Carlson (1987-94)           54.8         Gifford Niclsen (1978-83)           Season         65.6         Cody Carlson (1992)           64.7         Warren Moon (1992)         64.5           64.6         Ken Stabler (1980)         63.2           62.0         Warren Moon (1990)         63.0           63.2         Chris Chandler (9/24-95 at Cincinnati) 26 att., 23 cot           Most 300-Yard Games         Carcer         38           Carcer         38         Warren Moon (1991)           Most 300-Yard Games         Carcer         4           Carcer         4         Warren Moon (1991)           Most 300-Yard Games         Carcer         54.2           Carcer         4         Warren Moon (1990)           Receptions         Carcer         54.2           Carcer         54.2         Ernest Givins (1986-94)           515         Haywood Jeffires (1987-95)         480           400         Charles Hennigan (1960-66)         408           Ken Burrough (1971-81)         64.4           52         Charles Hennigan (1964)           400         Charles Hennigan (1964)           630         Haywood Jeffires (1992)           63         <			
	400 att.)		
Season         65.6         Cody Carlson (1992)           64.5         Ken Stabler (1980)         65.2         Chris Chandler (1995)           62.0         Warren Moon (1990)         Game: 88.5         Chris Chandler (9:24-95 at Cincinnati) 26 att., 25 col           Most 300-Yard Games         Carcer         38         Warren Moon (1984-93)           15         George Blanda (1960-66)         Season         9         Warren Moon (1991)           Most 300-Yard Games         Carcer         4         Warren Moon (1991)           Most 400-Yard Games         Carcer         4         Warren Moon (1991)           Most 400-Yard Games         Season         9         Warren Moon (1991)           Most 400-Yard Games         Season         4         Warren Moon (1990)           RecElving         Marren Moon (1990)         Most Consecutive 300-Yard Games         Season         4           Season         4         Warren Moon (1990)         Most Consecutive 300-Yard Games         Season         4           RecElving         Game Season         4         Warren Moon (1991)         Hot Charles Hennigan (1900-66)         408         Ken Burrough (1971-81)         Season         10         Charles Hennigan (1964)         100         Hawood Jeffires (1992)         83         Tin Smith (1983) </td <td></td> <td></td> <td></td>			
64.7         Warren Moon (1992)           64.5         Ken Stabler (1980)           65.2         Chris Chandler (1995)           62.0         Warren Moon (1990)           Game 88         Chris Chandler (9:24:95 at Cincinnati) 26 att., 25 co           Most 300-Yard Games         Carcer           Carcer         3           Garcer         3           Warren Moon (1990)           Scason         9           Warren Moon (1991)           Most 400-Yard Games           Carcer         4           Carren Moon (1991)           Most Consecutive 300-Yard Games           Scason         2           Scason         4           Warren Moon (1990)           RECETVING           Most Receptions           Carcer         542           Ernest Givins (1986-94)           515         Haywood Jeffires (1987-95)           480         Drew Hill (1985-91)           410         Charles Hennigan (1960-66)           498         Ken Burrough (1971-81)           Season         10           Haywood Jeffires (1991)           90         Drew Hill (1986-91)           100         Haywood Jeffires (1992)     <			
64.5 Ken Stabler (1980) 63.2 Chris Chandler (1995) 62.0 Warren Moon (1990) 63.0 Warren Moon (1994) Most 300-Yard Games Carcer 38 Warren Moon (1984-93) 15 George Blanda (1960-66) 58ason 9 Warren Moon (1990) 6 Warren Moon (1991) Most 400-Yard Games Carcer 4 Warren Moon (1991) Most Consecutive 300-Yard Games Season 2 Warren Moon (1991) Most Consecutive 300-Yard Games Season 4 Warren Moon (1991) Most Consecutive 300-Yard Games Season 4 Warren Moon (1991) Most Receptions Carcer 542 Ernest Givins (1986-94) 51 Haywood Jeffires (1987-95) 480 Drew Hill (1985-91) 410 Charles Hennigan (1964-66) 400 Ken Burrough (1971-81) Season 101 Charles Hennigan (1964-66) 400 Haywood Jeffires (1997) 90 Drew Hill (1991) Hawood Jeffires (1992) 83-Tim Smith (1983) 82 Charles Hennigan (1013-61 vs. Boston) Haywood Jeffires (1913) 82 Charles Hennigan (1013-61 vs. Boston) Haywood Jeffires (1992) 53 Hawood Jeffires (1993-91) 54 Charles Hennigan (11.264 vs. San Diego) Charles Hennigan (11.264 vs. San Diego) Charles Hennigan (11.264 vs. Boston) Most Consecutive Games With Reception 82 Ernest Givins (1988-93) 76 Drew Hill (1985-91) 53 Haywood Jeffires (1997-97) Most Yards Receiving Carcer 7935 Ernest Givins (1988-93) 76 Drew Hill (1973-77) Most Yards Receiving Carcer 7935 Charles Hennigan (10.264 vs. Boston) 245 Haywood Jeffires (1987-95) Season 1746 Charles Hennigan (10.266) 6119 Haywood Jeffires (1987-95) Season 1746 Charles Hennigan (10.266) 6119 Haywood Jeffires (1987-95) Season 1746 Charles Hennigan (10.261 vs. Boston) 245 Haywood Jeffires (1987-95) Season 1746 Charles Hennigan (10.266) 617 Haywood Jeffires (1987-95) Season 1746 Charles Hennigan (10.261 vs. Buston) 245 Haywood Jeffires (1987-95) 546 Charles Hennigan (10.266) 647 Ken Burrough (1971-81) 697 Ken Burrough (1971-81) 697 Ken Burrough (1971-81) 697 Ken Burrough (1971-81) 697 Ken Burrough (1971-81) 698 Charles Hennigan (1960) Charles Hennigan (1960) 619 Haywood Jeffires (1987-95) 540 Charles Hennigan (1960) 641 Hatter	Season		
62.0         Warren Moon (1990)           Game         88.5         Chris Chandler (9/24-95 at Cincinnati) 26 att., 23 cor           Most 300-Yard Games         Carcer         38         Warren Moon (1984-93)           15         George Blanda (1960-66)         Season         9         Warren Moon (1991)           Most 400-Yard Games         Carcer         4         Warren Moon (1991)           Most 400-Yard Games         Season         9         Warren Moon (1991)           Most 400-Yard Games         Season         4         Warren Moon (1991)           Most Consecutive 300-Yard Games         Season         4         Warren Moon (1990)           RECEIVING         Most Receptions         Carcer         542         Ernest Givins (1986-94)           515         Haywood Jeffires (1987-95)         480         Drew Hill (1985-91)         410         Charles Hennigan (1960-66)           408         Ken Burrough (1971-81)         Season         101         Charles Hennigan (1961)         Curits Duncan (1992)           83         Tim Smith (1985)         82         Charles Hennigan (1013:61 vs. Boston)         Haywood Jeffires (1992)         12         Sid Blanks (912:64 vs. Boston)         Charles Hennigan (11:1:64 vs. Bufalo)         Charles Hennigan (11:1:64 vs. Bufalo)         Charles Hennigan (11:2:66 vs. Boston)			
Game88.5Chris Chandler (9:24.95 at Cincinnati) 26 att., 25 co(Min. 20 att.)Most 300-Yard GamesCareer38Warren Moon (1984-93).5George Blanda (1960-66)Season9Warren Moon (1991)Most 400-Yard GamesCareer4Warren Moon (1991)Most Consecutive 300-Yard GamesSeason2Warren Moon (1990)RECETVINGMost Consecutive 300-Yard GamesSeason4Warren Moon (1990)RECETVINGMost Consecutive 300-Yard GamesSeason4Warren Moon (1990)RECETVINGMost Consecutive 300-Yard GamesSeason10Charles Hennigan (1960-66)-408Ken Burrough (1971-81)Season10Charles Hennigan (1964)90Drew Hill (1991)91Haywood Jeffires (1992)83Tim Smith (1983)82Charles Hennigan (1013:61 vs. Boston)143Charles Hennigan (111:64 vs. Buffalo)154Haywood Jeffires (1992)83Tim Smith (1986-91)155Haywood Jeffires (1992)84Ernest Givins (1988-93)76Drew Hill (122:64 vs. Boston)143Harles Hennigan (11:1:29:64 vs. Boston)155Haywood Jeffires (1987-95)166Drew Hill (1985-91)177Most Consecutive Games With Reception82Ernest Givins (1986-94)7477Drew Hill (12:22:45		63.2	Chris Chandler (1995)
(Min. 20 art.)         Most 300-Yard Games         Carcer       38         Carcer       38         Season       9         Warren Moon (1990)       6         Karren Moon (1991)         Most 400-Yard Games         Carcer       4         Warren Moon (1991)         Most Consecutive 300-Yard Games         Season       2         Warren Moon (1991)         Most Receptions         Carcer       542         Enterst Givins (1986-94)         515       Haywood Jeffires (1987-95)         480       Drew Hill (1985-91)         410       Charles Hennigan (1960-66)         408       Ken Burrough (1971-81)         Season       101       Charles Hennigan (1961)         90       Drew Hill (1985)         82       Charles Hennigan (1013-61 vs. Boston)         Haywood Jeffires (1992)       83         705       Haywood Jeffires (1992)         82       Ernest Givins (1988-93)         76       Drew Hill (1986-91)         710       Charles Hennigan (11.16-4 vs. Butfado)         Charles Hennigan (11.129.64 vs. Boston)         Haywood Jeffires (1980-93)         76 <td></td> <td>62.0</td> <td>Warren Moon (1990)</td>		62.0	Warren Moon (1990)
Most 300-Yard Games           Carcer         38           Warren Moon (1984-93)           Season         9           Warren Moon (1990)           Most 400-Yard Games           Carcer         4           Warren Moon (1991)           Most 400-Yard Games           Season         2           Season         4           Warren Moon (1990)           Recentrive 300-Yard Games           Season         4           Warren Moon (1990)           Receptions           Carcer         542           Enest Givins (1986-94)           515         Haywood Jeffires (1987-95)           480         Drew Hill (1985-91)           410         Charles Hennigan (1960-66)           408         Ken Burrough (1971-81)           Season         10           Charles Hennigan (1964)           00         Haywood Jeffires (1992)           83         Tim Smith (1985)           82         Charles Hennigan (1013-61 vs. Boston)           Haywood Jeffires (1972-04 vs. San Diego)           Charles Hennigan (11/264 vs. Buston)           Haywood Jeffires (1980-91)           53         Haywood Jeffires (1980-93)	Game	88.5	Chris Chandler (9/24/95 at Cincinnati) 26 att., 23 con
Garcer         38         Warren Moon (1984-93)           15         George Blanda (1960-66)           Season         9         Warren Moon (1994)           Most 400-Yard Games         Garcer         4         Warren Moon (1994)           Most Consecutive 300-Yard Games         Season         2         Warren Moon (1990)           RECEIVING         Most Consecutive 300-Yard Games         Season         4         Warren Moon (1990)           RECEIVING         Most Receptions         Garcer         542         Ernest Givins (1986-94)           515         Haywood Jeffires (1987-95)         480         Drew Hill (1985-91)         410           480         Drew Hill (1985-91)         410         Charles Hennigan (1964)         400           480         Drew Hill (1971-81)         Season         101         Charles Hennigan (1964)           90         Drew Hill (1985-91)         Haywood Jeffires (1992)         83         Tim Smith (1983)           82         Charles Hennigan (11/164 vs. Boston)         Haywood Jeffires (10/1591 vs. N.Y. Jets)         12           12         Std Blanks (9/12/64 vs. Son Diego)         Charles Hennigan (11/164 vs. Buffalo)         Charles Hennigan (11/164 vs. Buffalo)           Charles Hennigan (11/12/64 vs. Buston)         Haywood Jeffires (1985-91)	(Min. 20	att.)	
15       George Blanda (1960-66)         6       Warren Moon (1990)         6       Warren Moon (1991)         Most 300-Yard Games       Carcer         2       Warren Moon (1991)         Most Consecutive 300-Yard Games       Season         Season       4       Warren Moon (1990)         RECETVING       Most Receptions         Carcer       542       Ernest Givins (1986-94)         515       Haywood Jeffires (1987-95)         480       Drew Hill (1985-91)         410       Charles Hennigan (1960-66)         408       Ken Burrough (1971-81)         Season       10       Charles Hennigan (1964)         100       Haywood Jeffires (1992)         83       Tim Smith (1983)         82       Charles Hennigan (1013:61 vs. Boston)         Haywood Jeffires (1992)       Kin Burrough (1971-81)         12       Sid Blanks (9/12 64 vs. San Diego)         Charles Hennigan (11.2:64 vs. Buffalo)       Charles Hennigan (11.2:64 vs. Buffalo)         Charles Hennigan (11.2:64 vs. Buffalo)       Charles Hennigan (1986-91)         53       Haywood Jeffires (1980-93)       52         76       Drew Hill (1986-91)       53         54       Haywood Jeffires (1987-95	Most 30	00-Yard	Games
Season 9 Warren Moon (1990) 6 Warren Moon (1991) Most 400-Yard Games Carcer 4 Warren Moon (1981-93) Season 2 Warren Moon (1991) Most Consecutive 300-Yard Games Season 4 Warren Moon (1990) RECETVING Most Consecutive 300-Yard Games Season 10 Charles Hennigan (1964) 100 Haywood Jeffires (1991) 90 Drew Hill (1991) Haywood Jeffires (1992) 83 Tim Smith (1983) 82 Charles Hennigan (1964) Curris Duncan (1992) Game 13 Charles Hennigan (1013-61 vs. Boston) Haywood Jeffires (1013-91 vs. N.Y. Jets) 12 Sid Blanks (9/12-64 vs. San Diego) Charles Hennigan (11.12-64 vs. Boston) Most Consecutive Games With Reception 82 Ernest Givins (1988-93) 76 Drew Hill (1986-91) 53 Haywood Jeffires (1987-95) 54 Ken Burrough (1973-77) Most Yards Receiving Carcer 7935 Ernest Givins (1986-94) 7477 Drew Hill (1985-91) 6907 Ken Burrough (1973-77) Most Yards Receiving Carcer 7935 Charles Hennigan (1960-66) 6119 Haywood Jeffires (1987-95) Season 1746 Charles Hennigan (1961) 1561 Charles Hennigan (1961) 630 Drew Hill (1985-91) 6407 Ken Burrough (1973-75) Season 1746 Charles Hennigan (1960) 6419 Haywood Jeffires (1987-95) Season 1746 Charles Hennigan (1960) 6419 Haywood Jeffires (1987-95) Season 1746 Charles Hennigan (1960) 6419 Haywood Jeffires (1975-75) 6500 To Drew Hill (1222-85 vs. Indianapolis) Most Consecutive Games Gatheng TD Pass 8 Bill Groman (1961) 12 Bill Groman (1961) Most Consecutive Games Catching TD Pass 8 Bill Groman (1961)	Career	38	Warren Moon (1984-95)
6         Warren Moon (1991)           Most 400-Yar4 Games         Games           Career         4         Warren Moon (1991)           Most Consecutive 300-Yar4 Games         Season         4           Season         4         Warren Moon (1990)           RECEIVING         Most Receptions         Career           Career         542         Ernest Givins (1986-94)           515         Haywood Jeffires (1987-95)         480           400         Charles Hennigan (1960-66)         408           400         Charles Hennigan (1960-66)         408           400         Haywood Jeffires (1991)         90           90         Drew Hill (1995)         83           82         Charles Hennigan (10/13/61 vs. Boston)         Carres Hennigan (11/164 vs. Buffalo)           Career         13         Charles Hennigan (11/164 vs. Buffalo)           Charles Hennigan (11/129/64 vs. Boston)         Haywood Jeffires (1990-93)           52         Ernest Givins (1988-93)           76         Drew Hill (1986-91)           53         Haywood Jeffires (1997-77)           Most Consecutive Games With Reception           82         Ernest Givins (1986-94)           7477         Drew Hill (1985-91)		15	George Blanda (1960-66)
Most 400-Yard Games           Carcer         4         Warren Moon (1981)           Most Consecutive 300-Yard Games         Season         4           Season         4         Warren Moon (1990)           RECETVING         Most Receptions         Season           Carcer         542         Ernest Givins (1986-94)           515         Haywood Jeffires (1987-95)         480           400         Charles Hennigan (1960-66)         408           Ken Burrough (1971-81)         Season         101           600         Haywood Jeffires (1992)         83           82         Charles Hennigan (1964)         Game           101         Charles Hennigan (1964)         Game           11         Charles Hennigan (1964)         Game         Game           12         Sid Blanks (9/1264 vs. Boston)         Haywood Jeffires (1992)           Game         13         Charles Hennigan (11/264 vs. Boston)           Haywood Jeffires (10/1361 vs. Boston)         Haywood Jeffires (1990-93)           12         Sid Blanks (9/1264 vs. San Diego)         Charles Hennigan (11/264 vs. Boston)           Most Consecutive Games With Reception         82         Ernest Givins (1988-93)           76         Drew Hill (1985-91)         52	Season	9	Warren Moon (1990)
Career 4 Warren Moon (1981-93) Season 2 Warren Moon (1991) Most Consecutive 300-Yard Games Season 4 Warren Moon (1990) RECETVING Most Receptions Career 542 Ernest Givins (1986-94) 515 Haywood Jeffires (1987-95) 480 Drew Hill (1985-91) 410 Charles Hennigan (1960-66) 408 Ken Burrough (1971-81) Season 101 Charles Hennigan (1964) 100 Haywood Jeffires (1992) 83 Tim Smith (1983) 82 Charles Hennigan (1961) Curtis Duncau (1992) 63me 13 Charles Hennigan (10/13/61 vs. Boston) Haywood Jeffires (10/13/91 vs. N.Y. Jets) 12 Sid Blanks (9/12/64 vs. San Diego) Charles Hennigan (11/164 vs. Buffalo) Charles Hennigan (11/2)-64 vs. Boston) Most Consecutive Games With Reception 82 Ernest Givins (1988-93) 76 Drew Hill (1986-91) 53 Haywood Jeffires (1990-93) 52 Ken Burrough (1973-77) Most Yards Receiving Career 7935 Ernest Givins (1986-94) 7477 Drew Hill (1985-91) 6907 Ken Burrough (1971-81) 6823 Charles Hennigan (10/13/61 vs. Boston) 245 Haywood Jeffires (12/16/90 vs. Kansas Giy) 252 Charles Hennigan (10/13/61 vs. Boston) 252 Charles Hennigan (10/13/61 vs. Boston) 607 Ken Burrough (1971-81) 6823 Charles Hennigan (10/13/61 vs. Boston) 263 Charles Hennigan (10/13/61 vs. Boston) 2747 Drew Hill (1985-91) 6907 Ken Burrough (1971-81) 6823 Charles Hennigan (10/13/61 vs. Boston) 245 Haywood Jeffires (12/16/90 vs. Kansas Giy) 252 Charles Hennigan (10/13/61 vs. Boston) 245 Haywood Jeffires (12/16/90 vs. Kansas Giy) 252 Charles Hennigan (10/23/61 vs. Boston) 245 Haywood Jeffires (12/16/90 vs. Kansas Giy) 252 Charles Hennigan (10/23/61 vs. Boston) 263 Charles Hennigan (10/23/61 vs. Boston) 264 Haywood Jeffires (12/16/90 vs. Kansas Giy) 275 Haywood Jeffires (1987-95) 806 Touchdowns Receiving 606 Ernest Givins (1986-94) 507 Ken Burrough (1971-81) 607 Ken Burrough (1971-81) 608 Most Touchdowns Receiving 607 Ken Burrough (1971-81) 608 Hill (1985-91) 608 Haywood Jeffires (1986-95) 606 Ernest Givins (1986-94) 617 Ernest Hennigan (1960) 618 Charles Hennigan (1960) 619 Bill Groman (1960) 610		6	
Career 4 Warren Moon (1981-93) Season 2 Warren Moon (1991) Most Consecutive 300-Yard Games Season 4 Warren Moon (1990) RECETVING Most Receptions Career 542 Ernest Givins (1986-94) 515 Haywood Jeffires (1987-95) 480 Drew Hill (1985-91) 410 Charles Hennigan (1960-66) 408 Ken Burrough (1971-81) Season 101 Charles Hennigan (1964) 100 Haywood Jeffires (1992) 83 Tim Smith (1983) 82 Charles Hennigan (1961) Curtis Duncau (1992) 63me 13 Charles Hennigan (10/13/61 vs. Boston) Haywood Jeffires (10/13/91 vs. N.Y. Jets) 12 Sid Blanks (9/12/64 vs. San Diego) Charles Hennigan (11/164 vs. Buffalo) Charles Hennigan (11/2)-64 vs. Boston) Most Consecutive Games With Reception 82 Ernest Givins (1988-93) 76 Drew Hill (1986-91) 53 Haywood Jeffires (1990-93) 52 Ken Burrough (1973-77) Most Yards Receiving Career 7935 Ernest Givins (1986-94) 7477 Drew Hill (1985-91) 6907 Ken Burrough (1971-81) 6823 Charles Hennigan (10/13/61 vs. Boston) 245 Haywood Jeffires (12/16/90 vs. Kansas Giy) 252 Charles Hennigan (10/13/61 vs. Boston) 252 Charles Hennigan (10/13/61 vs. Boston) 607 Ken Burrough (1971-81) 6823 Charles Hennigan (10/13/61 vs. Boston) 263 Charles Hennigan (10/13/61 vs. Boston) 2747 Drew Hill (1985-91) 6907 Ken Burrough (1971-81) 6823 Charles Hennigan (10/13/61 vs. Boston) 245 Haywood Jeffires (12/16/90 vs. Kansas Giy) 252 Charles Hennigan (10/13/61 vs. Boston) 245 Haywood Jeffires (12/16/90 vs. Kansas Giy) 252 Charles Hennigan (10/23/61 vs. Boston) 245 Haywood Jeffires (12/16/90 vs. Kansas Giy) 252 Charles Hennigan (10/23/61 vs. Boston) 263 Charles Hennigan (10/23/61 vs. Boston) 264 Haywood Jeffires (12/16/90 vs. Kansas Giy) 275 Haywood Jeffires (1987-95) 806 Touchdowns Receiving 606 Ernest Givins (1986-94) 507 Ken Burrough (1971-81) 607 Ken Burrough (1971-81) 608 Most Touchdowns Receiving 607 Ken Burrough (1971-81) 608 Hill (1985-91) 608 Haywood Jeffires (1986-95) 606 Ernest Givins (1986-94) 617 Ernest Hennigan (1960) 618 Charles Hennigan (1960) 619 Bill Groman (1960) 610	Most 4	00-Yard	
Season       2       Warren Moon (1991)         Most Consecutive 300-Yard Games       Season       4         Most Receptions       Ernest Givins (1986-91)       515         Carcer       542       Ernest Givins (1986-91)         410       Charles Itennigan (1960-66)       408         480       Drew Hill (1985-91)       410         410       Charles Itennigan (1964)       100         90       Drew Hill (1991)       100         91       Haywood Jeffires (1992)       83         82       Charles Itennigan (1964)       101         90       Drew Hill (1985)       82       Charles Itennigan (1964)         90       Drew Hill (1985)       82       Charles Itennigan (1013:61 vs. Boston)         Haywood Jeffires (1992)       83       Tim Smith (1985)       82       Charles Itennigan (111:64 vs. Buffalo)         Charles Hennigan (111:64 vs. Buffalo)       Charles Itennigan (111:64 vs. Buffalo)       Charles Itennigan (111:64 vs. Buffalo)         Charles Hennigan (1973-71)       Most Karestrive Games With Reception       82       Ernest Givins (1986-93)       76         76       Drew Hill (1986-91)       53       Haywood Jeffires (1990-93)       52       Ken Burrough (1971-81)       6825       Game (1987-95)       56			
Most Consecutive 300-Yard Games           Season 4         Warren Moon (1990)           RECETVING Most Receptions         Ernest Givins (1986-91)           515         Haywood Jeffires (1987-95)           480         Drew Hill (1985-91)           410         Charles Hennigan (1960-66)           408         Ken Burrough (1971-81)           Season         101         Charles Hennigan (1964)           100         Haywood Jeffires (1991)           90         Drew Hill (1991)           Haywood Jeffires (1992)         83           82         Charles Hennigan (1964)           Currits Duncan (1992)         63           Game         13         Charles Hennigan (1013:61 vs. Boston)           Haywood Jeffires (1013:591 vs. N.Y. Jets)         12           Sid Blanks (9/12:64 vs. San Diego)         Charles Hennigan (11:64 vs. Buffalo)           Charles Hennigan (11:64 vs. Buffalo)         Charles Hennigan (11:64 vs. Buffalo)           Charles Hennigan (11:764 vs. Boston)         Haywood Jeffires (1990-93)           52         Ernest Givins (1988-94)           76         Drew Hill (1985-91)           607         Ken Burrough (1977-77)           Most Yards Receiving         Career 7935           Career 7935         Ernest Givins (			
Season       4       Warren Moon (1990)         RECETVING         Most Receptions       Enrest Givins (1986-94)         515       Haywood Jeffires (1987-95)         480       Drew Hill (1995-91)         410       Charles Hennigan (1960-66)         408       Ken Burrough (1971-81)         Season       101       Charles Hennigan (1964)         100       Haywood Jeffires (1992)         83       Tim Smith (1983)         82       Charles Hennigan (1961)         Curits Duncan (1992)       83         Game       13       Charles Hennigan (11/164 vs. Boston)         Haywood Jeffires (1073.571 vs. N.Y. Jets)       12         Sid Blanks (9/12/64 vs. San Diego)       Charles Hennigan (11/164 vs. Buffalo)         Curits Duncan (1992)       Game         82       Ernest Givins (1988-93)         76       Drew Hill (1985-91)         53       Haywood Jeffires (1990-93)         52       Ken Burrough (1973-77)         Most Yards Receiving       Game         Game       7955         Ernest Givins (1986-94)         747       Drew Hill (1985-91)         6907       Ken Burrough (1971-81)         6823       Charles Hen			
RECETVING         Most Receptions         Carcer 542       Ernest Givins (1986-94)         515       Haywood Jeffires (1987-95)         480       Drew Hill (1985-91)         410       Charles Hennigan (1960-66)         408       Ken Burrough (1971-81)         Season 101       Charles Hennigan (1964)         00       Haywood Jeffires (1992)         83       Tim Smith (1983)         82       Charles Hennigan (1013/61 vs. Boston)         Haywood Jeffires (1073/61 vs. Boston)         Haywood Jeffires (1098-91)         Charles Hennigan (11/29/64 vs. Boston)         Haywood Jeffires (1997-97)         Most Consecutive Games With Reception         82         Ernest Givins (1988-94)         747         Drew Hill (1985-91)         697         Charles Hennigan (1960-66)         6119			
Most Receptions           Career         542         Ernest Givins (1986-91)           515         Haywood Jeffires (1987-95)           480         Drew Hill (1985-91)           410         Charles Hennigan (1960-66)           408         Ken Burrough (1971-81)           Season         101         Charles Hennigan (1964)           100         Haywood Jeffires (1992)         83           83         Tim Smith (1983)         82           Charles Hennigan (10/13-61 vs. Boston)         Haywood Jeffires (10/13-91 vs. N.Y. Jets)           12         Sid Blanks (9/12-64 vs. San Diego)           Charles Hennigan (11/1-64 vs. Buffalo)         Charles Hennigan (11/2)-64 vs. Boston)           Haywood Jeffires (1980-91)         53         Haywood Jeffires (1990-93)           52         Ken Burrough (1973-77)           Most Consecutive Games With Reception         82           Earest Givins (1986-94)         7477           747         Drew Hill (1985-91)           6397         Ken Burrough (1971-81)           6823         Charles Hennigan (1060-66)           6119         Haywood Jeffires (1987-95)           Season         746           6419         Haywood Jeffires (1987-95)           Season         746	acason		warren moon (1920)
Most Receptions           Career         542         Ernest Givins (1986-91)           515         Haywood Jeffires (1987-95)           480         Drew Hill (1985-91)           410         Charles Hennigan (1960-66)           408         Ken Burrough (1971-81)           Season         101         Charles Hennigan (1964)           100         Haywood Jeffires (1992)         83           83         Tim Smith (1983)         82           Charles Hennigan (10/13-61 vs. Boston)         Haywood Jeffires (10/13-91 vs. N.Y. Jets)           12         Sid Blanks (9/12-64 vs. San Diego)           Charles Hennigan (11/1-64 vs. Buffalo)         Charles Hennigan (11/2)-64 vs. Boston)           Haywood Jeffires (1980-91)         53         Haywood Jeffires (1990-93)           52         Ken Burrough (1973-77)           Most Consecutive Games With Reception         82           Earest Givins (1986-94)         7477           747         Drew Hill (1985-91)           6397         Ken Burrough (1971-81)           6823         Charles Hennigan (1060-66)           6119         Haywood Jeffires (1987-95)           Season         746           6419         Haywood Jeffires (1987-95)           Season         746	DECES	WINC	
Career $542$ Ernest Givins (1986-94) 515 Haywood Jeffires (1987-95) 480 Drew Hill (1985-91) 410 Charles Hennigan (1960-66) 408 Ken Burrough (1971-81) Season 101 Charles Hennigan (1964) 100 Haywood Jeffires (1991) 90 Drew Hill (1991) Haywood Jeffires (1992) 83 Tim Smith (1983) 82 Charles Hennigan (1961) Curtis Duncan (1961) Curtis Duncan (1992) Game 13 Charles Hennigan (10/13/61 vs. Boston) Haywood Jeffires (10/13/91 vs. N.Y. Jets) 12 Sid Blanks (9/12/64 vs. San Diego) Charles Hennigan (11/1/64 vs. Buffalo) Charles Hennigan (11/29/64 vs. Boston) Most Consecutive Games With Reception 82 Ernest Givins (1988-93) 76 Drew Hill (1986-94) 53 Haywood Jeffires (1990-93) 54 Ken Burrough (1973-77) Most Yards Receiving Career 7935 Ernest Givins (1986-94) 7477 Drew Hill (1985-91) 6007 Ken Burrough (1971-81) 6823 Charles Hennigan (10/13/61 vs. Boston) 16 Game 272 Charles Hennigan (10/13/61 vs. Boston) 245 Haywood Jeffires (1987-95) Season 1746 Charles Hennigan (10/23/61 vs. Boston) 245 Haywood Jeffires (1987-95) Season 1746 Charles Hennigan (10/23/61 vs. Boston) 245 Haywood Jeffires (1987-95) 58 Mart Touchdowrs Receiving Career 51 Charles Hennigan (10/23/61 vs. Boston) 245 Haywood Jeffires (1987-95) 406 Ernest Hennigan (10/23/61 vs. Boston) 210 Drew Hill (12/22/85 vs. Indianapolis) Most Touchdowrs Receiving Carver 51 Charles Hennigan (10/23/61 vs. Boston) 418 Haywood Jeffires (12/16/90 vs. Kansa City) 219 Drew Hill (1985-91) Haywood Jeffires (1987-95) 406 Ernest Givins (1986-94) 510 Charles Hennigan (1960-66) 417 Ken Burrough (1971-81) Drew Hill (1985-91) Haywood Jeffires (1987-95) 406 Ernest Givins (1986-94) 527 Season 17 Bill Groman (1960) Charles Hennigan (1961) Charles Hennigan (1960) Charles Hennigan (1961) Charles Hennigan (1960) Charles Hennigan (1961) Charles Frazier (1966) Game 3 13 times, last by Haywood Jeffire			
515       Haywood Jeffires (1987-95)         480       Drew Hill (1985-91)         410       Charles Hennigan (1960-66)         408       Ken Burrough (1971-81)         Season       101       Charles Hennigan (1964)         100       Haywood Jeffires (1991)         90       Drew Hill (1991)         Haywood Jeffires (1992)       83         83       Tim Smith (1983)         82       Charles Hennigan (1061)         Curtis Duncan (1992)         Game       13         13       Charles Hennigan (10/13/61 vs. Boston)         Haywood Jeffires (10/13/91 vs. N.Y. Jets)         12       Sid Blanks (9/12/64 vs. Sn Diego)         Charles Hennigan (11/16/4 vs. Buffalo)         Charles Hennigan (11/26/4 vs. Boston)         Most Consecutive Games With Reception         82       Ernest Givins (1988-93)         76       Drew Hill (1986-91)         53       Haywood Jeffires (1900-93)         52       Ken Burrough (1973-77)         Most Vards Receiving       Enest Givins (1986-94)         7477       Drew Hill (1985-91)         6907       Ken Burrough (1971-81)         6823       Charles Hennigan (10/20/61 vs. Boston)         1561 <t< td=""><td></td><td></td><td></td></t<>			
$\begin{array}{c ccccccccccccccccccccccccccccccccccc$	Career		
$\begin{array}{cccccccccccccccccccccccccccccccccccc$			
$\begin{array}{cccccccccccccccccccccccccccccccccccc$			
Season101Charles Hennigan (1964)100Haywood Jeffires (1991)90Drew Hill (1991)91Haywood Jeffires (1992)83Tim Smith (1983)82Charles Hennigan (1961)Curtis Duncan (1992)Game1313Charles Hennigan (10/13/61 vs. Boston)Haywood Jeffires (10/15/91 vs. N.Y. Jets)12Sid Blanks (9/12/64 vs. San Diego)Charles Hennigan (11/1/64 vs. Buffalo)Charles Hennigan (11/2)/64 vs. Boston)Most Consecutive Games With Reception82Ernest Givins (1988-93)76Drew Hill (1986-91)53Haywood Jeffires (1990-93)54Ken Burrough (1973-77)Most Yards ReceivingCareer7935Enest Givins (1986-94)7477Drew Hill (1985-91)6907Ken Burrough (1971-81)6825Charles Hennigan (1900-66)6119Haywood Jeffires (1987-95)Season1746Game272Charles Hennigan (10/13/61 vs. Boston)245Haywood Jeffires (12/16/90 vs. Kansas Giy)232Charles Hennigan (10/13/61 vs. Boston)245Haywood Jeffires (1987-95)Season71Charles Hennigan (10/13/61 vs. Boston)245Haywood Jeffires (12/16/90 vs. Kansas Giy)232Charles Hennigan (10/13/61 vs. Boston)245Haywood Jeffires (12/16/90 vs. Kansas Giy)232Charles Hennigan (10/13/61 vs. Boston)245Haywood Jeffires (12/16/90 vs. Kansas Giy)<			
90Drew Hill (1991) Haywood Jeffires (1992)83Tim Smith (1983)82Charles Hennigan (1961) Curtis Duncan (1992)Game13Charles Hennigan (10/13/61 vs. Boston) Haywood Jeffires (10/15/91 vs. N.Y. Jets)12Sid Blanks (9/12/64 vs. San Diego) Charles Hennigan (11/1/64 vs. Buffalo) Charles Hennigan (11/1/64 vs. Buffalo) Charles Hennigan (11/29/64 vs. Bostom)Most Consecutive Games With Reception 82Ernest Givins (1988-93) 7676Drew Hill (1986-91) 5353Haywood Jeffires (1990-93) 5254Ken Burrough (1973-77)Most Yards Receiving Career 7935Career 7935Ernest Givins (1986-94) 74777477Drew Hill (1985-91) 69076907Ken Burrough (1971-81) 68236823Charles Hennigan (1960-66) 61196199Haywood Jeffires (1987-95)Season 1746Charles Hennigan (1964)Game272272Charles Hennigan (10/23/61 vs. Boston) 245232Charles Hennigan (10/23/61 vs. Boston) 245245Haywood Jeffires (12/16/90 vs. Kansas City) 232232Charles Hennigan (10/29/61 vs. Buffalo) 210210Drew Hill (12/22/85 vs. Indianapolis)Most Touchdowns Receiving Career 51Charles Hennigan (1960-66) 477Bill Groman (1961)12Bill Groman (1961) Charles Hennigan (1961) Charles Hennigan (1964)6ame313Uimes, last by Haywood Jeffires (11/14/93 vs. Cincinnati)Most Consecutive Games Carching TD Pas	Season		
Haywood Jeffires (1992) 83 Tim Smith (1983) 82 Charles Hennigan (1961) Curtis Duncan (1992) Game 13 Charles Hennigan (10/13/61 vs. Boston) Haywood Jeffires (10/13/91 vs. N.Y. Jets) 12 Sid Blanks (9/12/64 vs. San Diego) Charles Hennigan (11/1/64 vs. Buffalo) Charles Hennigan (11/2/64 vs. Boston) Most Consecutive Games With Reception 82 Ernest Givins (1988-93) 76 Drew Hill (1986-91) 53 Haywood Jeffires (1990-93) 52 Ken Burrough (1973-77) Most Yards Receiving Career 7935 Ernest Givins (1986-94) 7477 Drew Hill (1985-91) 6907 Ken Burrough (1971-81) 6823 Charles Hennigan (1960-66) 6119 Haywood Jeffires (1987-95) Season 1746 Charles Hennigan (1964) 1561 Charles Hennigan (1964) 1561 Charles Hennigan (10/13/61 vs. Boston) 245 Haywood Jeffires (12/16/90 vs. Kansas Gity) 232 Charles Hennigan (10/29/61 vs. Buffalo) Drew Hill (12/22/85 vs. Indianapolis) Most Touchdowns Receiving Career 51 Charles Hennigan (1960-66) 47 Ken Burrough (1971-81) Drew Hill (1985-91) Haywood Jeffires (1987-95) 46 Ernest Givins (1986-94) Season 17 Bill Groman (1960) Charles Hennigan (1960-66) 47 Ken Burrough (1971-81) Drew Hill (1985-91) Haywood Jeffires (1987-95) 46 Ernest Givins (1986-94) Season 17 Bill Groman (1960) Charles Hennigan (1961) 12 Bill Groman (1960) Charles Hennigan (1964) Game 3 13 times, last by Haywood Jeffires (11/14/93 vs. Cincinnati) Most Consecutive Games Catching TD Pass 8 Bill Groman (1961)			
<ul> <li>83 Tim Smith (1983)</li> <li>82 Charles Hennigan (1961) Curtis Duncan (1992)</li> <li>Game 13 Charles Hennigan (10/13/61 vs. Boston) Haywood Jeffires (10/13/91 vs. N.Y. Jets)</li> <li>12 Sid Blanks (9/12/64 vs. San Diego) Charles Hennigan (11/1/64 vs. Buffalo) Charles Hennigan (11/29/64 vs. Boston)</li> <li>Most Consecutive Games With Reception</li> <li>82 Ernest Givins (1988-93)</li> <li>76 Drew Hill (1986-91)</li> <li>53 Haywood Jeffires (1990-93)</li> <li>52 Ken Burrough (1973-77)</li> <li>Most Yards Receiving</li> <li>Career 7935 Ernest Givins (1986-94)</li> <li>7477 Drew Hill (1985-91)</li> <li>6907 Ken Burrough (1971-81)</li> <li>6823 Charles Hennigan (1960-66)</li> <li>6119 Haywood Jeffires (1987-95)</li> <li>Season 1746 Charles Hennigan (1964)</li> <li>Game 272 Charles Hennigan (10/13/61 vs. Boston)</li> <li>245 Haywood Jeffires (12/16/90 vs. Kansas Gity)</li> <li>232 Charles Hennigan (10/29/61 vs. Buffalo)</li> <li>Drew Hill (12/22/85 vs. Indianapolis)</li> <li>Most Touchdowns Receiving</li> <li>Career 51 Charles Hennigan (1960-66)</li> <li>47 Ken Burrough (1971-81)</li> <li>Drew Hill (1985-91)</li> <li>Haywood Jeffires (11/14/95 vs. Indianapolis)</li> <li>Most Touchdowns Receiving</li> <li>Career 51 Charles Hennigan (1960-66)</li> <li>47 Ken Burrough (1971-81)</li> <li>Drew Hill (1985-91)</li> <li>Haywood Jeffires (1987-95)</li> <li>46 Ernest Givins (1986-94)</li> <li>Season 17 Bill Groman (1960)</li> <li>Charles Hennigan (1961)</li> <li>12 Bill Groman (1960)</li> <li>Charles Hennigan (1961)</li> <li>Charles Hennigan (1964)</li> <li>Game 3 13 times, last by Haywood Jeffires (11/14/95 vs. Cincinnati)</li> <li>Most Consecutive Games Catching TD Pass</li> <li>8 Bill Groman (1961)</li> </ul>		90	
82       Charles Hennigan (1961) Curtis Duncan (1992)         Game       13       Charles Hennigan (10/13/61 vs. Boston) Haywood Jeffires (10/13/61 vs. N.Y. Jets)         12       Sid Blanks (9/12/64 vs. San Diego) Charles Hennigan (11/1/64 vs. Buffalo) Charles Hennigan (11/29/64 vs. Boston)         Most Consecutive Games With Reception       82         82       Ernest Givins (1988-93)         76       Drew Hill (1986-91)         53       Haywood Jeffires (1990-93)         52       Ken Burrough (1973-77)         Most Yards Receiving       Career 7935         Career 7935       Ernest Givins (1986-94)         7477       Drew Hill (1985-91)         6907       Ken Burrough (1971-81)         6823       Charles Hennigan (1960-66)         6119       Haywood Jeffires (1987-95)         Season 1746       Charles Hennigan (1964)         Game       272       Charles Hennigan (10/29/61 vs. Boston)         245       Haywood Jeffires (12/16/90 vs. Kansas Gity)       232         252       Charles Hennigan (10/29/61 vs. Buffalo)       210         210       Drew Hill (12/22/85 vs. Indianapolis)       Most Touchdowns Receiving         Garrer       51       Charles Hennigan (1960-66)       47         47       Ken Burrough (1971-81)			Haywood Jeffires (1992)
Curtis Duncan (1992) Game 13 Charles Hennigan (10/13/61 vs. Boston) Haywood Jeffires (10/13/91 vs. N.Y. Jets) 12 Sid Blanks (9/12/64 vs. San Diego) Charles Hennigan (11/1/64 vs. Buffalo) Charles Hennigan (11/29/64 vs. Boston) Most Consecutive Games With Reception 82 Ernest Givins (1988-93) 76 Drew Hill (1986-91) 53 Haywood Jeffires (1990-93) 52 Ken Burrough (1973-77) Most Yards Receiving Career 7935 Ernest Givins (1986-94) 7477 Drew Hill (1985-91) 6907 Ken Burrough (1971-81) 6823 Charles Hennigan (1960-66) 6119 Haywood Jeffires (1987-95) Season 1746 Charles Hennigan (1964) Game 272 Charles Hennigan (1964) 52 Charles Hennigan (10/23/61 vs. Boston) 245 Haywood Jeffires (12/16/90 vs. Kansas Gity) 232 Charles Hennigan (10/29/61 vs. Buffalo) 210 Drew Hill (1985-91) Most Touchdowns Receiving Gareer 51 Charles Hennigan (1960-66) 47 Ken Burrough (1971-81) Drew Hill (1985-91) Haywood Jeffires (1987-95) 46 Ernest Givins (1986-94) Season 17 Bill Groman (1961) Season 17 Bill Groman (1960) Charles Hennigan (1960-66) 47 Ken Burrough (1971-81) Drew Hill (1985-91) Haywood Jeffires (1987-95) 46 Ernest Givins (1986-94) Season 17 Bill Groman (1960) Charles Hennigan (1961) 12 Bill Groman (1960) Charles Hennigan (1961) 6 Bill Groman (1960) Charles Hennigan (1961) 5 Bill Groman (1961)		83	Tim Smith (1983)
Game       13       Charles Hennigan (10/13/61 vs. Boston) Haywood Jeffires (10/13/91 vs. N.Y. Jets)         12       Sid Blanks (9/12/64 vs. San Diego) Charles Hennigan (11/1/64 vs. Buffalo) Charles Hennigan (11/29/64 vs. Boston)         Most Consecutive Games With Reception         82       Ernest Givins (1988-93)         76       Drew Hill (1986-91)         53       Haywood Jeffires (1990-93)         52       Ken Burrough (1973-77)         Most Yards Receiving       Career 7935         Career 7935       Ernest Givins (1986-94)         7477       Drew Hill (1985-91)         6907       Ken Burrough (1971-81)         6823       Charles Hennigan (1960-66)         6119       Haywood Jeffires (1987-95)         Season       1746         746       Charles Hennigan (1964)         Game       272         72       Charles Hennigan (10/13/61 vs. Boston)         245       Haywood Jeffires (12/16/90 vs. Kansas City)         232       Charles Hennigan (10/29/61 vs. Buffalo)         100       Drew Hill (12/22/85 vs. Indianapolis)         Most Touchdowns Receiving       Game (1960-66)         47       Ken Burrough (1971-81)         Drew Hill (12/85-91)       Haywood Jeffires (12/16/90 vs. Kansas City)		82	Charles Hennigan (1961)
Haywood Jeffires (10/15/91 vs. N.Y. Jets)12Sid Blanks (9/12/64 vs. San Diego) Charles Hennigan (11/1/64 vs. Buffalo) Charles Hennigan (11/2/64 vs. Bostom)Most Consecutive Games With Reception82Ernest Givins (1988-93) 7676Drew Hill (1986-91) 5353Haywood Jeffires (1990-93) 5254Ken Burrough (1973-77)Most Yards ReceivingCareer7935Career7935Charles Hennigan (1960-66) 61196119Haywood Jeffires (1987-95)Season 1746Charles Hennigan (1960-66) 61196119Haywood Jeffires (1987-95)Season 1746Charles Hennigan (1964)Game272210Drew Hill (12/22/85 vs. Indianapolis)Most Touchdowns Receiving CareerCareer51Charles Hennigan (1960-66) 21047Ken Burrough (1971-81) Drew Hill (12/22/85 vs. Indianapolis)Most Touchdowns Receiving CareerCareer51Charles Hennigan (1960-66) 4740Ernest Givins (1986-94)5ason 17Bill Groman (1960) Charles Hennigan (1961)12Bill Groman (1960) Charles Hennigan (1964)Game3313 times, last by Haywood Jeffires (11/14/93 vs. Cincinnati)Most Consecutive Games Catching TD Pass 88Bill Groman (1961)			Curtis Duncan (1992)
Haywood Jeffires (10/15/91 vs. N.Y. Jets) 12 Sid Blanks (9/12/64 vs. San Diego) Charles Hennigan (11/1/64 vs. Buffalo) Charles Hennigan (11/29/64 vs. Bostom) Most Consecutive Games With Reception 82 Ernest Givins (1988-93) 76 Drew Hill (1986-91) 53 Haywood Jeffires (1990-93) 52 Ken Burrough (1973-77) Most Yards Receiving Career 7935 Ernest Givins (1986-94) 7477 Drew Hill (1985-91) 6907 Ken Burrough (1971-81) 6823 Charles Hennigan (1960-66) 6119 Haywood Jeffires (1987-95) Season 1746 Charles Hennigan (1964) 1561 Charles Hennigan (1964) Game 272 Charles Hennigan (10/13/61 vs. Boston) 245 Haywood Jeffires (12/16/90 vs. Kansas Gity) 232 Charles Hennigan (10/29/61 vs. Buffalo) Drew Hill (12/22/85 vs. Indianapolis) Most Touchdowns Receiving Career 51 Charles Hennigan (1960-66) 47 Ken Burrough (1971-81) Drew Hill (1985-91) Haywood Jeffires (1987-95) 46 Ernest Givins (1986-94) Season 17 Bill Groman (1960) Charles Hennigan (1961) 12 Bill Groman (1960) Charles Hennigan (1964) Game 3 13 times, last by Haywood Jeffires (11/14/93 vs. Cincinnat) Most Consecutive Games Catching TD Pass 8 Bill Groman (1961)	Game	13	Charles Hennigan (10/13/61 vs. Boston)
12Sid Blanks (9/12/64 vs. San Diego) Charles Hennigan (11/1/64 vs. Buffalo) Charles Hennigan (11/2)/64 vs. Bostom)Most Consecutive Games With Reception82Ernest Givins (1988-93) 7676Drew Hill (1986-91) 5353Haywood Jeffires (1990-93) 5254Ken Burrough (1973-77)Most Yards Receiving Career 7935Ernest Givins (1986-94) 74777477Drew Hill (1985-91) 69076907Ken Burrough (1971-81) 68236119Haywood Jeffires (1987-95)8eason 1746Charles Hennigan (1964) 61196ame272272Charles Hennigan (10/2)/61 vs. Boston) 245232Charles Hennigan (10/2)/61 vs. Boston) 245245Haywood Jeffires (12/16/90 vs. Kansas Gity) 232232Charles Hennigan (10/2)/61 vs. Boston) 245245Haywood Jeffires (12/16/90 vs. Kansas Gity) 232253Charles Hennigan (10/2)/61 vs. Boston) 245246Hennigan (10/2)/61 vs. Boston) 245247Karles Hennigan (1960-66) 4747Ken Burrough (1971-81) Drew Hill (12/22/85 vs. Indianapolis)Most Touchdowns Receiving Carreer 5164Ernest Givins (1986-94)758676Bill Groman (1960) Charles Hennigan (1960) Charles Hennigan (1961)76Bill Groman (1960) Charles Hennigan (1961)77Bill Groman (1960) Charles Hennigan (1961)78Bill Groman (1961)			
Charles Hennigan (11/1/64 vs. Buffalo) Charles Hennigan (11/29.64 vs. Bostom)Most Consecutive Games With Reception82Ernest Givins (1988-93)76Drew Hill (1986-91)53Haywood Jeffires (1990-93)52Ken Burrough (1975-77)Most Yards ReceivingCareer7935Ernest Givins (1986-94)7477Drew Hill (1985-91)6907Ken Burrough (1971-81)6823Charles Hennigan (1960-66)6119Haywood Jeffires (1987-95)Season1746Charles Hennigan (1964)Game272210Drew Hill (12/22/85 vs. Indianapolis)Most Touchdowns ReceivingCareer51Charles Hennigan (1960-66)47Ken Burrough (1971-81)Drew Hill (1985-91)432Charles Hennigan (10/29/61 vs. Boston)210Drew Hill (12/22/85 vs. Indianapolis)Most Touchdowns ReceivingCareer51Charles Hennigan (1960-66)47Ken Burrough (1971-81)Drew Hill (1985-91)Haywood Jeffires (1987-95)40Ernest Givins (1986-94)Season17Bill Groman (1960)Charles Hennigan (1960)Charles Hennigan (1960)Game3315 uimes, last by Haywood Jeffires (11/14/93 vs. Cincinnati)Most Consecutive Games Catching TD Pass 88Bill Groman (1961)		12	Sid Blanks (9/12/64 vs. San Diego)
Charles Hennigan (11/29.64 vs. Bostom)           Most Consecutive Games With Reception           82         Ernest Givins (1988-93)           76         Drew Hill (1986-91)           53         Haywood Jeffires (1990-93)           52         Ken Burrough (1973-77)           Most Yards Receiving         Enest Givins (1986-94)           7477         Drew Hill (1985-91)           6907         Ken Burrough (1971-81)           6823         Charles Hennigan (1960-66)           6119         Haywood Jeffires (1987-95)           Season 1746         Charles Hennigan (1964)           Game         272         Charles Hennigan (1964)           Game         272         Charles Hennigan (10/23/61 vs. Boston)           245         Haywood Jeffires (12/16/90 vs. Kansas City)           232         Charles Hennigan (10/29/61 vs. Buffalo)           210         Drew Hill (12/22/85 vs. Indianapolis)           Most Touchdowns Receiving         Carreer           Garreer         51         Charles Hennigan (1960-66)           47         Ken Burrough (1971-81)         Drew Hill (1985-91)           Haywood Jeffires (1987-95)         46         Ernest Givins (1986-94)           Season         17         Bill Groman (1960)         Charles Henn		0.00	
Most Consecutive Games With Reception         82       Ernest Gwins (1988-93)         76       Drew Hill (1986-91)         53       Haywood Jeffires (1990-93)         52       Ken Burrough (1973-77)         Most Yards Receiving       1986-94)         7477       Drew Hill (1985-91)         6907       Ken Burrough (1971-81)         6907       Ken Burrough (1971-81)         6823       Charles Hennigan (1960-66)         6119       Haywood Jeffires (1987-95)         Season 1746       Charles Hennigan (1964)         Game       272       Charles Hennigan (1964)         Game       272       Charles Hennigan (10/13/61 vs. Boston)         245       Haywood Jeffires (12/16/90 vs. Kansas City)       232         210       Drew Hill (12/22/85 vs. Indkanapolis)         Most Touchdowns Receiving       (1960-66)         (Career       51       Charles Hennigan (1960-66)         47       Ken Burrough (1971-81)       Drew Hill (1985-91)         Haywood Jeffires (1987-95)       46       Ernest Givins (1986-94)         Season       17       Bill Groman (1960)       Charles Hennigan (1961)         12       Bill Groman (1960)       Charles Hennigan (1961)       Charles Hennigan (1964)     <			
82         Ernest Givins (1988-93)           76         Drew Hill (1986-91)           53         Haywood Jeffires (1990-93)           52         Ken Burrough (1973-77)           Most Yards Receiving         Ernest Givins (1986-94)           7477         Drew Hill (1985-91)           6907         Ken Burrough (1971-81)           6823         Charles Hennigan (1960-66)           6119         Haywood Jeffires (1987-95)           Season         1746           Game         272           Charles Hennigan (1961)         1561           Game         272           Charles Hennigan (10/13/61 vs. Boston)           245         Haywood Jeffires (12/16/90 vs. Kansas Gity)           232         Charles Hennigan (10/29/61 vs. Buffalo)           210         Drew Hill (12/22/85 vs. Indianapolis)           Most Touchdours Receiving         Gareer           Gareer         51         Charles Hennigan (1960-66)           47         Ken Burrough (1971-81)         Drew Hill (1985-91)           Haywood Jeffires (1987-95)         46         Ernest Givins (1986-94)           Season         17         Bill Groman (1961)         12           46         Ernest Givins (1986-94)         Charles Hennigan (1961) </td <td>Most C</td> <td>onsecut</td> <td></td>	Most C	onsecut	
$ \begin{array}{cccccccccccccccccccccccccccccccccccc$			
52       Ken Burrough (1973-77)         Most Yards Receiving       Ernest Givins (1986-94)         747       Drew Hill (1985-91)         6907       Ken Burrough (1971-81)         6823       Charles Hennigan (1960-66)         6119       Haywood Jeffires (1987-95)         Season 1746       Charles Hennigan (1961)         1561       Charles Hennigan (1964)         Game       272       Charles Hennigan (1964)         232       Charles Hennigan (10/13/61 vs. Boston)         245       Haywood Jeffires (12/16/90 vs. Kansas City)         232       Charles Hennigan (10/2/61 vs. Buffalo)         210       Drew Hill (12/22/85 vs. Indianapolis)         Most Touchdowns Receiving       Career         Career       51       Charles Hennigan (1960-66)         47       Ken Burrough (1971-81)       Drew Hill (1985-91)         Haywood Jeffires (1987-95)       46       Ernest Givins (1986-94)         Season       17       Bill Groman (1961)       12         12       Bill Groman (1960)       Charles Hennigan (1961)       Charles Hennigan (1964)         Career       3       15 times, last by Haywood Jeffires (11/14/93 vs. Cincinnat)         Most Consecutive Games Carbeing TD Pass       8       Bill Groman (1961)			
Most Yards ReceivingCareer7935Ernest Givins (1986-94)7477Drew Hill (1985-91)6907Ken Burrough (1971-81)6823Charles Hennigan (1960-66)6119Haywood Jeffires (1987-95)Season1746Charles Hennigan (1961)1561Charles Hennigan (1964)Game272Charles Hennigan (10/13/61 vs. Boston)245Haywood Jeffires (12/16/90 vs. Kansas Gity)232Charles Hennigan (10/29/61 vs. Buffalo)210Drew Hill (12/22/85 vs. Indianapolis)Most Touchdowns ReceivingCareer51Charles Hennigan (1960-66)47Ken Burrough (1971-81)Drew Hill (1985-91)Haywood Jeffires (1987-95)46Ernest Givins (1986-94)Season17Bill Groman (1960)Charles Hennigan (1961)12Bill Groman (1960)Charles Hennigan (1964)Game3313 times, last by Haywood Jeffires (11/14/93 vs. Cincinnati)Most Consecutive Games Catching TD Pass 88Bill Groman (1961)			
Career         7935         Ernest Givins (1986-94)           7477         Drew Hill (1985-91)         6907           6907         Ken Burrough (1971-81)           6823         Charles Hennigan (1960-66)           6119         Haywood Jeffires (1987-95)           Season         1746         Charles Hennigan (1961)           1561         Charles Hennigan (1964)           Game         272         Charles Hennigan (10/13/61 vs. Boston)           245         Haywood Jeffires (12/16/90 vs. Kansas City)           232         Charles Hennigan (10/29/61 vs. Buffalo)           210         Drew Hill (12/22/85 vs. Indianapolis)           Most Touchdowns Receiving         Charles Hennigan (1960-66)           47         Ken Burrough (1971-81)           Drew Hill (1985-91)         Haywood Jeffires (1987-95)           40         Ernest Givins (1986-94)           Season         17           8         Bill Groman (1961)           12         Bill Groman (1961)           13         Umes, last by Haywood Jeffires (11/14/93 vs. Cincinnati)           Most Consecutive Games Calching TD Pass         8           8         Bill Groman (1961)	Most V		
$\begin{array}{cccccccc} 7477 & {\rm Drew \ Hill \ (1985-91)} \\ 6907 & {\rm Ken \ Burrough \ (1971-81)} \\ 6823 & {\rm Charles \ Hennigan \ (1960-66)} \\ 6119 & {\rm Haywood \ Jeffires \ (1987-95)} \\ {\rm Season \ 1746} & {\rm Charles \ Hennigan \ (1961)} \\ 1561 & {\rm Charles \ Hennigan \ (1904)} \\ {\rm Game} & 272 & {\rm Charles \ Hennigan \ (10.3/61 \ vs. \ Boston)} \\ 245 & {\rm Haywood \ Jeffires \ (12/16/90 \ vs. \ Kansas \ Gity)} \\ 232 & {\rm Charles \ Hennigan \ (10.29/61 \ vs. \ Boston)} \\ 245 & {\rm Haywood \ Jeffires \ (12/16/90 \ vs. \ Kansas \ Gity)} \\ 232 & {\rm Charles \ Hennigan \ (10.29/61 \ vs. \ Boston)} \\ 210 & {\rm Drew \ Hill \ (12/22/85 \ vs. \ Indianapolis)} \\ \hline {\it Most \ Touchdowns \ Receiving} \\ {\rm Garreer \ 51} & {\rm Charles \ Hennigan \ (1960-66)} \\ 47 & {\rm Ken \ Burrough \ (1971-81)} \\ {\rm Drew \ Hill \ (1985-91)} \\ {\rm Haywood \ Jeffires \ (1987-95)} \\ 66 & {\rm Ernest \ Givins \ (1986-94)} \\ {\rm Season \ 17} & {\rm Bill \ Groman \ (1960)} \\ {\rm Charles \ Hennigan \ (1961)} \\ {\rm Charles \ Hennigan \ (1961)} \\ {\rm Game \ 3 \ 13 \ umes, \ last \ by \ Haywood \ Jeffires \ (11/14/93 \ vs. \ Cincinnat)} \\ \hline {\it Most \ Consecutive \ Games \ Gatching \ TD \ Pass} \\ 8 & {\rm Bill \ Groman \ (1961)} \\ \hline \end{array}$			
	Salter		
$\begin{array}{cccccccc} 6823 & Charles Hennigan (1960-66) \\ 6119 & Haywood Jeffires (1987-95) \\ 8eason 1746 & Charles Hennigan (1961) \\ 1561 & Charles Hennigan (1964) \\ Game 272 & Charles Hennigan (1964) \\ 245 & Haywood Jeffires (12/16/90 vs. Kansas City) \\ 232 & Charles Hennigan (10/29/61 vs. Buffalo) \\ 210 & Drew Hill (12/22/85 vs. Indianapolis) \\ \hline \textit{Most Toucbdowns Receiving} \\ Career 51 & Charles Hennigan (1960-66) \\ 47 & Ken Burrough (1971-81) \\ Drew Hill (1985-91) \\ Haywood Jeffires (1987-95) \\ 46 & Ernest Givins (1986-94) \\ 8eason 17 & Bill Groman (1960) \\ Charles Hennigan (1961) \\ 12 & Bill Groman (1960) \\ Charles Hennigan (1961) \\ Charles Hennigan (1964) \\ Charles Hennigan (1964) \\ Charles Hennigan (1965) \\ 6ame 3 & 13 times, last by Haywood Jeffires (11/14/93 vs. Cincinnati) \\ \hline \textit{Most Consecutive Games Catching TD Pass} \\ 8 & Bill Groman (1961) \end{array}$			
$\begin{array}{rcl} 6119 & \mbox{Haywood Jeffires (1987-95)}\\ Season & 1746 & \mbox{Charles Hennigan (1964)}\\ & 1561 & \mbox{Charles Hennigan (1964)}\\ Game & 272 & \mbox{Charles Hennigan (10/13/61 vs. Boston)}\\ & \mbox{Haywood Jeffires (12/16/90 vs. Kansas City)}\\ & 232 & \mbox{Charles Hennigan (10/29/61 vs. Buffalo)}\\ & 210 & \mbox{Drew Hill (12/22/85 vs. Indianapolis)}\\ \hline {\it Most Touchdowns Receiving}\\ Gareer & 51 & \mbox{Charles Hennigan (1960-66)}\\ & \mbox{47} & \mbox{Ken Burrough (1971-81)}\\ & \mbox{Drew Hill (1985-91)}\\ & \mbox{Haywood Jeffires (1987-95)}\\ & \mbox{46} & \mbox{Ernest Givins (1986-94)}\\ Season & 17 & \mbox{Bill Groman (1961)}\\ & \mbox{Charles Hennigan (1961)}\\ & \mbox{Game} & \mbox{3} & \mbox{3} & \mbox{15} & \mbox{Hennigan (1961)}\\ \hline {\it Most Consecutive Games Calching TD Pass}\\ & \mbox{8} & \mbox{Bill Groman (1961)}\\ \hline \end{array}$			
$\begin{array}{rcl} & & & & & & & & & & & & & & & & & & &$			
$\begin{array}{rrrrrrrrrrrrrrrrrrrrrrrrrrrrrrrrrrrr$	Pare and		
$ \begin{array}{llllllllllllllllllllllllllllllllllll$	season		
245     Haywood Jelfires (12/16/90 vs. Kansas Gity).       232     Charles Hennigan (10/29/61 vs. Buffalo)       210     Drew Hill (12/22/85 vs. Indianapolis)       Most Touchdowns Receiving     Gareer       Career     51     Charles Hennigan (1960-66)       47     Ken Burrough (1971-81)       Drew Hill (1985-91)     Haywood Jelfires (1987-95)       46     Ernest Givins (1986-94)       Season     17       Bill Groman (1961)       Charles Hennigan (1960)       Charles Hennigan (1961)       Game     3       13 times, last by Haywood Jeffires (11/14/95 vs. Cincinnati)       Most Consecutive Games Catching TD Pass       8     Bill Groman (1961)	-		
232       Charles Hennigan (10/29/61 vs. Buffalo)         210       Drew Hill (12/22/85 vs. Indianapolis)         Most Touchdowns Receiving       Gareer         Career       51       Charles Hennigan (1960-66)         47       Ken Burrough (1971-81)         Drew Hill (1985-91)       Haywood Jeffires (1987-95)         46       Ernest Givins (1986-94)         Season       17       Bill Groman (1961)         12       Bill Groman (1960)       Charles Hennigan (1961)         Charles Hennigan (1960)       Charles Frazier (1966)         Game       3       15 times, last by Haywood Jeffires (11/14/95 vs. Cincinnati)         Most Consecutive Games Calching TD Pass       8         8       Bill Groman (1961)	Game		
210     Drew Hill (12/22/85 vs. Indianapolis)       Most Touchdowns Receiving       Career     51       Charles Hennigan (1960-66)       47     Ken Burrough (1971-81)       Drew Hill (1985-91)       Haywood Jeffires (1987-95)       46     Ernest Givins (1986-94)       Scason     17       Bill Groman (1960)       Charles Hennigan (1961)       Charles Hennigan (1961)       Game     3       13 times, last by Haywood Jeffires (11/14/93 vs. Cincinnati)       Most Consecutive Games Calching TD Pass       8     Bill Groman (1961)			
Most Touchdowns Receiving         Carver       51       Charles Hennigan (1960-66)         47       Ken Burrough (1971-81)         Drew Hill (1985-91)       Haywood Jeffires (1987-95)         46       Ernest Givins (1986-94)         Season       17       Bill Groman (1961)         12       Bill Groman (1960)       Charles Hennigan (1961)         Charles Hennigan (1966)       Game       3         3       15 times, last by Haywood Jeffires (11/14/93 vs. Cincinnati)         Most Consecutive Games Catching TD Pass       8         8       Bill Groman (1961)			
Gareer       51       Charles Hennigan (1960-66)         47       Ken Burrough (1971-81)         Drew Hill (1985-91)       Haywood Jeffires (1987-95)         46       Ernest Givins (1986-94)         Season       17       Bill Groman (1961)         12       Bill Groman (1960)         Charles Hennigan (1961)       Charles Frazier (1966)         Game       3       13 times, last by Haywood Jeffires (11/14/93 vs. Cincinnati)         Most Consecutive Games Catching TD Pass       8         8       Bill Groman (1961)	34 E		
47 Ken Burrough (1971-81) Drew Hill (1985-91) Haywood Jeffires (1987-95) 46 Ernest Givins (1986-94) Season 17 Bill Groman (1960) Charles Hennigan (1961) Charles Frazier (1966) Game 3 13 times, last by Haywood Jeffires (11/14/95 vs. Cincinnati) Most Consecutive Games Catching TD Pass 8 Bill Groman (1961)			
Drew Hill (1985-91) Haywood Jeffires (1987-95) (6 Ernest Givins (1986-94) Season 17 Bill Groman (1961) 12 Bill Groman (1960) Charles Hennigan (1961) Charles Frazier (1966) Game 3 15 times, last by Haywood Jeffires (11/14/95 vs. Cincinnati) Most Consecutive Games Catching TD Pass 8 Bill Groman (1961)	Career		
Haywood Jeffires (1987-95) 16 Ernest Givins (1986-94) Season 17 Bill Groman (1961) 12 Bill Groman (1960) Charles Hennigan (1961) Charles Frazier (1966) Game 3 13 times, last by Haywood Jeffires (11/14/93 vs. Cincinnati) Most Consecutive Games Catching TD Pass 8 Bill Groman (1961)		47	Ken Burrough (1971-81)
Haywood Jeffires (1987-95) 16 Ernest Givins (1986-94) Season 17 Bill Groman (1961) 12 Bill Groman (1960) Charles Hennigan (1961) Charles Frazier (1966) Game 3 13 times, last by Haywood Jeffires (11/14/93 vs. Cincinnati) Most Consecutive Games Catching TD Pass 8 Bill Groman (1961)			Drew Hill (1985-91)
46     Ernest Givins (1986-94)       Season     17     Bill Groman (1961)       12     Bill Groman (1960)       Charles Hennigan (1961)       Charles Frazier (1966)       Game     3       13 times, last by Haywood Jeffires (11/14/93 vs. Cincinnati)       Most Consecutive Games Catching TD Pass 8       8     Bill Groman (1961)			
Season 17 Bill Groman (1961) 12 Bill Groman (1960) Charles Hennigan (1961) Charles Frazier (1966) Game 3 13 times, last by Haywood Jeffires (11/14/93 vs. Cincinnati) Most Consecutive Games Catching TD Pass 8 Bill Groman (1961)		116	
12     Bill Groman (1960)       Charles Hennigan (1961)       Charles Frazier (1966)       Game     3       13 times, last by Haywood Jeffires (11/14/95 vs. Cincinnati)       Most Consecutive Games Catching TD Pass       8     Bill Groman (1961)	Season		
Charles Hennigan (1961) Charles Frazier (1966) Game 3 15 times, last by Haywood Jeffires (11/14/95 vs. Cincinnati) Most Consecutive Games Catching TD Pass 8 Bill Groman (1961)			
Charles Frazier (1966) Game 3 13 times, last by Haywood Jeffires (11/14/93 vs. Cincinnati) Most Consecutive Games Catching TD Pass 8 Bill Groman (1961)			
Game 3 13 times, last by Haywood Jeffires (11/14/93 vs. Cincinnati) Most Consecutive Games Catching TD Pass 8 Bill Groman (1961)			
Cincinnati) Most Consecutive Games Catching TD Pass 8 Bill Groman (1961)	Game	4	
Most Consecutive Games Catching TD Pass 8 Bill Groman (1961)	mante	2	
8 Bill Groman (1961)	Mort	onserve	
	and at C		
'96 Houston Oilers.			
96 Houston Oilers.		3	Child Sulficers [1973]
			Ob Thouston Dillows
			70 Frousion Ottors

	4	Bill Groman (1960)
	4	Charles Hennigan (1961)
		Dave Casper (1982)
Most S	easons.	50 or More Receptions
	8	Ernest Givins (1986-93)
	6	Drew Hill (1985-86, 1988-91)
		Haywood Jeffires (1990-95)
	5	Charles Hennigan (1961-64)
	3	Curtis Duncan (1990-92)
Host 1	00-Yara	I Games
arcer	26	Charles Hennigan (1960-66)
	24	Drew Hill (1985-91)
	18	Ernest Givins (1986-93)
Cason	-9	Charles Hennigan (1964)
	anie.	
PUNT		
lareer	519	Inv Nortan (1960.68)
areer	429	Jim Norton (1960-68) Cliff Parelay (1977-82)
	316	Cliff Parsley (1977-82) Dan Pastorini (1971-79)
	310	Greg Montgomery (1988-93)
eason	96	Rich Camarillo (1994)
CIEDU	93	Cliff Parsley (1979)
	93	Cliff Parsley (1978)
iame	11	Rich Camarillo (11/6/94 vs. Pittsburgh)
-ante		Rich Camarillo (12/3/95 at Pittsburgh)
	10	Jim Norton (10/20/63 vs. Buffalo)
		Dan Pastorini (10/15/72 vs. Pittsburgh)
		Dan Pastorini (10/3/76 vs. New Orleans)
		Le Roy Clark (12/11/76 vs. Pittsburgh)
		John James (10/30/85 vs. Cleveland, 9/2/84 vs.
		Raiders, 11/11/84 vs. Kansas City)
lighes	st Punti	ng Average
areer	13.6	Greg Montgomery (1988-93)
Min.	42.3	Jim Norton (1960-68)
00 pur		
cason	46.9	Greg Montgomery (1992)
	45.0	Greg Montgomery (1993)
	45.0	Greg Montgomery (1990)
	11.2	Jim Norton (1965)
iame	59.2	Greg Montgomery (12/27/92 vs. Buffalo)
onges	st Punts	
	79	Jim Norton (11/22/64 vs. Kansas City)
	27	Greg Montgomery (9/19/93 vs. San Diego)
	74	Dan Pastorini (10/24/76 vs. Gincinnati)
ar min	RETU	P AVE:
	Punt Ret	
arcer	155	Billy Johnson (1974-80)
	151	Carl Roaches (1980-84) Willia Decourse (1985-89, 1004)
cason	104	Willie Drewrey (1985-88, 1993) Carl Boaches (1980)
cason	+1	Carl Roaches (1980) Willie Drewrey (1993)
	40	Billy Johnson (1975)
	39	Carl Roaches (1981)
	38	Billy Johnson (1976)
iame	7	Billy Johnson (9/12/76 vs. Tampa Bay)
and.		Willie Drewrey (11/28/86 vs. Indianapolis)
lost Y	ards P	ant Returns
areer	2040	Billy Johnson (1974-80)
	1095	Carl Roaches (1980-84)
	771	Willie Drewrey (1985-88, 1995)
	695	Bobby Jancik (1962-67)
cason	612	Billy Johnson (1975)
	539	Billy Johnson (1977)
iame	127	Billy Johnson (10/5/75 vs. Cincinnati)
	104	Billy Johnson (9/22/74 vs. Cleveland)
lost 1	ouchdo	wns Punt Returns
arcer	5	Billy Johnson (1974-80)
eason	3	Billy Johnson (1975)
iame	1	Eight times, last by Ernest Givins (12/11/94 vs. Seattle)
	verage 1	Punt Returns
Best A:		
arcer larcer	13.2 15.4	Billy Johnson (1974-80) Billy Johnson (1977)

ł,

ł

96 Houston Oilers

Longes	I Punt	Returns
	871	Billy Johnson (10/16/77 vs. Cleveland)
	831	Billy Johnson (11/16/75 vs. Miami)
RICKI	NEE PE	TURNS
		Returns
Career	158	Bobby Jancik (1962-67)
	150	Carl Roaches (1980-84)
	121	Billy Johnson (1974-80)
Season	53	Mel Gray (1995)
	15	Bobby Jancik (1963)
	38	Jerry LeVias (1969)
Game	8	Bobby Jancik (12/8/03 vs. Boston)
		Bobby Jancik (12/22/63 vs. Oakland)
		Return Yards
Career	(185	Bobby Jancik (1962-67)
	3276	Carl Roaches (1980-84)
Concin	2902	Billy Johnson (1974-80) Bobby Jancík (1963)
Season	1183	Mel Gray (1995)
	940	Jerry LeVias (1969)
Game	240	Bobby Jancik (12/22/63 vs. Oakland)
	221	Bobby Jancik (12/8/63 vs. Boston)
Most T		wns Kickoff Returns
Carcer	2	Billy Johnson (1974-80)
		Carl Roaches (1980-84)
Season a	nd 1	12 times, last by Lorenzo White (12/1/88 vs.
Game (sa	ame)	Pittsburgh)
Best Ar		Kickoff Returns
Career	26.5	Bobby Jancik (1962-67)
(Min.	24.0	Billy Johnson (1974-80)
100 Ret.		Carl Roaches (1980-84)
Season	31.3	Ken Hall (1960)
	30.3	Bobby Jancik (1962)
Longes		ff Returns
	104t 103t	Ken Hall (10/23/00 vs. N.Y. Titans) Bob Gresham (9/23/73 vs. Cincinnati)
	970	Carl Roaches (9/18/83 vs. Pittsburgh)
	961	Carl Roaches (10/1/81 vs. Cincinnati)
	951	Willie Tullis (9/6/81 vs. Los Angeles Rams)
	acep1 ntercepi	
Garcer.	45	Jim Norton (1960-68)
Garcer	30	Freddy Glick (1961-66)
		Cris Dishman (1988-95)
	27	Tony Banfield (1960-65)
		W.K. Hicks (1964-69)
	26	Mike Reinfeldt (1976-83)
Season	12	Freddy Glick (1963)
		Mike Reinfeldi (1979)
	10	Miller Farr (1967)
Game	3 -	Six players, last by Marcus Robertson
		(11/21/93 vs. Cleveland)
		tion Returns For Touchdown
Garcer	9	Ken Houston (1967-72)
	5	Miller Farr (1967-69)
Season	1	Ken Houston (1971) Millor Face (12778) and Database
Game	2	Miller Farr (12/7/68 vs. Buffalo) Ken Houston (12/19/71 vs. San Diego)
Most I	atercet	tion Return Yards
Carcer	650	Ken Houston (1967-72)
	592	Jim Norton (1960-68)
	957	W.K. Hicks (1964-69)
Season	204	Miller Farr (1967)
	220	Ken Houston (1971)
	205	Mike Reinfeldt (1979)
Game	128	Miller Farr (10/15/67 vs. N.Y. Jets)
Longes		ception Returns
	98t	Pere Jaquess (9/19/64 vs. Oakland)
		Darryll Lewis (10/22/95 at Chicago)
	100 million (1997)	
	95t 90t	Willie Alexander (10/25/77 vs. Green Bay) Mark Johnston (10/27/63 vs. Kansas City)

96 Houston Oilers

Most C	onsecul	ive Games Intercepting A Pass
	5	Pete Jaquess (1964)
	-4	Freddy Glick (1963)
		Jim Norton (1967)
		Miller Farr (1967)
		Cris Dishman (1991, 1993)
		Bo Orlando (1991)
SACK	S (sinc	e 1970)
Most S	acks	
Career	92.5	Elvin Bethea (1968-83)
	75.5	Ray Childress (1985-95)
	66.0	Jesse Baker (1979-87)
Season	17.0	Elvin Bethea (1973)
	15.5	Jesse Baker (1979)
	15.0	William Fuller (1991)
Game	4.0	Elvin Bethea (10/17/76 at San Diego)
		Jesse Baker (9/16/79 vs. Kansas City)
		William Fuller (11/28/93 vs. Pittsburgh)
COME	INED	YARDS
Most Y	ards	
Career	9292	Earl Campbell (1978-84) 8574 rushing, 718 receiving
	8704	Ernest Givins (1986-94) 7935 receiving, 397 punt ret.,
		345 rushing, 27 kickoff ret.
	7421	Ken Burrough (1971-81) 6907 receiving, 455 kickoff ret.,
		59 rushing
Season	2043	Billy Cannon (1961) 948 rushing, 586 receiving, 70
		punt ret., 439 kickoff ret.
	1981	Earl Campbell (1980) 1934 rushing, 47 receiving
	1867	Lorenzo White (1992) 1226 rushing, 641 receiving
Game	373	Billy Cannon (12/10/61 vs. N.Y. Titans)



96 Houston Oilers

DE Jesse Baker

i

# **TEAM RECORDS**

GAME	S W	0N
Most Co.	nsecu	tive Games Won
	11	(1993)
	10	(1962-63)
Most Ga	mes V	Von, One Season
	12	(1993)
	11	(1962, 1979, 1980, 1991)
Most Co.	nsecu	tive Games Won,
Start (	of Sea	ison
	3	(1991)
Most Ho	me G	ames Won, One Season
		(1988, 1991, 1993)
Most Con	nsecu	tive Home Games Won
	9	(1987-88, 1990-91)
Most Con	asecu	tive Road Games Won
	-5	(1961-62, 1993)
GAME	e vi	ST.
MONE COL		tive Games Lost (1972-73)
		(1982-83)
Marten		(1982-85) ost, One Season
MON GA		(1983, 1994)
Mart Co.		tive Games Lost, Start
of Se		tive Games Losi, Stars
01 30		(1983, 1984)
Mant Co.		tive Home Games Lost
aroar con		(1972-73)
Most Con		tive Road Games Lost
		(1981-84)
		(100204)
OFFI	ENS	Y 2
SCORI		
Most Po		
Season		(1961)
ine and the	424	(1988)
Game	58	
		(10/14/62 vs. N.Y. Titans)
1. Card 1	No.	
0.022	1	A
1000	10.00	6 / I I
10.723	N C	CONTRACTOR OF THE OWNER
12.20	15	
Sector Sector	1.7.	unal l
THE R. L	X7 / A	1821
and the second second	468	
and so the second	088	
	189	
	4836	
1000		1 1 1 1 1 1 1 1 1 1 1 1 1 1 1 1 1 1 1
ACHIE	14	A DECEMBER OF
1	2010	and the second
1 1 1.		
In Case	20	1
1 12	100	
	100	
1		110
1		~
1	20	
1000		- 7.8 million (1)
In the local division of the local divisione	20.0	A CONTRACTOR OF A CONTRACTOR O
Contraction of the local division of the loc	2	NTS -
0	4	0 13

Fewest 1	Points	r,
Season	136	(1982. 9 games)
	199	(1967)
Game	-0	Done 15 times (last, 0-3)
		11/26/89 vs. Kansas City)
Most Po	ints,	Both Teams
Game	101	(12/22/63, Houston 49
		@ Oakland 52)
	88	(9/24/89, @ Houston 41,
		Buffalo 47, OT)
Fewest 1	Points	, Both Teams
Game	6	(12/14/80, Houston 6,
		Pittsburgh ()
Number	· of Ti	es
Games	6	dast 10/3/71. Houston
		13, New Orleans 13)

Largest Margin of Victory Game 55 (9/9/61, Houston 55, Oakland 0) Largest Margin of Defeat Game 54 (12/17/89, Houston 7, @ Cincinnati 61) Smallest Margin of Victory 1 Done six times (last. Game 10-9-88, @ Houston 7 Oakland 6) Smallest Margin of Defeat 1 Done 11 times (last, Game 10/1/95, 0/ Houston 16 Jacksonville 17) Largest Deficit Overcome to Win Game 23 (10/12/78 vs. New England) Most Consecutive Games Scoring 121 (1977-85) (1989-95) 100 (1963-69) Most Touchdowns Season 66 (1961) 8 (10/14/62 vs. N.Y. Titans) Game (12/9/90 vs. Cleveland) Most Touchdowns, Both Teams Game 14 (12/22/63, Houston' on Dakland 7) Fewest Touchdowns 18 (1967) Season Most Touchdowns Rushing Season 26 (1988) 5 (9.18.60 vs. LA. Game (hargers) Fewest Touchdowns Rushing 5 (1982, 9 games) Season 6 (1976) Game 0 (Done many times, last, 12/10/95, vs. Detroit) Most Touchdowns Passing 48 (1961) Season 37 (1990) -(11/19/61 vs. N.Y. Titans) Game (10/14/62 vs. N.Y. Titans) Most Touchdowns Passing, Both Teams 11 (12/22/63, Houston 5, Game ( Oakland 6) Fewest Touchdowns Passing 10 (1972) Season Game 0 (Done many times, last. 10/29/95, vs. Tampa Bay) Most Points after Touchdowns 65 (1961) Season (10/14/62 vs. N.Y. Titany) Game 8 (11.5/61 vs. Denver) (11/19/61 vs. N.Y. Titans) (12/22/63 vs. Oakland) (12/9/90 vs. Cleveland) Most Points after Touchdowns, Both Teams (12/22/05, Houston 7; Game 14 10 Oakland 7) Most Field Goals Season 29 (1993) 27 (1995) 26 (1987) Game 5 (9/28/69 vs. Miami) Most Field Goals, Both Teams Game (10/10/71, Houston 2, (a Washington 5) (10/25/87, 67 Houston 3, Atlanta D (11/10/91, @ Houston 4. Dallas 3, OT) (11/22/92, Houston 3, (it Miami 4) (9/19/93, Houston L. (i) San Diego 6)

(11.6.94, @ Houston 5. Pittsburgh 4)

96 Houston Oilers

)

	1106	(1971)
Game	19	(11.1.63 vs. Boston)
		(12/12/65 vs. San Diego)
Most R	ushing	Attempts
Scason	616	(1979)
	605	(1978)
Game	56	(9/28/75 vs. N.Y Giants)
	55	(9.9/61 vs. Oakland)
Fewest	Rushi	ng Attempts
Season	225	(1982, 9 games)
	324	(1965)
Game	7	(12/8/85 vs. N.Y. Grants)
	1.25	(10/24/76 vs. Cincinnati)



sugnesi	Avera	ige Gain
Season	1.6	(1980, 1992)
PASS	ING	
Most Ya	rds G	ained Passing
Season		
Game	527	
	Vards	Gained Passing
Season		(1967)
Game		(10/23/77 vs. Pittsburgh)
		Ittempted
Season		(1991)
Game		(11/1/64 vs. Buffalo, 37
chunc		completed)
		(11/7/65 vs. Oakland, 27
		completed)
Frenert		Attempted
Season		(1982, 9 games).
(ALARAM)		(1967)
Game		(10/4/81 vs. Cincinnati)
		Ittempted, Both Teams
Game		(12/2/62, Houston 11 vs.
chance	~	Denver 53)
Most Pa	isses (	Completed
Season		(1991)
Game	- 11	(11/10/91 vs. Dallas, OT)
Fewest :	Passes	Completed
Season	114	(1967)
Game	1	(10/4/81 vs. Cincinnati)
Fewest	Passes	Had Intercepted
Season	15	(1984, 1990)
	16	(1989)
Most Pa	isses 1	Had Intercepted
Season	98	(1962)
Game	6	Done six times (last.
		11/30/86 vs. Cleveland)
Fewest	Times	Sacked
Season	11	(1962)
	14	(1961)
Most Ti	mes Si	acked
Season	.65	(1994)
	58	(1985)
	- 19	(1983, 1984)
Game	12	

96 Houston Oilers

1		
Mart Ti		acked, Both Teams
		(9/29/85, @ Houston 12,
traine	14	
		Dallas 2)
and the second	TRALE!	
PUNI		
Most P		Cardina and
Season		(1999)
		(1979)
Game	ii.	(12/11/76 vs. Patisburgh)
		(11/6/94 vs. Pittsburgh) (12/3/95 @ Pittsburgh)
Fewest	Dante	(12.3.93 @ Patisourgo)
Season		(1990)
Game	- 0	(9.9/62 vs. Buitalo)
Danie		(11.5/89 vs. Detroit)
		(10/14/90 vs. Cincinnati)
		(11/26/90 vs. Buffalo)
		(10/27/91 vs. Cincimati)
Highest	Punt	ing Average
Season		(1993)
	45.2	(1992)
Game	59.2	(12/27/92 vs. Buffalo)
PUNT	RET	URNS
Most P		
Season		(1968)
Game		(9/12/76 vs. Tampa Bay)
Most Ya	rds	
Season	620	(1975)
Most To		
Season		(1975)
Game		Done eight times (las).
		12/11/94 vs. Seattle)
		Returns
		(1960)
Fewest	Yards	Contraction of the Contraction
Season	104	(1982, 9 games) (1961)
Highes		(1977)
Season	17 1	(1977)
NICH	OFF	RETURNS
		Returns
Game		(12/22/63 vs. Oakland)
- Complete		(12/17/89 vs.Cincinnati)
		The stress recently in the
<b>Manual</b>	- 100	THE NUMBER OF LOT
Distant of	Late	
1.70	100	
1 12	ML Y	
1. 34	12	
11.	100	
5.61	200	25
07	-	
	100	The second s
V	100	Statement of the local division of the local
1		X
	6	
$\mathcal{D}$	51	Laboration of the local division of the laboration of the laboration of the laboration of the laboration of the
117	20	
2	370	
1. 20		
1 8	5	
1.15		
100		
1 hours	100	
10083	10	and the fail with
100 B	10-	1 1 1 1 1 1 1 1 1 1 1 1 1 1 1 1 1 1 1
Most Ya	irds	
Season		(1981)
Most To		wns
Season	2	(1960, 1981, 1983)
Game	1	Done 12 times (last,
		125088 vs. Pittsburgh)
Fewest		ff Returns
Season		(1993)
	43	(1961)
Fewest		
Season		(1993)
	1155	(1991)

#### Highest Average 25.9 (1962) Season PENALTIES Most Penalties 148 (1989) 16 (11.26/89 vs. Kansas City) Scusori Game Most Penalty Yards Season 1150 (1985, 1988) Game 188 (10.6/85 vs Denver) Fewest Penalties 52 (1982, 9 games) 58 (1965) Scason 58 (1965) 10 (3 times, last 11/1/64 Game vs. Buffalo) Fewest Penalty Yards Season 424 (1982) FUMBLES Most Fumbles 119941 Season 42 11 (1985) 8 (129.73 vs. Pittsburgh) Game Most Fumbles Lost Season 25 (1994) 24 (1963) 5 (12.9/73.vs. Pittsburgh) Game (12/2/91 vs. Philadelphia) Fewest Fumbles 14 (1982, 9 games) 17 (1962) Season Fewest Fumbles Lost Season 7 (1968) Most Opponents' Fumbles Recovered (1977) Season 28 Game (10/12/69 vs. Kansas 7 City) Fewest Opponents' Fumbles Recovered Season 8 (1964, 1970) DEFENSE SCORING Fewest Points Allowed 199 (1967) 226 (1975) Season 0 13 shutouts (last, 24-0 Game 1/2/94 vs. N.Y. Jets) Most Points Allowed Most 160 (1985) 147 (1975) 61 (12/17/72 vs. Cinc)nnati) (12/17/89 vs. Cincinnati) Game Touchdowns Allowed-Season

 Touchdowns Allowed-Senson

 Fewest
 18 (1967)

 Most
 53 (1983)

 Touchdowns Allowed Rushing-Season

 Fewest
 6 (1960, 1992)

 Most
 27 (1984)

 Touchdowns Allowed Passing-Season

 Fewest
 10 (1967)

 Most
 35 (1966)

SHUTOUTS Most Shutouts Season 2 (1966, 1977, 1995) Most Shutouts Against Season 2 (1972, 1985)

 
 FIRST DOWNS

 First Doirns Allowed-Season

 Fewest 185 (1960)

 Maxt 356 (1985)

 First Doirns Allowed Rushing-Season

 Fewest 67 (1982)

 Most 147 (1972)

 First Doirns Allowed Passing-Season

 Fewest 89 (1976)

 Most 184 (1993)

 First Doirns Allowed Passing-Season

 Fewest 89 (1976)

 Most 184 (1993)

 First Doirns Allowed By Penalty-Season

 Fewest 13 (1968, 1969)

 Most 48 (1985)

96 Houston Oilers

#### YARDS

Parment		rds Allowed
Season		(1968)
Game		(9.3.66 vs. Denver)
Most N	et Yard	ls Allowed
Season	6155	(1985)
Game	588	(12/22/63 vs. Oakland)
Fewest	Total I	Plays
Season	610	(1982, 9 games)
	-840	(1970)
Game	36	(9.5.66 vs. Denver)
Most Ti	otal PL	ays
Season	1091	(1985)
Game	85	(10.3/76 vs. New Orleans
		(10 7 79 ys. St. Louis)
		(1130.86 vs. Clev. OT)

#### RUSHING

Fewest	Yards .	Allowed Rushing
Season	1027	(1960)
Game	-14	(11/25/60 vs. Boston)
	5	(12/7/75 vs. San Fran.)
Most Y	ard All	owed Rushing
Season	2814	(1985)
Game	398	(10/1 61 vs. Dal. Texans)
	302	(10/24/65 vs. Kansas City)
Fewest	Rushi	ng Attempts
Seasont	298	(1982, 9 games)
	362	(1962)
Game	11	(10.1/89 vs. Miami)
Most B	ushing	g Attempts
Season	596	(1984)
Game	50	(10/1.61 vs. Dal. Texans)

#### PASSING

Fewent	Yards .	Allowed Passing
Season	1671	(1968)
Game	-52	(10/31/71 vs. Cincinnati)
	-16	(11/6/77 vs. Chicago)
Most Ve	rds Al	lowed Passing
Season	3784	(1960)
Game	-107	(12/22/63 vs. Oakland)
	105	(10/11/64 vs. Bulfalo)
Fewest	Passes	Attempted
Season	284	(1982, 9 games)
	424	(1972)
Game	12	(10/6/68 vs. Miami)
		(11/15/81 vs. Kansas City)
		(10/2/85 vs. Pittsburgh)
Most P	asses A	Ittempted
Season	582	(1993)
Game	57	(12/19/93 vs. Pittsburgh)
Fewest	Passes	Completed
Season	158	(1968)
Game	2	(9.3.66 vs. Denver)
Most P	asses (	Completed
Season	310	(1991)
Game	15	(12/20/6) vs. Denver)

#### PUNTING

Most Pu	nts F	orced
Scason	-96	(1976)
Game	11	(9/11/60 vs. Oakland)
		(12.7.68 vs. Bullalo)
		(9.12.76 vs. Tampa Bay)
		(1) 6 - vs. Chicago)
		(11.6.99 vs. Pittsburgh)
Fewest F	unts	Forced
Season	48.	(1982, 9 games)
	50	(1964, 1989)
Game	.0	(11.12.78 vs. New
		England)
		(11.5.95 in Cleveland)
Lowest I	Punti	ng Average Allowed
Season	37.1	(1960)

### INTERCEPTIONS

Most I	ntercep	lions
Season	-56	(1963)
	35	(1962)
Game	0	(6 times, last 12.5.93 vs. Atlanta)
Fewest	Interc	eptions
Season	3	(1982, 9 games)

0 (1972) '96 Houston Oilers

#### Most Interception Return Yards Season 676 (1962) Game 245 (10/15/67 vs. N/Y Jets) Most Touchdowns by Interception 7 (1967) 5 (12/19/71 vs. San Diego) Season Game Most Passes Intercepted, Both Teams Game 13 (12/2/62, @ Houston 5, Denver 8) SACKS

### Most

1051 34	CRS		
season	52	(1993)	
	51	(1979)	
Game	-9	(10/14/62 vs	NY Titansi
		(10.5171 vs.	Cincinnati)



Fewest Sacks 21 (1965) Season

PUNT RETURNS Fewest Punt Returns Allowed Season 20 (1961) 23 (1990) Most Punt Returns Allowed 64 (1979) 60 (1976, 1984) Season Fewest Yards Allowed Scason 186 (1990) 191 (1989) Most Yards Allowed Season 748 (1979) 068 (1976) Most Touchdowns Allowed 2 (1962, 1965) Season Lowest Average Allowed Season 5.3 (1969) Highest Average Allowed Season 15.6 (1961) KICKOFF RETURNS Fewest Kickoff Returns Allowed 26 (1982, 9 games) 32 (1970, 1986) Season Most Kickoff Returns Allowed 78 (1995) 71 (1990) Season Fewest Yards Allowed Season 564 (1982, 9 games) 695 (1986) Most Yards Allowed Season 1481 (1961) 1467 (1995) (1995) Most Touchdowns Allowed Season 2 (1906) Lowest Average Allowed Season 15.7 (1992)

Highest Average Allowed Season 24.9 (1985)

R	EGULAR SEASON	
YEARS	HEAD COACH	W-L-1
1960-61 (a)	Lou Rymkus	11-7-1
1961, 1966-70 (b)	Wally Lemm	37-38-4
1962-63	Frank "Pop" Ivy	17-11-0
1964	Sammy Baugh	4-10-0
1965	Hugh "Bones" Taylor	4-10-0
1971	Ed Flughes	4-9-1
1972-73 (c)	Bill Peterson	1-18-0
1973-74 (d)	Sid Gillman	8-20-0
1975-80	O.A. "Bum" Phillips	55-35-0
1981-83 (c)	Ed Biles	8-23-0
1983 (f)	Chuck Studley	2-8-0
1984-85 (g)	Hugh Campbell	8-22-0
1985-89 (h)	Jerry Glanville	33-32-0
1990-94 (i)	Jack Pardee	43-31-0
1994-95 (j)	Jeff Fisher	8-14-0
<ul> <li>(a) First five games of '61</li> <li>(b) Final nine games of '61</li> <li>(c) First five games of '73</li> <li>(d) Final nine games of '73</li> <li>(e) First six games of '83</li> </ul>	<ul> <li>(f) Final ten games of '83</li> <li>(g) First 14 games of '85</li> <li>(h) Final two games of '85</li> <li>(i) First ten games of '94</li> <li>(j) Final six games of '94</li> </ul>	
	POST-SEASON	
YEARS	HEAD COACH	W-L
1960	Lou Rymkus	1-0
1961, 1967, 1969	Wally Lemm	1-2
1962	Frank "Pop" Ivy	0-1
1978-80	O.A. "Bum" Phillips	4-3
1987-89	Jerry Glanville	2-3
1990-93	Jack Pardee	1-4

OPPONENT INDIVIDUAL RECORDS

(All records are single game performances)

#### SCORING

#### Most Total Points

- 24 Art Powell (12/22/63, Oakland)
- 19 (Jorst Muhlmann (12/17/72, Cincinnati)
- 18 11 times, last by Carl Pickens (11/13/94, Cincinnati) Pouchdownes

### Most Touchdowns

- 4 Art Powell (12/22/63, Oakland)
  - Bob Hayes (12/20/70, Dallas)
- 3 8 times, last by Carl Pickens (11/13/94, Cincinnati)

### Most Field Goals

- 6 Tom Dempsey (11/12/72, Philadelphia)
- John Carney (9/19/93, San Diego)
- 5 Jim Breech (11/1/87, Cincinnati)
  - Steve Christie (9/18/94, Buffalo)
- 4 11 times, last by Kevin Butler (10/22/95, Chicago)

### Most Field Goal Attempts

- 7 Tom Dempsey (11/12/72, Philadelphia)
  - Roy Gerela (12/9/73, Pittsburgh) Jim Breech (11/1/87, Cincinnati)
  - John Carney (9/19/93, San Diego)

### Longest Field Goal

- 56 Jason Elam (11/26/95, Denver)
- 55 Chris Bahr (9/23/79, Cincinnati)
  - Matt Stover (11/17/91, Cleveland)

96 Houston Oilers

54	Jan Stenerud (9/9/67, Kansas City)
	Gary Anderson (12/8/91, Pittsburgh)
	Matt Bahr (12/16/91, N.Y Giants)

#### Most PATs

Cotton Davidson (12/22/63, Oakland) Horst Muhlmann (12/17/72, Cincinnati) Jim Breech (12/17/89, Cincinnati)

#### Most PAT Attempts

Cotton Davidson (12/22/63, Oakland) Horst Mublmann (12/17/72, Cincimati) Jim Breech (12/17/89, Cincinnati)

#### RUSHING

### Most Yards

- 215 Eric Dickerson (12/9/84, L.A. Rams)
- 201 James Brooks (12/23/90, Cincinnati)
- 193 Joe Delaney (11/15/81, Kansas Gity)

#### Most Attempts

- 34 Rodney Hampton (11/21/94, N.Y. Giants)
- 32 Greg Pruitt (12/3/81, Cleveland)
- Tony Collins (11/28/82, New England) 31 Mail Spell (10/17/64, N.Y. Jets)
- 31 Matt Snell (10/17/64, N.Y. Jets) Ouis Armstrong (12/8/74, Denver)
- Barry Foster (11/1/92, Pittsburgh)

#### Most Touchdowns Rushing

3 "times, last by Marshall Faulk (9/4/94, Indianapolis) Longest Rushing Plays

- 90t Wilbert Montgomery (12/19/82, Philadelphia)
  - 80t Wray Carlton (12/5/65, Buffalo)
    - 79 Bill Mathis (11/21/65, N.Y. Jets)

#### PASSING

÷

#### Most Yards

- 407 Tom Flores (12/22/63, Oakland)
- 389 Jim McMahon (9/17/89, San Diego)
- 387 Boomer Esiason (11/1/87, Cincinnati)

#### Most Attempts

- 54 Eric Zeier (11/5/95, Cleveland)
- 53 Mickey Slaughter (12/20/64, Denver)
  - Tommy Kramer (12/20/80, Minnesota)
  - Brian Sipe (9/13/81, Cleveland)
- 52 4 times, last by Bobby Hebert (12/5/95, Atlanta)

#### Most Passes Completed

- 34 Mickey Slaughter (12/20/64, Denver)
- 30 4 times, last by Bobby Hebert (12/5/93, Atlanta)

#### Most Touchdowns

- 6 Tom Flores (12/22/03, Oakland)
- 5 Joe Namath (9/18/66, N.Y. Jets)
  - Craig Morton (12/20/70, Dallas)
  - Jim Kelly (9/24/89, Buffalo)
- 4 6 times, last by Jeff Blake (11/13/94, Cincinnati)

#### Most Passes Had Intercepted

- 6 Joe Namath (10/15/67, N.Y. Jets)
  - Bobby Hebert (12/5/93, Atlanta)
  - 5 Rick Norton (11/23/69, Miami)
- j times, last by Tommy Kramer (12/20/80, Minnesota)
   Longest Passing Plays
  - 94t Jack Kemp to Glenn Bass (10/11/64, Buffalo)
  - 90t John McCormick to Bob Scarpitto (10/17/65, Denver)
  - 871 Bobby Douglas to George Farmer (9/4/71, Chicago)

#### RECEIVING

#### Most Receptions

- 12 Cris Carter (10/8/95, Minnesota)
- 11 Don Maynard (10/9/60, N.Y. Titans)
  - Robert Scarpitto (12/20/64, Denver)
    - Carl Pickens (11/15/94, Cincinnati)
- 10 16 times, last by Jerry Rice (12/25/93, San Francisco)

#### Most Yards Receiving

- 247 Art Powell (12/22/63, Oakland)
- 212 Don Maynard (10/20/69, N.Y. Jets)
- 210 Bake Turner (10/10/63, N.Y. Jets)

#### Most Touchdowns Receiving

4 Art Powell (12/22/63, Oakland)

96 Houston Oiler 301

Bob Hayes (12/20/70, Dallas)

4 times, last by Carl Pickens (11/13/94, Cincinnati)

#### PUNTING Most Punts

- 11 Wayne Crow (9/11/60, Oakland) Bob Parsons (11/6/77, Chicago) Mark Royals (11/6/94, Pittsburgh)
- 10 3 times, last by Johnny Evans (11/5/78, Cleveland)

#### Most Yards

- 476 Bob Parsons (11/6/77, Chicago)
- 432 Mark Royals (11/6/9), Pittsburgh)
- Johnny Evans (11/5/78, Cleveland) 407

### Highest Average (5 punts minimum)

- 55.1 Paul Maguire (9/21/69, Buffalo) 53.8
- Lee Johnson (10/27/91, Cincinnati)
- 51.4 Rick Tuten (11,7.93, Seattle)

### Longest Punts

- 78 Paul Maguire (9/21/69, Buffalo)
  - Mary Bateman (9/19/76, Buffalo)
- 72 Ray Guy (12/2/73, Oakland)

### PUNT RETURNS

#### Most Returns

- Mike Fuller (12/17/78, San Diego)
- Ron Fellows (12/13/82, Dallas)
- Eric Metcalf (11/8/92, Cleveland)
- Ġ 4 times, last by Rick Upchurch (12/4/77, Denver)

#### Most Yards

- Bill Baird (10/10/65, N.Y. Jets) 93
- 87 Eric Metcalf (11/8/92, Cleveland)
- 85 Jon Staggers (11/19/72, Green Bay)

#### Longest Returns

- 93t Bill Baird (11/10/63, N.Y. Jets)
- 851 Jon Staggers (11/19/72, Green Bay)
- Keith Moody (10/15/78, Buffalo) 821
  - Corey Sawyer (9/25/94, Cincinnati)

#### Most Touchdowns T

6 times, last by Andre Hastings (9/10/95, Pittsburgh)

#### KICKOFF RETURNS

#### Most Returns

- ĸ Brian Baschnagel (11/0/77, Chicago) Bo Roberson (12/22/63, Oakland)
  - Glyn Milburn (11/26/95, Denver)

  - David Dunn (9/24/95, Cincinnati)
- 9 times, last by David Palmer (10/8/95, Minnesota) 6

#### Most Yards

- 185 Brian Baschnagel (11/6/77, Chicago)
- 178 Glyn Milburn (11/26/95, Denver)
- Eric Metcalf (12/9/90, Cleveland) 165

#### Longest Returns

- Eric Metcalf (12/9/90, Cleveland) 1011
- 100t Art Baker (9/9/62, Buffalo)
  - Goldie Sellers (10/2/66, Denver)
- 970 Marc Logan (10/1/89, Miami)

#### Most Touchdowns

1 6 times, last by Eric Metcalf (12/9/90, Cleveland)

#### INTERCEPTIONS

#### Most Interceptions

- 4 Bobby Hunt (10/4/64, Kansas City)
- 4 5 times, last by Stevon Moore (9/17/95, Cleveland)

#### Most Interception Return Yards

- 177 Charlie McNeil (9/24/61, San Diego)
- 108 Bobby Hunt (10/4/64; Kansas City)

#### Longest Interception Returns

- 98t Bob Suci (11/L63, Boston)
- 011 Booker Edgerson (11/1/64, Buffalo)
- 86t Glen Edwards (9/30/73, Pittsburgh)

#### Most Interception Returns for Touchdowns

- Lomar Parrish (12/17/72, Cancinnati) 2
- Ъ. 21 times, last by Carnell Lake (9/10/95, Pittsburgh).

96 Houston Oilers

# PLAYOFF INDIVIDUAL RECORDS

(All records are single game performances)

econo	1.17	
SCORE	tal Points	
	18	Ernest Givins (8 TDs receiving)
Career	35	Toni Fritsch (11 PAT, 8 FG)
	33	Tony Zendejas (9 PAT, 8 FG)
	27	Al Del Greco (12 PAT, 5 FG)
Game	12	Mike Barber (12/31/78 vs. New England)
Game	1	Allen Pinkett (12/24/88 vs. Cleveland)
		Ernest Givins (12/21/89 vs. Pittsburgh)
		Ernest Givins (1/2/91/09/vs. (Insourgh)
		Ernest Givins (12/29/91 vs. N.Y. Jets)
		Haywood Jeffires (1/3/93 vs. Buffalo)
Most To	uchdown	
Gareer	8	Ernest Givins (all receiving)
Gareer	4	Earl Campbell (all rushing)
	3	Haywood Jeffires (all receiving)
1 Same	2	Mike Barber (12/31/78 vs. New England)
Game	-	Allen Pinkett (12/24/88 vs. Cleveland)
		Ernest Givins (12/51/89 vs. Pittsburgh)
		Ernest Givins (1/6/91 vs. Cincinnati)
		Haywood Jeffires (1/3/93 vs. Buffalo)
	eld Goals 8	Were Partnersh
Career	0	Toni Fritsch Tony Zendejas
	5	Al Del Greco
		George Blanda
a linear	5	Tony Zendejas (13/88 vs. Seattle, 12/31/89 vs.
Game	3	Pittsburgh)
		Toni Fritsch (12/23/79 vs. Denver, 1/6/80 vs.
	2	
		Pittsburgh)
	eld Goal	Al Del Greco (1/16/94 vs. Kansas City)
Carcer	14	Toni Eritsch
Career	1.4	Tony Zendejas
	-	Al Del Greco
	1.1	George Blanda
Game	5	Tony Zendejas (1/3/88 vs. Seattle)
Channe	4	Tony Zendejas (12/31/89 vs. Pittsburgh)
	3	Tony Zendejas (1/1/89 vs. Buffalo)
Mast Fr	dra Point	
Career.	12	Al Del Greco
and an	11	Toni Frusch
	9	Tony Zendejas
Game	5	Al Del Greco (1/3/95 vs. Buffalo)
A MILLION		Toni Fritsch (12/31/78 vs. New England)
	4	George Blanda (1/1/61 vs. Los Angeles)
		Tony Zendejas (12/2)/88 vs. Cleveland)
		Al Del Greco (1/1/92 vs. Denver)
RUSH	ING	
Most Y	ards Rusl	bing
Career	420	Earl Campbell
	264	Lorenzo White
	213	Allen Pinkett
Game	118	Earl Campbell (12/24/78 vs. Miami)
	-91	Earl Gampbell (12/28/80 vs. Oakland)
	84	Earl Campbell (12/31/78 vs. New England)
Most R	usbing Al	
Career	135	Earl Campbell (6 games)
	7.6	Lorenzo White (7 games)
	53	Tim Wilson (6 games)
Game	27	Earl Campbell (12/31/78 vs. New England)
		Earl Campbell (12/28/80 vs. Oakland)
	26	Earl Gampbell (12/24/78 vs. Miami)
Most To	ouchdown	
Career	4	Earl Campbell
	.2	Mike Rozier
		Jania Sala

96 Houston Ollers

	D	Five players (Charles Tolar, Boobie Clark, Allen
		Pinkett, Lorenzo White, Gary Brown)
Game	1	11 different times
Best Av.	erage 15	Allen Pinkett
Latter	3.5	Lorenzo White
	3.3	Tim Wilson
Game	4.4	Earl Campbell (12/51/78 vs. New England, 27-118)
(15 or	3.9	Lorenzo White (13/95 vs. Buffalo, 19-75)
more att.		Rob Carpenter (12/29/79 vs. San Diego, 18-67)
Longest	Plays 35	Total and the second se
	31	Earl Campbell (12/31/78 vs. New England) Alonzo Highsmith (1/1/89 vs. Buffalo)
	27	Allen Pinkett (12/24/88 vs. (Jeveland)
		the second second the the tention
PASSI		
Most Ya		Card Control of Contro
Career	2578	Warren Moon
	722	Dan Pastorini George Blanda
Game	371	Warren Moon (1/5/93 vs. Buffalo)
	325	Warren Moon (1/4/92 vs. Denver)
	315	Warren Moon (12/51/89 vs. Pittsburgh)
	306	Dan Pastorini (12/24/78 vs. Miami)
		Warren Moon (1/16/94 vs. Kansas City)
Most Att Career	351	Warmen Marine (0)
Career	117	Warren Moon (9 games) George Blanda (3 games)
	116	Dan Pastorini (5 games)
Game	50	Warren Moon (1/3/93 vs. Buffalo)
	18	Warren Moon (12/31/89 vs. Pittsburgh)
	16	George Blanda (12/23/62 vs. Dallas)
	0000	Pete Beathard (12/21/69 vs. Oakland)
	mpletion	
Career	230	Warren Moon (9 games)
	57	Dan Pastorini (5 games) George Blanda (3 games)
Game	36	Warren Moon (1/3/93 vs. Buffalo)
	32	Warren Moon (1/16/94 vs. Kansas City)
	29	Warren Moon (12/31/89 vs. Pittsburgh)
	uchdown	
Career	15	Warren Moon
	5	George Blanda Dan Pastorini
Game	4	Warren Moon (1/3/93 vs. Buffilo)
	3	George Blanda (1/1/61 vs. Los Angeles)
		Dan Pastorini (12/31/78 vs. New England)
		Warren Moon (1/4/92 vs. Denver),
	2	Warren Moon (12/31/89 vs. Pittsburgh)
		Cody Carlson (1/6/91 vs. Cincinnati)
Mart Da		Warren Moon (12/29/91 vs. N.Y. Jets)
Most Pa.	i2	Intercepted Warren Moon
Caller	10	George Blanda
	8	Dan Pastorini
Game	5	George Blanda (12/24/61 vs. San Diego)
		George Blanda (12/23/62 vs. Dallas)
		Dan Pastorini (1/7/79 vs. Pittsburgh)
Longest	Passing	
	88t 71t	George Blanda to Billy Cannon (1/1/61 vs. Los Angeles Dan Pastoria) in Fem Bureauch (12/21/72) - N
	-m.	Dan Pastorini to Ken Burrough (12/31/78 vs. New England)
	55	Dan Pastorini to Mike Barber (12/24/78 vs. Miami)
Highest	Passing	Percentage
Career 6		Warren Moon
	1.2%	Dan Pastorini
	8.7%	George Blanda
	0.0% 5.0%	Dan Pastorini (12/31/78 vs. New England, 12-15) Warren Moon (1/4/92 vs. Downer, 27-36)
	1.4%	Warren Moon (1/4/92 vs. Denver, 27-36) Warren Moon (1/16/94 vs. Kansas City, 32-13)
2	2.0%	Warren Moon (1/3/93 vs. Buffalo, 36-50)
		and the second second second second
7. RECEIV		
7. RECEIV Most Rec	eptions	Warden
7. RECEIV		Ernest Givins.
7. RECEIV Most Rec	eptions	Ernest Givins. '96 Houston Otlers

		Contraction of the second s
	41	Haywood Jeffires
	38	Drew Hill
Game	11	Ernest Givins (12/31/89 vs. Pittsburgh)
	9	Drew Hill (12/29/91 vs. N.Y. Jets)
		Ernest Givins (1/3/93 vs. Buffalo)
		Haywood Jeffires (1/16/94 vs. Kansas City)
	8	Haywood Jefftres (1/3/93 vs. Buffalo)
		Webster Shughter (1/3/93 vs. Buffalo)
Most Ya	ede	Curtis Duncan (1/3/93 vs. Buffalo)
Carcer	774	Ernest Givins
Saucer	513	Drew Hill
	1.440	Haywood Jeffires
	309	Mike Barber
Game	136	Ernest Givins (12/31/89 vs. Pinsburgh)
	117	Ernest Givins (1/5/93 vs. Buffalo)
	112	Mike Barber (12/24/78 vs. Miami)
	111	Ernest Givins (1/4/92 vs. Denver)
Most To	uchdown	8
Career	8	Ernest Givins
	3	Haywood Jeffires
	2	Mike Barber
		Billy Cannon
100	2	Curtis Duncan
Game	2	Mike Barber (12/31/78 vs. New England)
		Ernest Givins (12/31/89 vs. Pittsburgh)
		Ernest Givins (1/6/91 vs. Cincinnati)
		Ernest Givins (12/29/91 vs. N.Y. Jets) Huewood leffices (1/3/95 vs. Buffile)
Longert	Receptio	Haywood Jeffires (1/3/93 vs. Buffalu)
Longest	SSt	Billy Cannon (1/1/61 vs. Los Angeles)
	711	Ken Burrough (12/24/78 vs. Miami)
	55	Mike Barber (12/31/78 vs. New England)
Rest Ave	rage Per	
Carcer	22.1	Mike Barber (14-309)
(1-1 or	13.5	Drew Hill (38-513)
more rec.		Ernest Givins (60-774)
	12.5	Haywood Jeffires (41-513)
Game	18.6	Drew Hill (1/10/88 vs. Denver, 5-95)
(5 or	18.5	Ernest Givins (1/4/92 vs. Denver, 6-111)
more rec	.)17.2	Ken Burrough (12/24/78 vs. Miami, 6-105)
warmen and	aller .	
PUNTI		
Most Pu		CDR Bandon (6 minutes)
Career	31	Cliff Parsley (6 games)
	18	Greg Montgomery (8 games) Jim Norton (3 games)
Game	11	Jim Norton (12/31/67 vs. Oakland)
Crame		Ode Burrell (12/21/69 vs. Oakland)
	6	Cliff Parsley (12/31/78 vs. N.E., 12/29/79, vs. S.D.)
		Greg Montgomery (16/91 vs. Cincinnati)
Most Ya	rds Pun	
Career		Chiff Parsley
	1199	Greg Montgomery
	707	Jim Norton
Game	465	Ode Burrell (12/21/69 vs. Oakland)
	423	Jim Norton (12/31/67 vs. Oakland)
	256	Greg Montgomery (1/6/91 vs. Cincinnati)
Best Ave		Manufacture and and
Career (5		Greg Montgomery (27-1149)
or more		Ode Burrell (11-105)
punts)		Jeff Gossett (6-239)
Game (5		Greg Montgomery (5-243, 1/16/94 vs. Kansas City
or more		Greg Montgomery (5-225, 1/1/89 vs. Buffalo)
punts)		Cliff Parsley (5-220, 12/24/78 vs. Miami)
Longest	Punts 59	Greg Montgomery (1/16/94 vs. Kansas City)
	57	Ode Burrell (12/21/69 vs. Oakland)
	10	Jeff Gossett (1/10/88 vs. Denver)
PUNT	RETURN	V.S
Most Pi	ant Retur	ns
Career	9	Richard Ellender (3 games)
	5	Robert Woods (2 games)
		Kenny Johnson (3 games)
		The second s
		96 Houston Oilers

Game	5	Richard Ellender (42 yds., 12/23-79 vs. Denver)
	4	Kenny Johnson (27 yds., 1/3/88 vs. Seattle)
	5	Richard Ellender (8 yds., 1/6/80 vs. Pittsburgh)
Most Ya	rds	
Career	75	Richard Ellender
	.27	Kenny Johnson
		Bobby Gordon
Game	-12	Richard Ellender (12/23/79 vs. Denver)
	37	Kenny Johnson (1/3/88 vs. Seattle)
		Bobby Gordon (1/1/61 vs. Los Angeles)
Most To:	uchdow	
	None	
Best Ave	rage	
Career	8.3	Richard Ellender (9-75)
(5 or	5.4	Kenny Johnson (5-27)
more ret.	3.6	Robert Woods (5-18)
Game	8.5	Richard Ellender (5-42, 12/23/79 vs. Denver)
(3 or	6.8	Kenny Johnson (4-27, 1/3/88 vs. Scattle)
more ret .	) 5.7	Robert Woods (3-11, 12/24/78 vs. Miami)
Longest		
	27	Bobby Gordon (1.1.61 vs. Los Angeles)
	25	Richard Ellender (12/29/79 vs. San Diego)
	19	Gerald McNeil (1/6/91 vs. Cincinnati)
KICKO	FF RET	URNS
Most Kie	choff Re	sturns
Career	13	Allen Pinkett (8 games)
	.9	Bobby Jancik (5 games)
	~	Lorenzo White (6 games)
Game	5	Bobby Jancik (12/23/62 vs. Dallas)
	4	Five players
Most Ya	rds	
Career	239	Bobby Jaucik
	221	Allen Pinkett
	108	Lorenzo White
Game	100	Bobby Jancik (12/31/67 vs. Oakland)
	87	Zeke Moore (12/31/67 vs. Oakland)
	81	Billy Cannon (1/1/61 vs. Los Angeles)
Most To:	uchdow	115
1	None	
Longest	Kickoff	Returns
	48	Bobby Jancik (12/23/62 vs. Dallas)
	42	Billy Cannon (1/1/61 ys. Los Angeles)
	40	Robert Woods ( 12/24/78 vs. Miami)
Best Ave	rage	
Career	26.6	Bobby Jancik
(5 or	20.8	Robert Woods
more ret.)	17.0	Allen Pinkett
Game	29.0	Zeke Moore (3-87, 12/51/67 vs. Oakland)
(3 or	27.8	Bobby Jancik (5-139, 12/25/62 vs. Dallas)
more ret.)	27.0	Billy Cannon (5-81, 1/1/61 vs. Los Angeles)
		Contraction of the second second second second
INTERO	EPTIO	NS
Most Int.	erceptio	ns
Career	5	Vernon Perry
	1	Mike Reinfeldt
	3	Bubba McDowell
Game	1	Vernon Perry (12/29/79 vs. San Diego, NFI, record
	2	Bubba McDowell (12/29/91 vs. N.Y. Jets)
		Mike Reinfeldt (12/31/78 vs. New England)
	1	29 players
Most Ret		
Career	90	Bubba McDowell
	-5	Vernon Perry
	35	Mike Reinfeldt
Same.	75	Vernon Perry (1.6.80 vs. Pittsburgh)
	58	Bubba McDowell (1/5/93 vs. Buffalo)
	32	Bubba McDowell (12/29/92 vs. N.Y. Jers)
		Returns
Career	1	Vernon Perry (75 yds., U6/80 vs. Pittsburgh)
		Bubba McDowell (58 yds., 1/3/93 vs. Buffalo)
Longest 1		
	751	Vernon Perry (1/6/80 vs. Pittsburgh)
	581	Bubba McDowell (1/3/93 vs. Buffalo)
	31	Bubba McDowell (12/29/91 vs. N.Y. Jets)
		10000 000

96 Houston Oilers

# PLAYOFF TEAM RECORDS

(All records are single game unless otherwise indicated)

SCORING Most Points 58 (1.3.93 vs. Buffalo) Most Points by Opponent 56 (12/21/69; Oakland) Most Points, Both Teams 79 (1/3/93, Buffalo 41, Houston 38) Fewest Points, Both Teams 15 (12/24/64, Houston 10) San Diego 3) Most Points Each Half Ist Half 28 (1393 vs. Buffalo) 2nd Half 17 (12/23/62 vs. Dallas) (12/51/89 vs. Pittsburgh) Most Points Each Half by Opponent 1st Half 35 (12/21/69, Oakland) 2nd Half 35 (1/3/95, Buffalo) Most Points Each Quarter 14 (1/1/92 vs. Denver) 151 2nd 21 (12-31/78 vs. New England) (1/3/03 vs. Buffalo) - 10 times last 1,5493 vs. Sed. Buffalog 14 (12 31/89 vs. Pittsburgh) nh Most Points Each Quarter by Opponent 28 (12/21/69, Oakland) 1st 17 (1.4.79, Putsburgh) 2nd 28 (1.3.93, Buffalo) 3of 21 (1 tre94, Kansas City) ith TOUCHDOWNS Most Touchdowns (1.3.93 vs Buffalo) Most Touchdowns by Opponent 8 (12/21/69, Oakland) Most Touchdowns, Both Teams 10 (1343, Houston 5. Buffalo 5) Fewest Touchdowns, Both Teams 1 (12/24/61, Houston 1; San Diego III. MOST PATs Most PATs (1.3.93 vs Buffalia) 5 Most PATs by Opponent 8 (12/21/69, Oakland, ned NEL record) Most PATs, Both Teams 10 (1.3.93, Houston 5; Buffalo \$) Fewest PATs, Both Teams T 112/24/61, Houston F. San Diego (i) FIELD GOALS Most Field Goals 3 (1/5/88 vs. Seattle) (12/31/89 vs. Pittsburgh) Most Field Goals by Opponent 1 (12/31/67, Oakland) (12/31/89, Pittsburgh) Most Field Goals, Both Teams (12/51/89, Pittsburgh 4, Houston 5) Most Field Goals Attempted 5 (1.5.88 vs. Scanle) Most Field Goals Attempted by Opponent + (1~~9, Pinshurgh) (12,51.89, Pinshurgh) Most Field Goals Attempted, Both Teams H (12-31/89 vs. Pittsburgh)

e

SAFETTES Most Safeties 1 11779 vs. Pittsburght Most Safeties by Opponent None FIRST DOWNS Most First Downs 27 (1/3/88 vs. Scattle) (1.3.93 vs. Buffalo) Most First Downs by Opponent 26 (1-1.92 vs. Denver) Most First Downs, Both Teams 19. (1-1/92, Denver 26. Houston 231 Fewest First Downs 10 (12/51/67 vs. Dakland) 11 7 79 vs. Pittsburght Fewest First Downs by Opponent 11 (1.5.88, Seattle) Fewest First Downs, Both Teams 28 (12.31.67, Oakland 18 Houston 10) Most First Downs Rushing 11 (12/31/78 vs. New England) Most First Downs Rushing by Opponent 15 (16.91, Cincinnili) Most First Downs Rushing, Both Teams 19 (Lin 91, Cincinnati 15. Douston Hi Fewest First Downs Rushing 1 (12:21:59 vs. Oakband) Fewest First Downs Rushing by Opponent 1 (1.4/88; Scattle) Fewest First Downs Rushing, Both Teams 6 (12/21/69, Oakland 5 Houston H Most First Downs Passing 18 (1/3/88 vs. Seattle) (12/31/89 vs. Pittsburgh) (1.3/93 vs. Buffalo) Most First Downs Passing by Opponent 17 (12/29/79, San Diego) Most First Downs Passing, Both Teams 31 (13.93, Houston 18, Buffalo 133 Fewest First Downs Passing 3 (1779 vs. Pittsburgh) Fewest First Downs Passing by Opponent 5 (12/23/62, Dallas) Fewest First Downs Passing, Both Teams 11 (12/31/67: Oakland 6, Houston 5) Most First Downs Penalty 4 (12/24/61 vs. San Diego). Most First Downs Penalty by Opponent 4 (12.23/62; Dallas) (12/23/88, Cleveland) Most First Downs Penalty, Both Teams 5 (12/24/01.) Houston + San Diego 1) (1/1/89; Buffalo 3. Houston 2) Fewest First Downs Penalty, Both Teams 0 (13/88 vs. Seattle)

96 Houston Oilers

YARDS Most Net Yards 455 (12/24/78 vs. Miami) Most Net Yards by Opponent 418 (1/4/92, Denver) Most Net Yards, Both Teams 840 (1/4/92, Houston 422, Denver 418) Fewest Net Yards 142 (17/79 vs. Pittsburgh) Fewest Net Yards by Opponent 209 (12/24/78, Miami) Fewest Net Yards, Both Teams 498 (12/23/79, Houston 282 Denver 2161 RUSHING Most Attempts 51 (12/31/78 vs. New England) Most Attempts by Opponent 54 (12/23/62, Dallas) Most Attempts, Both Teams 84 (12/23/62, Dallas 54, Houston 30) Fewest Attempts 13 (1/6/91 vs. Cincinnati) Fewest Attempts by Opponent 11 (1/3/88, Seattle) Fewest Attempts, Both Teams 32 (1/16/94, Kansas City 18, Houston 14) Most Yards Gained 178 (1/3/88 vs. Seattle) Most Yards Gained By Opponent 263 (12/31/67, Oakland) Most Yards Gained, Both Teams 301 (12/31/67, Oakland 263, Houston 38) Fewest Yards Gained 24 (1/6/80 vs. Pittsburgh) Fewest Yards Gained by Opponent 29 (1/3/88, Seattle) Fewest Yards Gained, Both Teams 110 (1/16/94, Kansas City 71, Houston 39) **Highest** Average Gain 5.2 (1.6.91 vs. Cincinnati) Highest Average Gain by Opponent 5.9 (12/31/89, Pittsburgh) Lowest Average Gain 1.1 (1/6/80 vs. Pittsburgh) Lowest Average Gain by Opponent 2.1 (1/10/88, Denver) Most Touchdowns 2 (12/24/88 vs. Cleveland) Most Touchdowns by Opponent 3 (1.6.91, Cincinnati) Most Touchdowns, Both Teams 3 (12/29/79, San Diego 2, Houston 1) (1/1/89, Buffalo 2, Houston 1) 1/6/91 Cincinnati 3, Houston 0)

PASSING Most Attempts 50 (13/93 vs Buffalo) Most Attempts by Opponent 47 (12/29/79, San Diego) Most Attempts, Both Teams 84 (1/3/93, Houston 50, Buffalo 54) Fewest Attempts 15 (12/31/78 vs. New England) Fewest Attempts by Opponent 14 (12/23/62, Dallas) Fewest Attempts, Both Teams 45 (1/7/79, Houston 26: Pittsburgh 19) Most Completions 36 (1/3/93 vs. Buffalo) Most Completions by Opponent 25 (12/29/79, San Diego) Most Completions, Both Teams (U3/93, Houston 36, 57 Buffalo 21) Fewest Completions 10 (12/23/79 vs. Denver) (12/29/79 vs. San Diego) Fewest Completions by Opponent 8 (12/28/80, Oakland) Fewest Completions, Both Teams 23 (1/7/79, Houston 12, Pittsburgh 11) (12/28/80, Houston 15; Oakland 8) **Highest** Completion Percentage (20 attempts) 5.0 (1/1/92 vs. Denver) **Highest Completion Percentage by** Opponent (20 attempts) 67.9 (12/24/88, Cleveland) Lowest Completion Percentage (20 attempts) 39.1 (12/21/69 vs. Oakland) Lowest Completion Percentage by **Opponent** (20 attempts) 34.5 (12/28/80, Oakland) Most Net Yards Gained 347 (1.3.93 vs. Buffalo) Most Net Yards Gained by Opponent 333 (12/29/79, San Diego) Fewest Net Yards Gained 96 (1/7/79 vs. Pittsburgh) Fewest Net Yards Gained by Opponent 88 (12/23/62, Dallas) Most Times Sacked 9 (1/16/94 vs. Kansas City) Most Times Opponent Sacked 6 (12/24/61 vs. San Diego) (12/23/62 vs. Dallas) (12/23/79 vs. Denver) Most Sacks, Both Teams 11 (1/16/94, Houston 9, Kansas City 2) Fewest Sacks, Both Teams

(1.1.4.92 vs. Denver)



'96 Houston Oilers



# **OILERS RADIO**

The '96 campaign marks KTRH's 16th year of broadcasting Houston Oiler football games. KTRH broadcasted Oiler football from 1976-84 and were reunited with the Oilers again in 1990.

Handling the play-by-play chores for his third season will be KTRH Sports Director Russ Small, who was the Oilers' color analyst from 1992-93.

# **PRESEASON TV**

For the second consecutive year, KITTV (Channel 39) will carry Houston Oilers' preseason football. The Oilers and KHTV were reunited in '95 after the station carried games during the summer of '89.

Ron Franklin, who previously did play-by-play for Oilers' radio broadcasts from 1971-1982, will again call the action this summer.

Franklin is nationally-known as an ESPN play-by-play commentator for the cable network's prime-time College Football Association telecasts and NCAA basketball games. He currently operates his own production company, "Ron Franklin Productions," in Austin, Texas.

# MEDIA INFORMATION

**CREDENTIALS:** Media representatives who do not have press eredentials for the entire season (but will be working for an accredited media outlet on an immediate deadline) may request them on a single-game basis. Telephone or written requests must be made at least three working days in advance to Dave Pearson, Director of Media Relations and Services: Houston Oilers, 8030 El Rio, Houston, Texas 77054 (713/881-3500). Reserved credentials can be picked up at Press Will Call, located at the Astrodome's Loading Dock on the day of the game.

**PHOTOGRAPHERS:** Photographers with accredited media outlets on an immediate deadline may request credentials on a singlegame basis from the Oilers' Media Relations Department. Due to space limitations, it is not possible to issue credentials to freelance photographers. Field photographers are reminded to remain outside of the bench areas.

**PRESS BOX:** To get to the Astrodome press box, enter the stadium at the Loading Dock entrance between the West and South gates (where the TV trucks are parked). Take the press elevator to Level 5 and turn right on the concourse. Follow the concourse until it ends, and you will be in the working press area. Visiting radio is located in Booth 567 while network TV announcers will be in Booth 571. All broadcasting booths are located on the fifth floor concourse. Only credentials issued by the Houston Oilers will be honored for admittance to the Astrodome.

**LOCKER ROOMS:** Admission to the home and visiting locker rooms is governed by each individual team. Only media representatives with proper credentials will be admitted into the locker rooms. No one will be admitted into the locker rooms prior to or during the game. Your press credential is good for admittance to both locker rooms. To reach the Oilers' locker room from the press box, take the fifth floor concourse to Aisle 561 and turn left to the elevator. The Oilers' locker room is on Level 2 (on the left as you exit the clevator). To reach the visiting team's locker room, pro-

'96 Houston Oilers

ceed past the Oilers' locker room to the concourse and turn left. Follow the concourse until it ends at Aisle 226. Turn left through the double doors and it will be on the left.

**PARKING:** Press parking at the Astrodome is very limited. Single game parking requests should be made when requesting your credential and will be processed on a "first come-first served" basis. Media with parking passes should use the main Astrodome entrance at Murworth and Kirby.

**TELEPHONES:** Pool telephones for credit card or collect calls are available in the Astrodome press box. Any media member desiring to have their own press box telephone must order it directly from Ed Lucky, US Telcom (lines) at (713) 853-8119. Media may rent instruments directly from the Oilers at a per-game rate of \$25 while still ordering lines from US Telcom.

1

ŀ

é

c.

.

.

4

FAX SERVICE: A FAX service is available at every Houston Oiler home game. The transmission representative is Tom Moen, 1719 Fairview Avenue, Houston, Texas 77006, (713) 528-2345.

FIELD ACCESS: Only working photographers, TV camera personnel and club/stadium officials are permitted on the field during the game. Media members with press box credentials are allowed on the field with five minutes remaining in the fourth quarter. Your cooperation in this matter is greatly appreciated.

GAME INFORMATION: The Astrodome press box telephone number for all game information inquiries is (713) 791-9118.

**INTERVIEWS:** Head Coach Jeff Fisher will be available to the media daily following practice. The best time to schedule player interviews is immediately following practice. Please contact the Media Relations Department to arrange.

**PRACTICE DIRECTIONS:** The Oilers' regular season practice facility is located at 2727 El Camino in Houston. To get there from Loop 610, take the Fannin Street exit and turn north. Go to the first light and turn right on Holly Hall. Follow through four-way stop sign. Make first left after railroad tracks on El Rio. At the end of the street, the road will curve to the right and become El Camino. The Oilers' complex will be on the left.

# **COVERING THE OILERS**

#### WRITERS REGULARLY ASSIGNED TO CLUB

JOHN McCLAIN, Houston Chronicle (AM/PM), 801 Texas (77002), 713/220-7891.

MIKE LUTZ, Associated Press, 16945 Northchase Dr., Suite 2110 (T7060), 713/872-8900; AP Night Number: 800/442-7189.

JERRY BRIGGS, San Antonio Express-News (AM), P.O. Box 2171

San Antonio (78297), 210/250-3000, 800/555-1551.

BRAD McBRIDE, Beaumont Enterprise (AM), P.O. Box 3071, Beaumont (77704), 409/838-2892.

BOB WEST, Pt. Arthur News (AM), P.O. Box 789, Pt. Arthur (77641), 409,985-5541.

KIRK BOHLS, Austin American-Statesman (AM), P.O. Box 670, Austin (78767), 512/445-3600.

JEFF LEGWOLD, The Tennessean (AM), 1100 Broadway, Nashville, TN (37203), 615/259-8000.

GREG POGUE, Nashville Banner (PM), 1100 Broadway, Nashville, TN (37203), 615/259-8800.

96 Houston Oilers

### WRITERS AND COLUMNISTS

HOUSTON CHRONICLE (AM/PM), 801 Texas (77002), 713/220-7891, S.E.—Dan Cunningham. Columnists—Ed Fowler, Fran Blinebury, Dale Robertson. NFL Writers—Jody Goldstein, John Lopez, Bill Sullivan. TV Sports—Carlton Thompson.

SAN ANTONIO EXPRESS-NEWS (A.M.), P.O. Box 2171, San Antonio (78297), 210/250-3000, 800/555-1551. S.E.—Barry Robinson. Columnists—Kevin O'Keeffe, Buck Harvey, Dan Cook. NFL Writer—Clifford Broyles.

THE TENNESSEAN (AM), 1100 Broadway, Nashville, TN (37203), 615/259-8000, S.E.—Neal Scarbrough, Columnists—David Climer, Larry Woody, NFL Writer—Jimmy Davy.

NASHVILLE BANNER (PM), 1100 Broadway, Nashville, TN (37203), 615/259-8800. S.E.—Joe Biddle. NFL Writer—Lance McKerley.

KNOXVILLE NEWS SENTINEL, 208 West Church Ave., Knoxville, TN (37902), 423/523-3131. S.E.—Steve Ahillen. ASST. S.E.—Jimmy Hyams. Columnist—John Adams.

CHATTANOOGA FREE PRESS, 400 East 11th St., Chattanooga, TN (37403), 423/756-6900, EXEC, S.E.—Roy Exum, S.E.—Sam Workhing, ASCT, S.E., Word, Comm. 2010

Woolwine, ASST, S.E.—Ward Gossett, NFL Writer—Marvin Martin, CHATTANOOGA TIMES, 100 East 10th St., Chattanooga, TN (37402), 424/756-1234, S.E.—Andy Dafferen, ASST, S.E., Steep

(37402), 423/756-1234. S.E.—Andy Daffron. ASST. S.E.—Stan Crawley.

THE COMMERCIAL APPEAL, 495 Union Ave., Memphis, TN (38105), 901/529-2345. S.E.—John Stamm. Columnist—Geoff Calkins. NFL Writer—Thomas Harding.

THE DEFENDER, P.O. Box 8005 (77288), 713/663-6996, Ralph Cooper-FORWARD TIMES, P.O. Box 8346 (77288), 713/526-4727, Bud Johnson, THE INFORMER, P.O. Box 3086 (77253), 713/527-8261, Joe Booker, Lorenzo Butler.

HOUSTON SUN, 1520 Isabella (77004), 713/524-4474, Darrell Simon.

#### TV AND RADIO SPORTSCASTERS

KPRC-TV (NBC, Channel 2), 8181 Southwest Freeway (77074). 713/778-4986. Sports Dir.—Craig Roberts, Spencer Tillman, Russ Small, Lisa Burke—Producer.

KHOU-TV (CBS, Channel 11), 1945 Allen Parkway (77019), 713/521–4375. Sports Dir.—Gifford Nielsen, Matt Musil, Butch Alsandor, Jeff McShan, Carleton Cole—Producer.

KTRK-TV (ABC, Channel 13), 3310 Bissonnet (77005), 713/663-4539, Sports Dir.—Bob Allen, Tim Melton, Kim Harms, Robert Leake— Producer.

KRIV-TV (Fox, Channel 26), 3935 Westheimer (77027), 715/625-1904. Sports Dir.—Mark Berman, Steve Mark, Keith Calkins.

KNWS-TV (Independent, Channel 51), 8440 Westpark (77063), 713/974-6397. Sports Dir.—John Granato, Todd Freed, Allen Litvak—Producer.

KXI.N-TV (Spanish, Channel 45), 9440 Kirby Drive (77054), 713/662-4545. Sports Dir.—Carlos Arranda.

KTMD-TV (Spanish, Channel 48), 3903 Stoney Brook (77063). 713/789-4939. Sports Dir.—Luis Rodriguez.

KMOL-TV (NBC, Channel 4), 1031 Navarro, San Antonio (78299), 210/226-4444. Sports Dir.—Pete Delgado, Don Harris. David Chancellor, Keith McMahan—Producer.

KENS-TV (CBS, Channel 5), P.O. Box TV5, San Antonio (78299), 210/377-8650, Sports Dir.—Rich Rodriguez, Lisa Burkhardt, Maury Vasquez, Bobby Estill.

KSAT-TV (ABC, Channel 12), 1408 N. St. Mary St., San Antonio (78215), 210/351-1314, Sports Dir.—Greg Simmons, Cordell Patrick, David Sears, Jeff Bowers—Producer.

KABB-TV (Fox, Channel 29), 4335 N.W. Loop 410, San Antonio (78229), 210/442-6353. Sports Dir.—Dean Acosta, Chuck Miketinac Ed Suarez.

WKRN-TV (ABC, Channel 2), 441 Murfreesboro Road, Nashville, TN (37210), 615/248-7222, Sports Dir.—Jerry Olenyn, Kelly Saam, John Hernandez—Producer, Melinda Mones—Producer.

WSMV-TV (NBC, Channel 4), 5700 Knob Road, Nashville, TN (37209), 615/353-4444. Sports Dir.—Rudy Kalis, Craig Williams, Aaron Solomon, Dennis Ferrier.

'96 Houston Oilers

- WTVF-TV (CBS, Channel 5), 474 James Robertson Pkwy., Nashville, TN (37219), 615/244-5000. Sports Dir.—Hope Hines, Mark Howard, Bob Kusek—Producer.
- PRIME SPORTS/HSE (Cable), 5251 Gulfton (77081), 713/661-0078, Sports Dir.—Bill Worrell.
- KTRH (740 AM), 510 Lovert Blvd. (77006), 713/526-0087. Sports Dir.—Russ Small, Tom Franklin, Charlie Pallilo, Dave Dalati, Tony Ortiz, Andre Smith.
- KSEV/KPRC (700 AM, 950 AM), 11767 Katy Freeway, Suite 1170 (77079), 713/588-4800. Sports Dir.—Dan Patrick, John O'Reilly, Daron Jones, Matt Thomas, Rod Brooks.
- KILT (610 AM-All Sports), 24 Greenway Plaza, Suite 1900 (77046), 713/881-5100. Program Dir.—Mike Edmonds, Ed Fowler, Rich Lord, Kenny Hand, Jim Carola.
- KIKK (650 AM). 24 East Greenway Plaza, Suite 1900 (77046), 713/881-5981. Sports—Peggy Tuck.
- KCOH (1430 AM), 5011 Almeda (77004), 713/522-1001. Sports Dir.— Ralph Cooper.
- KNUZ/KQUE (1230 AM/103 FM), 4701 Caroline (77004), 713/523-4254. Sports Dir.—Jason Jobes, Judd Silver.
- KLAT/KLTN (Spanish, 1010), 1415 North Loop West, Suite 400 (77008), 713/407-1415. Sports Dir.—Joe Gallagher, Rolando Bacerra.
- WOAI (1200 AM), 6222 N.W. IH 10, San Antonio (78201), 210/736-9700. Sports Dir.—Jay Howard, Charlie Parker, Stephanie Parrish—Producer.
- KTSA (550 AM), 4050 Eisenhauer, San Antonio (78218), 210/599-5550. Sports Dir.—Joe Rienagle, Mark Allen.
- TEXAS STATE NETWORK, 1080 Ballpark Way, Arlington (76011), 214/445-1080. Sports Dir.—Craig Way, Scott Harrison.



# TRINITY UNIVERSITY

The summer of 1996 marks the Oilers' sixth training camp at Trinity University in San Antonio.

The 117-acre campus is located just north of downtown San Antonio. The club's indoor athletic complex is the William H. Bell Athletic Center. The Oilers do most of their outdoor training in Trinity's E.M. Stevens Football Stadium.

Founded in 1869 in Tehuacana, Texas, Trinity was moved to Waxahachie, Texas in 1902, and to San Antonio in 1942. In 1952, Trinity moved to its current location, the "Skyline Campus" that overlooks the city.

'96 Houston Oilers



The Houston Oilers have played their home games in the Astrodome since 1968.

The playing surface of the Astrodome is AstroTurf. Initially only the baseball infield was covered with the man-made turf. On July 19, 1966, the entire surface of the Astrodome was covered with AstroTurf. A new surface was installed in April, 1978, and again in February, 1988.

The seating capacities are 54,313 for baseball, 59,969 for football, 68,000 for conventions and a maximum of 74,000 for boxing and similar events.

# TICKET INFORMATION

Oiler Ticket Office	881-3555
Astrodome Ticket Office	
TicketMaster	

### **DISABLED SEATING**

Seating for the physically challenged is available at all Oiler home games on the field, mezzanine, pavilion and loge levels of the Astrodome. For tickets, call the Oiler Ticket Office at (713) 881-3555

96 Houston Oilers



For further assistance and information, pick up a copy of the "Oilers Guide for Disabled Seating" at the Oilers offices, 8030 El Rio, Houston, Texas "7054.

A game-day assistance booth is located at aisle 251 (level 2).

# **1996 NFL SCHEDULE**

All Times Local

Sunday, September 1	
(FIRST WEEK)	
NBC-TV National Weelcord	
Arizona ai Indianapolis	12.00
Atlanta at Carolina	1.00
Cincinnati at St. Louis	12.00
Detroit at Minnesota	12:00
Green Bay at Tampa Bay KANSAS CITY AT HOUSTON	12:00
New England at Miami	4.00
New Orleans at San Francisco	
N.Y. Jets at Denver	2:00
Oakland at Baltimore	1:00
Philadelphia at Washington	1:00
Pittsburgh at Jacksonville	1.00
Seattle at San Diego	1.00
Buffalo at N.Y. Giants	8:00
Monday, September 2	
Dallas at Chicago	8.00
Sunday, September 8	
(SECOND WEEK)	
FOX-TY National Weekend	
Baltimore at Pittsburgh	1.00
Carolina at New Orleans	12:00
Chicago at Washington	1.00
Cincinnati at San Diego	1.00
Denver at Seattle	1.00
HOUSTON AT JACKSONVILLE	1:00
Indianapolis at N Y. Jets	1.00
Minnesota at Atlanta	1.00
New England at Buffalo N.Y. Giants at Dallas	3:00
Oakland at Kansas City	12:00
St. Louis at San Francisco	1.00
Tampa Bay at Derroit	1:00
Miami at Arizona	5:00
Monday, September 9	- Craig
Philadelphia at Green Bay	8:00
Sunday, September 15 (THIRD WEEK) SBC-TV National Weekend (Open Dates: Atlanta, Carolina	
St. Louis, San Francisco)	
Arizona at New England	12:00
BALLIMORE AT HOUSTON	12:00
Derroit at Philadelphia	3.00
Indianapolis at Dallas Jacksonville at Dakland	1.00
Kansas City at Seattle	1.00
Mirmesota at Chicago	12.00
New Orleans at Cincinnat)	1.00
NY Jets at Miami	1-00
San Diego at Green Bay	12.00
Washington at N.Y. Giants	4.00
Tampa Bay at Denver	6.00
Monday, September 16 Buffalo at Pittsburgh	9:00
Sunday, September 22 (FOURTH WEEK)	
FOX/TV National Weekend	
(Open Dates: Baltimore, Chich	mati,
HOLMON, Pittsburgh)	
Arizona at New Orleans	12:00
Chicago at Detroit	1:00
Dallas at Buffalo	4:00
Denver at Kansas Cuy	12:00
Green Bay at Minnesota	12:00
Jacksonville at New England	7:00
N.Y. Giants at N.Y. Jets	1.00
San Diego at Oakland	1:00
San Francisco at Carolina	1:00
Seattle at Tampa Bay Washington at St. Louis	12:00
Philadelphia at Atlanta	8:00
Monday, September 23	Long de la
Miami at Indianapolis	8.00

Sunday, September 29	
(FIFTH WEEK)	
FOX-TV National Weekend	11.
(Open Dates: Buffalo, Indianapo Miami, New England)	(IEA)
Atlanta at San Francisco	1:00
Carolina at Jacksonville	1.00
Denver at Cincinnati	1:00
Detroit at Tampa Bay	1:00
Green Bay at Seattle	1.00
HOI STON AT PITTSBURGH	1:00
Kansas City at San Diego	1:00
Minnesota at N.Y. Giants New Orleans at Baltimore	1.00
Oakland at Chicago	12.00
St. Louis at Arizona	1:00
NY Jets at Washington	8.00
Mouday, September 30	
Dallas at Philadelphia	9.00
Sunday, October 6	
(SIXTH WEEK)	
NBC TV National Weekend	
Open Dates Artzona, Dallas.	
N. Y. Giants, Philadelphia,	
Tumpo Ray, Washington)	1.00
Aflanta at Detroit	1:00
Carolina at Minnesota Green Bay at Chicago	12:00
Indianapolis at Buffalo	4:00
Jacksonville at New Orleans	5:00
New England at Baltimore	1:00
Oakland at N.Y Jets	1:00
San Diego at Denver	2:00
San Francisco at St. Louis	3:00
Seattle at Miami	1:00
HOUSTON AT CINCINNAIT Monday, October 2	0.00
Pittsburgh at Kansas City	8:00
And the Property of C	
Snuday, October 15 (SEVENTH WEEK)	
FOX-TV National Weekend	
(Open Dates: Denver, Kansas Li	ty:
San Diego, Seattle)	
Arizona at Dallas	12:00
Chicago at New Orleans	12:00
Cincinnati at Pittsburgh	1:00
Detroit at Oakland HOUSTON AT ATLASTA	1:00
Miami at Bultalo	1:00
Mmnesota at Tampa Bay	1.00
N Y. Jets at Jacksonville	1.00
Philadelphia at N.Y. Giants	-0.00
St. Louis at Carolina	1:00
Washington at New England	1:00
Haltimore at Indianapolis	7:00
Monday, October 14 San Francisco at Green Bay	8:00
Thursday, October 17	
(EIGHTH WEEK)	
NBL-15 National Weekend (Open Dates: Chicago, Detroit.)	Connert
Bay, Minnesotaj.	areen
Seattle at Kansas City	7:00
Sunday October 20	
Atlanta at Dallas	12:00
Bahimore at Denver	2.00
Buffalo at N.Y. Jets	4:00
Concinnati at San Francisco	1:00
Jacksonville at St. Louis Miami at Philadelphia	3:00
New England at Indianapolis	12:00
New Orleans at Carolina	1:00
N.Y. Giants at Washington	1.00
PITTSBURGH AT HOUSION	3:00
Tampa Bay at Arizona	1.00
Monday, October 21	
Oakland at San Diego	- 6:00

96 Houston Oilers

Sunday, October 27	
(NINTH WEFK)	
FOX-TV National Weekend	
Open Dates: New Orleans, Oak	land
Carolina at Philadelphia	1:00
Dallas at Miami	4:00
Indianapolis at Washington	1.00
Jacksonville at Cincinnan	1:00
Kansas City at Denver	2:00
NY. Giants at Detroit	1.00
N Y. Jets at Arizona	2:00
Pintsburgh at Atlanta	1.00
St. Louis at Baltimore	1.00
San Diego at Seattle	1:00
SAN FRANCISCO AT HOUSTON	
Tampa Bay at Green Bay	12:00
Buffalo at New England	8:00
Monday, October 28	
Chicago at Minnesota	8:00
Sunday, November 5	
(TENTH WEEK)	
NBC-IV National Weekend	
(Open Dates: Jacksonville, N.Y.)	(ets)
Arizona at N.Y. Giants	1:00
Carolina at Atlanta	1:00
Cincinnati at Baltimore	1.00
Detroit at Green Bay	12:00
	1:00
HOUSTON AT SEATTLE	
Kansas City at Minnesota	12:00
Miami at New England	1:00
Philadelphia at Dallas	12:00
St. Louis at Pittsburgh	1:00
San Diego at Indianapolis	1:00
Tampa Bay at Chicago	12,00
Washington at Buffalo	-4:00
San Francisco at New Orleans	7:00
Monday, Norember 1	
Denver at Oakland	6.00
Sunday, November 10	
(ELEVENTH WEEK)	
FOX-TV National Weekend	
Arizona at Washington	1:00
Atlanta at St. Louis	12:00
Baltimore at Jacksonville	4:00
Buffalo at Philadelphia	1.00
Chicago at Denver	2:00
Dallas at San Francisco	1:00
Green Bay at Kansas City	12:00
HOUSTON AT NEW ORLEANS	12:00
Indianapolis at Miami	1:00
Minnesota at Scattle	1.00
New England at N.Y. Jets	1:00
Oakland at Tampa Bay	1:00
Pittsburgh at Cincinnati	1.00
N.Y. Giants at Carolina	8:00
Monday, November 11	
Detroit at San Diego	6:00
Sunday, November 17	
(TWELFTH WELK)	
NBC-TV National Weekend	
NDU-IV National werkend	1.00
Baltimore at San Francisco	1:00
Carolina at St. Louis	12:00
Chicago at Kansas City	12:00
Cincinnati at Huffalo	1.00
Denver at New England	1:00
Jacksonville at Pittsburgh	1:00
MIAMI AT HOUSTON	3:00
New Orleans at Atlanta	1.00
N.Y. Giants at Arizona	2:00
N.Y. Jets at Indianapolis	1:00
Seattle at Detroit	1,00
Seattle at Detroit Tampa Bay at San Diego	1.00
Seattle at Detroit Tampa Bay at San Diego Washington at Philadelphia	1,00 1,00 1,00
Seattle at Detroit Tampa Bay at San Diego Washington at Philadelphia Minnesota at Oakland	1.00
Scattle at Detroit Tampa Bay at San Diego Washington at Philadelphia Minnesota at Oakland Monday, November 18	1,00 1:00 1:00 5:00
Seattle at Detroit Tampa Bay at San Diego Washington at Philadelphia Minnesota at Oakland	1,00 1,00 1,00

Sunday, November 24	
(THIRTEENTH WEEK)	
FOX-TV National Weekend	
Atlanta at Cincinnan	1.00.
CAROLINA AT HOUSTON	12:00
Dallas at N Y Giants	4:00
Denver at Minnesota	12:00
Derroit at Chicago	12:00
Indianapolis at New England	1.00
Jacksonville at Baltimore	1:00
New Orleans at Tampa Bay	1:00
N.Y Jets at Bullalo	1:00
Oakland at Seattle	1:00
Philadelphia at Arizona	2.00
San Diego at Kansas City	12.00
San Francisco at Washington	1.00
Green Bay at St. Louis	7 (19)
Monday, November 25	
Pittsburgh at Mianu	9.00
Thursday, November 28	
(FOURTEENTH WEEK)	
NBC-TV National Weekend	
Kansas City at Detroit	12:30
Washington at Dalfas	3.00
Sunday, December 1	
Arizona at Minnesota	12:00
Buffalo at Indianapolis	1.00
Chicago at Green Bay	12:00
Cincinnati at Jacksonville	1:00
HOUSTON AT N.Y. JETS	4:00
Miami at Oakland	1:00
N.Y. Giants at Philadelphia	1.00
Pittsburgh at Baltimore	1:00
St. Louis at New Orleans	3:011
Seattle at Denver	2.00
Tampa Bay at Carolina	1.00
New England at San Diego	5:00
Monday, December 2	
San Francisco at Atlanta	9.00
Thursday, December 5	
(FIFTEESTH WEEK)	
FOX-TV National Weekend	
Philadelphia at Indianapolis	8:00
Sunday, December 8	
Atlanta at New Orleans	12:00
Baltimore at Cincinnati	1.00
Buffalo at Seattle	1.00
Carolina at San Francisco	1:00
Dallas at Arizona	2:00
Denver at Green Bay	12:00
JACKSONVILLE AT HOUSTON	
N.Y. Glants at Miami	1.00
N.Y. Jets at New England	1.00
St. Louis at Chicago	12:00
San Diego at Pittsburgh	1:00
Washington at Tampa Bay	1.00
Minnesota at Detroit	8:00
Monday, December 9	CI.UC
Kansas City at Oakland	6.00
carries say at transitio	0.00
Saturday, December 14	
(SIXTEENTH WEEK)	
NBC-TV National Weekend	
Philadelphia at N.Y. Jets-	12:30
San Diego at Chicago	3.00
Sunday, December 15	Solut
Baltimore at Carolina	1.00
CINCINNALI AT HOUSTON	12:00
Green Bay at Detroit	1:00
Indianapolis at Kansas City	12:00
New England at Dallas	12:00
New Orleans at N.Y. Giants	1:00
Oakland at Denver	2:00
St. Louis at Atlanta	1:00
San Francisco at Puttsburgh	1:00
Tampa Bay at Minnesota	12.00
Washington at Arizona	2.00
Seattle at Jacksonville	8.00
Monday, December 16	2.00
Buffalo at Miami	9.00
"Contrasts are Toulouted	1.1416

96 Houston Oilers

Saturday, December 21 (SEVENTEENTIL WEEK)		Horston at BAITMORI Indianapolis at Cincinnai	1:00
FOX-TV National Weekend			1.00
	15.00	Kansas City at Buffalo	1:00
New England at NY Giants	12.00	Mianii at N.Y. Jeis	1.00
New Diffeans at St. Louis	5.00	Minnesota at Green Bay	12:00
Sunday, December 22		Pittsburgh at Carolina	1.00
Arizona at Philadelphia	1:00	Seattle at Oakland	1.00
Atlanta at Jacksonville	1.00	Denver at San Diego	5.(8)
Chicago at Tampa Bay	1.18.1	Monday, December 23	
Dallas at Washington	9:00	Detroit at San Francisco	6.001

# **1996 NATIONAL TV GAMES**

**Regular Season** 

Sunday, Sept. 1 New England at Miami (day, NBG) Buffalo at N.Y. Giants (night, TNT) Monday, Sept. 2 Dallas at Chicago (night, ABC) Sunday, Sept. 8 N.Y. Giants at Dallas (day, FOX) Miami at Arizona (night, TNT) Monday, Sept. 9 Philadelphia at Green Bay (night, ABC) Sunday, Sept. 15 Indramapolis at Dallas (day, NBC) Tampa Bay at Denver (night, TNT) Monday, Sept. 16 Buffalo at Pittsburgh (night, ABC) Sunday, Sept. 22 Dallas at Buffalo (day, FOX) Philadelphia at Atlanta (night, TNT) Monday, Sept. 23 Miami at Indianapolis (night, ABC) Sunday, Sept. 29 Ailania at San Francisco (day, FOX) NY Jets at Washington (night, TNT) Monday, Sept. 30 Dallas at Philadelphia (night, ABC) Sunday, Oct. 6 San Diego at Denver (day, NBC) Houston at Cincinnati (night, TNT) Monday, Oct. 7 Putsburgh at Kansas City (night, ABC) Sunday, Oct. 13 Detroit at Oakland (day, FOX) Baltimore at Indianapolis (night, TNT) Monday, Oct. 14 San Francisco at Green Bay (night, ABC). Thursday, Oct. 17 Seattle at Kansas City (night, TNT) Sunday, Oct. 20 Cincinnati at San Francisco (day, NBC) Monday, Oct. 21 Oakland at San Diego (night, ABC) Sunday, Oct. 27 Daflas at Miami (day, FOX) Buffalo at New England (night, TNT) Monday, Oct. 28 Chicago at Minnesota (night, ABC). Sunday, Not 3 Miami at New England (day, NBC) San Francisco at New Orleans (right, ESPN) Monday, Nov. 3 Denver at Oakland (night, ABC) Sunday, Nov. 10 Dallas at San Francisco (day, FOX) N.Y. Giants at Carolina (night, ESPN) Monday, Nov. 11 Detroit at San Diego (night, ABC) Sunday, Nov. 17 Baltimore at San Francisco (day, NBC) Minnesota at Oakland (night, ESPN). Monday, Nov. 18

Green Bay at Dallas (night, ABC)

Dallas at N.Y. Giants (day, FOX). Green Bay at St. Louis (night, ESPN) Monday, Nov. 25 Putsburgh at Miami (night, ABC) Thursday, Nov. 28 Kansas City at Detroit (day, NBC). Washington at Dallas (day, FOX) Sunday, Dec. 1. Miami at Oakland (day, NBC) New England at San Diego (night, FSPN) Monday, Dec. 2 San Francisco at Atlanta (night, ABC) Thursday, Dec. 5 Philadelphia at Indianapolis (night, ESPN) Sunday, Dec. 8 Dallas at Arizona (day, FOX) Minnesota at Detroit (night, ESPN) Monday, Dec. 9 Kansas City at Oakland (night, ABC) Saturday, Dec. 14 Philadelphia at N.Y. Jets (day, FOX) San Diego at Chicago (day, NBC) Sunday, Dec. 15 Oakland at Denver (day, NBC) Seattle at Jacksonville (night, ESPN) Monday, Dec. 16 Buffalo at Miami (night, ABC) Saturday, Dec. 21 New England at N.Y. Giants (day, NBC) New Orleans at St. Louis (day, FOX) Sunday: Dec. 22 Dallas at Washington (day, FOX) Denver at San Diego (night, ESPN) Monday, Dec. 23 Detroit at San Francisco (night, ABC)

Sunday, Nov. 24

## POSTSEASON

Saturday, Dec. 28 AFC and NFC Wild Card Playoffs (ABC)

Sunday, Dec. 29 AFC and NFC Wild Card Playoffs (NBC and FOX)

**Saturday, Jan. 4** AFC and NFC Divisional Playoffs (NBC and FOX)

Sunday, Jan. 5 AFC and NFC Divisional Playoffs (NBC and FOX)

Sunday, Jan. 12 AFC and NFC Championship Games (NBC and FOX)

Sunday, Jan. 26 Super Bowl XXXI at the Superdome, New Orleans, Louisiana (FOX)

Sunday, Feb. 2 AFC-NFC Pro Bowl at Honolulu, Hawaii (ABC)

96 Houston Ollers 317

# **1996 OPPONENTS**

September 1, *Kansas City Chiefs*; Head Coach, Marty Schottenheimer, Public Relations, Bob Moore; Home Field, Arrowhead Stadium; Office Phone, (816) 924-9300.

September 8, December 8 (H). *Jacksonville Jaguars*; Head Coach, Tom Coughlin; Public Relations, Dan Edwards; Home Field, Jacksonville Municipal Stadium; Office Phone. (904) 633-6000.

September 15, December 22 (A), **Baltimore Ravens**; Head Coach, Ted Marchibroda; Public Relations, Kevin Byrne: Home Field, Memorial Stadium; Office Phone, (410) 654-6200.

September 29, October 20 (H), *Pittsburgh Steelers*; Head Coach, Bill Cowher; Public Relations, Rob Boulware; Home Field, Three Rivers Stadium; Office Phone, (412) 323-1200.

October 6, December 15 (H). *Cincinnati Bengals*; Head Coach, David Shula; Public Relations, Jack Brennan; Home Field, Riverfront Stadium; Office Phone, (513) 621-3550.

October 13, @ **Atlanta Falcons**; Head Coach, June Jones: Public Relations, Charlie Taylor; Home Field, Georgia Dome; Office Phone, (770) 945-1111

October 27, **San Francisco 49ers**; Head Coach, George Seifert; Public Relations, Rodney Knox; Home Field, 3 Com Park; Office Phone, (408) 562-4949.

November 3, @ Seattle Seabawks; Head Coach, Dennis Erickson; Public Relations. Dave Neubert; Home Field, Kingdome; Office Phone, (206) 827-9777.

November 10, @ New Orleans Saints; Head Coach, Jim Mora: Public Relations. Rusty Kasmiersky; Home Field, Superdome; Office Phone, (504) 733-0255.

November 17, *Miami Dolphins*; Head Coach, Jimmy Johnson; Public Relations, Harvey Greene; Home Field, Joe Robbie Stadium; Office Phone, (305) 452-7010.

November 24, *Carolina Panthers*; Head Coach, Dom Capers; Public Relations, Charlie Dayton; Home Field, Carolinas Stadium; Office Phone, (803) 372-5116.

December 1. @ New York Jets; Head Coach, Rich Kotite; Public Relations, Frank Ramos; Home Field, Meadowlands; Office Phone, (516) 538-6600.

96 Houston Oders





ACTION ON



\*Live Play by Play \*2 Hour Postgame

# GET THE INSIDE SCOOP ON KTRH SPORTSBEAT

6 – 10 PM, Monday – Friday 4 – 7 PM, Saturdays

FEATURING SPECIAL GUESTS MON – Jeff Fisher and John McClain THUR – Floyd Reese

# THE ONLY WINNER IN TEXAS HISTORY FOR BEST IN THE U.S.A.

In the prophetic words of Vince Lombardi himself... "There is no room for second place. There's only one place, and that's first place." icial 96 Houston Oilers Media Guid



# TECHNIGRAFIKS

713-861-2290

Tomorrow's Printing Technology Today